

Meeting Agenda 4

Finance, Governance and Public Safety Committee

Katheryn Shields, Chair Heather Hall, Vice Chair Ryana Parks-Shaw Melissa Robinson Lee Barnes Kevin McManus

Wednesday, October 6, 2021

10:30 AM

26th Floor, Council Chamber

PUBLIC OBSERVANCE OF MEETINGS

Members of the City Council may attend this meeting via videoconference.

Any closed session may be held via teleconference.

The public can observe this meeting at the links provided below.

Applicants and citizens wishing to participate have the option of attending each meeting or they may do so through the videoconference platform ZOOM, using this link:

https://us02web.zoom.us/j/84530222968

210894

Authorizing the Director of General Services to execute a one year lease agreement with one two-year option to renew with Giving Hope & Help, Inc., for the use of an office space at Robert J. Mohart Center, located at 3200 Wayne Room 216 and 226, Kansas City, Missouri 64108.

HELD IN COMMITTEE

210825

Waiving a certain procedure of the City's Arterial Street Impact Fee Code; appropriating \$8,525,582.35 from the Unappropriated Fund Balance of the Arterial Street Impact Fee Fund to various accounts in the Arterial Street Impact Fee Fund; designating requisitioning authority; and recognizing this ordinance as having an accelerated effective date.

ADDITIONAL BUSINESS

- 1. Finance Department will present the FY2020-21 Year End Cash Basis Financial Report.
- 2. There may be additional general discussion regarding current Finance, Governance and Public Safety Committee issues.
- 3. Closed Session

Pursuant to Section 610.021 subsection 1 of the Revised Statutes of Missouri to discuss legal matters, litigation, or privileged communications with attorneys;

- Pursuant to Section 610.021 subsection 2 of the Revised Statutes of Missouri to discuss real estate;
- Pursuant to Section 610.021 subsections 3 and 13 of the Revised Statutes of Missouri to discuss personnel matters;
- Pursuant to Section 610.021 subsection 9 of the Revised Statutes of Missouri to discuss employee labor negotiations;
- Pursuant to Section 610.021 subsection 11 of the Revised Statutes of Missouri to discuss specifications for competitive bidding;
- Pursuant to Section 610.021 subsection 12 of the Revised Statutes of Missouri to discuss sealed bids or proposals; or
- Pursuant to Section 610.021 subsection 17 of the Revised Statutes of Missouri to discuss confidential or privileged communications with auditor
- 4. Those who wish to comment on proposed ordinances can attend or, send testimony to: public.testimony@kcmo.org.

Comments received will be distributed to the Finance committee and added to the public record by the clerk. The city provides several ways for residents to watch City Council meetings:

- Live Stream on the city's website at www.kcmo.gov
- Live Stream on the city's YouTube channel at https://www.youtube.com/watch?
 v=3hOuBlg4fok
- Watch Channel 2 on your cable system. The channel is available through Time Warner Cable (channel 2 or 98.2), AT&T U-verse (channel 99 then select KansasCity) and Google Fiber on Channel 142.
- To watch archived meetings, visit the City Clerk's website and look in the Video on Demand

The City Clerk's Office now has equipment for the hearing impaired for use with every meeting. To check out the equipment please see the secretary for each committee. Be prepared to leave your Driver's License or State issued Identification card with the secretary and she will give you the equipment. Upon returning the equipment your license will be returned.

Adjournment



Kansas City

414 E. 12th Street Kansas City, MO 64106

Legislation Text

File #: 210894

ORDINANCE NO. 210894

Authorizing the Director of General Services to execute a one year lease agreement with one two-year option to renew with Giving Hope & Help, Inc., for the use of an office space at Robert J. Mohart Center, located at 3200 Wayne Room 216 and 226, Kansas City, Missouri 64108.

BE IT ORDAINED BY THE COUNCIL OF KANSAS CITY:

Section 1. That the Director of General Services Department is authorized to execute a lease agreement with Giving Hope & Help, Inc. for the purpose of the use of an office space beginning October 15, 2021 and ending October 14, 2022. A copy of the lease agreement is on file in the General Services Department.

Section 2. That the revenue in the following account of the General Fund, is hereby estimated in the following amount pursuant to the Giving Hope & Help, Inc. lease agreement:

22-1000-071600-457500 .end	City Property and Acquisition	\$1,641.02
	Tammy L. Queen Director of Finance	
	Approved as to form and legality:	
	Matthew W. Cooper Assistant City Attorney	

Kansas City Page 1 of 1

LEGISLATIVE FACT SHEET	Legislation Number:	
	Approval Deadline:	
LEGISLATION IN BRIEF:		
What is the reason for this legislation?	Fact Sh	neet Color Codes
	Use	er Entered Field
		Select From Menu
		For OMB Use
		Sponsor(s)
	Programs, Depar	tments, or Groups Affected
	Sub-Progr	am in Budget (page #)
		City Department
Discussion (including relationship to other Council	Applicants/	
actions)	Proponents	Other
	Staff Recommendation	
	Board or Commission Recommendation	
		ture Impacts
	Cost of Legislation current Fiscal Year	
	Costs in Future Fiscal Years?	
Citywide Business Plan Goal	Annual Revenue	
	Increase/Decrease	
Citywide Business Plan Objective	Applicable Dates:	
	Prepared by:	
	Date Prepared:	
Citywide Business Plan Strategy	Reviewed by:	
	Date Reviewed	
	Reference Numbers	

LEGISLATION LEGISLATIVE FISCAL NOTE **NUMBER:** TMP-1045 **LEGISLATION IN BRIEF:** Authorizing the Director of General Services to execute a one (1) year lease agreement with a two (2) year option to renew with Giving Hope & Help, INC, for the use of an office space at Robert J. Mohart Center, located at 3200 Wayne Room 216 and 226, Kansas City, Missouri 64108. What is the purpose of this legislation? **OPERATIONAL** For the purpose of authorizing expenditures new or planned to conduct municipal services Does this legislation spend money? NO Yes/No See Section 00: "Notes" Below Does this legislation estimate new Revenues? YES Yes/No See Section 02 for new revenue estimates Does this Legislation Increase Appropriations? NO Yes/No Are costs associated with this legislation ongoing (Yes)? Or one-time (No) NO Yes/No See Section 00: "Notes" Below Section 00: Notes: This ordinance estimates lease revenues in the General Fund. Five years of operational costs for ongoing programs should be included in Section 04 below. FINANCIAL IMPACT OF LEGISLATION Section 01: If applicable, where are funds appropriated in the current budget? **FUND DEPTID ACCOUNT PROJECT** FY 21-22 BUD FY 22-23 EST Section 02: If applicable, where will new revenues be estimated? **FUND DEPTID ACCOUNT PROJECT** FY 21-22 BUD FY 22-23 EST 1000 071600 457500 3,007 1.641 Section 03: If applicable, where will appropriations be increased? **FUND DEPTID ACCOUNT PROJECT** FY 21-22 BUD FY 22-23 EST 1,641 **NET IMPACT ON OPERATIONAL BUDGET** 3,007 **RESERVE STATUS:** REVENUE SUPPORTED

SECTION 04: FIVE-YEAR FISCAL IMPACT (Direct and indirect)									
FUND	FUND NAME	FY 21-22	FY 22-23	FY 23-24	FY 24-25	FY 25-26	FY 26-27	All Outyears	
1000	General Fund	1,641	3,007	3,007					
	TOTAL REV	1,641	3,007	3,007	-	-	-	-	
FUND	FUND NAME	FY 21-22	FY 22-23	FY 23-24	FY 24-25	FY 25-26	FY 26-27	All Outyears	
	TOTAL EXP	-	-	-	-	-	-	-	
NET P	er-YEAR IMPACT	1,641	3,007	3,007	-	-	-	-	
NET	IMPACT (SIX YEARS)	_	<u> </u>				7,655.00		
REVIEWED BY Jessica Oliphant DATE 9/28/2021									





DEPARTMENT:

CITY OF KANSAS CITY, MISSOURI

General Services Department

BUSINE	SS UNIT:	KCMBU	DATE:	9/28/2021	JOURNAL ID:	
LEDGE	R GROUP:		REVENUE			
Budget Year	<u>FUND</u>	DEPT ID	ACCOUNT	<u>PROJECT</u>	<u>AMOUNT</u>	
2022	1000	071600	457500		\$1,641.02	
		-				
	-					
					TOTAL	4 044 00
					TOTAL	1,641.02

DESCRIPTION:

Authorizing the Director of General Services to execute a one (1) year lease agreement with a two (2) year option to renew with Giving Hope & Help, INC, for the use of an office space at Robert J. Mohart Center, located at 3200 Wayne Room 216 and 226, Kansas City, Missouri 64108.

CREATED BY: DATE

Jessica Oliphant

9/28/2021



Kansas City

414 E. 12th Street Kansas City, MO 64106

Legislation Text

File #: 210825

ORDINANCE NO. 210825

Waiving a certain procedure of the City's Arterial Street Impact Fee Code; appropriating \$8,525,582.35 from the Unappropriated Fund Balance of the Arterial Street Impact Fee Fund to various accounts in the Arterial Street Impact Fee Fund; designating requisitioning authority; and recognizing this ordinance as having an accelerated effective date.

WHEREAS, Committee Substitute for Ordinance 190532 appropriated collected impact fee funds for the end of Fiscal Year 2018/19 and was the last impact fee allocation ordinance providing for a true accounting and balance of the Arterial Street Impact Fee Fund program; and

WHEREAS, in Fiscal Year 2019/20, \$1,440,191.95 was collected in all of the City's impact fee districts and in Fiscal Year 2020/21, \$2,086,969.04 was collected in all of the City's impact fee districts for a total two-year collection of \$3,527,160.99; and

WHEREAS, the Arterial Street Impact Fee Fund has not been rolled over from FY 2020/21 to FY 2021/22 and projects currently underway need funding restored to continue; and

WHEREAS, projects previously funded with Arterial Street Impact Fee Funds have been completed; and

WHEREAS, this ordinance recognizes the collected revenue in FY 2019/20 and FY 2020/21 and allocates the collected revenue and completed project accounts that have been swept into projects and district contingencies; NOW THEREFORE,

BE IT ORDAINED BY THE COUNCIL OF KANSAS CITY:

Section 1. That pursuant to City Code Section 39-6(i), no recommendations were proposed by the Arterial Street District Advisory Committee as to how appropriations should be spent from the trust accounts for each benefit district at the time the 2020-2021 and 2021-2022 annual budgets were proposed, thus, this recommendation process is hereby waived.

Section 2. That the sum of \$8,525,582.35 is hereby appropriated from the Unappropriated Fund Balance of the Arterial Street Impact Fee fund to the following accounts in the Arterial Street Impact Fee fund:

22-2430-897241-B-89008824

Platte Purchase 95th -108th

\$2,114,499.69

Fil	e	#:	21	O	82	25

22-2430-707287-B-70192340	N.E. 96th St. N. Oak to Maplewoods	377,993.78
22-2430-897123-B-89008700	N.E. 112th bridge-N. Stark HWY A	490,770.98
22-2430-897123-B-89004825	N.E. 108th-N.E. Cookingham Signal	125,000.00
22-2430-897124-B-89008895	N.E. 48th St I-435 to East End	958,771.86
22-2430-897124-B-89008254	Pleasant Valley RdSearcy Creek	27,082.70
22-2430-897124-B-89020217	N. Brighton- 58th to Pleasant Valley	363,490.74
22-2430-897299-B-89008894	N.W. 56th St-Northwood to I-29	600,724.63
22-2430-707299-B-70221000	Waukomis Dr. N.W. 68th to Frank V.	600,000.00
22-2430-897299-B-89008893	Waukomis Dr I-29 to Englewood	200,000.00
22-2430-897533-B-89009996	Contingency	519,042.96
22-2430-708016-B-70192304	Red Bridge Road – Wornall to Holmes	1,575,035.06
22-2430-897420-B-89004836	Ward Parkway Two Way Conversion	573,169.95
	TOTAL:	\$8,525,582.35

Section 3. The Director of Public Works is hereby designated as requisitioning authority for Account Nos. 22-2430-897241, 22-2430-897123, 22-2430-897124, 22-2430-897299, 22-2430-897533, and 22-2430-897420. That the Director of Parks and Recreation is hereby designed as requisitioning authority for Account Nos. 22-2430-707287, 22-2430-707299, and 22-2430-708016.

Section 4. That this ordinance, relating to the design, repair, maintenance or construction of a public improvement, is recognized as an ordinance with an accelerated effective date as provided by Section 503(a)(3)(D) of the City Charter and shall take effect in accordance with Section 503 of the City Charter. ...end

I hereby certify that there is a balance, otherwise unencumbered, to the credit of the appropriation to which the foregoing expenditure is to be charged, and a cash balance, otherwise unencumbered, in the treasury, to the credit of the fund from which payment is to be made, each sufficient to meet the obligation hereby incurred.

Tammy Queen
Director of Finance

Approved as to form and legality:

Nicole Roweltte
Assistant City Attorney

Kansas City Page 2 of 3

Kansas City Page 3 of 3

BUDGET ADJUSTMENT

210825

Ordinance Fact Sheet

Ordinance Number

Brief Title	Approval Deadline	Reason	
Appropriating Arterial Street Impact	Fee Funds	To recognize FY 19	/20 and FY 20/21 collected revenue
		and closing of comp	leted projects
Details		Department, Program, o	or Accounts Affected
Reason for Adjustment Waiving a certain procedure of the Cit fee code; appropriating \$8,525,582.35 Fund Balance of the Arterial Street Impact requisition authority; and recognizing	from the Unappropriated pact Fee Fund to various Fee Fund; designating	Sponsor City Manager's Office Public Works From/Transferor(s) or F See attached appro	
Discussion (explain all financial aspects of including future implications, any direct/indirent numbers, ordinance references, and budget	ect costs, specific account	To/Transferee(s) or Fun See attached appro	nd Title(s) priation worksheet & Fiscal Note
The City collects arterial street throughout the fiscal year. Cor Ordinance 190532 was the last recognized collected revenue a project accounts and district co	nmittee Substitute for ordinanc which nd appropriated it to	Policy / Program Impac	t No Yes
In Fiscal Year 2019/20 \$1,440,1 all of the City's impact fee distr 2020/21 \$2,086,969.04 was co City's impact fee districts for a collection of \$3,527,160.99. Pr funded with Arterial Street Imp been completed those funds ca projects or district contingencies Impact Fee Fund has not been 2020/21 to FY 2021/22 and pro	91.95 was collected in icts and in Fiscal Year llected in all of the total two-year ojects previously act Fee Funds have in be reallocated to es. Arterial Street rolled over from FY	Emphasis Change Operational Impact Assessment	
underway need funding restored. There are eight impact fee districts geography. Funds collected in spent within the district. Funds arterial streets per Ordinance Coosts are the design and constrict improvements which improve the arterial street system or construct of the projects of the projects being funded with existing projects or projects who	ricts with fixed the districts are to be s can only be used on 11258 and eligible uction of the traffic capacity of instruct the major ition or maintenance	Do Pass Do Pass (as amer Committee Sub. Fact Sheet prepared by Wes Minder, P.E. Assistant City Mana Fact Sheet reviewed by Charles Leap, OMB	Hold W/o Recommendation Do Not Pass Date 9/13/2021 ger Date
previously adopted planning st		Reference Numbers 011258, 190532	

	LEG	ISLATIV	E FISCAL NO	OTE		ATION 1BER:	21	210825		
LEG	ISLATION IN	N BRIEF:			14014					
Appro	opriating \$8,5	25,582.35 from	n the Unappropriated	Fund Balance of the <i>F</i> Impact Fee		mpact Fee Fun	d to various acc	ounts in the A	rterial Street	
What i	s the purpo	ose of this le	gislation?	·			CAPITAL			
			For the purpose (of funding for the constr	ruction of fixed c	apitalizable asset	ts			
Does	this legisla	ition spend i	money?					YES	Yes/No	
See Sections 01, 02 and 03 for sources of funding										
Does	this legisla	ition estima	te new Revenues?	•				NO	Yes/No	
0							•			
Does	this Legisl	ation Increas	se Appropriations	?				YES	Yes/No	
See	Section 03	for increase	s in appropriation	S			· · · · · · · · · · · · · · · · · · ·		•	
Does	this legislo	ition expana	the scope of city	services, or expa	nd the city's	s infrastructi	ure?	NO	Yes/No	
		-	ssets is included in	the budget. For a	letails see Se	ection 00: " N	Notes" Below	,		
Section	n 00: Notes	<i>:</i>								
Arto	rial Stroot Imr	act Fee Fund h	as not been rolled ove	r from EV 2020/21 to	EV 2021/22 an	d projects curre	ently underway	need funding r	estored to	
Aitei	iui street iirip	act ree rana m	us not been roned ove	continu continu		a projects carre	intry underway	need junuing i	estoreu to	
Five yea	rs of operatio	nal and mainte	nance costs should be							
				ANCIAL IMPACT						
Section 01: If applicable, where are funds appropriated in the current budget?										
Г	FUND	DEPTID	ACCOUNT	PROJECT		FY 21-2	22 BUD	FY 22-	23 EST	
L	22 16	<u> </u>								
Section	• •		re will new reven		!?	EV 24 (22 5115	51/ 00	22 555	
Г	FUND	DEPTID	ACCOUNT	PROJECT		FY 21-2	22 BUD	FY 22-	23 EST	
Castia	- 02. If ann	مطيي ماطمعا		ione ha increase	ıa					
Section			re will appropriat		1.	EV 21 1	חום כנ	EV 22	22 ECT	
Г	2430	DEPTID Various	ACCOUNT B	PROJECT Various		FT Z1-2	22 BUD	FT ZZ-	23 EST	
L			ATIONAL BUDGET			19	8,525,582 525,582.35)			
	IVET HVIPAC	I ON OPERA	ATTOMAL BUDGET	RESERVE ST	ΔΤΙΙς.	(0)	DRAW ON	RESERVES	-	
			SECTION 04. FI	VE-YEAR FISCAL II		ect and indir				
FUND	FUND I	NAME	FY 21-22	FY 22-23	FY 23-24	FY 24-25	FY 25-26	FY 26-27	All Outyears	
TOND	1010	VALVIE	112122	112223	112324	112425	112320	112027	All Outycuis	
		TOTAL REV	-	-	-	-	-	-	-	
FUND	FUND I		FY 21-22	FY 22-23	FY 23-24	FY 24-25	FY 25-26	FY 26-27	All Outyears	
	Arterial Stree	•								
2430	Fur	nd	8,525,582							
	-	OTAL 51/5								
		OTAL EXP	8,525,582	-	-	-	-	-	-	
	Per-YEAR I		(8,525,582)	-	-	-	-	-	-	
		SIX YEARS)	la surla sa t		DATE			(2024		
KFVIFV	VED BY	C	harles Leap		DATE		9/13/	2021		

APPROPRIATION TRANSACTION

CITY OF KANSAS CITY, MISSOURI

210825



DEPARTMENT:

Public Works & Parks and Recreation

BUSINE	SS UNIT:	KCMBU	DATE:	9/8/2021	JOURNAL ID:	
LEDGE	R GROUP:		APPROP	BUDGET PERIO	D: 2022	
	<u>FUND</u>	DEPT ID	ACCOUNT	PROJECT	<u>AMOUNT</u>	
22	2430	707287	В	70192340	377,993.78	
22	2430	707299	B	70221000	600,000.00	
22	2430	708016	B	70192304	1,575,035.06	
22	2430	897123	B	89004825	125,000.00	
22	2430	897123	B	89008700	490,770.98	
22	2430	897124	B	89008254	27,082.70	
22	2430	897124	B	89008895	958,771.86	
22	2430	897124	B	89020217	363,490.74	
22	2430	897241	B	89008824	2,114,499.69	
22	2430	897299	B	89008893	200,000.00	
22	2430	897299	B	89008894	600,724.63	
22	2430	897420	B	89004836	573,169.95	
22	2430	897533	B	89009996	519,042.96	
- - - - - - - - - - - - - - - - - - -						
_						
_						
-						
-						
-						
-		-			_	
-		-			_	
-		-			_	
-					_	
-		-			_	
-		-			_	
					TOTAL	8,525,582.35

DESCRIPTION:

APPROVED BY: Charles Leap, OMB DATE 6/8/21 APPROVED BY: DEPARTMENT HEAD DATE

13

APPROPRIATION TRANSACTION



DESCRIPTION:

APPROVED BY: Charles Leap, OMB

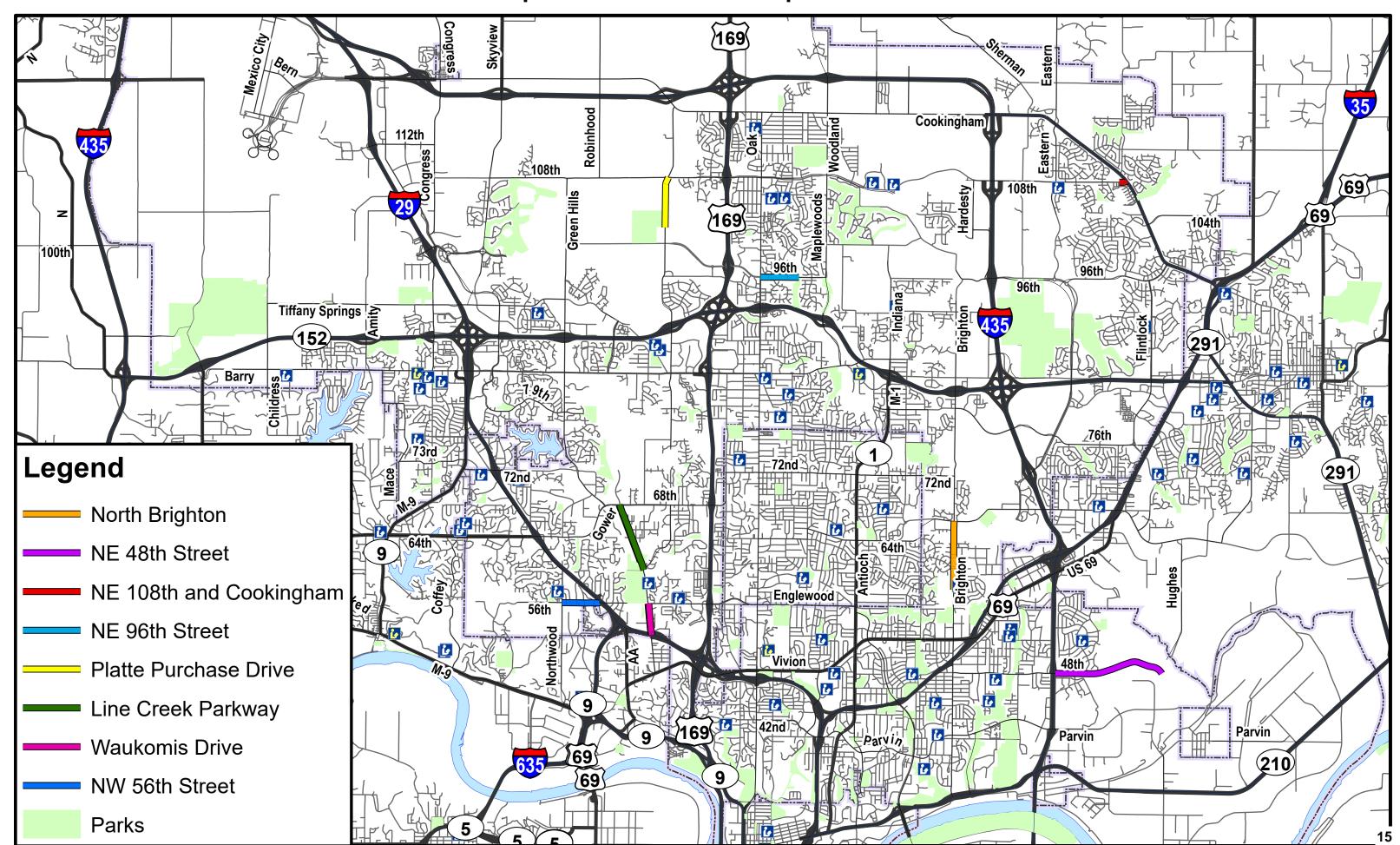
DEPARTMENT:

Public Works & Parks and Recreation

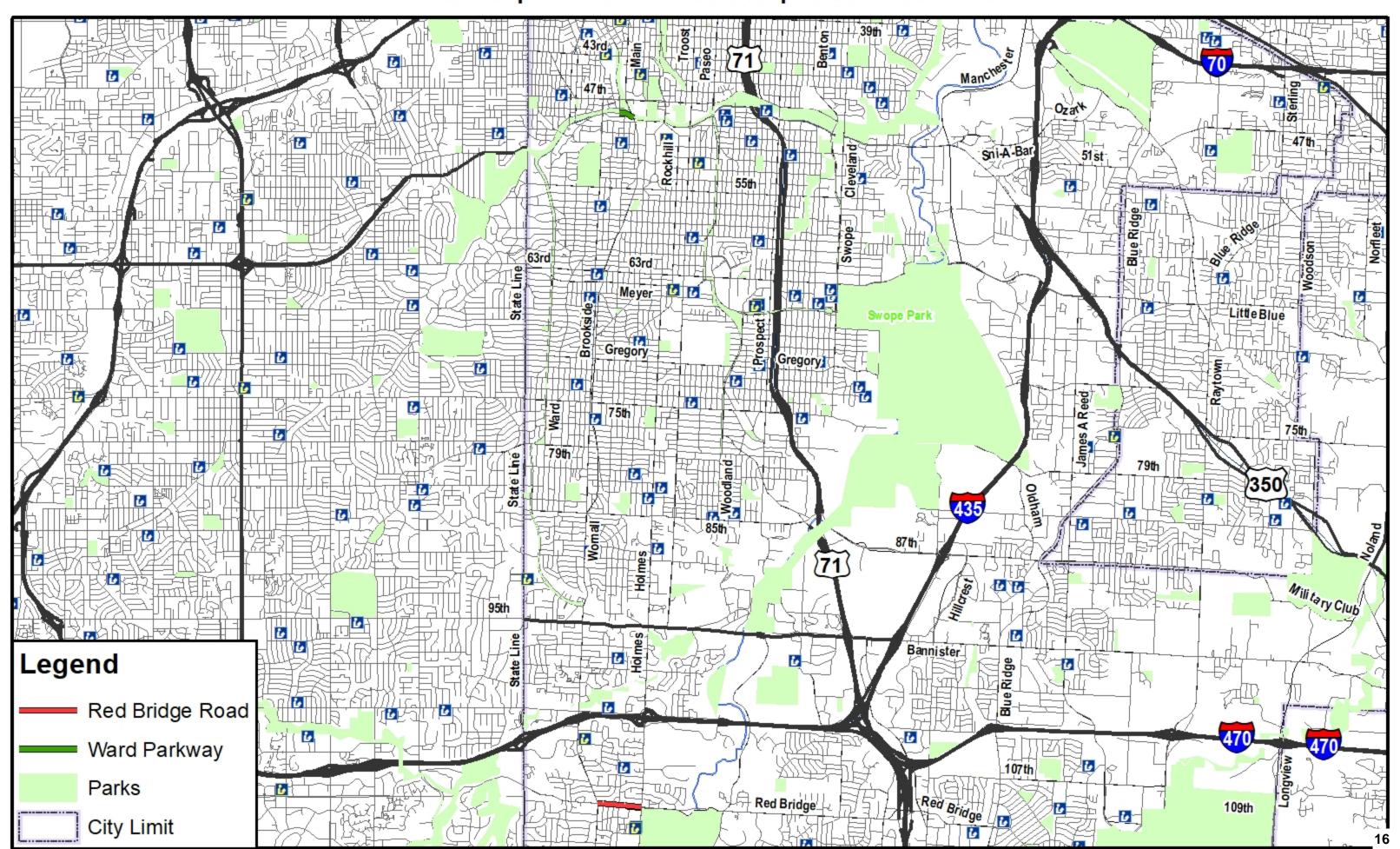
DATE 6/8/21 APPROVED BY: DEPARTMENT HEAD

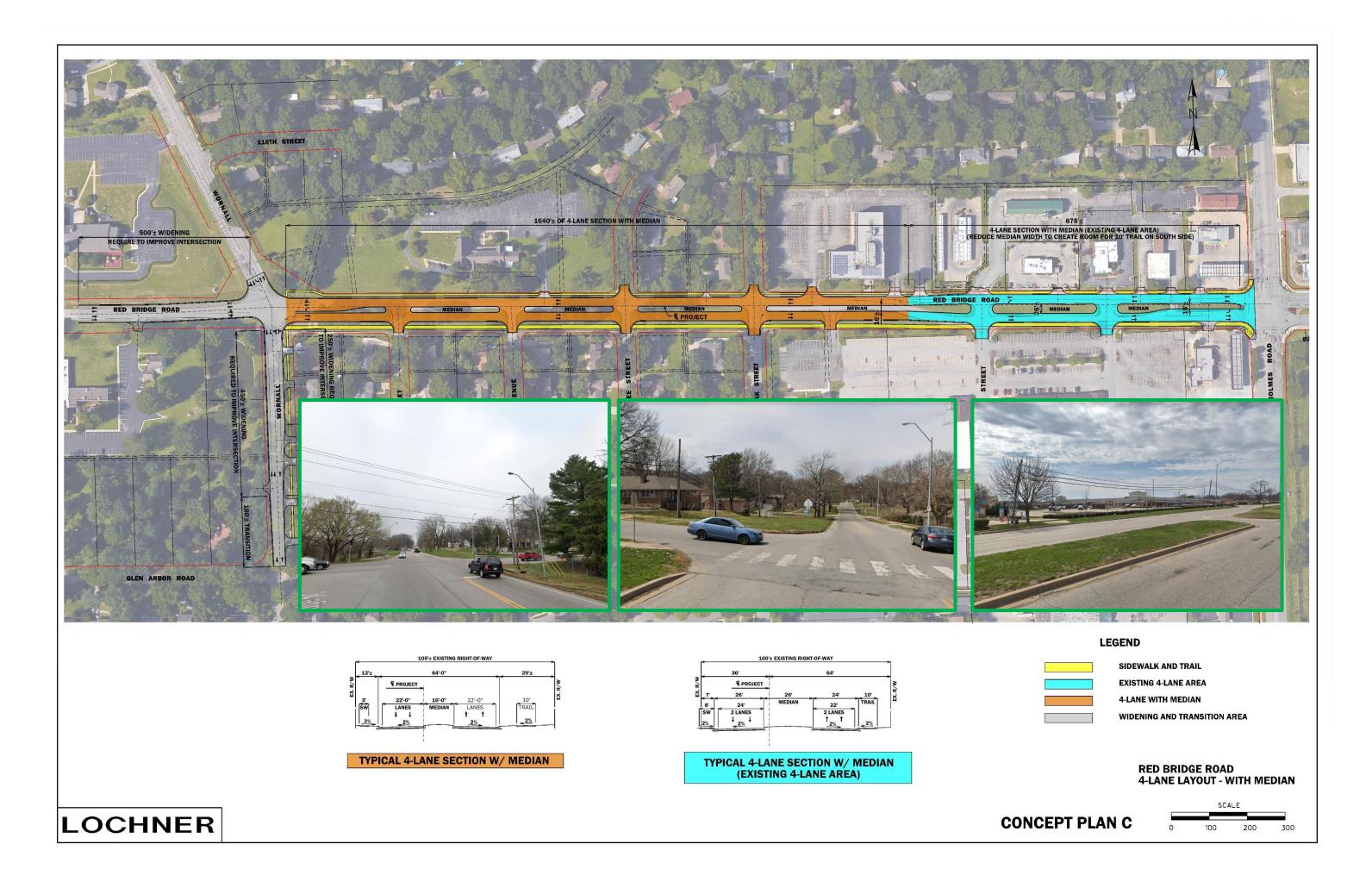
DATE

FY 2022 Impact Fee Ordinance Map North of the River

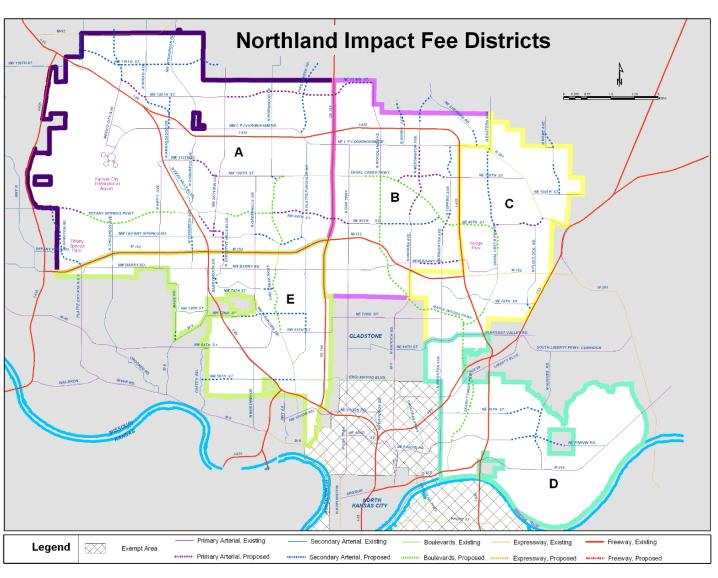


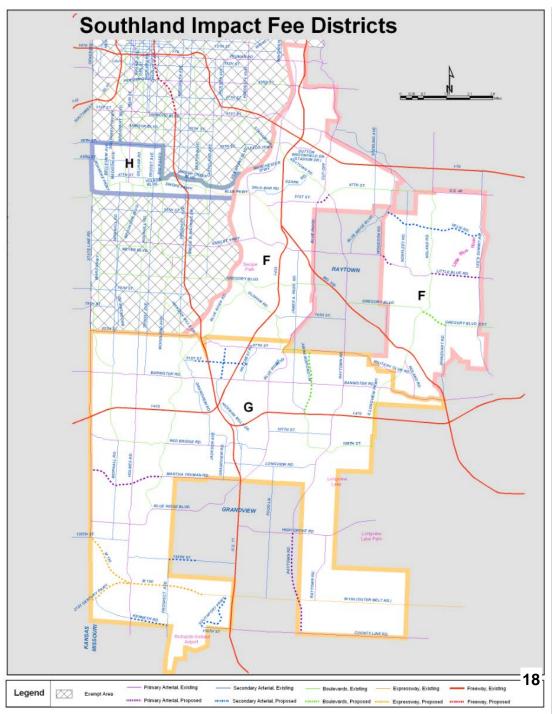
FY 2022 Impact Fee Ordinance Map South of the River





Ordinance 210825



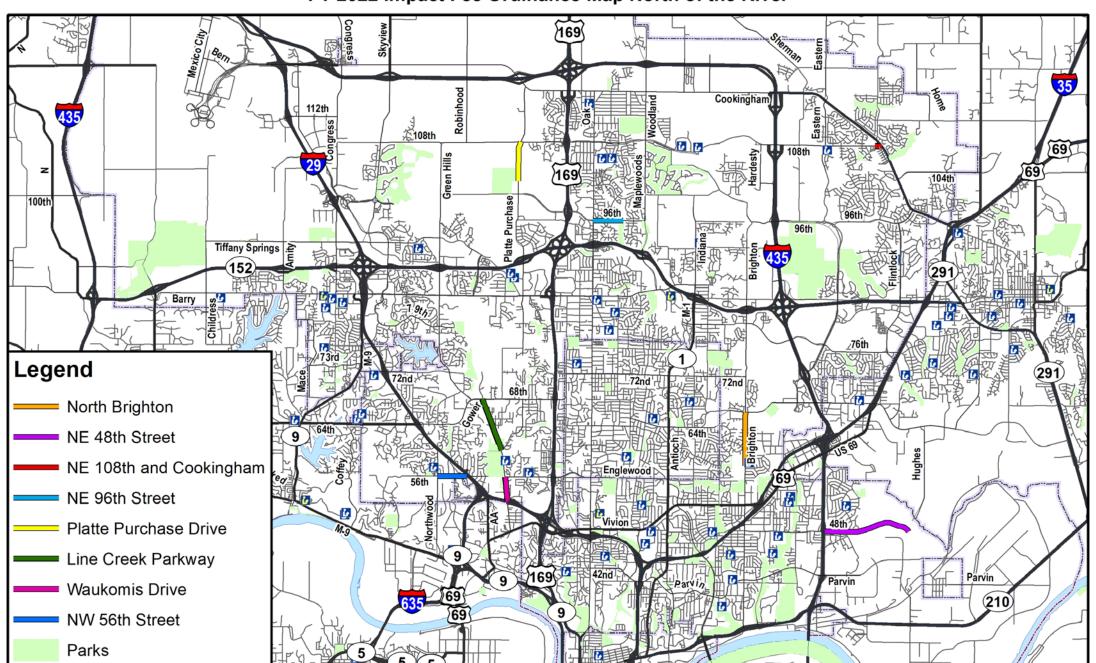


Ordinance 210825

																					* As of 9/22/23
		2003 Total	2004 Total	2005 Total	2006 Total	2007 Total	2008 Total	2009 Total	2010 Total	2011 Total	2012 Total	2013 Total	2014 Total	2015 Total	2016 Total	2017 Total	2018 Total	2019 Total	2020 Total	2021 Total	2022 Total
	Airport Devel Impact Fee (A)	185,220.52	396,223.56	166,857.68	319,144.65	201,601.50	176,899.32	851,586.24	75,052.08	85,394.03	38,781.17	39,244.01	69,316.26	37,898.94	183,061.44	300,769.57	176,943.84	586,174.24	181,853.59	598,491.35	325,936.63
	Birmingham Devel Impact Fee (D)	172,872.83	10,018.89	70,098.11	413,486.91	72,348.76	16,414.95	98,381.39	114,909.95	13,785.65	2,825.28	6,367.98	90,040.10	118,088.82	140,178.81	99,722.56	394,160.08	365,829.27	301,718.40	469,169.32	340,733.63
es	East Devel Impact Fee (F)	91,029.27	168,948.20	197,660.80	138,967.96	51,735.46	113,098.15	251,872.95	50,424.87	58,741.67	8,202.75	27,647.51	5,997.73	83,459.30	10,523.57	81,629.44	6,430.59	10,599.81	32,971.41	114,933.83	9,215.49
3	Line Creek Devel Impact Fee (E)	586,182.90	690,813.05	621,628.19	504,211.41	306,070.32	370,246.09	67,167.74	34,176.51	37,978.31	41,234.88	52,278.32	29,990.61	77,995.28	47,921.63	201,614.59	344,335.49	51,075.95	257,010.91	228,293.31	108,212.06
₩.	North Oak Devel Impact Fee (B)	317,305.50	283,664.20	225,897.83	255,654.73	197,699.74	555,415.49	55,272.64	72,157.72	49,488.65	13,723.75	20,138.81	58,179.62	34,901.42	171,500.35	165,706.89	53,587.36	20,909.26	114,454.44	20,072.85	29,476.89
Š	Plaza Devel Impact Fee (H)	1,102,321.19	990,064.87	234,223.85	(11,952.42)	46,002.72	47,987.04	37,871.99	25,888.03	4,767.44	-	94,378.71	353,998.55	116,098.04	23,270.12	38,872.31	15,215.02	487,496.18	90,457.57	46,582.46	56,188.60
æ	Shoal Ck Devel Impact Fee (C)	298,676.05	683,156.02	355,537.64	259,449.26	501,126.59	270,139.60	89,891.14	283,476.82	78,648.78	24,324.67	30,327.91	15,042.10	66,504.29	76,910.91	91,821.47	104,204.67	105,433.75	77,497.03	54,434.32	51,815.30
_	South Devel Impact Fee (G)	379,795.05	430,870.72	328,068.01	187,603.89	79,789.58	53,942.39	148,270.22	40,379.49	2,600.91	127,036.71	34,201.78	289,673.01	63,947.35	345,508.26	312,858.72	54,619.92	217,803.28	384,228.59	554,991.61	102,095.88
	Total Revenues	3,133,403.31	3,653,759.49	2,199,972.11	2,066,566.39	1,456,374.66	1,604,143.03	1,600,314.31	696,465.47	331,405.43	256,129.22	304,585.03	912,237.98	598,893.44	998,875.09	1,292,995.54	1,149,496.96	1,845,321.74	1,440,191.95	2,086,969.04	1,023,674.49
																					* As of 9/22/23
		2003 Total	2004 Total	2005 Total	2006 Total	2007 Total	2008 Total	2009 Total	2010 Total	2011 Total	2012 Total	2013 Total	2014 Total	2015 Total	2016 Total	2017 Total	2018 Total	2019 Total	2020 Total	2021 Total	2022 Total
	Airport Devel Impact Fee (A)	3,192.05	-	-	-	534,921.46	80,799.39	971,825.24	101,205.03	197,901.55	41,851.47	-	1,820.43	324,032.77	150,000.00	-	-	-	-	-	-
es	Birmingham Devel Impact Fee (D)	3,192.05	-	-	-	-	-	6,348.88	151,502.31	81,892.59	173,891.93	350,000.00	-	174,071.47	-	1,177.09	66,484.36	262,398.84	52,918.37	50,692.02	28,948.94
<u> </u>	East Devel Impact Fee (F)	3,192.05	-	-	-	-	-	1,730.80	259,944.81	469,320.70	56,794.77	10,364.57	90,719.56	1,996.35	167.25	-	-	-	-	-	-
.≓	Line Creek Devel Impact Fee (E)	3,192.05	-	5,847.62	853,818.11	143,265.12	366,751.28	184,571.97	573,419.50	209,042.55	548,770.16	29,096.43	11,933.67	44,712.24	16,285.93	-	-	-	-	-	-
9	North Oak Devel Impact Fee (B)	3,192.05	-	-	-	173,112.43	25,644.80	520.77	269,420.15	196,488.51	-	303,571.17	871.30	113,214.55	239,195.77	12,583.45	-	-	-	-	-
딢	Plaza Devel Impact Fee (H)	3,192.05	57,775.94	-	4,685.67	-	159.68	38,212.73	89,949.37	1,770,186.96	-	849,740.11	269,567.16	68,748.95	-	433,676.23	-	51,404.38	-	-	-
ď	Shoal Ck Devel Impact Fee (C)	3,192.05	-	-	164,422.99	62,311.02	758,545.50	1,398,424.58	219,419.39	572,689.14	120,668.72	1,696.02	1,821.07	61.71	249.48	106,402.65	70,978.71	-	-	-	-
X	South Devel Impact Fee (G)	3,192.05	-	381,570.36	155,905.66	5,063.22	646.18	-	432,029.11	227,828.55	-	789.23	308,394.24	345,736.43	29,014.15	28,131.61	92,418.49	367,692.09	191,707.98	1,834.07	-
	Total Expenditures	25,536.40	57,775.94	387,417.98	1,178,832.44	918,673.25	1,232,546.84	2,601,634.98	2,096,889.68	3,725,350.54	941,977.05	1,545,257.53	685,127.43	1,072,574.48	434,912.58	581,971.03	229,881.56	681,495.30	244,626.35	52,526.09	28,948.94
																					* As of 9/22/23
		2003 Balance	2004 Balance	2005 Balance	2006 Balance	2007 Balance	2008 Balance	2009 Balance	2010 Balance	2011 Balance	2012 Balance	2013 Balance	2014 Balance	2015 Balance	2016 Balance	2017 Balance	2018 Balance	2019 Balance	2020 Balance	2021 Balance	2022 Balance
	Airport Devel Impact Fee (A)	182,028.47	396,223.56	166,857.68	319,144.65	(333,319.96)	96,099.93	(120,239.01)	(26,152.95)	(112,507.53)	(3,070.30)	39,244.01	67,495.83	(286,133.83)	33,061.44	300,769.57	176,943.84	586,174.24	181,853.59	598,491.35	325,936.63
ą	Birmingham Devel Impact Fee (D)	169,680.78	10,018.89	70,098.11	413,486.91	72,348.76	16,414.95	92,032.51	(36,592.36)	(68,106.94)	(171,066.65)	(343,632.02)	90,040.10	(55,982.65)	140,178.81	98,545.46	327,675.72	103,430.44	248,800.03	418,477.30	311,784.69
2	East Devel Impact Fee (F)	87,837.22	168,948.20	197,660.80	138,967.96	51,735.46	113,098.15	250,142.15	(209,519.94)	(410,579.03)	(48,592.01)	17,282.94	(84,721.83)	81,462.95	10,356.32	81,629.44	6,430.59	10,599.81	32,971.41	114,933.83	9,215.49
9	Line Creek Devel Impact Fee (E)	582,990.85	690,813.05	615,780.57	(349,606.71)	162,805.19	3,494.80	(117,404.23)	(539,242.99)	(171,064.25)	(507,535.29)	23,181.89	18,056.94	33,283.04	31,635.70	201,614.59	344,335.49	51,075.95	257,010.91	228,293.31	108,212.06
æ	North Oak Devel Impact Fee (B)	314,113.45	283,664.20	225,897.83	255,654.73	24,587.31	529,770.69	54,751.87	(197,262.44)	(146,999.86)	13,723.75	(283,432.36)	57,308.32	(78,313.14)	(67,695.42)	153,123.44	53,587.36	20,909.26	114,454.44	20,072.85	29,476.89
8	Plaza Devel Impact Fee (H)	1,099,129.14	932,288.93	234,223.85	(16,638.09)	46,002.72	47,827.36	(340.74)	(64,061.34)	(1,765,419.52)	-	(755,361.40)	84,431.38	47,349.09	23,270.12	(394,803.92)	15,215.02	436,091.80	90,457.57	46,582.46	56,188.60
e	Shoal Ck Devel Impact Fee (C)	295,484.00	683,156.02	355,537.64	95,026.26	438,815.57	(488,405.90)	(1,308,533.43)	64,057.43	(494,040.36)	(96,344.05)	28,631.89	13,221.04	66,442.58	76,661.43	(14,581.18)	33,225.96	105,433.75	77,497.03	54,434.32	51,815.30
Z	South Devel Impact Fee (G)	376,603.00	430,870.72	(53,502.35)	31,698.23	74,726.36	53,296.21	148,270.22	(391,649.61)	(225,227.63)	127,036.71	33,412.55	(18,721.23)	(281,789.09)	316,494.11	284,727.11	(37,798.57)	(149,888.80)	192,520.61	553,157.54	102,095.88
	Net Balance	3,107,866.91	3,595,983.55	1,812,554.13	887,733.95	537,701.41	371,596.19	(1,001,320.67)	(1,400,424.21)	(3,393,945.11)	(685,847.83)	(1,240,672.50)	227,110.55	(473,681.04)	563,962.51	711,024.51	919,615.40	1,163,826.44	1,195,565.60	2,034,442.95	994,725.55

Ordinance 22	10825	2022 Available Balance as of 9.22.21	CS Ord 210825 Expenditures	Estimated Ending Balance
	Airport Devel Impact Fee (A)	2,588,901.20		388,901.20
	N Platte Purchase		2,200,000.00	
	North Oak Devel Impact Fee (B)	1,377,393.18		77,393.18
	NE 96th Street		1,300,000.00	
	Shoal Ck Devel Impact Fee (C)	37,535.30		35.30
	NE 108th and MO 291		37,500.00	
e .	Birmingham Devel Impact Fee (D)	1,907,632.84		7,632.84
υ	North Brighton		550,000.00	
alance	NE 48th Street		1,350,000.00	
3a	Line Creek Devel Impact Fee (E)	1,667,730.88		267,730.88
B	Waukomis Drive North		600,000.00	
Net	Waukomis Drive South		200,000.00	
Z	NW 56th Street		600,000.00	
	East Devel Impact Fee (F)	619,859.91	-	619,859.91
	South Devel Impact Fee (G)	1,566,331.95		66,331.95
	Red Bridge Road		1,500,000.00	
	Plaza Devel Impact Fee (H)	162,433.02		2,433.02
	Ward Parkway Two Way		160,000.00	
	Net Balance	9,927,818.29	8,497,500.00	1,430,318.29

FY 2022 Impact Fee Ordinance Map North of the River



FY 2022 Impact Fee Ordinance Map South of the River

