# Citywide Business Plan 2021 Update

Wednesday, October 13, 2021

Office of Management and Budget





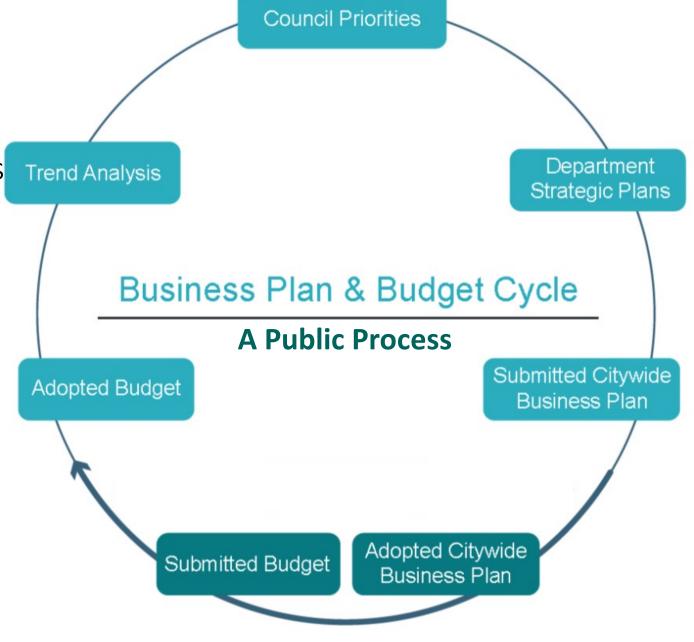
The official blueprint to guide the City's policy and financial decisions

- The plan's three components:
  - The City's Strategic Plan, including the mission, vision, values, goals, objectives, and strategies
  - A Financial Strategic Plan, containing financial objectives
  - A Five-Year-Planning Model that provides baseline and balanced scenarios to evaluate financial and operational alternatives through the planning and budget process



The official blueprint to guide the City's policy and financial decisions

One Year Snapshot



The official blueprint to guide the City's policy and financial decisions

 Establish a method for capital project prioritization for the GO Bond plan

- Goals, objectives and strategies remain the same as 2020 given COVID, no change in elected officials and leadership changes
  - Institute external and internal facing systems for transparent progress reports
- Focus on the Five-Year Financial Plan given volatility caused by COVID

The official blueprint to guide the City's policy and financial decisions

#### **GOKC Question 1**

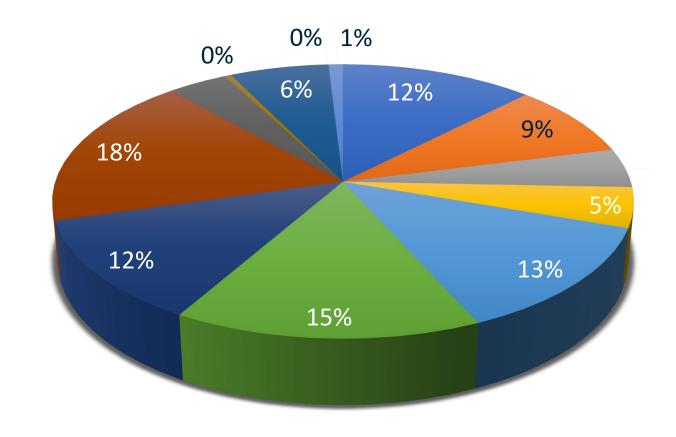
STREETS, BRIDGES, SIDEWALKS

Bond Authority: \$600,000,000

Committed 2018-22: \$196,307,257

Funds Available: \$403,692,743

Amount Available/15 Years Remaining: \$26,912,850





The official blueprint to guide the City's policy and financial decisions GOKC Question 1

	Proposed		Proposed	Proposed	Proposed	Proposed	Council
Project Title	2022-2023		2023-2024	2024-2025	2025-2026	2026-2027	District
QUESTION 1 - ROADS, BRIDGES, SIDEWALKS							
Sidewalk Repair \$	5,000,00	)0 \$	\$ 5,000,000 \$	5,000,000	\$ 5,000,000	\$ 5,000,000	Citywide
ADA Curb Ramps	2,500,00	)0	2,500,000	2,500,000	2,500,000	2,500,000	Citywide
Vivion Road	300,00	)0					District 1
Arlington Road Link	3,000,00	)0					District 1
Street Preservation	20,000,00	)0	20,000,000	20,000,000	20,000,000	20,000,000	Citywide
Complete Streets Implementations	500,00	)0	500,000	1,000,000	1,000,000	1,000,000	Citywide
Park Improvement Life-x CD 3 and CD5			500,000	500,000	500,000	500,000	Districts 3 & 5
Vision Zero	500,00	)0	500,000	1,000,000	1,000,000	1,000,000	Citywide
Sub-Total \$	31,800,00	)0 \$	\$ 29,000,000 \$	30,000,000	\$ 30,000,000	\$ 30,000,000	\$
Pursuant to Committee Substitute for Ordinance No. 210178:							
Raytown Road over Lumpkin's Fork project (Add to 22-23)	\$ -						District 5
63rd Street Reconstruction	\$ -						District 5
Lee's Summit Road	\$ -						District 5

The official blueprint to guide the City's policy and financial decisions

#### **GOKC Question 2**

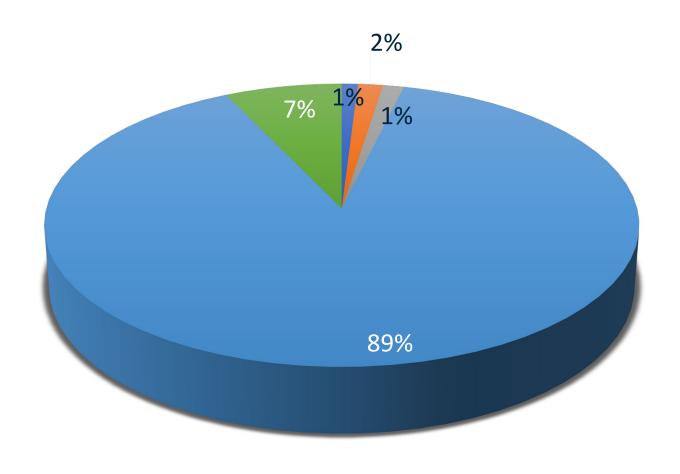
**FLOOD CONTROL** 

Bond Authority: \$150,000,000

Committed 2018-22: \$39,225,613

Funds Available: \$110,774,387

Amount Available/15 Years Remaining: \$7,384,959



The official blueprint to guide the City's policy and financial decisions GOKC Question 2

	Proposed	Proposed	Proposed	Proposed	Proposed	Council
Project Title	2022-2023	2023-2024	2024-2025	2025-2026	2026-2027	District
QUESTION 2 - FLOOD CONTROL						
Swope Park Flyover Bridge		8,000,000				District 5
8501 Holmes		3,500,000				District 5
Lower Brush Creek	3,000,000					District 3
Brookside Interceptor				6,000,000		District 4
Public Art - Flood Control	36,768	116,162		60,606		Citywide
Sub-Total	\$ 3,036,768	11,616,162	\$	6,060,606 \$		\$

The official blueprint to guide the City's policy and financial decisions

#### **GOKC Question 3**

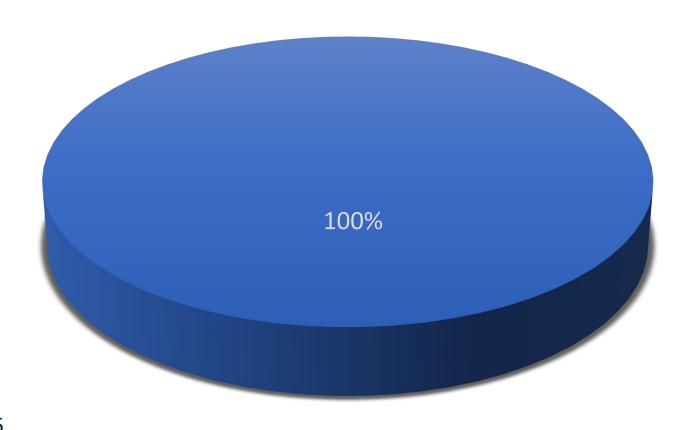
**BUILDINGS, ADA** 

Bond Authority: \$50,000,000

Committed 2018-22: \$42,895,309

Funds Available: \$7,050,691

Amount Available/15 Years Remaining: \$470,046



The official blueprint to guide the City's policy and financial decisions GOKC Question 3

	Proposed	Proposed	Proposed	Proposed	Proposed	Council
Project Title	2022-2023	2023-2024	2024-2025	2025-2026	2026-2027	District
QUESTION 3 - PUBLIC BUILDINGS						
Kansas City Zoo ADA Compliance	1,500,000	2,000,000				Citywide
Convention Facilities - ADA	1,050,000					Citywide
Public Art	25,758	20,202				Citywide
Sub-Total \$	2,575,758	2,020,202	9	<b></b>	\$ \$	5

#### **CIP Technical Committee**

CIP Tech Committee – 4-6 meetings are scheduled during the month of May-September. Representatives from City Manager's Office, Parks & Recreations, Public Works, General Services, City Planning and Development, Water Services, and Finance

- Developed recommended data driven scoring method
- Capital departments submitted projects to CIP Tech Committee for review
- New PIAC integration on GO Bond: PIAC representative in consultation with City Council member submitted project
- Projects are scored

### Recommended Scoring Method

#### Key categories

- Maintenance Condition based on age of asset or asset condition rating (25%)
- Environmental Justice projects that are within or serve EJ census tracts (15%)
- Modal Choice projects improve modal choice for transit, pedestrians, bicyclists, ADA, autos (15%)

### Recommended Scoring Method

#### Secondary categories

- Project Development provide higher score for those that are farther along in process (10%)
- Project Leverage scaled scoring for amount of grant funding (10%)
- Usage number of residents or jobs within a one mile radius (10%)
- Environmental Sustainability extra points if it implements a green solution or watershed plan (5%)
- Economic/Activity Centers provides additional points for those that serve an activity center as defined by MARC (5%)
- Safety asset with known fatalities or high rate of disabling injuries (5%)

#### **Next Steps**

- Weeks of 10/20/21 and 10/27/21
  - Follow up on capital scoring
  - Update on system to manage internal/external reporting for transparency
  - Five-Year Financial Plan

- Code requires passage by 11/1/21
  - Baseline for Submitted Budget



## Questions?