

# City of Kansas City, Missouri Water Services Department Terry Leeds, Director

<ul><li>☐ Executed Contract File</li><li>☐ Contractor</li></ul>
☐ Finance
☐ City Clerk
☐ Surety
☐ Granting Agency
□ Project Manager
☐ CM/Inspector
□ Design Professional
<b>-</b>

# Project Manual

**FOR** 

## PROJECT/CONTRACT NO. 81000978 / 1628

# CITY WIDE SEWER MAIN REHABILITATION – FISCAL YEAR 2022

## **BIDDER/ADDRESS**

Company	 		
Contact			
Address			
Phone			
Fax			
Email			

Project Manager: Paul South Telephone: 816-513-0263

Email: <u>paul.south@kcmo.org</u>



### **ADDENDUM NUMBER 1**

Project Number 81000978

Project Title City Wide Sewer Main Rehabilitation - Fiscal Year 2022

### ISSUE DATE: **April 23, 2021**

Bidders are hereby notified that the Bidding and Contract Documents for the above project, for which Bids are to be received on <u>May 11, 2021</u>, are amended as follows:

The Mandatory Pre-Bid Conference time for this Project stated in Document 00130 - Invitation to Bid shall be changed to: April 27, 2021 at **4:00 PM**.

### **Bidding Requirements**

- 1. Delete and replace the following section(s):
  - a. Delete Document, Sec. 00412 Adjustable Unit Prices, Table I and replace with the following Document, Sec. 00412 Adjustable Unit Prices, Table I.

### **Specifications**

- 1. Delete and replace the following section(s):
  - a. Delete Document, Sec. 01015 Specific Project Requirements, and replace with the following Document, Sec. 01015 Specific Project Requirements.
  - b. Delete Document, Sec. 02505 Standard Specifications for Private Building Sewers in Public Right-Of-Way dated 5/23/2016, and replace with the following Document, Sec. 02505 Sanitary Sewer Service Line and Connections dated 3/22/2021.
  - c. Delete Document, Sec. 06010 Cured-In-Place-Pipe (CIPP) dated 5/08/2020, and replace with the following Document, Sec. 06010 Cured-In-Place-Pipe (CIPP), CIPP Point Repairs and End Seals dated 3/04/2021.
  - d. Delete Document, Sec. 06012 Trenchless Rehabilitation of Sewer Lateral and Main Line to Sewer Lateral Connections dated 5/23/2016, and replace with the following Document, Sec. 06012 Rehabilitation of Sewer Laterals and Sewer Lateral Connections dated 3/22/2021.

NOTE: Bidders must acknowledge receipt of this Addendum by listing the number and date, where provided, on the Bid Form - Document 00410.

### **ADJUSTABLE UNIT PRICES**

Project Number: 81000978 / 1628
Project Title: City Wide Sewer Main Rehabilitation
FY 2022

NOTE: IN THE EVENT OF DISCREPANCY, UNIT PRICE SHALL GOVERN. The prices shown in this table are "Not To Exceed" Prices and lower prices may be negotiated based upon project scope of work.

TABLE A - Sewer Main Line Repair - CIPP (Cured-In-Place-Pipe) Installation Cost for Complete Manhole to Manhole Segments ONLY - City of Kansas City, MO

(Pricing to be per linear foot)	1 to 149 ft.	150 to 249 ft.	250 to 399 ft.	400 to 599 ft.	600 ft. and above
8" Dia. *					
6.0mm@					
7.5mm@					
10" Dia. *					
6.0mm@					
7.5mm@					
12" Dia. *					
6.0mm@					
7.5mm@					
9.0mm@					
10.5mm@					
12.0mm@					
15" Dia. *					
7.5mm@					
9.0mm@					
10.5mm@					
12.0mm@					
18" Dia.					
9.0mm@					
10.5mm@					
12.0mm@					

13.5mm@			
21" Dia.			
9.0mm@			
10.5mm@			
12.0mm@			
13.5mm@			
24" Dia.			
9.0mm@			
10.5mm@			
12.0mm@			
13.5mm@			
15.0mm@			
16.5mm@			
18.0mm@			
27" Dia.			
15.0mm@			
16.5mm@			
18.0mm@			
30" Dia.			
10.5mm@			
12.0mm@			
13.5mm@			
15.0mm@			
16.5mm@			
18.0mm@			
19.5mm@			
21.0mm@			
32" Dia.			
18.0mm@			
19.5mm@			
21.0mm@			
22.5mm@			
36" Dia.			

10.5mm@			
12.0mm@			
13.5mm@			
15.0mm@			
16.5mm@			
18.0mm@			
19.5mm@			
21.0mm@			
22.5mm@			
24.0mm@			
25.5mm@			
27.0mm@			
28.5mm@			
42" Dia.			
12.0mm@			
15.0mm@			
18.0mm@			
21.0mm@			
48" Dia.			
15.0mm@			
18.0mm@			
21.0mm@			
24.0mm@			
25.5mm@			
27.0mm@			
28.5mm@			
30.0mm@			
60" Dia.			
31.5mm@			
33.0mm@			
34.5mm@			
36.0mm@			
66" Dia.			

34.5mm@			
36.0mm@			
37.5mm@			
39.0mm@			
40.5mm@			
42.0mm@			
43.5mm@			
45.0mm@			
46.5mm@			
48.0mm@			
49.5mm@			
51.0mm@			
52.5mm@			
54.0mm@			
55.5mm@			
72" Dia.			
37.5mm@			
39.0mm@			
40.5mm@			
42.0mm@			
43.5mm@			
45.0mm@			
46.5mm@			
48.0mm@			
49.5mm@			
51.0mm@			
52.5mm@			
54.0mm@			
55.5mm@			

<sup>\*</sup> Includes bypass pumping costs or access if manhole top must be removed. Table A is per Standard Specification 06010 – Cured-In-Place-Pipe Liner (CIPP).

INVERSION LENGTH Table B - CIPP Service Laterals - City of Kansas City, MO

	< 5 LF	5-20 LF	> 20
4" dia.			LF
6" dia.			

Table B includes mobilization, line cleaning if necessary, pre-post-construction CCTV, CIPP of the service lateral from the public main line to the R/W line or permanent easement line, and service line connection sealing system (BLD, Epros DrainLCR/MTH full diameter CIPP lateral liner, or approved equal).

Pricing to be per linear foot.

MANHOLE REHABILITATION VERTICAL FOOTAGE - Table C - Manhole Sealing

(48 inch diameter) - City of Kansas City, MO

	(to men anameter) end, end end, me						
(Prices to be per Vertical Foot)	Work Orders up to 50 VF		Work Orders up to 50 VF Work Orders 51 to 200 VF		Work Orders over 200 VF		
	Manholes up to 8 VF deep	Manholes > 8 VF	Manholes up to 8 VF deep	Manholes > 8 VF	Manholes up to 8 VF deep	Manholes > 8 VF	
Cementitious							
Ероху							
Cementitious & Epoxy							

MANHOLE REHABILITATION VERTICAL FOOTAGE - Table D - Manhole Sealing

(60 inch diameter) - City of Kansas City, MO

(Prices to be per Vertical Foot)	Work Orders up to 50 VF		Work Orders 51 to 200 VF		Work Orders over 200 VF	
	Manholes up to 8 VF deep	Manholes > 8 VF	Manholes up to 8 VF deep	Manholes > 8 VF	Manholes up to 8 VF deep	Manholes > 8 VF
Cementitious						
Ероху						
Cementitious & Epoxy						

### MANHOLE REHABILITATION VERTICAL FOOTAGE - Table E - Manhole Sealing (72 inch diameter) - City of Kansas City, MO

(Prices to be per Vertical Foot)	Work Orders up to 50 VF		Work Orders 51 to 200 VF		Work Orders over 200 VF	
	Manholes up	Manholes	Manholes up	Manholes	Manholes up	Manholes
	to 8 VF deep	> 8 VF	to 8 VF deep	> 8 VF	to 8 VF deep	> 8 VF
Cementitious						
Ероху						
Cementitious & Epoxy						

Table C, D, and E is per Standard Specification 03362 – Manhole Cementitious Liner and 03363 - Manhole Epoxy Liner.

## POINT REPAIRS - Table F - Point Repair Pipe installation - City of Kansas City, M

(Pricing to be per	1 to 10 ft		11 to 50	ft.
linear foot)	Non Paved	Paved	Non Paved	Paved
8" Dia. to 10" Dia.				
0 to 15 feet deep				
15.1 + feet deep				
12" Dia. to 15" Dia.				
0 to 15 feet deep				
15.1 + feet deep				
18" Dia.				
0 to 15 feet deep				
15.1 + feet deep				

Table F includes mobilization, site work, and replacement and reconnection of the sanitary sewer service line within the trench width and not less than 5 L.F. (whichever is greater) of the service line (matching the size of the existing line). Service lines shall be connected to the main line in accordance with Standard Specification 02505.

Payment for point repairs on pipe diameters greater than 18" or lengths greater than 50 LF will be based on time and materials.

MANHOLES - Table G - New Manhole Construction - City of Kansas City, MO

(Prices to be per Vertical Foot)	48" Diamete	er Manhole	60" Diameter Manhole		72" Diameter Manhole	
	Manholes up to 8 ft. (each)	additional VF \$ per ft.	Manholes up to 8 ft. (each)	additional VF \$ per ft.	Manholes up to 8 ft. (each)	additional VF \$ per ft.
Non Paved		, , , , , , , , , , , , , , , , , , ,				
Paved						

Table G is per Standard Specification 03370 – Sewer Manhole Construction.

### MANHOLES - Table H - Service Laterals in Separated Sewer Areas - City of Kansas City, MO

Unit	Lateral Repair/Replacement Type	Unit Price
Each	Open Cut Lateral Replacement (Paved)	
Lacii	Open Cut Lateral Replacement (Faveu)	
Each	Open Cut Lateral Replacement (Non Paved)	
F	OIDD Ob and Lineau Dannain (40 In ab as)	
Each	CIPP Short Liner Repair (18 Inches)	

Table H is per Standard Specification 06012 - Trenchless Rehabilitation of Sewer Lateral and Main Line to Sewer Lateral Connections and Drawing 06010-1 CIPP Lined Pipe Saddle Connection.

### Table I

In determining the lowest and best bid, please complete the unit price table below using the Unit Cost prices listed above from tables.

NOTE: The Unit Cost price listed below must match the Unit Cost price in Table A exactly.

			iisted below must match the onit cost price ii	II I able A	
Item No.	Quantity	Unit	Item Description:	Per Unit	Extension
1	7750	L.F.	Install 8-inch CIPP (6mm) - 1 to 149 ft.		
2	8500	L.F.	Install 8-inch CIPP (6mm) - 150 to 249 ft.		
3	10,000	L.F.	Install 8-inch CIPP (7.5mm) - 150 to 249 ft.		
4	31,000	L.F.	Install 8-inch CIPP (6mm) - 250 to 399 ft.		
5	2800	L.F.	Install 8-inch CIPP (6mm) - 400 to 599 ft.		
6	3300	L.F.	Install 10-inch CIPP (7.5mm) - 1 to 149 ft.		
7	13,500	L.F.	Install 10-inch CIPP (7.5mm) - 150 to 249 ft.		
8	32,500	L.F.	Install 10-inch CIPP (6mm) - 250 to 399 ft.		
9	2900	L.F.	Install 12-inch CIPP (7.5mm) - 1 to 149 ft.		
10	10,000	L.F.	Install 12-inch CIPP (9mm) - 250 to 399 ft.		
11	3000	L.F	Install 12-inch CIPP (10.5mm) - 250 to 399 ft.		
12	5200	L.F.	Install 15-inch CIPP (12mm) - 250 to 399 ft.		
13	1850	L.F.	Install 18-inch CIPP (13.5mm) – 1 to 149 ft.		
14	1100	L.F.	Install 18-inch CIPP (13.5mm) - 150 to 249 ft.		
15	7300	L.F.	Install 21-inch CIPP (13.5mm) - 150 to 249 ft.		
16	3300	L.F.	Install 24-inch CIPP (18mm) - 150 to 249 ft.		
17	1900	L.F.	Install 27-inch CIPP (18mm) - 150 to 249 ft.		
18	500	L.F.	Install 30-inch CIPP (21mm) - 1 to 149 ft.		
19	850	L.F.	Install 33-inch CIPP (21mm) - 150 to 249 ft.		
20	370	L.F.	Install 42-inch CIPP (21mm) - 250 to 399 ft.		
21	230	L.F.	Install 48-inch CIPP (30mm) - 150 to 249 ft.		
22	30	L.F.	4" CIPP Service Laterals (6-20 LF)		
23	30	L.F.	6" CIPP Service Laterals (6-20 LF)		
24	250	L.F.	Point Repair Paved 8" to 10" Diameter (0 to 15 feet deep) - 1 to 10 feet		
25	250	L.F.	Point Repair Non Paved 8" to 10" Diameter (0 to 15 feet deep) - 1 to 10 feet		
26	200	L.F.	Point Repair Paved 12" to 15" Diameter (0 to 15 feet deep) - 1 to 10 feet		
27	200	L.F.	Point Repair Non Paved 12" to 15" Diameter (0 to 15 feet deep) - 1 to 10 feet		
28	50	L.F.	Point Repair Paved 12" to 15" Diameter (0 to 15 feet deep) - 1 to 10 feet		
29	3	Each	New Manhole Construction 48" Diameter (up to 8 feet deep) - Paved		

30	3	Each	New Manhole Construction 60" Diameter (up to 8 feet deep) – Paved		
31	10	Each	Open Cut Lateral Replacement (Non Paved)		
32	10	Each	Open Cut Lateral Replacement (Paved)		
33	120	Each	CIPP Short Liner Repair (18 inch) for separated sewer areas		
			See Paragraph 4 of 00410 – Construction Bid Form	Sum	\$

### SECTION 01015 - SPECIFIC PROJECT REQUIREMENTS

### PART 1 - GENERAL

### 1.01 SUMMARY

A. This section covers the modification of specifications for this Project. Any specification that is modified for this Project is listed in Part 3 of this Section by Division. If the Division or specification is not included in this Section, then the Project specification in the Division remains intact.

### 1.02 SPECIFICATION MODIFICATIONS

A. In the event Section 01015 – Specific Project Requirements conflicts with other project specifications of Divisions 01 through 06; the requirements of this Section shall govern.

### 1.03 RELATED SECTIONS

- A. Section 01000 General Project Requirements.
- B. Section 01300 Submittals.
- C. Section 01320 Construction Progress Documentation.
- D. Section 01581 Public Communications.
- E. Section 02505 Private Building Sewers.
- F. Section 06010 Sanitary Sewer Manhole Castings.

### 1.04 QUALITY ASSURANCE

A. The Contractor is responsible for the quality assurance and quality control of the Work.

### 1.05 INFORMATION PROVIDED BY THE CITY

A. As provided in the Contract Documents.

### 1.06 DESCRIPTION OF PROJECT

- A. The work to be performed under these Contract Documents shall be consistent with Section 00700 General Conditions in the construction, installation, and completion of all work required in connection with the City Wide Sewer Main Rehabilitation Fiscal Year 2022 in Kansas City, Missouri.
- B. The work to be performed under these Construction Contract Documents is generally described as follows:

Installation of all materials necessary for removal, replacement, and rehabilitation of existing sewer mains and the structures in the wastewater collection system and all other miscellaneous work as directed by the Water Services Department. No guarantee is made as to the value of the work that will be assigned. Work will be assigned by means of Work Orders on an as

needed basis. In the event that the unit price cost does not exist for the work assigned, the cost shall be determined in accordance with Article 11 of the General Conditions. All work will be in Kansas City, Cass, Clay, Jackson and Platte Counties, Missouri. At its sole discretion, the City deserves the right to renew this contract up to a maximum of two (2) renewals.

The construction and removal of pipelines and conduits will be done by the following method:

Open-Cut AND/OR Cured-In-Place-Pipe (CIPP), or other trenchless reconstruction proven technologies.

- The process shall be a custom designed pipe that will provide structural repair to the host pipe.
- The process must be the most effective in reducing infiltration.
- There must be independent third-party verification of long-term physical properties and the enhancement factor in pipe design.
- The end pipe product shall not reduce sewer flow after installed in the host pipe. An ISO 9001:2000 quality control and assurance program, or equal, must be in place for engineering applications, manufacturing and installation. Independent verification of this program is required.
- A vertically integrated company is an advantage.
- A 24-hour emergency response time is mandatory. The contractor shall respond to City's inquiries within 24 hours.

### 1.07 CONTRACT DRAWINGS

A. The Drawings on which the Form 00412 Adjustment Unit Prices and Contract are to be based are entitled "City Wide Sewer Main Rehabilitation". The Drawings are to be supplemented by additional shop and dimension drawings of materials and equipment and other drawings where specified. The following drawings are included in the Drawings:

Drawing Number	Sheet Numbe	Title
Number		Title
N/A	N/A	N/A

### 1.08 MATERIALS FURNISHED BY THE CITY

A. The City will provide the following equipment or materials to be used for the Project. All materials required to complete the Work in accordance with the

Contract Documents shall be furnished, installed, and paid for by the Contractor.

1. No equipment or materials will be provided by the City

### 1.09 SEQUENCE OF WORK

- A. Contractor shall proceed with the work in the following general sequence for each segment of sewer.
  - 1. Where excavation is required, call 1-800-DIGRITE or 811 to confirm location of underground utilities in accordance with Missouri One Call System requirements.
  - 2. Take Preconstruction Photographs.
  - 3. Contractor shall set up bypass pumping operations as necessary.
  - 4. Contractor shall remove and dispose of waste materials.
  - 5. Contractor shall perform the pre-construction television inspection of the sewer if needed.
  - 6. Contractor shall locate all active service connections.
  - 7. Contractor shall replace/rehabilitate all pipe specified.
  - 8. Contractor shall reconnect all active service connections.
  - 9. Contractor shall perform Post CIPP Open Cut Lateral Replacement or Later Connection Full Wrap CIPP Short Liner, if mainline sewer is located in the Separate Sewer System or directed by the City.
  - 10. Contractor shall perform site restoration.
  - 11. Contractor shall perform the post-construction television inspection of the sewer.
  - 12. Contractor shall rehabilitate/replace manholes

### 1.10 CONSTRUCTION SCHEDULE

The Contractor is obligated to complete the rehabilitation/replacement of a minimum 28 miles of the sewer distribution system 400 calendar days from the Notice to Proceed. After the first 100 days for site analysis, cleaning, and preparation of sewer lines, Contractor shall have the following CIPP quantity goals to complete within 100 day periods:

Days from Notice to Proceed	CIPP Quantity (miles)
0 - 100	0 - 3
101 - 200	9
201 - 300	10
301 - 400	9

CIPP quantity goals in the 100 day periods are flexible depending on any quantities of large diameter pipes rehabilitated. However the Contractor must rehabilitate a minimum of 5 miles of CIPP each 100 days after the first 100 days from Notice to Proceed. The overall contract minimum obligation is 28 miles of rehabilitation/replacement within 400 calendar days from the Notice to Proceed

PART 2 – PRODUCTS

Not Used.

### PART 3 – EXECUTION

- 3.01 DIVISION 1 GENERAL REQUIREMENTS, SPECIFICATION MODIFICATIONS
  - A. Division 1 General Requirements is modified as follows:
  - B. Section 01000 General Project Requirements is modified as follows:
    - 1. In accordance with paragraph SUBMITTALS, the Contractor is not required to provide a Construction Site Plan.
    - 2. PERMITS and DEGRADATION FEES. Contractor shall be responsible for all costs of permits and degradation fees pertaining to the scope of work in this contract. Public Works Department will require an excavation permit for each individual manhole excavation and a degradation fee for each area of pavement disturbed within the street right-of-way.
  - C. Section 01300 Submittals
    - 1. Schedule of Values.
    - 2. As provided in the General Conditions, and after review of the preliminary progress schedule at the preconstruction conference and before submission of the first Application for Payment, Contractor shall prepare and submit to City for review a Schedule of Values for the construction phases of the project. The Schedule of Values, showing the estimated quantity and value of each kind of work must be approved by City before any Application for Payment is prepared.
    - D. Preconstruction Conference.
      - a. Preliminary Project Schedule, submit one (1) copy.
      - b. Project Baseline Schedule, submit one (1) copy.

c. Documents that are to be submitted in hard copy format are to be delivered to the following:

Water Services Department 4800 East 63<sup>rd</sup> Trafficway Kansas City MO 64130-4626 United States of America Attn: Paul South

Project Manager

E. Section 01320 – Construction Progress Documentation

- 1. In accordance with Section 01320, paragraph 1.06, Contractor shall provide a Schedule Level that meets the minimum requirements of a Level 2 Detail Schedule.
- 2. In accordance with Section 01320, paragraph 1.08, a Cost Correlation is not a requirement of the Project.
- 3. The Contractor shall prepare all schedules using Microsoft Project.
- G. Section 01581 Public Communications
  - 1. There is no public meeting required for this contract.

### 3.02 DIVISION 2 – SITEWORK, SPECIFICATION MODIFICATIONS

- A. Division 2 is modified as follows:
- B. Section 2505 Private Building Sewers VERIFICATION OF SERVICE CONNECTIONS. For each service connection encountered, the Contractor shall verify the type (sanitary or storm) and status (live or inactive) by dye testing, television inspection, or combination thereof.

### 3.03 DIVISION 3 – CONCRETE, SPECIFICATION MODIFICATIONS

A. Division 3 is modified as follows: No Modifications.

### 3.04 DIVISION 5 – METALS, SPECIFICATION MODIFICATIONS

A. Division 5 is modified as follows: No Modifications.

### 3.05 DIVISION 6 – WOODS AND PLASTICS, SPECIFICATION MODIFICATIONS

- A. Division 6 is modified as follows:
- B. Section 06010 CIPP
- 1. ODOR CONTROL. Contractor shall use an odor neutralizer if during or after the lining operations the odors are present near or inside a residence or business. Contractor shall use Ecosorb by OMI Industries or approved equal.
- 2. OPERATION OF EXISTING SEWER. The capacity of the existing sewer must be maintained. Contractor shall provide temporary bypass facilities to maintain the capacity of the sewer. When pumping and bypassing is required, the Contractor shall supply all equipment necessary to divert the flow of wastewater around the main sewer section being televised, cleaned or rehabilitated. No sewage shall be discharged into surrounding waterways. The Contractor will be held responsible for any wastewater backups caused by his operations and any damage to public or private property as a result of wastewater backing up.
- 3. SERVICE CONNECTIONS. Contractor is to install Full Wrap CIPP Short Liners of 18-inches for all service laterals that are reestablished within the separated sewer area of Kansas City, Missouri or as directed by the City. For service laterals in the separated sewer area that are unable to be lined with CIPP Short Liners, contractor shall open cut and replace the lateral up to 5 linear feet from the connection to the main line. Open cut lateral repair should be performed post mainline CIPP in accordance with detail 06010-1 CIPP LINED PIPE SADDLE CONNECTION.

### 4. 1.08 CIPP INSTALLER QUALIFICATIONS

A. The CIPP Installer and its key field installation personnel scheduled for the project shall have experience within the last five (5) years, from the date of submittal, with the installation of CIPP as specified herein:

- 1. The Contractor shall provide a minimum of five (5) references for projects that the installer and key personnel have completed at least 500,000 linear feet of CIPP in diameters ranging from 8 to 42 inches in diameter. If CIPP pipes larger than 42 inches in diameter is specified for the Work, the Installer's references shall include experience with the installation of CIPP in pipes with like diameters. The project references shall include the name and telephone number of the contact person who has direct knowledge of the performance of the CIPP Installer. The reference must indicate an acceptable performance by the Installer.
- 2. Resumes of key field installation personnel (superintendent, foreman, cutter operator) shall be submitted to the City/Design Professional. All changes of key personnel during the execution of the Project requires submittal of the resumes for the personnel to be substituted.

END OF SECTION

### SECTION 06010 – CURED-IN-PLACE PIPE (CIPP), CIPP POINT REPAIRS AND END SEALS

### PART 1 - GENERAL

#### 1.01 SUMMARY

This section covers work involved with the trenchless rehabilitation of sanitary sewers by the installation of a resin-impregnated flexible tube or liner which is inserted into the original conduit by use of hydrostatic head or air pressure. The resin is cured by circulation of hot water or steam within the tube. When cured and complete, the installed Cured-In-Place-Pipe (CIPP) liner shall extend from one manhole to the next in a continuous, tight-fitting, corrosion resistant, watertight, pipe within a pipe with a life expectancy of 50 plus years. Neither the CIPP system selected by the Contractor, nor its installation, shall cause adverse effects to any of the City's processes or facilities. This section also covers CIPP end seals, pipe end seals and CIPP sectional point repairs.

### 1.02 SPECIFICATION MODIFICATIONS

A. It is understood that throughout this section these Specifications may be modified by appropriate items in Section 01015 – Specific Project Requirements or as indicated in the Contract Drawings.

### 1.03 **RELATED SECTIONS**

- A. Section 01015 Specific Project Requirements.
- B. Section 01270 Adjustment Unit Prices and Measurement Procedures.
- C. Section 01300 Submittals.
- D. Section 01566 Cleanup Operations.
- E. Section 01700 Traffic Control.
- F. Section 02676 Sewer Line Cleaning.
- G. Section 02686 Closed Circuit Television (CCTV) Inspection.
- H. Section 06012 Rehabilitation of Sewer Laterals and Sewer Lateral Connections.

### 1.04 CODES AND STANDARDS

- A. The publications listed below form a part of this specification to the extent referenced. The publications are referred to within the text by the basic designation
- B. American Society for Testing and Materials (ASTM):

ASTM D638	Standard Test Method for Tensile Properties of
	Plastics.D790 Standard Test Method for Flexural Properties
	of Unreinforced and Reinforced Plastics and Electrical
	Insulating Material.
ASTM D790	Test Methods for Flexural Properties of Unreinforced and
	Reinforced Plastics and Electrical Insulation Materials.
ASTM D2990	Test Method for Tensile, Compressive and Flexural Creep
	and Creep-Rupture of Plastics.
ASTM D3567	Standard Practice for Determining Dimensions of
	"Fiberglass" (Glass-Fiber-Reinforced Thermosetting Resin)
	Pipe and Fittings.
<b>ASTM D5813</b>	Standard Specification for Cured-in-Place Thermosetting

Resin Sewer Piping Systems.

ASTM F1216 Standard Practice for Rehabilitation of Existing Pipelines

and Conduits by the Inversion and Curing of a Resin-

Impregnated Tube.

ASTM F1743 Standard Practice for Rehabilitation of Existing Pipelines

and Conduits by Pulled-in-Place Installation of Cured-in-

Place Thermosetting Resin Pipe (CIPP).

ASTM F2561-20 Standard Practice for Rehabilitation of a Sewer Service

Lateral and Its Connection to the Main Using a One Piece

Main and Lateral Cured-in-Place Liner.

ASTM F2599 Standard Practice for the Section Repair of Damaged Pipe

by Means of an Inverted Cured-In-Place Liner.

ASTM F3240-19 Standard Practice for Installation of Seamless Molded

Hydrophilic Gaskets (SMHG) for Long-Term Water Tightness of Cured-in-Place Rehabilitation of Main and

Lateral Pipelines.

### 1.05 DEFINITIONS

A. Not used.

### 1.06 INFORMATION PROVIDED BY THE CITY

A. As provided in the Contract Documents.

### 1.07 SUBMITTALS

- A. Submit as specified in Section 01300 Submittals.
- B. Product Data:
  - 1. Design approach and formula(s).
  - 2. Diameter, length and wall thickness for each segment of sewer.
  - 3. Liner tube materials.
  - 4. Liner Resin.
  - 5. Fittings and adapters.
  - 6. Method and material of sealing liner at manholes.
  - 7. Manufacturer's storage and handling requirements.
  - 8. Chemical and Physical Test Results conducted by a 3rd Party. Testing results shall be conducted within 18 months of submittal.

### C. Tests Reports:

- 1. Certified reports and logs of all tests and inspections. Tests shall be completed in the past 2 years.
- D. Certificates, Affidavits and Qualifications.

### 1.08 CIPP INSTALLER QUALIFICATIONS

- A. The CIPP Installer and its key field installation personnel scheduled for the project shall have experience within the last five (5) years, from the date of submittal, with the installation of CIPP as specified herein:
  - 1. The Contractor shall provide a minimum of five (5) references for projects that the installer and key personnel have completed at least 20,000 linear feet of CIPP in diameters ranging from 8 to 42 inches in diameter. If CIPP of pipes larger than 42 inches in diameter is specified for the Work, the Installer's references shall include experience with the installation of CIPP in pipe with like diameters. These project references shall include the name and telephone number of the contact person who has direct knowledge of the performance of the CIPP Installer. The reference

06010 – 2 of 18 Revised 03/04/21

- must indicate an acceptable performance by the Installer.
- 2. Resumes of key field installation personnel (superintendent, foreman, cutter operator) shall be submitted to the City/Design Professional. All changes of key personnel during the execution of the Project requires submittal of the resumes for the personnel to be substituted.

### 1.09 QUALITY ASSURANCE

- A. The Contractor is responsible for the quality assurance and quality control of the Work.
- B. Furnish the following prior to shipment or installation as applicable:
  - 1. Affidavit of compliance with applicable standards for resins and liner tube materials.
  - 2. Certification sealed by an insured registered professional engineer that the liner design and thickness meet the minimum structural design criteria specified herein or as otherwise required by the project.
- C. Furnish the following after installation and testing:
  - 1. Affidavit of compliance for hydraulic leak test of lined pipe where water inversion was utilized.
  - 2. Affidavit of compliance for minimum liner thickness.

### 1.10 PRODUCT DELIVERY, STORAGE AND HANDLING

- A. Delivery and storage of lining and other materials shall conform to requirements of the manufacturer. Contractor shall submit manufacturer's instructions for delivery and storage.
- B. Contractor shall furnish required storage facilities.
- C. Handle lining materials in compliance with the manufacturer's recommendations.
- D. Damaged material, as determined by the City/Design Professional, is unacceptable for installation.

### PART 2 - PRODUCTS

### 2.01 STRUCTURAL REQUIREMENTS

- A. The liner tube shall be designed in accordance with ASTM F1216 Appendix X1 Design Considerations. The design shall be based on a fully deteriorated pipe condition and shall be designed to withstand the structural requirements within this specification and designed for a minimum service life of not less than 50 years.
- B. The Manufacturer and Contractor shall certify and provide structural calculations that the product at the installed thickness will adequately support all loads.
- C. Minimum Structural Standards. The cured CIPP material shall conform to the following minimum structural standards per ASTM D5813 and F1216:

Flexural Strength (test method ASTM D790) 4,500 psi Modulus of Elasticity (ASTM D790) 400,000 psi

D. The CIPP design assumes no bonding to the original pipe. The required minimum design thickness of each liner wall shall be in accordance with ASTM F1216 Appendix - X1 Design Considerations with the minimum design parameters listed in Table 1 on the following page.

**Table 1. CIPP Minimum Design Parameters** 

Parameter	Minimum
Mean diameter of original sewer	As measured
Depth of cover to top of pipe for	12.5 feet
Dead Load calculation	
Water table below surface	0 feet
Unit weight of soil	130 pcf
Soil Modulus (E')	700 psi
Ovality	2%
Live Load at 8 feet depth of cover	HS-25
Deteriorated Condition	Fully
Factor of Safety	2
Minimum design CIPP wall	6 mm for 8-inch pipe, 7 mm for 10-
thickness unless approved by	inch pipe and 7.5 mm for 12-inch
City	pipe

E. The Contractor is required to field verify the mean diameter, minimum diameter and depth of cover of the existing pipeline, prior to ordering the liner material. All measurement information and the calculated liner thickness shall be provided to the City/Design Professional prior to ordering the liner. For diameters not listed in Table 1, based on field conditions, the Contractor may request a Live Load variance (from HS-25 to HS-20) to adjust the calculated liner thickness.

# 2.02 ADJUST THE DEPTH OF COVER FOR DEAD LOAD CALCULATION IF THE MEASURED DEPTH IS GREATER THAN THE MINIMUM VALUE IN THE TABLE 1. ADJUST LIVE LOAD CALCULATION FOR DEPTH OF COVER LESS THAN 8 FEET

- A. Flexible Felt Liner Tube:
  - 1. The CIPP shall meet the requirements of ASTM F1216.
  - 2. The tube shall consist of one or more layers of flexible needled felt material or an equivalent nonwoven or woven material capable of carrying resin and withstanding installation pressures and curing temperatures.
  - 3. The outside layer of the tube (before insertion) shall be translucent plastic coated with flexible material that allows visual inspection of the proper impregnation of the tube fabric with resin.
  - 4. The tube shall be fabricated to a size that when installed will tightly fit the internal circumference and length of the original pipe. Allowance shall be made for longitudinal and circumferential stretching during the insertion process. The minimum length shall be that deemed necessary by the Contractor to effectively span the distance between respective access points without stretching the tube. The Contractor shall measure the lengths and diameters in the field before fabricating the tube. Individual insertion runs can be made over one or more manhole sections as determined in the field by the Contractor. The Contractor will be allowed to insert only the length of liner that it can install, cure and place back in service within the allowable working hours. Intermediate manholes shall be reopened, unless otherwise directed by the City/Design Professional.
  - 5. The tube shall be homogenous across the entire wall thickness containing no intermediate or encapsulated elastomeric layers. No materials shall be included

- in the tube that is subject to delamination of the cured CIPP.
- 6. The tube shall have a uniform thickness when compressed at installation pressure.
- 7. The tube can be reinforced with carbon or glass fiber material for added strength as approved by the City.
- 8. The wall color of the interior pipe surface of the CIPP after installation shall be white, light blue or light green so that a clear and detailed examination with CCTV inspection equipment may be made.

### B. Resin:

- 1. The resin system shall be specifically formulated for sewage service, shall have a documented history of use in similar applications and shall meet the meet the minimum chemical resistance requirements of ASTM F1216. The resin's Spectroscopy wave length chart shall be submitted by the Contractor for the resin proposed for installation on the project. If required, the contractor shall provide a sample of the resin to the City for testing purposes. The resin shall be tinted so that adequate saturation can be readily observed.
- 2. The tube shall be impregnated with sufficient amount of resin to ensure that the resin is observed on the outer surface of the tube. After the tube is cured, it shall show satisfactory evidence of a fully impregnated tube or the existence of excess resin on the outer surface. The quantities of the liquid thermosetting material shall be sufficient to provide the thickness specified herein and to fill the volume of air voids in the liner tube with additional allowances for polymerization shrinkage and the loss of resin through cracks and irregularities in the original pipe wall.
- 3. The contractor shall submit to the City/Design Professional, resin saturation charts that indicate the manufacturer's recommended pounds of resin required to fully saturate each size and thickness of fabric tube.
- 4. The contractor shall submit, to the City/Design Professional, the factory wet-out report for each liner section proposed for installation on the project. The report shall accompany the delivery of each liner section and include, in addition to other project information, the specific resin product that was saturated into the tube and the amount of resin in pounds/foot that were saturated into the tube.

### 2.03 CIPP END SEAL (WATERSTOP)

A. Waterstop shall be "Insignia End Seal Sleeve" by LMK, Inc. or City approved equivalent meeting the requirements of ASTM F3240-19.

### 2.04 PIPE END SEAL LINER

- A. The Pipe End Seal Liner is to be installed at the interface of the sewer pipe and the adjoining manhole. The intent of liner is to provide the rehabilitation of short lengths of pipe at the interface of the pipe and the adjoining manhole by the installation of a resin-impregnated flexible tube. The liner shall conform to the contours to form a hard, impermeable, corrosion resistant cured-in-place pipe end seal liner. The liner prevents water from migrating between the pipe and the manhole wall.
- B. The liner shall be fabricated from materials that will be chemically resistant and withstand internal exposure to domestic sewage having a pH range of 5 to 11 and a temperature up to 150 degrees Fahrenheit when cured. The liner shall be structurally designed for a minimum service life of 50 years.
- C. Resin The resin used in the curing process shall have the following characteristics:
  - 1. The resin shall be a 100% solids, corrosion-resistant, two-part silicate or epoxy-

- based resin system.
- 2. Resins may contain pigments, dyes or colorants which will not interfere with visual inspection of the cured liner.
- D. Tube The liner that is installed shall have the following characteristics:
  - 1. The tube shall consist of one or more layers of a flexible, absorbent, needled (non-woven) fleece/felt fabric meeting the requirements of ASTM F1216, ASTM F1743 and ASTM D5813. The tube shall be capable of being thermo-bonded along the prescribed circumference and length, completely compatible with the resin system used, and able to withstand the installation pressures and curing temperatures utilized. The tube material shall be able to stretch to fit irregular pipe/manhole interface sections, bridge missing pipe/mortar segments, and negotiate bends/contours. Any seams in the tube shall be stronger than the non-seamed felt material.
  - 2. The pipe end seal lining material shall be able to be fully impregnated with the resin system per the manufacturer's recommendations. The cured pipe end seal lining material shall conform to the minimum structural standards listed below:

	Standard	Results
Compressive	ASTM D-695	4,500 psi
Tensile Strength	ASTM D-638	3,000 psi

- 3. The installed liner shall be fabricated to a size that will tightly bond to the internal pipe diameter and adjoining manhole interface to be sealed and rehabilitated. Allowances shall be made for the longitudinal and circumferential stretching that occurs during placement of the tube, as well as the minimum extension beyond the pipe/manhole interface to be rehabilitated.
- 4. Contractor shall be responsible for measuring and determining actual pipe diameters and lengths in the field.
- 5. The tube shall be homogeneous across the entire wall thickness and contain no intermediate or encapsulated elastomeric layers. No material shall be included in the tubes that are subject to delamination in the cured CIPP. No dry or unsaturated layers shall be evident.

### 2.05 CHEMICAL RESISTANCE

A. The cured liner tube material shall meet the minimum chemical resistance requirements of ASTM F1216 Appendixes X2 Chemical-Resistance Tests.

### 2.06 QUALITY CONTROL

- A. The Contractor is responsible for the quality assurance and quality control of the Work.
- B. The Contractor shall submit samples to a laboratory for a report to be developed. Prior to shipping the samples to a laboratory, the Contractor shall obtain approval of the samples to be tested from the City/Design Professional.
- C. If the results of the tests do not meet the requirements listed in this specification and ASTM standards, the City may require the Contractor to perform further destructive tests on the liner segment in question; additionally, if the test results do not meet the requirements, the Contractor may be required to install a Type II liner per ASTM D5813. If the additional test results meet the requirements, a sectional point repair

shall be made in accordance with this Section, paragraph 2.07 and 3.16, at each location where destructive samples were obtained. All costs associated with additional testing, Type II liner installation and sectional point repairs shall be at the Contractor's sole expense.

### D. Wet-Out Location:

 To facilitate proper inspection, the wet-out location shall be identified so that the City may witness the wetting out procedures, if necessary. It will be at the City's discretion to witness this test and the wet-out of any or all the liners supplied for the project.

### E. Inversion Installation:

1. The Contractor shall inform the City as to the maximum allowable inversion head (pressure) that can be used in inverting the tube into the pipe (as recommended by Manufacturer) without rupturing or diminishing the diameter and/or the thickness of the tube. Such installation pressure shall be monitored at all times during the insertion operation and the tube shall be rejected and removed prior to curing if the recommended inversion head force is exceeded. The Contractor shall submit the minimum and maximum inversion required to fully expand the liner against the host pipe.

### F. Service Lateral Reinstatement:

- 1. The CIPP installer shall determine if a service connection is active prior to rehabilitation of the sewer. Dye testing, CCTV with a lateral launch camera and all other means shall be used to determine if a connection is active or not. Only active service connections and laterals shall be reinstated. Upon completion of all testing to determine active service connections, Contractor shall review results with the City's representative and obtain concurrence prior to reinstatement.
- 2. The CIPP installer shall install a sectional point repair in accordance with paragraph 2.07 and 3.16 for any reinstated non-active service connection. If the pipe diameter is greater than eighteen (18) inches, the Contractor shall submit to the City a method of repair for approval. All cost associated with repairs closing non-active service connections shall be at the Contractor's expense.
- 3. The City may direct the Contractor to complete point repairs of any misaligned active service connection that is opened after CIPP has been installed. Connections to CIPP lined pipe shall be made as shown in drawing 06010-1. This point repair shall be as directed and approved by the City and paid according to the appropriate Adjustment Unit Price.

### 2.07 CURED-IN-PLACE-PIPE (CIPP) POINT REPAIR LINER

- A. All CIPP lining products shall comply with the latest edition of ASTM F1743 or ASTM F1216. The finished point repair pipe liner shall be fabricated from materials which when cured will be chemically resistant to and will withstand internal exposure to domestic sewage having a pH range of 5 to 11 and a temperature up to 150 degrees Fahrenheit. The point repair liner shall be structurally designed for a minimum service life of 50 years.
- B. Resin The resin used in the curing process shall have the following characteristics:
  - 1. The resin shall be a corrosion-resistant, two-part silicate- or epoxy-based resin system that is ambient-cured or steam-cured and includes all required catalysts and initiators such that when properly cured, creates a composite that meets or exceeds the applicable requirements of ASTM F1216, ASTM F1743, and ASTM D5813, the physical properties stated in these specifications, and the properties claimed in the submitted and approved CIPP sectional point repair liner design for this project.

- The resin system shall allow for the CIPP sectional point repair liner to bond to the original (host) pipe.
- 2. Resins may contain pigments, dyes or colorants which will not interfere with visual inspection of the cured liner.
- C. Tube The point repair tube installed into the host pipe and ultimately cured-in-place shall have the following characteristics:
  - 1. The tube shall be fabricated from a two-side fiberglass mat, comprised of a chopped fiber mat on one side, bonded to a woven fiberglass mat on the other side. The fiber mat shall meet the requirements of ASTM F1216, ASTM F1743 and ASTM D5813. The tube shall be capable of being thermo-bonded along the prescribed circumference and length, completely compatible with the resin system used, and able to withstand the installation pressures and curing temperatures utilized. The tube material shall be able to stretch to fit irregular pipe sections, bridge missing pipe segments, and negotiate bends. Any seams in the tube shall be stronger than the non-seamed felt material.
  - 2. The point repair liner thickness design for each pipe size shall be in accordance with ASTM F1216, as well as the requirements listed in this specification. If Contractor encounters conditions that require or result in deviations from these assumptions, Contractor shall consult with Owner prior to installing liner. In the liner thickness calculations, the following requirements and assumptions shall apply:
    - a. The minimum acceptable cured-in-place liner thickness for CIPP sectional point repairs for fully-deteriorated pipe that is 15-inch diameter or less, shall be 3.0 millimeters (mm).
    - b. Sectional point repair liners shall bond to the original (host) pipe wall.
    - c. The height of groundwater above the pipe shall be a minimum of fifty percent (50%) of the pipe depth or 8 feet above top of pipe, whichever is greater.
    - d. Soil density of 120 pounds per cubic foot.
    - e. The enhancement factor (K) shall be no greater than seven point zero (7.0).
    - f. The minimum safety factor shall be two point zero (2.0).
    - g. The flexural modulus of elasticity shall be reduced to no more than 50% to account for long-term effects and used in the design equation EL.
    - h. CIPP sectional point repair liners shall have a minimum service life of 50 years.
  - 3. The point repair lining material shall be able to be fully saturated with the liquid resin system, per the manufacturer's standards. The cured point repair lining material shall conform to the minimum structural standards listed below:

	Standard	Results
Flexural Stress	ASTM D-790	27,000 psi
Modulus of Elasticity	ASTM D-790	800,000 psi

4. The CIPP sectional point repair liner manufacturer shall have conducted long-term testing for flexural creep of the CIPP liner material installed. Such tests shall have measured the performance of the materials (tube and resin) and general workmanship of the installation and curing procedures. The performance test results shall be used to determine the long-term, time-dependent flexural modulus

- to be utilized in the product design. A percentage of the instantaneous flexural modulus value is used in design calculations for external buckling. Retention values for the long-term flexural modulus shall be no more than 50% of the short-term test results. The materials utilized for this project shall be of a quality equal to, or better than, the materials used in the long-term performance tests with respect to the initial flexural modulus used in the CIPP design calculations.
- 5. The tube shall be fabricated to a size that, when installed, will bond to the internal circumference of the original conduit segment length to be rehabilitated. Allowances shall be made for the longitudinal and circumferential stretching that occurs during placement of the tube as well as the minimum one-foot extension beyond each side of the conduit segment to be rehabilitated in order to develop a firm adhesion to portions of the host pipe that have maintained structural integrity around the rehabilitated segment. The hydraulic cross-section of the pipe liner shall be maintained as large as possible.
- 6. The tube diameter shall be that deemed necessary by the Contractor to effectively carry out the packer inflation process and seal the point repair liner across the conduit segment to be rehabilitated. Wrinkles that exceed 1/2" in height or are between the 3 to 9 o'clock positions will not be allowed and must be removed prior to acceptance. Contractor shall be responsible for measuring and determining actual pipe diameters and lengths in the field.
- 7. The tube shall be homogeneous across the entire wall thickness and contain no intermediate or encapsulated elastomeric layers. No material shall be included in the tubes that are subject to delamination in the cured CIPP. No dry or unsaturated layers shall be evident.

### PART 3 - EXECUTION

### 3.01 GENERAL

- A. The Contractor shall comply with the following procedures unless other procedures are approved by the City.
- B. Prior to the commencement of the actual liner tube inversion process, the Contractor shall plan its work after review of preliminary CCTV television inspection performed by the contractor. All point repairs shall be satisfactorily completed, equipment and material mobilized; and the City shall be informed on the impending work schedules (see paragraph C. below) for liner tube installations.
- C. General construction sequencing is as follows: cleaning of mainline, CCTV of mainline, all obstructions removed, mainline point repairs made where needed, bypass pumping established, mainline CIPP liner installed, laterals reinstated, LCR/MTH's installed (see Section 06012 Rehabilitation of Sewer Laterals and Sewer Lateral Connections), manholes rehabbed and site restored.

### 3.02 SAFETY

- A. The Contractor shall carry out its operations in accordance with all OSHA and manufacturer's safety requirements. Particular attention is drawn to those safety requirements involving working with scaffolding and entering confined spaces.
- B. The Contractor shall inform City of any hazardous material encountered during this project.
- C. Traffic control shall be performed in accordance with Section 01700 Traffic Control.

### 3.03 CLEANING OF THE SEWER LINE

A. The Contractor shall be required to remove all internal debris from the sewer lines, so the entire pipe can be thoroughly inspected and successfully reconstructed. Pipe to be lined shall be cleared of protruding service connections, debris or other obstructions that can hinder liner tube inversion. Cleaning shall be performed as specified in Section 02676 – Sewer Line Cleaning.

### 3.04 BYPASS PUMPING

- A. The Contractor shall provide for the flow of sewage around the section or sections of pipe designated for rehabilitation and inspection and at a cost incidental to the insertion of the liner tube. The bypass shall be made by plugging the line at an existing upstream manhole or adjacent system. The pumping system shall be of adequate capacity and size to handle at least two times the max month flow rate. Contractor shall be responsible for verifying flow rates for each section of pipeline to be lined and determining the max month flow rate. The Contractor shall submit a flow control implementation plan for the City's acceptance prior to construction.
- B. Bypassing includes all mainline bypassing and service line bypassing, if required.
- C. Wastewater shall not be allowed to spill into storm drains, street gutters or open excavations. Any spills that occur must be taken care of properly and immediately. The City shall be immediately notified and the Contractor shall bear all costs associated with any spills from its bypass system.
- D. The Contractor shall take all necessary steps to prevent flooding of any residence or business and shall be liable for any damages incurred because of the Contractor's operation.
- E. Once liner is completely cured and service connections are reinstated:
  - 1. Place rehabilitated sewer sections back in service.
  - 2. All accumulated debris that is built up behind the bypass plug shall be removed in accordance with paragraph CLEANING OF THE SEWER LINE.

### 3.05 CCTV INSPECTIONS

- A. CCTV shall be as specified in Section 02686 Closed Circuit Television (CCTV) Inspection.
- B. The CIPP installer shall provide inspection of wastewater mains by experienced personnel specially trained in locating breaks, obstacles and active service connections by CCTV, as specified in other sections. All inspections shall be in accordance with NASSCO PACP standards.
- C. The inspection of pipelines is also to aid in the determination of active service connections and the addresses which they serve.
- D. The interior of the wastewater main shall be carefully inspected to determine the location of all active lateral connections, the location and extent of any structural failures, pipe deflections, offset joints or other factors that will affect the installation or performance of the liner tube system.
- E. Contractor shall notify City when point repairs are required where existing sewer pipe sections must be removed or replaced to successfully install the CIPP liner.

### 3.06 LINE OBSTRUCTIONS

A. It shall be the responsibility of the Contractor to clear the line of obstructions such as solids and roots that will prevent the insertion of the CIPP.

- B. If pre-installation inspection reveals an obstruction such as a protruding service connection, dropped joint, excessively deformed section, mineral deposits or a collapse that will prevent the inversion process and it cannot be removed by conventional sewer cleaning equipment, then the Contractor will notify the City and Contractor shall make a point repair excavation to uncover and remove or repair the obstruction:
  - 1. Such excavation shall be approved in writing by the City prior to the commencement of the work and shall be considered as a separate pay item as provided in the Bid Schedule.
  - 2. Where sections of the existing sewer pipe must be removed (open cut point repair), a circular form or new pipe with couplings, shall be installed as approved by City.
  - 3. This work shall be performed by the Contractor as recommended by the CIPP manufacturer and directed by the City.

### 3.07 EXISTING VOIDS

- A. Field locate and record all voids and holes to be filled. Record shall include the following dimensions and measurements:
  - 1. Distance from both upstream and downstream manholes to each void or hole.
  - 2. Length, width and depth of each void or hole, such that approximate volume of fill material may be calculated.
  - 3. Location of each void or hole in the sewer crown stated in clock position as viewed from downstream.
- B. Prior to installation of the inversion liner, submit recommendations for filling voids, including those to be filled after installation of the liner. The City will issue a Request for Proposal and after acceptance of the Contractor's proposal, a Work Change Directive and Change Order will be issued for performance of the required Work.
- C. Fill all voids or holes recorded. All large voids or holes shall be filled with concrete, non-shrink grout or other material. Voids and holes below the centerline elevation of the existing sewer shall be filled prior to installation of the liner. Voids and holes above the centerline elevation of the existing sewer may be filled after installation of the liner. Perform in a manner to ensure that voids and holes are filled. Plug any holes in the liner wall with a manufacturer's approved method. Submit documentation of manufacturer's approved method of plugging holes.

### 3.08 PUBLIC COMMUNICATIONS

- A. Notification of affected property owners shall be in accordance with Section 01581 Public Communications.
- B. Contact any home or business which cannot be reconnected within the time stated in the written notice.

### 3.09 TEMPORARY FACILITIES

A. If so required by a served business, portable toilets for their use by their employees will be furnished and serviced by the Contractor. The costs of these items shall be included in the cost of CIPP. No additional payment will be made by the City.

### 3.10 CIPP INSTALLATION

- A. CIPP installation shall be in accordance with ASTM F1216, with the following additional requirements:
  - 1. Immediately prior to installing the liner, the contractor will completely flush and

televise the pipeline for inspection by the City representative to ensure a clean, debris free pipeline.

### 2. Tube Impregnation (Wet Out):

- (a) The Contractor shall designate a location where the uncured resin in original containers and the fiber felt liner tube shall be vacuum impregnated prior to installation.
- (b) A resin/catalyst system compatible with the requirements of this method and applicable to the long-term service requirements of the pipeline, shall be used.
- (c) After the felt liner tube has been fully impregnated with resin/catalyst the liner tube shall be fully installed within manufacturer's recommendations.
- 3. All pulled-in-place methods of installation is prohibited.

### 4. Curing:

- (a) Once the curing process has started, the pressure shall be maintained between the manufacturer's minimum and maximum pressures until the operation has been completed. Should the pressure deviate substantially from within the range of minimum and maximum pressures, the installed tube may be tested to determine that it meets the contract requirements. If it fails to meet the contract requirements, the Contractor shall make repairs as described in paragraph QUALITY CONTROL.
- (b) Contractor shall continuously monitor and record pressure during the curing process. A complete log of the pressures and temperatures shall be maintained on the site and shall be furnished to the City after each inversion.
- (c) The City representative may also monitor the curing of the liner to verify general compliance with the recommended manufacturers cure schedule.
- (d) Contractor shall use an odor neutralizer, during or after the lining operations, if odors are present near a home/business or inside the home/business. Contractor shall use Ecosorb by OMI Industries or City approved equal.

### 3.11 SEALING CIPP AT MANHOLES

- A. The liner tube shall extend a minimum of 2 to 3 inches into the manhole.
- B. Prior to CIPP installation, the Contractor shall install CIPP end seals (waterstops) to the interior circumference of the existing sewer at each end of the CIPP liner per manufacturer's recommendations. If a liner is "shot through" a manhole during installation, CIPP ends seals shall also be placed on both sides of the manhole. No separate payment for CIPP end seals shall be made.
- C. The invert of the manhole shall be reworked (smoothed and built up) to match the flow line of the new liner tube. Submit methods and materials for approval before installation.
- D. If the installed liner tube fails to make a tight seal, the Contractor shall apply a sealant at that point.
  - 1. The sealant shall be compatible with materials used in the lining process and shall be as recommended by the manufacturer of the pipe liner.
  - 2. Seal shall be composed of a resin mixture compatible with the liner tube as recommended by the liner tube manufacturer.

### 3.12 SERVICE CONNECTIONS

- A. After curing of the CIPP has been completed and after the pressure test specified herein, the Contractor shall reinstate only the existing active service connections and branch connections.
- B. It is the intent of these specifications that active service connections and branch connections be reopened without excavation and in the case of non-man entry pipes, from the interior of the pipeline utilizing a remotely controlled cutting device, monitored by a closed-circuit television camera, which fully opens the service connections. Reinstatement of sewer service shall provide a full diameter hole, free from burrs or projections and finished with a smooth edge.
- C. The Contractor shall certify he has a minimum of two (2) complete working lateral cutter systems, plus spare key components on the site before each insertion.
- D. If the lateral cutter systems are not functional, no additional payment will be made for excavations for reinstating service connections and the Contractor will be responsible for all costs and liability associated with such excavation and restoration.
- E. All active service laterals shall be reinstated within 8 hours of beginning the inversion process unless a written plan is submitted by the contractor and approved by City prior to the inversion process.
  - 1. Contractor shall provide temporary facilities or hotel accommodations for the residents if sewer service is not restored within 8 hours.

### 3.13 INSPECTION

- A. Water tightness:
  - 1. For CIPP liners installed under hydrostatic head, leakage testing the CIPP shall be accomplished during cure while under a positive head.
- B. Visual Inspection:
  - 1. Visual inspection of the CIPP liner shall be in accordance with ASTM F1216.
  - 2. All defects discovered during the post CIPP CCTV inspection shall be corrected by the Contractor at the Contractor's expense before the work will be considered complete by the City. Defects include any wrinkles in the finished liner greater than one-half (1/2) inch or the results in reduction of pipeline hydraulic capacity. If directed by the City, Contractor shall remove the wrinkle and install a sectional point repair in accordance with this Section, paragraph 2.07 and 3.16, at no additional cost to the City. Any wrinkling in a glass or carbon fiber layer of Composite CIPP tube can reduce the structural capacity. Wrinkling in glass or carbon fiber reinforcement is not allowed. Contractor shall remove the wrinkle and install a sectional point repair in accordance with this Section, paragraph 2.07 and 3.16, at no additional cost to the City.
  - 3. Pinholes in the CIPP liner are not allowed and the cured CIPP liner shall be rejected. All observed pinholes shall be addressed and repaired by the Contractor at no additional cost to the City.
  - 4. The post-construction CCTV data shall be conducted once all work in a line segment is complete (main line, point repairs, laterals and manhole rehabilitation).
  - 5. Direct flow around sections being televised using the same method required for installation.

### 3.14 PIPE END SEAL LINER

- A. Contractor shall apply the approved resin onto the pipe end seal liner onsite prior to installation and provide all equipment required to install the liner into the pipe and cure it once in place.
- B. The Pipe End Seal Liner shall be installed in accordance with the latest practices given in ASTM F1743 for resin-impregnated, pulled-in-place installations.
- C. Resin-Impregnation and Wet-Out Each liner to be installed shall be infused or impregnated with a thermo-setting bonding resin. This process shall include the following procedures:
  - 1. The Contractor shall designate the location where the liner will be impregnated with resin prior to installation. The resin shall be hand-applied and troweled onto the liner to achieve a uniform distribution of the resin throughout the material. Installer or Contractor shall allow Owner to inspect the materials and the "wet-out" procedure.
  - 2. Only 100% solids resin systems which are approved by the liner manufacturer shall be utilized.
  - 3. The quantity of resin used for the liner's impregnation shall be sufficient to fill the volume of air voids in the liner with additional allowances made for any shrinkage or anticipated loss of resin through cracks and irregularities in the host pipe and manhole walls.
- D. Insertion and Installation of Liner The insertion and installation of the liner into the defective pipe/interface segments shall conform to the following procedures:
  - 1. Contractor shall wrap the impregnated liner material onto the installation packer and insert the packer with liner through the adjoining pipe/manhole interface to be lined.
  - 2. While in the host pipe, the packer with liner shall be placed at a position to fully reline the defective area to be rehabilitated. Contractor shall use cameras, push rods, and positioning ropes/cables as necessary to ensure proper placement.
  - 3. Contractor shall slowly inflate the packer to a safe and appropriate working pressure, as recommended by the liner manufacturer.
  - 4. Upon proper positioning and inflation, Contractor shall allow liner to cure per the manufacturer's recommendations.
- E. Curing Liner Curing of the liner shall conform to the following procedures:
  - 1. The curing period shall be for the duration recommended by the resin manufacturer based on the installation process used. The installation packer shall not lose air pressure during the curing process.
  - 2. The finished liner may overlap at least two inches along the interior manhole wall along the entire interface circumference in order to develop a firm adhesion/seal to portions of the host pipe and manhole wall. The liner shall be as free of visual defects such as foreign inclusions, dry spots, pinholes, and delamination.

### 3.15 FIELD QUALITY CONTROL

### A. Finish:

- 1. The finished CIPP liner shall be continuous over the entire length of an insertion run between two manholes and be free, as commercially practicable, from visual defects such as foreign inclusions, dry spots, pinholes and delamination. It shall also meet the leakage/pressure test requirements specified herein.
- 2. Any defects which will affect the integrity or strength of the liner tube shall be repaired at the Contractor's expense, in a manner recommended by the manufacturer and mutually agreed upon by the City and the Contractor.

### B. Sampling:

- 1. Samples should be obtained from every liner section installed in accordance with ASTM F1216.
- 2. The sample form pipe shall be PVC pipe (SDR-26, AWWA C900) of the minimum lengths indicated in the table below. Internal preparation shall be made to the PVC sample form pipe using a release agent such as PVA (polyvinyl alcohol solution) so that the liner sample can be removed without damage. Restrained samples shall be for pipe sizes up to 18-inch in diameter. For pipe sizes larger than 18-inch diameter, provide samples as described in ASTM F1216 8.1.2.

**Table 2. Sample Requirements** 

Liner Thickness	Minimum Sample Form Pipe Length
6 - 7.5 mm	12 inches
8 mm and greater	20 inches

- 3. An identification number shall be marked on the outside of the sample form pipe. This number will be assigned by the City/Design Professional.
- 4. The liner shall be cured and cooled down within both the host pipe and the sample form pipe in accordance with the Construction Contract requirements.
- 5. The sample shall then be removed and trimmed to proper size, labeled with the correct identification number and submitted for testing at the Contractor's expense.
- 6. Failure to meet or exceed any of the requirements of this specification based on the design parameters outlined in the Construction Contract Documents shall be cause for rejection.
- 7. The Contractor shall retain all samples not selected for testing until completion and acceptance of all Work. Samples shall then be turned over to the City, unless otherwise directed.

### C. Material Testing:

- 1. CIPP samples shall be tested in accordance with ASTM F1216. The following tests shall be performed by a 3<sup>rd</sup> Party Certified Independent laboratory, approved by the City at the Contractor's sole expense:
  - (a) Short-Term Flexural (Bending) Properties in accordance with ASTM F790.
  - (b) Tensile Properties Tests shall be performed in accordance with ASTM D638.
  - (c) CIPP Wall Thickness Tests shall be performed in accordance with ASTM. D3567 and ASTM D5813. The average thickness of the installed CIPP shall meet or exceed the minimum design thickness. The minimum installed/cured wall thickness at any point shall not be less than 99% of the specified design thickness.
  - (d) The City may witness inspection and testing of the materials, when requested prior to testing.

### 2. Frequency:

(a) Twenty percent (20%) of the CIPP samples, to be selected by the City, shall be tested by the independent laboratory. Additional samples shall be tested, if there are any failures within the first 20%.

### 3. Reports:

(a) Three copies of all certified reports and logs of all tests and inspections conducted shall be submitted directly to the City.

### 3.16 CURED-IN-PLACE-PIPE (CIPP) POINT REPAIR LINER

- A. The Contractor shall use equipment and methods adequate to protect the pipe, joint elements, and prevent shock contact of adjacent units during moving, storage, or installation. Damaged sections that cause reasonable doubt as to their structural strength or water-tightness shall be repaired by Contractor.
- B. Resin-Impregnation and Wet-Out Contractor shall apply the approved resin onto the sectional point repair liner on-site just prior to installation and provide all equipment required to install the point repair liner into the conduit and cure it once in place. Each point repair liner to be installed on the project shall be infused or impregnated with a thermo-bonding resin. This process shall include the following procedures:
  - 1. The Contractor shall designate the location where the point repair liner will be impregnated with resin prior to installation. The resin shall be hand-applied and troweled onto the liner to achieve a uniform distribution of the resin throughout the material. This is considered the "wet-out" process. Installer or Contractor shall allow Owner to inspect the materials and the "wet-out" procedure.
  - 2. Only resin systems which are approved by the point repair liner manufacturer shall be utilized.
  - 3. The quantity of resin used for the liner's impregnation shall be sufficient to fill the volume of air voids in the liner with additional allowances made for any shrinkage or anticipated loss of resin through cracks and irregularities in the host pipe wall.
- C. Insertion and Installation The CIPP liner shall be installed in accordance with the latest practices given in ASTM F1743 for resin-impregnated, pulled-in-place installations. The insertion and installation of the point repair liner shall conform to the following procedures:
  - 1. Contractor shall wrap the impregnated liner material onto the installation packer and insert the packer with liner through an existing manhole or other access point.
  - 2. While in the host pipe, the packer with liner shall be placed at the center of the defective area to be rehabilitated. Contractor shall use cameras, push rods, and positioning ropes/cables as necessary to ensure proper placement.
  - 3. Contractor shall slowly inflate the packer to a safe and appropriate working pressure to pop the binding wire and initiate any audible device that signifies sufficient inflation.
  - 4. Upon proper positioning and inflation, Contractor shall allow point repair liner to cure per manufacturer's recommendations.
  - 5. Curing Curing of the liner shall conform to the following procedures: the curing period shall be for the duration recommended by the resin manufacturer based on the lining process used. The packer shall not lose air pressure during the curing process. Care shall be taken in the release of packer pressure so as not to damage the liner, host pipe, or any adjacent connections.
  - 6. The point repair lining shall be as free as commercially practical from visual defects such as foreign inclusions, dry spots, pinholes, and delamination. The lining shall be impervious and free of any leakage from the pipe to the surrounding ground or from the ground to the inside of the lined pipe.

### 3.17 WARRANTY

- A. The Contractor shall warrant the CIPP installation for a period of three (3) years. During the Contractor warranty period, any defects which affect the integrity or strength of the pipe, as identified by the City during routine inspections, shall be repaired at the Contractor's expense in a manner recommended by the manufacturer and mutually agreed by the City and the Contractor.
- B. This shall include but not be limited to all material, excavation, backfilling, cutting, concrete, pipe, shoring, temporary pavement, permanent pavement, permits, bypass pumping, surface restoration and other incidental work required to remove the liner from the existing pipe.
- C. If removal is not feasible or if removal will cause more harm than acceptable to the host pipeline, alternatives may be proposed by the Contractor to the City for review and approval.
- D. The integrity of the existing pipe where the liner was removed shall be rehabilitated by installing another liner or if this procedure is not feasible by installing a new pipe section.
- E. There shall be no direct payment, to the Contractor, for this work.

### 3.18 PROTECTION OF EXISTING WORK

- A. CIPP installations associated with this work may be along or through existing structures, manholes or pipe segments that have previously been rehabilitated.
- B. Damage to existing linings (manhole coatings, existing CIPP installations, lateral linings, LCRs, etc...) due to the installation of the new CIPP liners or any work associated construction shall be repaired at no additional cost to the City. Requirements include, but is not limited to, the following:
  - 1. Manhole wall corrosion protection top coats that are damaged or removed due to the installation or the curing of the new CIPP liner.
  - 2. The previously rehabilitated manhole structure shall be repaired with a similar, compatible product as recommended by the manhole coating material manufacturer.
  - 3. If repair of the existing structure coating is impossible, the existing manhole corrosion prevention product should be removed and the entire structure recoated.

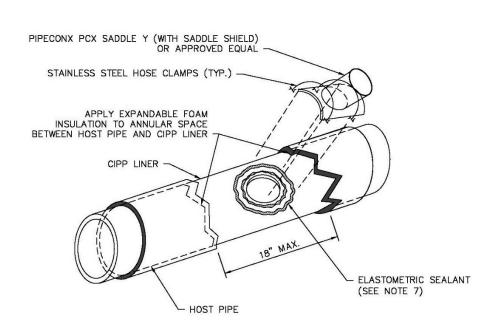
### 3.19 REJECTION

A. Materials and installation may be rejected for failure to meet the requirements of this Section.

### 3.20 CLEANUP

- A. After installation and testing, the Contractor shall clean up the entire project area. All excess material and debris shall be disposed of by the Contractor.
- B. Cleanup shall be in accordance with Section 01566 Cleanup Operations.

Drawing 06010-1 on the following page.



### NOTES:

- 1. EXCAVATE BELOW THE EXISTING SEWER TO COMPLETE THE WORK.
- 2. CHIP AWAY HOST PIPE ONCE CIPP LINER HAS BEEN INSTALLED AND CURED.
- 3. CORE CIPP LINED PIPE TO SIZE OF SADDLE OPENING, SAVE COUPON FOR CITY.
- CONTRACTOR SHALL GRIND DOWN THE CIPP LINER TO MAKE A SMOOTH CONNECTION PRIOR TO APPLYING THE SEALANT.
- 5. TAKE A PICTURE OF HOLE BEFORE INSTALLING SADDLE.
- THE CONTRACTOR SHALL CONTACT THE CITY IF THE SADDLE IS UNABLE TO MAKE A GOOD CONNECTION OR IF A TEE SADDLE MUST BE INSTALLED INSTEAD.
- APPLY TWO BEADS OF CONSEAL CS—1500 SEALANT OR APPROVAL EQUAL AROUND CORE HOLE.
- 8. ATTACH SADDLE ACCORDING TO MANUFACTURER'S RECOMMENDATIONS,
- BACKFILL SEWER USING GRANULAR BEDDING AS SPECIFIED IN SECTION 02250 TRENCHING, PIPE EMBEDMENT AND BACKFILL.

## SADDLE CONNECTION ON SEWER WITH CIPP

WATER SERVICES CITY OF KANSAS CITY, MISSOURI

DRAWING NO. 06010-1

DEVELOPED BY:\_\_\_\_\_
TECHNICAL ADVISORY COMMITTEE

APPROVED BY:
DATE: 2/17/2021

OF

END OF SECTION

## SECTION 06012 – REHABILITATION OF SEWER LATERALS AND SEWER LATERAL CONNECTIONS

#### PART 1 GENERAL

#### 1.1 SUMMARY

This section covers all materials, labor and equipment required for the rehabilitation of sanitary sewer service laterals and sewer service lateral connections to the public sewer utilizing trenchless methods. A lateral tube shall be inverted and inflated to conform to the full circumference of the host pipe. The resin shall be cured following the manufacturer's recommendations. When cured, the tube shall be a water tight, structural liner, continuous to the connection point or manhole. The Contractor is responsible for all field measurements to accurately verify the length and diameter of each sewer lateral and sewer lateral connection to the public sewer main identified for rehabilitation. For open-cut point repairs of sanitary sewer service laterals and sanitary sewer service lateral connections, see Section 02505 – Sanitary Sewer Service Lines and Connections.

#### 1.2 RELATED SECTIONS

- A. Section 01000 General Project Requirements.
- B. Section 01015 Specific Project Requirements.
- C. Section 01300 Submittals.
- D. Section 02505 Sanitary Sewer Service Lines and Connections.
- E. Section 02676 Sewer Line Cleaning.
- F. Section 02686 Multi-Sensor Inspection of Gravity Lines.
- G. Section 06010 Cured-In-Place-Pipe (CIPP), CIPP Point Repairs and End Seals.

#### 1.3 CODES AND STANDARDS

- A. The publications listed below form a part of this specification to the extent referenced. The publications are referred to within the text by the basic designation only.
- B. American Society for Testing and Materials (ASTM):

ASTM D903	Test Method for Peel or Stripping Strength of Adhesive Bonds.
ASTM D790	Test Methods for Flexural Properties of Unreinforced and Reinforced
	Plastics and Electrical Insulating Materials.
ASTM D2990	Tensile, Compressive, and Flexural Creep and Creep- Rupture of
	Plastics.
<b>ASTM D5813</b>	Cured-in-Place Thermosetting Resin Sewer Pipe.
<b>ASTM F1216</b>	Rehabilitation of Existing Pipelines and Conduits by Inversion and
	Curing of Resin-Impregnated tube.
ASTM F2561-20	Standard Practice for Rehabilitation of a Sewer Service Lateral and
	Its Connection to the Main Using a One Piece Main and Lateral
	Cured-in-Place Liner.
ASTM F3240-19	Standard Practice for Installation of Seamless Molded Hydrophilic
	Gaskets (SMHG) for Long-Term Water Tightness of Cured-in-
	Place Rehabilitation of Main and Lateral Pipelines.

#### 1.4 PACKAGING, HANDLING, SHIPPING AND STORAGE

- A. Packaging, handling, delivery and storage of materials shall be done in accordance with the manufacturer's recommendations and in accordance with Section 01000 General Project Requirements.
- B. Contractor shall submit manufacturer's instructions for delivery and storage.

- C. Contractor shall furnish required storage facilities. Onsite storage locations shall be approved by the City.
- D. Handle materials at all times in compliance with the manufacturer's recommendations.
- E. Damaged material, as determined by the City or its Design Professional, is unacceptable for installation.

#### 1.5 INFORMATION PROVIDED BY THE CITY

A. As provided in the Contract Documents.

#### 1.6 SUBMITTALS

- A. Submit as specified in Section 01300 Submittals.
- B. Prior to commencing construction, the Contractor shall provide the following information of the proposed rehabilitation materials to the City for approval:
  - 1. Shop drawings and product data.
  - 2. The calculations, technical data, and complete physical properties of the materials related to the project.
  - 3. A work plan describing the type of rehabilitation method to be used, detailed preparation steps required for pre-installation, bypass pumping plan, methods required for point repairs, provision for continuous service, and steps and procedures for installation of rehabilitation methods.
- C. The pre-construction Closed Circuit Television Inspection (CCTV) inspection video shall be submitted to the City after pre-construction cleaning has been completed. The post-construction CCTV shall be conducted after all work in a line segment is complete (point repairs, CIPP of main line, lateral rehabilitation, later connection rehabilitation and manhole rehabilitation).

#### 1.7 QUALITY ASSURANCE

A. The Contractor is responsible for the quality assurance and quality control of the Work.

#### 1.8 **QUALIFICATIONS**

- A. A qualified bidder for installing a lateral liner or a main line to lateral connection repair system shall have the following qualifications:
  - 1. Two years of experience in installing lateral liners.
  - 2. Two years of experience in main line to lateral connection rehabilitation.
  - 3. Performed a minimum of 500 successful installations during this time period, including 1,000 feet of lateral lining. Bidders shall be prepared to submit a list of installation projects, numbers of connections rehabilitated and lateral footage lined. Provide contact names, addresses, and telephone numbers for references.

#### 1.9 SERVICE LATERAL CIPP LINER TYPES

- A. Standard Lateral Cured-In-Place-Pipe (CIPP) Liner from manhole, pit or cleanout: The finished CIPP liner shall be a one piece continuous tube, as specified herein, from the inversion point to the termination point. Tube shall have 2 Preformed Hydrophilic O-Rings on each end of the tube.
- B. CIPP Full Wrap Lateral Connection Liner (Short and Long Liner): The finished liner shall have a one piece 360-degree full wrap main line CIPP liner with an integral lateral connection CIPP liner that is inverted into the lateral the distance as specified on the plans or a minimum of 18 inches. Full wrap rehabilitation shall not be required on 6 inch main line pipe or main line pipe greater than 24 inches in diameter. All Full Wrap Lateral Connection

Liners shall meet ASTM F2561-20. The contractor shall submit the recommend method for sealing the lateral/main line connection in pipe greater than 24 inches in diameter to the City for approval. The sealing method shall be approved by the City prior to commencing the work.

#### PART 2 PRODUCTS

## 2.1 STANDARD LATERAL CIPP LINER FROM MANHOLE, PIT OR CLEANOUT A. Materials:

- 1. The tube shall consist of one or more layers of absorbent non-woven or needled felt fabric and meet the requirements of ASTM F1216, Section 5.1. The tube shall be constructed to withstand installation pressures and temperatures, be compatible with the resin system used, have sufficient strength to bridge missing pipe, and stretch to fit irregular pipe sections. Tube shall have 2 Preformed Hydrophilic O-Rings on each end.
- 2. The wet out tube shall have a relatively uniform thickness that when compressed at installation pressures will equal or exceed the calculated minimum design thickness.
- 3. The tube shall be manufactured to a size that when installed will tightly fit the internal circumference and length of the original pipe. Allowance should be made for circumferential stretching during inversion. Overlapped layers of felt in longitudinal seams are not allowed.
- 4. The tube shall be homogeneous across the entire wall thickness containing no intermediate or encapsulated elastomeric layers. No material shall be included in the tube that may cause delamination in the CIPP.
- 5. The outside layer of the tube shall be coated with an impermeable, translucent, and flexible membrane to facilitate monitoring the resin impregnation process and post installation inspection. The interior pipe surface of the CIPP after installation shall be a light reflective color so that a clear detailed examination with the CCTV can be conducted.
- 6. Seams in the tube shall be as strong as the non-seamed felt material.
- 7. The resin system shall be a corrosion-resistant polyester, vinyl ester, 100% solids silicate or epoxy system including all required catalysts, initiators or hardeners that when cured within the tube creates a composite that satisfies the requirements of ASTM F1216 and ASTM D5813. The resin shall produce a CIPP that meets the structural and chemical resistant requirements included in this specification.

#### B. Structural Requirements:

- 1. The CIPP shall be designed per ASTM F1216, Appendix X1. The design shall assume fully deteriorated host pipe. The nominal wall thickness shall be rounded up to the nearest 0.5 mm of the designed thickness. The minimum installed and cured thickness shall be 3 mm.
- 2. The manufacturer must have performed long-term testing for flexural creep of the CIPP material to be installed. Testing must have been completed within the last 18 months. Such testing results are to be used to determine the long-term, time dependent flexural modulus to be utilized in the product design. This is a performance test of the materials (tube and resin) and general workmanship of the installation and curing. A percentage of the instantaneous flexural modulus value was used in design calculations for external buckling. The percentage, or the long-term creep retention value utilized, will be verified by this testing. The materials utilized for the work shall be of a quality equal to, or better than, the materials used in the long-term test with respect to the initial flexural modulus used in the CIPP design.
- 3. The layers of the cured CIPP shall be uniformly bonded. It shall not be possible to separate any two layers with a probe or with the point of a knife blade so that the layers

- separate cleanly or the probe or knife blade moves freely between the layers. If the layers separate during sample testing, new samples will be required to be obtained from the installed pipe. Any reoccurrence is cause for rejection of the work.
- 4. Any layers of the tube that are not saturated with resin, prior to insertion into the host pipe, shall not be included in the structural CIPP wall thickness computation.
- 5. The cured pipe material shall conform to the following structural properties:

Property	Test Method	Cured Composite Per ASTM F1216
Properties Flexural Modulus of Elasticity (Short Term)	ASTM D790	250,000 psi
Flexural Strength (Short Term)	ASTM D790	4,500 psi

6. The required structural CIPP wall thickness shall be based on the physical properties of the cured composite and per the design equations contained in the appendix of the ASTM standards for fully deteriorated pipe and the following design parameters:

DESIGN PARAMETER TABLE				
Design Safety Factor	2.0			
Ovality	Calculated from X1.1 of ASTM F1216, and being not less than 2%			
Soil Modulus	1,000 psi			
Groundwater Depth	Fully submerged, top of pipe to surface			
Soil Depth (above crown of existing pipe)	16 feet			
Live Load	HS-25 Highway			
Soil Load	120 pounds per cubic foot			
Minimum Service Life	50 years			

## 2.2 MAIN LINE TO LATERAL CONNECTION LINER WITH ONE PIECE FULL DIAMETER CIP LINER (SHORT OR LONG CONNECTION LINER)

#### A. General:

- 1. The CIPP main line to lateral connection liner repair system shall conform to ASTM F2561-20 and the structural properties outlined in Paragraph 2.01.B.5 and shall be:
  - a. "LCR-Liner System" as manufactured by EPROS
  - b. "Shorty" as manufactured by LMK Enterprise, Inc.
  - c. "MTH-Liner System" as manufactured by EPROS
  - d. "T-Liner" as manufactured by LMK Enterprise, Inc.
- 2. The service lateral connection repair shall include a minimum 16 inch length CIPP repair covering 360 degrees of the main line sewer (6 inches on either side of a 6 inch lateral) with integral CIPP lateral liner.
- 3. Liner Gasket system shall be per ASTM F2561-20 and F3240-19:
  - a. Two (2) each Hydrophilic preformed O-rings at the termination point of lateral tube.
  - b. One (1) each Hydrophilic Hydrohat gasket as Manufactured by LMK Technologies at the main to lateral connection of the liner.

- 4. The one piece full wrap lateral connection CIPP shall extend to the distance specified on the plans or a minimum of 18 inches into the lateral.
- 5. Install the lateral liner the distance shown in the Sewer Main and Lateral Rehabilitation Schedule in the construction contract documents.
- 6. The rehabilitation shall be accomplished using a non-woven textile tube of adequate length and a thermo-setting or UV cured resin with physical and chemical properties appropriate for the application. The liner shall be installed in accordance with the manufacturer's recommendations.

#### 2.3 LATERAL CONNECTION WITH BRIM STYLE CIPP SHORT LINER (LAPEL LINER)

A. For locations that the full wrap lateral liner is not allowed to be installed, the CIPP lateral to main connection liner repair system shall be Lateral Sealing and Repair. The Lapel Liner Lateral Sealing and Repair shall be installed as provided by LMK or City approved equal. The Contractor shall get approval from City prior to the installation of the Lapel Liner Lateral Sealing and Repair. These systems shall conform to the following structural properties:

Property	Test Method	Cured Composite Per ASTM F1216	Resin
Properties Flexural Modulus of Elasticity (Short Term)	ASTM D790	250,000 psi	400,000 psi
Flexural Strength (Short Term)	ASTM D790	4,500 psi	4,500 psi

- B. The Lapel Liner tube insert shall be fabricated to a size that when installed will key into the internal surface irregularities of the lateral joint using an Insignia Hydrophilic Hydrohat (4" and 6") or Hydrophilic Brim (8" or larger) as manufactured by LMK Technologies.
- C. The insert laminate shall seal to the inside wall of the sewer main using a Stainless Steel flange and fasteners around the lateral opening and to the lateral wall 18 inches (minimum) up into the lateral pipe from the main with two hydrophilic O-rings at the termination point in the lateral.
- D. Unless otherwise specified, the installer shall furnish a specially formulated resin and catalyst system compatible with the service lateral connection process that provides cured physical strength at least to the same level as required for the lateral liner, if specified.

#### 2.4 MATERIAL

- A. The liner shall be continuous in length and consist of one or more layers of absorbent textile material and meet the requirements of ASTM F1216 and ASTM D5813.
- B. The outside layer of the tube shall be coated with an impermeable, translucent, and flexible membrane/coating to facilitate monitoring the resin impregnation process and post installation inspection. The interior pipe surface of the CIPP after installation shall be a light reflective color so that a clear detailed examination with the CCTV can be conducted.
- C. Grouting Material:
  - 1. Chemical grouts may be used for stopping active infiltration and shall be mixed and applied per manufacturer's recommendations.
  - 2. The use of chemical grout shall be considered incidental to the unit cost of the CIPP lateral to main connection liner repair.

- F. During all sewer cleaning operations, satisfactory precautions shall be taken to protect sewer lines from damage that might be inflicted by improper use of cleaning equipment. Precautions shall be taken to ensure that the cleaning operation will not cause any damage or flooding to public and/or private property being served by the sewers involved. The Contractor shall bear full costs associated with any flooding or damage to basements or structures.
- G. If necessary, Contractor shall proceed with heavy cleaning until the lateral is cleaned to the permanent easement boundary, right-of-way line or the distance specified in the Rehabilitation Schedule. The Contractor shall assume heavy cleaning may be required and no separate payment will be made for heavy cleaning. All laterals to be rehabilitated shall be cleaned 3 feet beyond the specified termination point specified on the Rehabilitation Schedule.
- H. Contractor shall inform City if lateral can't be cleaned and provide video and explanation why the lateral rehabilitation should be transferred to the open cut repair list. City shall approve the transfer prior to commencing work. The removal of roots shall not be a reason for transferring the lateral to the open cut repair list. The City may require Contractor to attempt to install a lateral liner prior to transferring the lateral to the open cut repair list.

#### 3.5 SEWER SERVICE

- A. At no time shall wastewater be discharged on streets, alleys, or in storm drainage systems. The Contractor shall provide adequate temporary by-pass pumping for routing the flow of wastewater around the section of pipe under repair.
- B. The Contractor shall take all necessary steps to prevent the flooding of any resident or business and shall be liable for any damages incurred by basement backups.

#### 3.6 INSPECTION OF MAINLINE AND SERVICE LATERALS

A. The Contractor shall provide CCTV inspection of the mainline and service laterals by experienced personnel specifically trained in locating and identifying defects, breaks, obstacles including active or abandoned service laterals. The interior of the mainline and service laterals shall be carefully inspected to determine the location and extent of any structural failures, pipe deflections, offset joints or other factors that will affect the installation and performance of the liner. The location of any condition which may prevent proper installation shall be noted and immediately brought to the attention of the City so that such conditions can be corrected. CCTV inspections shall continue a minimum of 3ft beyond the termination point of the installed liner. A video and suitable log shall be supplied by the Contractor to the City. All pre and post CCTV Inspection of pipe shall be considered incidental to the Bid Price.

#### 3.7 LINE OBSTRUCTIONS

- A. The Contractor shall identify and bring to the City's attention any repairs required (such as excessively dropped joints, intruding service connections, excessively deformed or collapsed pipe) or conditions which prevent completion of the lining process.
- B. The Contractor shall make necessary repairs to allow for liner installation or remove the repair from the liner installation schedule and then repair by open cut replacement.

#### 3.8 SERVICE LATERALS

- A. Prior to installation of the service lateral liner, active service laterals shall be reinstated to one hundred percent (100%) capacity prior to installing service lateral connection liners, in accordance with Section 06010 Cured-In-Place- Pipe (CIPP) Liner. The reinstated lateral opening shall be perfectly round with no jagged edges. All jagged edges shall be ground smooth.
- B. Only active service connections shall be reinstated. If the Contractor reinstates an inactive

#### D. Resin System:

- 1. The resin/liner system shall conform to ASTM D5813, 10,000 hour test.
- 2. The resin shall be a corrosion resistant polyester, vinyl ester, epoxy, or silicate resin and catalyst system that when properly cured within the composite liner assembly meets the requirements of ASTM 1216.

#### PART 3 EXECUTION

#### 3.1 PREPARATORY PROCEDURES

A. The Contractor shall comply with the following procedures unless other procedures are accepted by the City. Prior to the commencement of the actual liner tube inversion process, the Contractor shall plan its work after review of previous television inspection videos and reports. All point repairs shall be satisfactorily completed, equipment and material mobilized, and the City shall be informed of the impending work schedules.

#### 3.2 SAFETY

- A. The Contractor shall carry out its operations in strict accordance with all OSHA and manufacturer's safety requirements. Particular attention is drawn to those safety requirements involving entering confined spaces.
- B. The Contractor shall inform City of any hazardous material encountered during this project.
- C. The Contractor shall submit a plan for each inversion for the control of gas migration from the off gassing that takes place during the curing process for all resin systems containing styrene. The plan shall include but not limited to flow through plugs and negative pressure ventilation. This plan shall be submitted to the City for approval prior to beginning of work.

#### 3.3 PROTECTION OF PROPERTY

- A. The Contractor shall prevent damage to all public and private property. The Contractor shall provide protective measures (felt, blocks of wood, plywood, cardboard, concrete blocks, street plates, etc.) to create a barrier between the boiler/steam hoses and grass for each installation.
- B. All surfaces shall be restored to original or better condition.

#### 3.4 CLEANING OF MAINLINE AND SERVICE LATERALS

- A. The Contractor is required to remove all internal debris from the sewer lines so the entire pipe can be thoroughly inspected and successfully reconstructed. Pipe to be lined shall be cleared of protruding service connections, debris and all other obstructions that will hinder the liner tube inversion.
- B. All sludge, dirt, sand, rocks, grease and all other solid or semi-solid material resulting from the cleaning operation shall be removed at the downstream manhole of the section being cleaned. Passing material from one manhole section to another shall not be permitted.
- C. All debris resulting from cleaning operations shall be removed from the site and disposed of in the proper manner. The Contractor shall bear all costs associated with proper disposal. Disposal of the debris shall be in accordance with all local, state, and federal regulations.
- D. All debris shall be removed from the downstream manhole and the jobsite daily. No debris shall be left at the site unattended by the Contractor. Under no circumstances will the Contractor be allowed to accumulate debris beyond the stated time. In the event the Contractor leaves debris unattended at the site beyond the stated time, the Contractor will not be allowed to proceed with the work until the debris is properly removed.
- E. Contractor shall inform the City of their planned dump site during the Pre-Construction Conference.

- service, then the Contractor shall repair the CIPP liner or main at no additional cost to the City.
- C. After the service laterals have been inspected by a lateral launch CCTV inspection from the main line, Contractor shall coordinate with City to determine if the lateral can be lined. The intent of the CCTV inspection is to launch the camera from the main line into the service lateral to assist in identifying active service connections and inspect the service laterals for conditions that prevent installation of the CIPP liner.
- D. Reinstatement tools shall be onsite at all times when CIPP work is being performed.

#### 3.9 REHABILITATION OF LATERAL AND LATERAL CONNECTION

#### A. CIPP for Lateral Rehabilitation:

- 1. Installation of CIPP for Lateral Rehabilitation shall be in accordance with ASTM F1216, with the following modifications:
  - a. The quantity of resin used for tube impregnation shall be sufficient to fill the volume of air voids in the tube with additional allowances for polymerization shrinkage and the loss of resin through cracks and irregularities in the original pipe wall.
  - b. Vacuum impregnation process is required and shall be used to insure thorough resin saturation throughout the length of the liner tube. The point of vacuum shall be no further than 25 feet from the point of initial resin introduction. The leading edge of the resin slug shall be as near to perpendicular to the longitudinal axis of the tube as possible. A roller system shall be used to uniformly distribute the resin throughout the tube.
  - c. The wet out tube shall be positioned in the pipeline using the inversion method. The tube should be inverted through an approved access point and fully extend to the next designated termination point.
  - d. Any protruding liner into the main shall be removed by remote robotic cutting equipment or other approved method.
  - e. After the liner is inverted, the liner shall be cured as recommended by the resin manufacturer.
  - f. Contractor shall cool down the CIPP once curing is complete in accordance with the manufacturer's recommendations. Temperatures and curing data shall be monitored and recorded by the Contractor throughout the curing process and delivered to the City, if requested.

#### B. Lateral Connection With One Piece Full Wrap CIPP Liner:

- A cleanout, if applicable, shall be located or constructed as indicated on the Drawings.
   Cleanouts shall not be installed without City documentation and approval. The
   upstream side of the cleanout shall be plugged during the insertion and curing of the liner
   assembly ensuring no flows enters the pipe and no air, steam or odors will enter the
   building. All cost associated with the installation of a cleanout shall be considered
   incidental and included in the unit cost for lateral connection with one piece full wrap
   CIPP liner.
- 2. The lateral liner shall be sized according to the existing pipe diameter and condition.
- 3. The lateral liner and main line sheet shall be installed in accordance with the manufacturer's recommendations. The system shall be encapsulated within the bladder and vacuum impregnated with resin under controlled conditions. The volume of resin used shall be sufficient to fill all voids in the lining material at nominal thickness and diameter. No dry or unsaturated area in the main line sheet or lateral liner shall be acceptable upon visual inspection.

- 4. The main line bladder shall be inflated and the lateral liner shall be positioned in the pipeline using the inversion method. Pressure is maintained throughout the curing period. The liner shall be cured by an approved heat source or UV light, if necessary, to reduce the time required for curing. The heat source temperatures shall be monitored and logged during the curing process.
- 5. The finished CIPP liner shall be continuous over the scheduled length of the rehabilitated service lateral and 16 inches of the main pipe (6 inches on either side of 6 inch lateral). The CIPP liner shall be smooth and free of dry spots, lifts, and delaminated portions. The CIPP liner shall taper at each end providing a smooth transition. The finished product shall result in an airtight and watertight connection between the main line sewer and lateral per ASTM 2561-20.

#### 3.10 INSPECTION

- A. Verification of the mainline, lateral liner and lateral connection being watertight and free from defects shall be confirmed during the post lining CCTV inspection performed by the Contractor. Both the pre and post CCTV lateral inspection shall be conducted by the use of CCTV equipment. The CCTV inspection shall include a 360 degree view of the mainline and the entire lateral liner.
- B. After the work is completed, the Contractor shall provide the City with the pre and post construction CCTV footage. The finished liners shall be free from leakage and visual defects such as foreign inclusions, dry spots, fins, pinholes, significant wrinkles or other deformities. The Contractor shall allow enough time in the schedule for a thorough evaluation of the inspection footage.

#### 3.11 CLEANUP

A. Upon completion and acceptance of the installation, the Contractor shall restore the project area to an equal or better condition that existed prior to starting the work.

#### 3.12 REJECTION

A. Materials and installation may be rejected by the City for failure to meet all the requirements of this Section.

END OF SECTION

#### SECTION 02505 – SANITARY SEWER SERVICE LINES AND CONNECTIONS

#### PART 1 - GENERAL

#### 1.1 SUMMARY

This section applies to sanitary sewer service lines and connections to a public sewer which lie within public rights-of-way or in utility easements under the control of the City for sewer purposes. A sanitary sewer service line or sewer lateral is defined as the sewer line that begins and extends from the building which receives the sewage discharge of the building and conveys it to a public sewer or another private sewer. The sanitary sewer service line connection is the point where the sewer service line taps into the public sewer. The property owner owns the sanitary sewer service line from their building to the public sewer, including its connection thereto, and is solely responsible for its operation and maintenance (drawing 02505-1 illustrates the boundaries of this responsibility within public rights-of-way). If this specification conflicts with other specifications, this specification shall govern. If this specification conflicts with the Code of Ordinances, the Code of Ordinances govern.

#### 1.2 RELATED SECTIONS

- A. Section 01000 General Project Requirements.
- B. Section 01300 Submittals.
- C. Section 02200 Earthwork.
- D. Section 02250 Trenching, Pipe Embedment and Backfill.
- E. Section 02575 Surface Restoration.
- F. Section 02620 Ductile Iron Pipe for Sewers.
- G. Section 02624 Polyvinyl Chloride (PVC) Gravity Sewer Pipe.
- H. Section 06012 Rehabilitation of Sewer Laterals and Sewer Lateral Connections.

#### 1.3 CODES AND STANDARDS

- A. Sanitary sewer service lines and its connection to the public sewer shall conform to all requirements set forth by the City, including but not limited to, ordinances, standards and specifications.
- B. The publications listed below form a part of this specification to the extent referenced. The publications are referred to within the text by the basic designation only.
- C. American Society for Testing and Materials (ASTM):
  - A746 Standard Specification for Ductile Iron Gravity Sewer Pipe.
  - D16 Standard Terminology for Paint, Related Coatings, Materials, and Applications.
  - D1784 Standard Specification for Rigid Polyvinyl Chloride (PVC) Compounds and Chlorinated Polyvinyl Chloride (CPVC) Compounds.
  - D2241 Standard Specification for Polyvinyl Chloride (PVC) Pressure Rated Pipe (SDR Series).
  - D2412 Standard Test Method for Determination of External Loading Characteristics of Plastic Pipe by Parallel Plate Loading.
  - D3034 Standard Specification for Type PSM Polyvinyl Chloride (PVC) Solid Wall Sewer Pipe and Fittings.
  - D3212 Standard Specification for Joints for Drain and Sewer Plastic Pipes Using

- Flexible Elastomeric Seals.
- E329 Standard Specification for Agencies Engaged in the Testing and/or Inspection of Materials Used in Construction.
- F477 Standard Specification for Elastomeric Seals (Gaskets) for Joining Plastic Pipe.
- F679 Standard Specification for Poly Vinyl Chloride (PVC) Large Diameter Plastic Gravity Sewer Pipe and Fittings.

#### 1.4 SUBMITTALS

- A. Drawings, specifications, and data covering the proposed materials shall be submitted to the City in accordance with Section 01300 Submittals. The Contractor shall submit the following to the City for review and approval:
  - 1. Pipe, fittings and couplings.
  - 2. Information on gasket polymer properties.
  - 3. Tee fabrication details.
  - 4. Application methods, application requirements and chemical resistance data for all products furnished.
  - 5. Manufacturer's Certificate of Compliance.
  - 6. Pipe embedment, backfill, materials and sub-contractor used for site restoration.
  - 7. CCTV Inspection Equipment: Submit minimum 15 days prior to performing inspections:
    - a. Name and qualifications of inspection firm.
    - b. Brand name and model number of video equipment to be used.
  - 8. CCTV inspection video and inspection logs. Video shall become property of the City.
  - 9. Permits:
    - a. The Contractor shall obtain all necessary permits and licenses required by the City, County and State.

#### 1.5 DEFINITIONS

- A. ABS: Acrylonitrile Butadiene Styrene.
- B. ANSI: American National Standards Institute.
- C. ASTM: American Society for Testing and Materials.
- D. AWWA: American Water Works Association.
- E. CCTV: Closed Circuit Television.
- F. CIPP: Cured In-Place Pipe.
- G. DIP: Ductile Iron Pipe.
- H. PVC: Poly Vinyl Chloride.
- I. SDR: Standard Dimension Ratio.
- J. VCP: Vitrified Clay Pipe.

#### 1.6 QUALITY ASSURANCE

- A. The Contractor is responsible for the quality assurance and quality control of the Work.
- B. All Work shall be performed by a Contractor with a proven record of performance for similar installations. Contractor shall submit the following:
  - 1. CCTV Inspection Company must have actively performed such services for minimum of 2 years.
  - 2. Warranty Terms and Period: Contractor's warranty period shall be three (3) years

for the performance and maintenance of the work performed.

#### 1.7 PRODUCT DELIVERY, STORAGE AND HANDLING

- A. Packaging, handling, delivery and storage of materials shall be done in accordance with this Section, the manufacturer's recommendations and in accordance with Section 01000 General Project Requirements.
- B. Delivery of materials shall be in manufacturer's original unopened and undamaged packages. Materials shall be clearly marked to identify brand name, contents and order number on each package. Packages showing signs of damage that may affect the condition of the contents are not acceptable.

#### PART 2 - PRODUCTS

#### 2.1 MATERIALS

#### A. Pipe:

- 1. Approved pipe materials are: polyvinyl chloride (PVC) or ductile iron pipe (DIP).
- 2. Pipe materials other than those listed above shall not be used for sanitary sewer service laterals unless otherwise approved by the City.
- 3. General requirements:
  - a. No sanitary sewer service line shall be constructed with an inside diameter of less than four (4) inches.
  - b. Ductile Iron Pipe (DIP) shall conform to Section 02620 Ductile Iron Pipe for Sewers.
  - c. Polyvinyl Chloride (PVC) pipe shall conform to Section 02624 Polyvinyl Chloride (PVC) Gravity Sewer Pipe.

#### B. Fittings:

- a. All fittings shall be factory-produced and shall be designed for installation on the pipe to be used. Fittings shall be of the same quality and material as the pipe used.
- b. Saddles for Tapping the Public Sewer:
  - i. VCP sewer main: a plastic (PVC) strap on saddle with a neoprene gasket under the saddle shall be used.
  - ii. PVC sewer main: a plastic (PVC) strap on saddle with a neoprene gasket under the saddle shall be used.
  - iii. DIP sewer main: a plastic (PVC) strap on saddle with a neoprene gasket under the saddle shall be used.
  - iv. ABS sewer main: a plastic (PVC) strap on saddle with a neoprene gasket under the saddle shall be used.
- c. Couplings for point repairs:
  - i. All couplings shall form tight compression joints.
  - ii. When connecting to the existing sanitary sewer service line, the Contractor shall use Non-Shear Fernco Strongback 5000 series couplings, MaxAdaptor couplings or City approved equal.

#### PART 3 - EXECUTION

#### 3.1 SAFETY

A. All work shall be performed in accordance with applicable OSHA standards.

#### 3.2 PREPARATION

A. Contractor shall clear the work area required for excavation in accordance with Section 02200 – Earthwork. It is the Contractor's responsibility to provide a photo or video log of the work zone(s) and to protect and restore the area to a condition as good as or better than it was before the Work was started. All removed fences; shrubbery, sidewalks, planters and landscaping shall be restored utilizing new materials unless otherwise directed in writing by both the Owner/Occupant and the City.

#### B. Existing Utilities:

- 1. The Contractor is responsible for protecting all utilities. All permits and licenses required for the execution of the Work shall be obtained by the Contractor.
- 2. The Contractor shall notify all utilities at least 48 hours in advance before making excavation in accordance with Missouri State Law.
- 3. When water mains or water service lines exist in the area, the Contractor shall comply with all applicable rules and regulations of the Kansas City, Missouri Water Services Department and the Missouri State Board of Health.

#### 3.3 INSTALLATION

#### A. General Construction Requirements:

- 1. The maximum turn permissible at any one fitting shall be forty-five (45) degrees (one-eighth (1/8) bend).
- 2. Sanitary sewer service lines shall be connected to a tee, wye or a manhole on the public sewer when such is available. Where no tee, wye or manhole is available, the sewers shall be tapped. Paragraph 2.1.B. lists the type of saddles permissible depending on the material of the sewer to be tapped.
- 3. Open cut point repairs on a sanitary sewer service lateral shall be done in accordance with drawing 02505-2 and as described herein.
- 4. Open cut replacement of a sanitary sewer service line connection shall be done in accordance with drawing 02505-3 and as described herein.

#### B. Excavation:

- 1. Excavation required for sanitary sewer service lines shall be done in accordance with Section 02200 Earthwork except as modified herein.
- 2. Width of Trench: The width of trench at the top of a pipe shall not exceed the outside diameter of the pipe plus eighteen (18) inches.

#### 3. Boring/Tunneling:

- a. Boring/Tunneling will be permitted only under existing utilities or upon permission from the Water Services Department.
- b. If boring/tunneling is permitted, the Contractor shall submit to the Water Services Department for approval the method of boring/tunneling, type of bracing and precautions used to prevent a collapse.
- 4. Sheeting, Shoring and Bracing: The Contractor shall do all necessary trench bracing, shoring, or sheeting to prevent slides or cave-ins. Additional shoring, sheeting, and bracing shall be placed wherever required, as determined by the Water Services Department, for the successful and safe prosecution of the work.

#### C. Pipe Embedment:

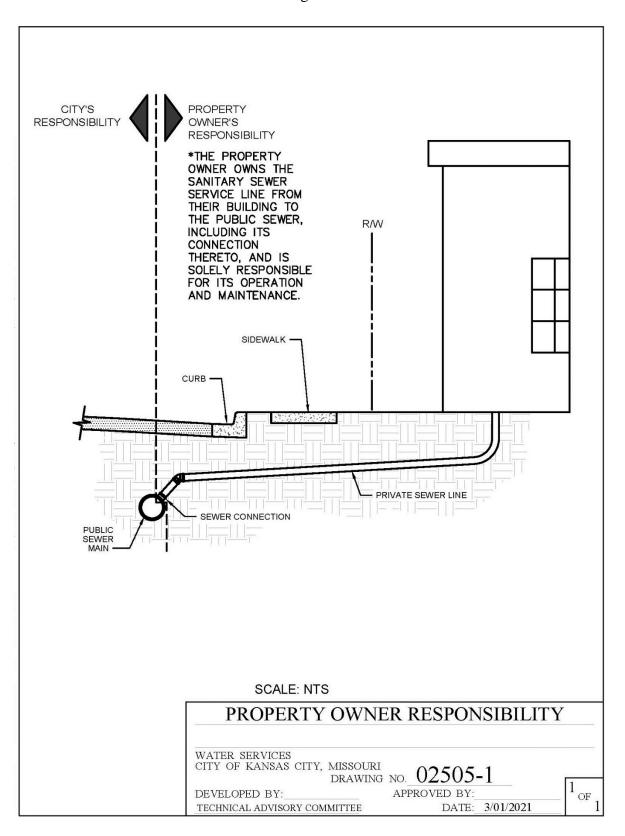
1. The granular embedment for sanitary sewer service lines shall be placed in accordance with Section 02250 – Trenching, Pipe Embedment and Backfill.

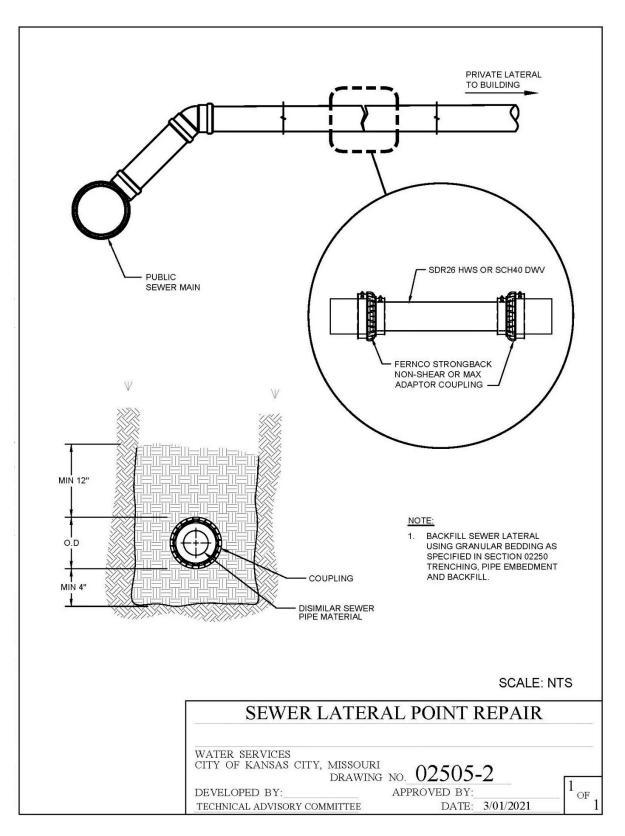
- 2. The sewer trench in earth excavation shall be carried to a point not less than four (4) inches below bottom of the pipe barrel and in rock excavation to a point not less than six (6) inches below bottom of pipe barrel.
- 3. Installation:
  - a. The pipe bedding shall be compacted to the bottom of pipe with proper allowance for bell joints. After each joint of pipe has been shoved "home" and placed in proper alignment, pipe embedment shall be placed and compacted to a minimum of twelve (12) inches above the pipe bell. In no case shall brick or other large stones be used as bedding.
- D. Line and Grade: Minimum Grade: The minimum grade allowable for private sewers in public right-of-way will be one-fourth (1/4) inch per linear foot. A grade as little as one-eighth (1/8) inch per linear foot may be allowed in special cases upon written permission from the Water Services Department. In no case will a private sewer in public right-of-way be constructed having a grade less than one-eighth (1/8) inch per linear foot.
- E. Minimum Allowable Cover: A minimum cover of four (4) feet from top of pipe to the finish grade of ground surface is required for all sanitary sewer service lines in public rights-of-way or in utility easements under the control of the City for sewer purposes.
- F. Backfill:
  - 1. Backfill shall be done in accordance with Section 02250 Trenching, Pipe Embedment and Backfill.
    - a. Bedding material shall be placed a minimum of one (1) foot above the top of the sanitary sewer service line. Such material shall be carefully tamped around the pipe by hand or mechanical tampers.
    - b. See Section 02250 Trenching, Pipe Embedment and Backfill for backfill requirements in paved areas and in unpaved areas.
  - 2. Filling the annular space in a casing (space between carrier pipe and casing):
    - a. Material shall be stabilized sand consisting of sand mixed to a ratio of twelve (12) parts sand to one (1) part cement.
    - b. Stabilized sand shall be placed in a manner that will completely fill all voids between the casing and the outside diameter of the pipe. Adequate provisions shall be made to prevent the mixture from running out the ends of the casing.
- G. Tapping City Sewers: All applicable tapping policies and procedures are made part of these specifications by reference and are subject to change by the City without notification. Copies of current policies and procedures as well as fee schedules used in charging for City-made taps can be obtained from the Water Services Department.

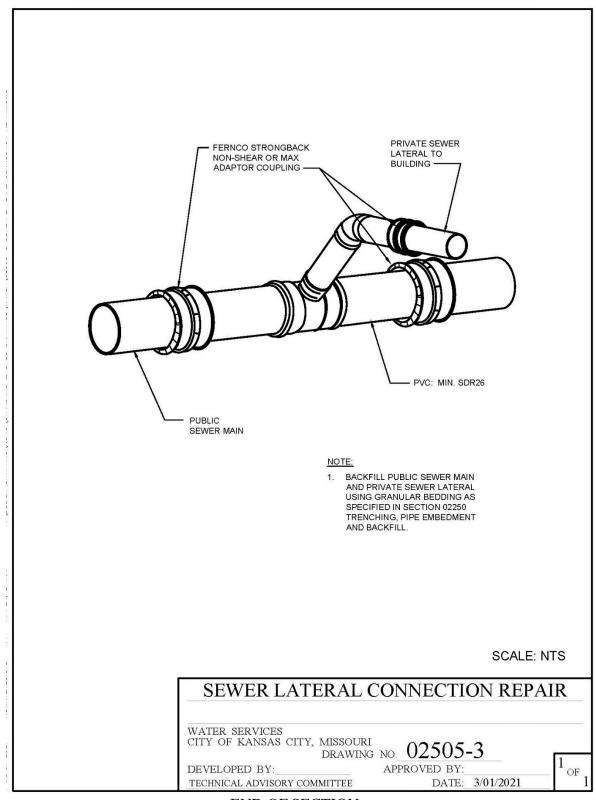
#### 3.4 COMPLETION OF WORK AND SITE RESTORATION

- A. All applicable inspection policies, procedures, and charges are made part of these specifications by reference and are subject to change by the City without notification. Copies of current policies, procedures and fee schedules may be obtained from the Water Services Department.
- B. Site Restoration shall be done in accordance with Section 02575 Surface Restoration. All pavement, surfacing, driveways, sidewalks, curb, gutter, sod, landscape and all other surface structures affected by the work shall be restored.

Drawings 02505-1 through 02505-3 are on the following three pages.









#### **ADDENDUM NUMBER 2**

Project Number 81000978

Project Title City Wide Sewer Main Rehabilitation - Fiscal Year 2022

ISSUE DATE: May 6, 2021

Bidders are hereby notified that the Bidding and Contract Documents for the above project, for which Bids are to be received on **May 11, 2021**, are amended as follows:

Information to Bidders The following is provided to Bidders for information only:

1. Mandatory Pre-Bid Meeting attendance list and PowerPoint Presentation are attached.

Q1.	Will the contract be a one year contract with two one-year renewal options? Is there an allowance that prices can increase year over year?
A1.	See Section 00410; Paragraph 5.
Q2.	Is there a cooperative purchasing agreement that allows other municipalities to piggyback off this contract?
A2.	There will not be a cooperative purchasing agreement in this contract.

#### **Bidding Requirements**

- 1. Delete and replace the following section(s):
  - a. Delete Document, Sec. 00410 Bid Form and replace with the following Document, Sec. 00410 Addendum No. 2 Bid Form.
  - b. Delete Document, Sec. 00210 Instruction to Bidders and replace with the following Document, Sec. 00210 Addendum No. 2 Instruction to Bidders.
  - c. Add Document, Sec. 01900 Contract Closeout
  - d. Add Document, Sec. 02580 Pipe Bursting
  - e. Add Document, Sec. 02676 Sewer Line Cleaning
  - f. Add Document, Sec. 02686 Television Inspection
  - g. Add Document, Sec. 03362 Manhole Rehabilitation

NOTE: Bidders must acknowledge receipt of this Addendum by listing the number and date, where provided, on the Bid Form - Document 00410.

## City Wide Sewer Main Rehabilitation - Fiscal Year 2022

### Mandatory PreBid Conference (81000978/1628) Attendance Sheet April 27, 2021 at 4:00 PM

Name	Company	Email	Phone
Paul South	KC Water	paul.south@kcmo.org	816-513-0263
Maryanne Horn	KC Water	maryanne.horn@kcmo.org	816-513-0568
Matt Bond	KC Water	matt.bond@kcmo.org	816-513-0168
Brian Hess	KC Water	brian.hess@kcmo.org	816-513-0122
Karine Papikian	KC Water	karine.papikian@kcmo.org	816-513-0300
Jake Bustillo	Genesis Environmental	jbustillo@genesisenvironme ntal.com	816-853-1570
Brian McCrary	Insituform	bmccrary@aegion.com	816-206-7703
Dakota Bartles	Velocity Rentals	dbartles@velocityrents.com	816-606-0107
Craig Bryant	She Digs It	craig@shedigsit.com	816-682-6413
Cary Shaw	SAK	cshaw@sakcon.com	636-233-9621
Kristin Yunger	Pyramid Excavating	kristen@pyramid.com	
Ryan Hogenmiller	SAK	rhogenmiller@sakcon.com	
Bob Yunger	Pyramid		816-765-4464
Chuck Delaney	SJ Louis Trenchless	cdelaney@sjltrenchless.com	320-427-3297
Lacey Bravard	SJ Louis Trenchless	lbravard@sjltrenchless.com	320-428-4454
Brent Adams	SAK	badams@sakcon.com	816-550-0622



# PRE-BID CONFERENCE: ANNUAL SEWER REHABILITATION CITY WIDE SEWER MAIN REHABILITATION - FISCAL YEAR 2022

PR.# 81000978;CONTRACT#1628 APRIL 27, 2021

## Agenda

- 1. Introduction
- 2. Project Description
- 3. General Requirements
  - a. Bid Date/Time
  - b. MBE/WBE Goals
  - c. Instructions to Bidders
  - d. Bid Structure
  - e. Contract Schedule
- 4. Technical Requirement
- 5. Questions and Answers





## **Introductions**

## •Project Manager: Paul South

Phone: 816-513-0263

• E-mail: paul.south@kcmo.org

## •Contract Administrator: Marzella Newman-Buckner

• Phone: 816-513-0247

• Email: marzella.newman-buckner@kcmo.org



## **Project Description**

- 1. This project is a part of Annual Sewer Rehabilitation efforts
- 2. Primarily focused on small diameter sewers (48-inch and smaller) to increase reliability and capacity of the wastewater collection
- 3. Work efforts include:
  - a. installation of all materials necessary for removal, replacement, and rehabilitation of existing sewer mains using cured-in-place pipe (CIPP) methods and manholes; and as needed point repairs.



Objective of this contract is to accomplish 28 miles of annul sewer rehabilitation



# **General Requirements**



## **Bid Date and Time**

May 11, 2021 Time 2:00 p.m.

## MBE/WBE Goals

MBE -10% and WBE - 8%



## Section 00210 - Instruction to Bidders

- 1. Paragraph 1 through 26
- 2. Evidence of Competency to Perform Form 00410.01
- 3. Key Personnel
- 4. Subcontractors and Suppliers list



## **Bid Structure**

- 1. Lump Sum Contract
- 2. Bid Form Overview
- 3. Table I Summary



## **Project Schedule**

1. Contract Schedule: 400 calendar days Substantial Completion





# **Technical Requirements**



## **Technical Requirements**

Section 01015 - Specific Project Requirements





# Questions?





## ADDENDUM NO. 2 INSTRUCTIONS TO BIDDERS

Project/Contract Number 81000978/1628

Project Title City Wide Sewer Main Rehabilitation Fiscal Year 2022

- 1. Sealed Bids for City Wide Sewer Main Rehabilitation Fiscal Year 2022 81000978-1628, will be received by the General Service Department at 414 E. 12<sup>th</sup> Street First Floor, Room 102W, Kansas City, Missouri 64106 until 2:00 P.M. May 11, 2021, at which time bidding will be closed.
  - a. All Bids will be opened and read aloud. The Bid Envelope must contain all required submissions to be included with the Bid. No Bid may be withdrawn for a period of ninety (90) days after the Bid is opened. Bid security shall likewise continue for the same ninety (90) days unless earlier released by the City. The successful Bidder shall comply with all Bidding and contract requirements. Bids, once opened and read, may not be withdrawn without forfeiture of the Bid security.
  - b. All Bids shall be addressed to the Manager of Procurement, shall state on the outside of the sealed Bid envelope "Bid Enclosed", title and Project number, and shall be deposited in the locked Bid box. All Bids must comply with the Bidding Requirements of Kansas City, Missouri (CITY).

#### 2. <u>Consideration of Bids</u>

- a. The City will determine the lowest and best Bid. The City may reject any or all bids. If the City rejects all Bids, the City may: (1) resolicit Bids following the City's normal solicitation procedure; or (2) solicit Bids only from those Bidders that submitted a Bid pursuant to the original solicitation; or (3) use an expedited Bid submission schedule with or without readvertising or issuing any other public notice when the City determines that the delay from the normal City solicitation procedure would not be in the City's best interests.
- b. <u>Alternates</u>. If this solicitation includes Bid Alternates, the City, in its sole discretion, may include any, all or none of the Alternates in determining the lowest and best Bid. In determining lowest and best Bid, the City may include the Alternates in any combination and in any order or priority or choose none of the Alternates. The City may make this determination at any time after Bid Closing and prior to Contract award. The City will act in the best interest of the City in determining whether to include any, all or none of the Alternates and the combination and priority of any Alternates selected. If additional funding becomes available after Contract award, City may add any or all of the Alternates to the Contract by change order.
- 3. <u>Evidence of Competency to Perform.</u> Each bidder shall furnish with the bid satisfactory evidence of Bidder's competency to perform the proposed work. Such evidence of competency shall consist of the following:
  - a. Completed Form 00410.01 Experience Reference Summary for three projects of similar scope performed within the past 5 years including the name, address and telephone number of the contact person having knowledge of the project and the dollar value of the project.
  - b. Statement that, during the three (3) years immediately preceding the date of the Bid, Bidder has received no written notices of violations of any federal or state prevailing wage statute in which prevailing wage penalties were assessed against the Bidder or Bidder has been found in such but has made restitution to affected workmen and complied with any statutory penalty; and a

- statement that Bidder is current on payment of Federal and State income tax withholdings and unemployment insurance payments
- c. Statement that Bidder participates in a training program that facilitates entry into the construction industry and which may include an on-the-job or in-house training program. By submitting its Bid, Bidder is agreeing to timely submit during the 48 hours after Bid opening an affidavit of describing such program and Bidder's participation.
- d. Identify the following Key Personnel proposed for the Project. (**NOTE:** Key Personnel must be committed to the Project for its duration, and may not be removed or substituted without the City's prior written consent.)
  - (1) GC Project Manager
  - (2) On-Site Field Superintendent
  - (3) QC/QA Manager
  - (4) Safety Officer
- e. For each of the Key Personnel, provide the following background information.
  - (1) Years of employment with current employer
  - (2) City of residence
  - (3) Identify any other projects this person will be involved with concurrently with the Project, and state the time commitment for the Project and each other project
  - (4) Discuss professional registrations, education, certifications, and credentials held by this person that are applicable to the Project
- f. Discuss generally the tasks involved in the Project.
- g. Illustrate clearly and concisely Bidder's understanding of the technical elements that must be addressed for successful completion of the Project.
- h. Submit a bid schedule with anticipated milestones for the Project using Microsoft Project 2007 or later format.
- i. Describe key issues that might affect the Project schedule and how Bidder proposes to address them.
- j. Summary of the Project Safety Plan for the Project.
  - (1) Describe how Bidder proposes to address any unique safety issues for the Project
  - (2) Describe your safety record and environmental compliance record along with your Firm's OSHA reportable accident rates on recent comparable size projects
  - (3) Statement of Bidder's Experience Modification Ratio (EMR)
- k. Discuss Bidder's understanding of the traffic control required for the Project, if applicable, and how traffic control will impact the Project schedule. Discuss any major traffic control issues that need to be addressed and Bidder's proposed solutions.
- 1. Identify any other special issues or problems that are likely to be encountered. Outline the manner in which Bidder suggests resolving them.
- m. Outline key community relations issues and how they might be resolved.
- n. Describe any difficulties Bidder anticipates encountering in serving the City, in light of the City's status as a municipality and public entity. Explain how Bidder plans to manage them.
- o. Summary of Bidder's Quality Assurance/Quality Control Plan for this project
- p. Statement regarding all work performed two (2) years immediately preceding the date of the Bid, that contains either (a) a contract by contract listing of any written notices of violations of any

- federal, state or local DBE/MBE/WBE Program and any damages assessed; or (b) a statement that there have been no such written notices of violations or such penalties assessed; and a statement that Program requirements have been met.
- q. Statement that the Bidder has not been rescinded or debarred from any bidding, contractual, procurement, or other such programs by federal, state or local entities.
- r. Statement that Bidder is current on payment of Federal and State income tax withholdings and unemployment insurance payments
- s. Statement of Bidder's litigation and/or arbitration history over the past five (5) years including final ruling.
- t. Statement of Bidder's bond history over the past five (5) years including any incidences of failure to perform.
- u. MBE / WBE past project performance and compliance with participation goals in comparable size commercial projects
- v. Other.
- 4. <u>Waiver of Bid Requirements</u> The City Manager or his delegate at any time may waive any requirements imposed by this solicitation or by any City regulation when failure to grant the waiver will result in an increased cost to the City and the requirement waived would be waived for all Bidders for this solicitation and it is in the best interest of the City to grant the waiver. The City Council at any time may waive any requirements imposed in this solicitation by the City's Code of Ordinances when it finds failure to grant the waiver will result in an increased cost to the City and the waived requirement would be waived for all Bidders for this solicitation and it is in the best interest of the City to grant the waiver. The City reserves the right to waive any irregularities and/or formalities as deemed appropriate.
- 5. <u>Late Bids</u> Bids and modifications of Bids received after the exact hour and date specified for receipt will not be considered unless: (1) the Bid is sent via the U.S. Postal Service, common carrier or contract carrier, by a delivery method that guarantees the Bid will be delivered to the City prior to the submission deadline; or (2) if the Bid is submitted by mail, common carrier or contract carrier it is determined by the City that the late receipt was due solely to an error by the U.S Postal Service, common carrier or contract carrier; or (3) the Bid is timely delivered to the City but is at a different City location than that specified in this IFB; or (4) the City extends the time after the deadline for a force majeure event that could potentially affect any or all Bidders meeting the deadline.
- 6. <u>Interpretations and Addenda</u> All questions about the meaning or intent of the Bidding Documents may be directed to the Project Manager listed at the end of these Instructions to Bidders. Interpretations or clarifications considered necessary by the Project Manager in response to such questions will be issued by Addenda to all parties recorded as having received the Bidding Documents. Questions received less than ten (10) days prior to the date for opening of Bids may not be answered. Only answers issued by formal written Addenda will be binding. Oral and other interpretations or clarifications will be without legal effect. Addenda may also be issued to modify the Bidding Documents as deemed advisable by the City.
- 7. <u>Bid Security Requirements</u> All Bids submitted must be accompanied by a Bid deposit in the amount of five percent (5%) of the base Bid which shall be in the form of a Bid Bond (on the form provided in these Bidding Documents), Cashier's Check, Letter of Credit, Certificate of Deposit or other instrument approved in advance by the City. Prior to submittal of the Bid the City Treasurer must approve both the financial institution and text of a Letter of Credit. A Cashier's Check or a Certificate of Deposit shall be payable to the City Treasurer.
- 8. <u>Forfeiture of Security</u> If a Bidder fails or refuses to execute the Contract when requested by the City, any Bid security given to the City shall immediately become due and payable and forfeited to the City as liquidated damages.
- 9. <u>Mistake in Bid Security</u> By submitting a Bid, Bidder is agreeing to correct any mistakes on a Bid security submission when requested by the City. When such a mistake occurs and a Bidder fails or

refuses to correct the mistake or execute the Contract when requested by the City, any Bid security shall be forfeited to the City and the Bidder shall also be subject to debarment and damages.

- 10. <u>Bids that Exceed the Engineer's Estimate</u> The City may offer the apparent lowest and best Bidders the option of performing the Work for the Engineer's estimate for the Project with no changes to the Bid requirements or scope of the Project if the Bid is not more than five percent higher than the Engineer's estimate.
- 11. <u>Post Bid Required Submissions</u> The successful Bidder will be required to submit the following documents with the signed copies of the Bid Form/Contract or within the timeframes specified in the Notice of Intent to Contract letter. Copies of the City's forms that the successful Bidder will be required to sign are bound into this Project Manual for information:
  - a. Properly signed, dated, and sealed Performance and Maintenance Bond and Payment Bond;
  - b. Properly completed certificates of insurance;
  - c. Copies of licenses required by the City to do the Work;
  - d. A copy of CONTRACTOR's current Certificate of Good Standing or Fictitious Name Registration from the Missouri Secretary of State, or other acceptable proof; and
- 12. <u>Indemnification City of Kansas City.</u> The contract documents contains a requirement that Contractor shall indemnify, defend and hold harmless the City and any of its agencies, officials, officers, or employees from and against all claims, damages, liability, losses, costs, and expenses, including reasonable attorneys' fees, arising out of or resulting from any acts or omissions in connection with the contract, caused in whole or in part by Contractor, its employees, agents, or Subcontractors, or caused by others for whom Contractor is liable, including negligent acts or omissions of the City, its agencies, officials, officers, or employees. The contract requires Contractor to obtain specified limits of insurance to insure the indemnity obligation. Contractor has the opportunity to recover the cost of the required insurance in the Contract Price by including the cost of that insurance in the Bid amount.
- 13. <u>City's Buy American and Missouri Preference Policies</u> It is the policy of the City that any manufactured goods or commodities used or supplied in the performance of any City contract or any subcontract thereto shall be manufactured or produced in the United States whenever possible. When Bids offer quality, price, conformity with specifications, term of delivery and other conditions imposed in the specifications that are equal, the City shall select the Bid that uses manufactured goods or commodities that are manufactured or produced in the United States. The City shall give preference to all commodities manufactured, produced, or grown within the State of Missouri and to all firms, corporations, or individuals doing business as Missouri firms, corporations or individuals, when quality is equal or better and delivered price is the same or less. It is the bidder's responsibility to claim these preferences.
- 14. <u>Affirmative Action</u> It is the policy of the City that any person or entity entering into a contract with the City, will employ applicants and treat employees equally without regard to their race, color, sex, religion, national origin or ancestry, disability, sexual orientation, gender identity or age. Bidder will be required to comply with the City's Affirmative Action ordinance if Bidder is awarded a contract from the City totaling more than \$300,000.00. If you have any questions regarding the City's Affirmative Action requirements, please contact HRD at (816) 513-1836 or visit the City's website at <a href="www.kcmo.gov">www.kcmo.gov</a>.
- 15. <u>Tax Clearance</u> Bidder will be required to furnish to CITY sufficient proof from City's Commissioner of Revenue, verifying that Bidder is in compliance with the license and tax ordinances administered by City's Revenue Division as a precondition to CITY making its first payment under any CONTRACT over \$160,000.00. Bidder will also be required to obtain proof of City tax compliance from all of its Subcontractors prior to the Subcontractors performing any Work.
- 16. <u>Substitutions or "Or-Equal" Items</u> The procedure for submission of substitutions or "or-equal" items is set forth in the General Conditions and Supplementary Conditions.
- 17. <u>Prevailing Wage Requirements</u> The successful Bidder shall pay the prevailing hourly rate of wages as determined by the Missouri Annual Wage Order and/or Federal Wage Determination set forth in

the Project Manual. In case of a conflict between Missouri and Federal wage rates, the higher rate shall apply.

Successful Bidder shall be required to use City's Internet web based Prevailing Wage Reporting System provided by City and protocols included in that software during the term of this Contract. When requested by the City, Bidder shall submit user applications to City's provided Prevailing Wage Reporting System for all applicable personnel and shall require subcontractors to submit same.

- 18. <u>Contract Information Management System</u> Successful Bidder shall be required to use City's Internet web based Contract Information Management System/Project Management Communications Tool provided by City and protocols included in that software during the term of this Contract. Bidder/Proposer shall submit user applications to City's provided Contract Information Management System for all personnel, subcontractors or suppliers as applicable.
- 19. <u>MBE/WBE Program Requirements</u> City desires that Minority Business Enterprises (MBE) and Women's Business Enterprises (WBE) have a maximum opportunity to participate in the performance of City contracts. The goals for this specific Project are (10%) MBE participation and (8%) WBE participation. The City's HRD Forms and HRD Instructions for Construction Projects are incorporated into these Bidding Documents and the Contract Documents. The MBE/WBE Directory is available on the City's website at <a href="www.kcmo.gov">www.kcmo.gov</a>. Please call the Human Relations Department at (816) 513-1836 for assistance.

Successful Bidder shall be required to use City's Internet web based MBE/WBE Program Reporting System provided by City and protocols included in that software during the term of this Contract. When requested by the City, Bidder shall submit user applications to City's provided MBE/WBE Program Reporting System for all applicable personnel and shall require subcontractors/subconsultants to submit same.

- 20. <u>Waiver of MBE/WBE Requirements</u> The City Council may waive any and all MBE/WBE requirements imposed by any Bidding Document or the MBE/WBE Ordinance and Contract with the lowest and best Bidder if the City Council determines a waiver is in the best interests of the City.
- 21. <u>Forfeiture of Bid Bond for Failure to Make MBE/WBE Submissions</u> By submitting its Bid, Bidder is agreeing to the following: (1) Bidder has made by Bid opening a good faith effort to meet the MBE/WBE goals established for the Project; or Bidder will continue to make during the 48 hours after Bid opening a good faith effort to meet the MBE/WBE goals established for the Project; and (2) Bidder will timely submit its 00450 HRD Construction Contractor Utilization Plan/Request for Waiver (HRD Form 8) and 00450.01 Letter of Intent to Subcontract for each MBE/WBE listed on the 00450 HRD Construction Contractor Utilization Plan/Request for Waiver; and (3) Bidder will submit documentation of its good faith efforts to meet the MBE/WBE goals when requested by the City. Failure to meet these requirements in good faith will result in Bidder being debarred and forfeiting its Bid Bond.
- 22. <u>Workforce Program Requirements</u> City desires that minorities and women have a maximum opportunity to practice their trades on city construction projects. The minimum company-wide goals are a ten percent (10%) minority workforce and two percent (2%) women workforce. The City's HRD Forms and HRD Instructions for Construction Projects are incorporated into these Bidding Documents and the Contract Documents.

Successful Bidder shall be required to use City's Internet web based Workforce Program Reporting System provided by City and protocols included in that software during the term of this Contract. When requested by the City, Bidder shall submit user applications to City's provided Workforce Program Reporting System for all applicable personnel and shall require subcontractors to submit same.

#### Subcontractors, Suppliers and Others

a. If the Contract Documents require the identity of certain Subcontractors, Suppliers and other persons and organizations (including those who are to furnish the principal items of material and equipment) to be submitted to City, the apparent lowest and best Bidder, and any other Bidder so requested, shall submit to City a list of all such Subcontractors, Suppliers and other persons and organizations proposed for those portions of the Work for which such identification is required. An experience statement shall accompany such list with pertinent information regarding similar projects and other evidence of qualification for each

such Subcontractor, Supplier or organization if requested by City. If City has reasonable objection to any proposed Subcontractor, Supplier or other person or organization, City may request the apparent lowest and best Bidder to submit an acceptable substitute without an increase in Bid price.

- b. By submitting its Bid, Bidder agrees that it has read and understands all the provisions of General Condition No. 6.07, Concerning Subcontractors, Suppliers and Others, and that it will comply with all those provisions including but not limited to mandatory mediation of disputes and the prohibition against paid-if-paid and paid-when-paid contract clauses. It is the City's expectation that all Subcontractors and Suppliers will be treated fairly and in good faith by the successful Bidders and that the successful Bidder will make all reasonable efforts to resolve contract disputes with a Subcontractor or Supplier in a prompt and fair manner. If the City is notified by a Subcontractor or Supplier of a contract claim with the successful Bidder, City will notify the successful Bidder and will request prompt resolution of the claim. City will provide any such Subcontractor or Supplier information regarding mandatory mediation as well as a copy of the Payment Bond. City may notify the Surety that City has taken cognizance of such claim.
- c. In accordance with the Missouri Prompt Payment Act, City reserves the right to withhold payment(s) in good faith from the successful Bidder due to: i)the successful Bidder's failure to comply with any material provision of the contract; ii)third party claims filed or reasonable evidence that a claim will be filed; iii)the successful Bidder's failure to make timely payments for labor, equipment or materials; or iv)for damage to a Subcontractor or Supplier.
- d. By submitting its Bid, Bidder agrees it will not deny any Subcontractor subcontracting opportunities solely because the Subcontractor is not a signatory to collective bargaining agreements with organized labor.
- e. The provisions of GC 6.07 are a material term of the Contract with the City and failure by the successful Bidder to comply with the provisions of this section will be taken into consideration by City in making the determination of lowest and best bidder in any subsequent City contracts.
- 23. Pre-Bid Conference: The Water Services Department will hold a pre-Bid conference on April 27<sup>th</sup>, 2021, at 10:00 A.M., Virtual through Microsoft (MS) Teams. The MS Teams meeting can be accessed by contacting the Project Manager at 816-513-0268 within 48 hours of the meeting and requesting the meeting invitation be forward to the attendee's email address. The meeting can also be access by phone at + 1 872-212-5076 conference ID: 972 914 240#. Attendance at the pre-Bid conference is **Mandatory** for all Bidders on this Project. For this Project, the City shall not contract with a Bidder who has not attended the entire pre-Bid conference for this Project.
- 24. **On-Site Inspection** The Project Site will be available for inspection by Bidders. Bidders visiting the Project Site shall be responsible for their own safety.
- 25. <u>Signatures</u> Each copy of the Bid Form/Contract must be signed and properly dated by the following, as applicable:

# Limited Liability Company: □ a member of the limited liability Company authorized to sign on behalf of the company. Partnership: □ a partner authorized to sign on behalf of the partnership. Sole Proprietor: □ the proprietor. Joint Venture: □ the parties to the Joint Venture authorized to sign on behalf of each party to the Joint Venture, or a person authorized by each party to the Joint Venture to sign on behalf of all parties to the Joint Venture.

Corporation:

 $\Box$  a corporate office authorized to sign on behalf of the corporation. Corporation's seal must be attached to the signature.

Paul South, Project Manager City of Kansas City Missouri Water Services Department 4800 East 63<sup>rd</sup> Street Kansas City, MO. 64130-4626 Phone No. (816) 513-0268 Facsimile Number (816) 513-0266 E-mail: paul.south@kcmo.org

Marzella Newman-Buckner, Contract Administration City of Kansas City Missouri Water Services Department 4800 East 63<sup>rd</sup> Street Kansas City, MO. 64130-4626 Phone No. (816) 513-0247

E-mail: marzella.newman-buckner@kcmo.org



For persons with disabilities needing reasonable accommodations please contact Jean Lawson at 816-513-6566. If you need to use the Relay Service, please dial 711.

Bidder:	



# ADDENDUM NO. 2: BID FORM/CONTRACT

Project/Contract Number 81000978/ 1628

Project Title City Wide Sewer Main Rehabilitation – Fiscal Year 2022

- 1. Bidder, having examined the Bidding Documents, related documents and the Site of the Work, and being familiar with all the conditions affecting the construction of the proposed Work, including Laws and Regulations and the availability of materials and supplies, agrees, if this Bid is selected by CITY, this Bid Form/Contract will become the Contract between Bidder and CITY for Bidder to furnish all labor and materials, equipment and services necessary for the proper completion of the Work in accordance with the Contract Documents, including general construction work at the price(s) stated below, which stated sums include fees and all other charges applicable to materials, appliances, labor and all things subject to and upon which other charges may be levied.
- 2. Bidder agrees the Contract Documents will comprise the entire agreement between CITY and Bidder. The Contract Documents are identified in the General Conditions and are incorporated into and made part hereof this Bid Form/Contract by reference.
- 3. Bidder agrees that if this Bid Form/Contract is executed by CITY, Bidder's offer is accepted and this Bid Form/Contract that incorporates all other Contract Documents shall constitute the Contract between the parties. Bidder authorizes the CITY to fill in the Contract Price on this Bid Form/Contract in accordance with Bidder's Bid. Bidder agrees that this Bid Form/Contract may be executed in one or more counterparts, each of which will be deemed an original copy of this Bid Form/Contract and all of which, when taken together, will be deemed to constitute one and the same Bid Form/Contract. This Bid Form/Contract shall be effective upon the execution of counterparts by both parties, notwithstanding that both parties may not sign the same counterpart. The parties' signatures transmitted by facsimile or by other electronic means shall be proof of the execution of this Bid Form/Contract and shall be acceptable in a court of law. A copy of this Bid Form/Contract shall constitute an original and shall be acceptable in a court of law.
- 4. The maximum obligation of the CITY for the Work is \$8,500,000.00. The sum of the extensions of the Unit Prices from Table I of Section 00412 shall be considered in determining the lowest and best bid. The actual number of units worked and paid for under this Contract may be more or less than the estimated quantity given of may be none.

The Did Daire(a)	. ~l- ~ll l-	a ala arrus isa			
The Bid Price(s)	i snaii d	e snown in	numeric i	igures oni	V
1110 210 11100(0)	011011	• 5110 1111			. , •

	S	
TOTAL BID IN NUMERIC FIGURES:	\$	
(Sum of Table I from Section 00412)		

5. The Bidder agrees to enter into two (2) successive renewals to this Contract if so requested by the CITY. The determination to renew the Contract will be at the sole discretion of the CITY where such renewal would be in the best interest of the CITY and subject to the availability and appropriation of funds. An increase in a unit price, if any, will be determined solely by the CITY, and if needed, will not exceed the change in the yearly percentage increase of the Kansas City Construction Index published by the "Engineering News Record" magazine for the period since the Contract was signed.

- 6. The undersigned Bidder has given CITY'S Project Manager written notice of all conflicts, errors or discrepancies that it has discovered in the Contract Documents and the written resolution thereof by the Project Manager or by the DESIGN PROFESSIONAL is acceptable to Bidder.
- 7. The undersigned Bidder agrees that this Bid shall remain subject to selection by CITY, and may not be withdrawn for ninety (90) days after the day Bids are opened.
- 8. The undersigned Bidder certifies that this Bid contains no modifications, deviations, riders or qualifications.
- 9. Form (s) 00412 Unit Prices contain prices included in the Base Bid, and are incorporated into this Bid. Form(s) must be completed and returned with this Bid.
- 10. The undersigned Bidder acknowledges receipt of the following addenda listed by number and date appearing on each addendum:

Addendum Number		Dated	Addendum Number		Dated
(	) (	)	(	) (	()
(	) (	)	(	) (	)
(	) (	)	(	) (	)
(	_) (	)	(	) (	<u> </u>
(	_) (	)	(	) (	()
(	_) (	)	(	) (	()
(	) (	)	(	) (	· )

- 11. By submitting its bid, Bidder is agreeing to meet or exceed the minimum employment goals of 10% minority and 2% women during the term of its contract with the City, or request a waiver of the goals. If a waiver is requested, Bidder must establish good faith efforts towards meeting the goals as set forth in the HRD Instructions for Construction Contracts and the City's Construction Employment Program Ordinance (commonly known as the "Workforce Ordinance") (City Code Section 3-515). Within forty-eight (48) hours after bid opening, the construction contractor shall submit HRD Employee Identification Report Form-Rev. 102715 which shall include: the name, home address, job title, sex and race/ethnicity of each person the contractor anticipates will be performing construction labor hours creditable towards the minimum workforce goals applicable to the construction contractor individually.
- 12. Should Bidder fail to meet or exceed the minimum employment goals or otherwise establish that Bidder is entitled to a waiver under circumstances in which Bidder has previously failed to meet or exceed the goals on one or more occasions with the twenty-four month period immediately preceding the completion of the Work under this Bid Form/Contract, Bidder may be suspended from participating, either as a contractor or subcontractor, on any future contract with the City for a period ranging from thirty days to six months as further specified in the Contract Documents. This program is distinguished from the M/WBE Program in that it is not based on company ownership but rather is based on workforce hours instead of a budgetary allocation of work.
- 13. By submitting its bid, Bidder warrants that if its bid should exceed \$300,000.00 and Bidder employs fifty (50) or more people, Bidder has an affirmative action program in place and will

Bidder:
---------

maintain the affirmative action program in place for the duration of its contract with the City. Bidder further warrants that it will comply with the affirmative action requirements contained in the General Conditions as incorporated by reference into this Bid Form/Contract.

- 14. Section 15 through Section 18 constitutes the Affidavit of Intended Utilization required to be submitted by Bidders.
- 15. By submitting its bid, Bidder is agreeing to the following: (1) Bidder has made by bid opening a good faith effort to meet the MBE/WBE/DBE goals established for the project; or Bidder will continue to make during the 48 hours after bid opening a good faith effort to meet the MBE/WBE/DBE goals established for the project; and (2) Bidder will timely submit its 00450 HRD 08 Contractor Utilization Plan/Request for Waiver and 00450.01 Letter of Intent to Subcontract for each MBE/WBE listed on the 00450 HRD 08 Construction Contractor Utilization Plan/Request for Waiver;; and (3) Bidder will submit documentation of its good faith efforts to meet the MBE/WBE/DBE goals when requested by the City. Failure to meet these requirements in good faith will result in Bidder forfeiting its bid bond.

PROJECT GOALS:	10	% MBE	8%	WBE	% DBE	
BIDDER PARTICIPATI	ION:	%	MBE		WBE	% DBE
16. To the best of Bidder' whom Bidder, or Bidder, the above project: (Relations Department	der's subcontractor <b>All firms must</b>	rs, present	ly intend	to contract w	ith if awarded th	ne Contract on
Address Telephone N I.R.S. No Area/Scope	VBE Firm  To  of work  amount					
Address Telephone N I.R.S. No Area/Scope	VBE Firm  lo of work amount					
Address Telephone N I.R.S. No Area/Scope	VBE Firm  To  of work  amount					
Address Telephone N I.R.S. No Area/Scope	VBE Firm  fo  of work  amount					
E. Name of M/V	WBE Firm					

Address
Telephone No.
I.R.S. No.
Area/Scope of work
Subcontract amount
Name of M/WBE Firm
Address
Telephone No.
I.R.S. No.
Area/Scope of work
Subcontract amount

Bidder:

(List additional MBE/WBEs, if any, on additional pages and attach to this form)

- 17. By submitting its bid, Bidder is agreeing it will identify and timely submit within 48 Hours after Bid opening those MBE/WBE subcontractors with dollar amounts and scopes of work, which apply to or exceed the MBE/WBE goals for the Project on the **00450 HRD 08 Contractor Utilization Plan/Request for Waiver.**
- 18. Bidder agrees that failure to meet or exceed the MBE/WBE Goals for the above project will require the Director of Human Relations to recommend disapproval of the bid unless the Director of Human Relations finds the Bidder established good faith efforts towards meeting the goals as set forth in the HRD Forms and Instructions for Construction Projects and the City's MBE/WBE Ordinance.

Business Entity Type:	
( ) Missouri Corporation	BIDDER
Foreign Corporation	Legal name & address of Bidder, person
Fictitious Name Registration	firm, partnership, corporation, or
<ul><li>Sole Proprietor</li><li>Limited Liability Company</li></ul>	association submitting Bid:
( ) Partnership	Phone No:
Joint Venture	Cell No: Facsimile No: Bidder's E-Mail:
() Other: (Specify)	Facsimile No:
	Bidder's E-Mail:
	Federal ID. No.
	reby certify that I have authority to execute this document of Bidder, person, firm, partnership, corporation or association
	alf of Bidder, person, firm, partnership, corporation or association mitting Bid.  (Signature)
	alf of Bidder, person, firm, partnership, corporation or association nitting Bid.  (Signature)  (Print Name)
	alf of Bidder, person, firm, partnership, corporation or association mitting Bid.  (Signature)
	alf of Bidder, person, firm, partnership, corporation or association nitting Bid.  (Signature)  (Print Name)
	alf of Bidder, person, firm, partnership, corporation or association mitting Bid.  (Signature)  (Print Name)
NOTARY	alf of Bidder, person, firm, partnership, corporation or association mitting Bid.  (Signature)  (Print Name)
<b>NOTARY</b> Subscribed and sworn to b	alf of Bidder, person, firm, partnership, corporation or association mitting Bid.  (Signature)  (Print Name)

Bidder:

Bidder:	

# ACCEPTANCE OF BID

	m/Contract, hereby accepts Bidder's Bid and this Bid Form/Contract that ocuments shall constitute the Contract between the Parties.
	for completion of the Work in accordance with the Contract Documents Dollars, (\$). The Contract Price includes:
00412 Unit Prices, included in the	e Bid, a copy of which is attached
	By executing this Bid Form/Contract, CITY accepts Bidder's offer for the Contract Price stated above and this Bid Form/Contract that incorporates all other Contract Documents shall constitute the Contract between the parties
	City of Kansas City, Missouri (OWNER or City)
Approved as to form:	
Assistant City Attorney	
which the foregoing expenditure	balance, otherwise unencumbered, to the credit of the appropriation to is to be charged, and a cash balance, otherwise unencumbered, in the from which payment is to be made, each sufficient to meet the obligation
Director of Finance (	Date)

#### **SECTION 02580 - PIPE BURSTING**

# 1. SUMMARY

This section governs all work, materials, and testing for installation of pipe by the trenchless method of bursting existing pipes as shown on the Construction Contract Documents and in conformity with these specifications. The operation shall be conducted with a hydraulic or pneumatic pulling or pushing apparatus and a pipe expander or pipe reaming device. The pipe expander or reaming device shall be pushed or pulled through the existing pipe on grade, widening the existing pipe material for insertion of the new pipe material. Pipe installation shall consist of furnishing all labor, materials and equipment for the complete installation of pipe in accordance with Construction Contract Documents, General Conditions and these specifications.

#### 2. SUBMITTALS

A. The Contractor shall submit certifications, shop drawings or samples on all materials provided under these specifications in accordance with the procedure set forth in the submittals section.

#### 3. MATERIALS

- A. This section governs materials that may be required to complete pipe installation by pipe bursting methods as shown on the Drawings and/or as provided for in the Specific Project Requirements.
- B. All new pipe and fittings for trenchless sewer line replacement shall be solid wall high density polyethylene (HDPE) pipe, meeting the requirements of ASTM F714 Polyethylene (PE) Plastic Pipe (SDR-PR) based on outside diameter, ASTM D-1248, ASTM D-3550. The replacement pipe shall be manufactured from high density high molecular weight polyethylene resin which conforms to ASTM D-1248. The pipe produced from this resin shall have a minimum cell classification of 345434C under ASTM D-3350. The minimum wall thickness of the HDPE shall meet the following:

Trench Depth	Minimum SDR
0 - 15 ft.	17
> 15 ft.	15.5

The pipe and fitting manufacturer shall certify that samples of his production pipe have undergone stress regression testing, evaluation, and validation in accordance with ASTM D-2837 and PPI TR-3. Under these procedures, the minimum hydrostatic design basis shall be certified by the pipe manufacturer to be 1600 psi at 73.4°F and 800 psi at 140°F.

# 4. INSTALLATION

- A. The Contractor shall carry out his operations in strict accordance with all OSHA and manufacturers' safety requirements. Particular attention is drawn to those safety requirements involving entering confined spaces.
- B. Television Inspection: It shall be the responsibility of the Contractor to video (CCTV) inspect the sewer pipe, in accordance with SECTION 02686 TELEVISION

- INSPECTION, immediately before and after pipe bursting to assure that the existing pipe conditions are acceptable for pipe bursting, and to locate and verify all active service line connections.
- C. Sewage Bypass: When required for acceptable completion of pipe bursting, the Contractor shall provide for continuous sewage flow around the section(s) of pipe designated for the installation of replacement pipe. The pump and bypass lines shall be of adequate size and capacity to handle the flow.
- D. Sags In Line: If Pre-installation video (CCTV) inspection reveals a sag in the existing sewer, the Owner will require the Contractor to eliminate the sag and install the new pipe at a uniform grade. If Post-installation video (CCTV) inspection reveals a sag in the new line, the Contractor shall remove or repair the sag at no additional cost to the Owner. The Contractor shall inform the Owner of any sags discovered in the existing sewer line or the new sewer line.
- E. Service Laterals and Connections: Existing service connections shall be located and exposed before initiating sewer main replacement operations. All service laterals attached to the existing sewer shall be completely disconnected and isolated from the existing sewer before the pipe bursting operations. Service laterals shall not be reconnected to the new sewer line until the new line is installed. Any services remaining off line for more than 12 hours, or any connections deemed necessary by the Owner to protect the customer, shall be bypass pumped until such time that they can be reconnected. It shall be the Contractor's responsibility to notify property owners 48 hours to 72 hours in advance of construction operations by written contact. The written notification shall contain a general description of the work and the approximate time service connections will be off-line. Reconnection of service laterals to the installed HDPE pipe shall be accomplished using one of two approved methods.
  - a. Saddles: Heat fusion saddles shall be made of polyethylene pipe that meets the minimum specified physical properties and is suitable for fusion welding. Fusion saddles such as Branch Saddle as manufactured by Driscopipe, Miller, DuPont, or approved equal.
  - b. Watertight compression-fit service connection: The connection shall be specifically designed for connection to the HDPE sewer main being installed, and shall be Inserta Tee as manufactured by Fowler Manufacturing Co., Hillsboro, Oregon, or approved equal.
  - Connections to existing service laterals shall be made using flexible couplings. All flexible couplings shall conform to ASTM C-425 and shall be as manufactured by Fernco Joint Sealer Co., DFW Plastics, Inc., or approved equal.
- F. Pipe Joining: The polyethylene pipe shall be assembled and joined at the site using the butt-fusion method to provide a leak proof joint. Threaded or solvent-cement joints and connections are not permitted. All equipment and procedures used shall be used in strict compliance with the manufacturer's recommendations. Fusing shall be accomplished by personnel certified as fusion technicians by a manufacturer of polyethylene pipe and/or fusing equipment.

The butt-fused joint shall be true alignment and shall have uniform roll-back beads resulting from the use of proper temperature and pressure. The joint shall be allowed

adequate cooling time before removal of pressure. The fused joint shall be watertight and shall tensile strength equal to that of the pipe. All joints shall be subject to acceptance by the Owner and/or his representative prior to insertion. All defective joints shall be cut out and replaced at no additional cost to the Owner. Any section of the pipe with a gash, blister, abrasion, nick, scar, or other deleterious fault greater in depth than ten percent (10%) of the wall thickness, shall not be used and must be removed from the site. However, a defective area of the pipe may be cut out and joint fused in accordance with the procedures stated above. In addition, any section of the pipe having other defects such as concentrated ridges, discoloration, excessive spot roughness, pitting, variable wall thickness or any other defect of manufacturing or handling as determined by the Owner and/or his representative shall be discarded and not used. Where excavations for the insertion of the replacement pipe are made between two manholes, the ends of the pipe will be cut smooth and square to the axis of the pipe so that it can be joined in a workman like manner such that the gap between pipe ends does not exceed one-half (1/2)inch. A Fernco coupling or a full circle repair clamp with a minimum width of 12 inches (Smith-Blair or approved equal) shall be used. The butt-fusion method of pipe joining may be used as well.

- G. Pipe Relaxation and Cooling: The installed pipe shall be allowed the manufacturer's recommended amount of time, but not less than four (4) hours, for cooling and relaxation due to tensile stressing prior to any reconnection of any service lines, sealing of the annulus or backfilling of the insertion pit. Four (4) inches to eight (8) inches of excess length of new pipe shall be allowed to protrude into the manhole.
- H. Sealing: The replacement pipe shall be installed with a tight fitting seal with the existing or new manhole. A Fernco CMA Water Stop Gasket or approved equal shall be placed circumferentially on the replacement pipe and encased with a cementious non-shrink grout to prevent infiltration at the manhole.
- I. Installation Procedure: The Contractor shall submit, in detail, the procedure and the steps to be followed for the installation of the pipe bursting system selected, even if the process is named in the specification. All such instructions and procedures submitted shall be carefully followed during installation. Any proposed changes in installation procedures shall require submittal of revised procedures and acceptance by the Owner.

End of Section.

## **SECTION 02676 - SEWER LINE CLEANING**

#### PART 1 - GENERAL

#### 1.01 SUMMARY

This section covers sewer line cleaning. All sewer pipe and manholes along the section of sewer line indicated on the Construction Contract Documents shall be cleaned as described herein. The Contractor shall provide all materials, labor, and equipment necessary to complete all sewer pipe cleaning and to remove all accumulated grease, sand, grit, solids, and debris from the sewer in accordance with the specifications and to the complete satisfaction of the Owner. Contractor shall locate and make all existing manhole and diversion structure access points open and accessible for the work. Cleaning shall be described as the removal of materials and debris from the sewer line, manholes, and diversion structures, and restoration of the sewer line to a minimum of 95 percent of the original carrying capacity. This does not include the removal of hard deposits such as minerals and cast iron scale.

## 1.02 RELATED SECTIONS

SECTION 02686 - TELEVISION INSPECTION

SECTION 03362 - MANHOLE CEMENTITIOUS LINER

SECTION 06010 - CURED-IN-PLACE-PIPE (CIPP) LINER

SECTION 06012 - TRENCHLESS REHABILITATION OF SEWER LATERAL

AND MAIN LINE TO SEWER LATERAL CONNECTIONS

SECTION 06013 – PIPE END SEAL LINER

SECTION 06014 – CURED-IN-PLACE-PIPE (CIPP) SECTIONAL POINT REPAIRS FOR SANITARY SEWERS

## 1.03 SUBMITTALS

- A. Complete details and specifications covering cleaning procedures, modifications, and equipment shall be submitted in accordance with the procedure set forth in the submittals section.
  - 1. Shop Drawing
  - 2. Product Data
  - 3. Test Reports
  - 4. Certificates

#### PART 2 - PRODUCTS

# PART 2 -

## 2.01 <u>EQUIPMENT</u>

A. The equipment selected for cleaning shall be capable of removing all dirt, grease, rock, brick, wood, sand, mud, and other deleterious materials and obstructions from the sewer line. Cleaning shall be performed using

- hydraulically-propelled, high-velocity and/or mechanically-powered sewer cleaning equipment and vacuum removal equipment.
- B. Contractor shall employ only experienced personnel who are familiar with, and regularly engaged in, the type of work required; shall provide adequate supervision by a qualified supervisor at all times when cleaning is in progress; and shall have access to equipment or proper size and capacity to perform the work as specified herein.

# 2.02 HYDRAULICALLY-POWERED EQUIPMENT

A. The equipment used shall be of a movable dam type and be constructed in such a way that a portion of the dam may be collapsed at any time during the cleaning operation to protect against flooding of the sewer or bypassing to waterways. The movable dam shall be equal in diameter to the pipe being cleaned and shall provide a flexible scraper around the outer periphery to ensure removal of grease. If sewer cleaning balls or other equipment which cannot be collapsed are used, special precautions shall be taken that are acceptable to the Owner, to prevent flooding or bypassing of sewers and public property.

## 2.03 HIGH-VELOCITY EQUIPMENT

- A. All high-velocity sewer cleaning equipment shall be constructed for ease and safety of operation. The equipment shall have a minimum of 700 feet of one inch minimum diameter hose with working pressure ratings to match the rating of the water pressure. The equipment shall have a selection of two or more high-velocity nozzles. The nozzles shall be capable of producing a scouring action from 10 degrees to 45 degrees in all sizes of sewer lines included in this Contract using a minimum volume of 60 gallons of water per minute, at a minimum working pressure of 2,000 pounds per square inch.
- B. Equipment shall also include a high-velocity gun for washing and scouring the manholes and diversion structure walls, channels, shelves, floors, and manhole covers and frames from grade level. The gun shall be capable of producing flows from a fine spray to a solid stream. The equipment shall carry its own water tank, auxiliary engines, pumps, and hydraulically-driven hose reel. Filler piping on the tank shall have an air gap to prevent backflow and contamination of the water supply system.
- C. Multiple passes (one to three passes) with the water jet shall be made, as required, to flush the debris to the manhole in order to remove the debris. Sewers will be cleaned by introducing the water jet into the sewer line facing against the sewer flow and retrieving the water jet under pressure with the sewer flow. The nozzle shall not be stopped in the sewer line when under working pressure, but shall continue to move through the line at all times.

# 2.04 <u>MECHANICALLY-POWERED EQUIPMENT</u>

A. Bucket machines shall be in pairs with sufficient power to perform the work in an efficient manner. Machines shall be belt operated or have an overload device. Machines with direct drive that could cause damage to the pipe will not be allowed. A power rodding machine shall be either a sectional or

continuous rod type. To ensure safe operation, the machine shall be fully enclosed and have an automatic safety clutch or relief valve.

## PART 3 - EXECUTION

- A. It is the responsibility of the Contractor to properly apply for, secure, and provide for all water needed to perform the work described.
- B. Precautions shall be taken to protect the sanitary sewer structures from damage that may result from improper use of the cleaning equipment.
- C. Contractor is responsible for traffic control, as needed; in addition to Contractor's truck warning lights and traffic cones, as needed or required. Traffic control is subject to review and approval by the Owner.
- D. If successful cleaning cannot be performed without risk of damage to the pipe, or if the equipment fails to traverse the entire line segment, cleaning efforts shall be temporarily suspended, and the Owner shall be notified. The line segment shall then be evaluated in order to determine if the segment can be adequately cleaned. Any unusual conditions found during the cleaning operations shall be reported to the Owner as soon as possible.

## 2.05 MANHOLE MODIFICATIONS

- A. Any modifications to manholes to facilitate cleaning shall be the Contractor's responsibility and shall be subject to approval by Owner.
- B. Contractor shall salvage and reuse all manhole covers and rings that are removed during sewer line and manhole rehabilitation, unless otherwise directed by Owner.

#### 2.06 ROOT REMOVAL

- A. All roots shall be removed. Special attention shall be given during the cleaning operation to assure complete removal of roots from the joints. Procedures may include the use of mechanical equipment such as rodding machines, bucket machines and winches using root cutters and porcupines, and equipment such as high-velocity jet cleaners. Chemical root treatment may be used at the option of the Contractor.
- B. When chemicals are used to aid in the removal of roots, the chemical shall be EPA registered and labeled for use in sewer lines and acceptable to all applicable State and City agencies. All material and mixing/application procedures for chemical root treatment shall be consistent with the latest standards, requirements, and recommendations of the manufacturer of the chemical root treatment material used.

# 2.07 DEBRIS REMOVAL

A. All sludge, dirt, sand, grit, rocks, bricks, wood, mud, grease, and any other solid or semi-solid material resulting from the cleaning operation shall be removed using vacuum removal equipment or other methods to assure debris does not cause downstream obstruction. Vacuum equipment shall be suitable for removal of all debris at each manhole location for each line being cleaned.

- Vacuum system performance will be at least 4,000 CFM and 16" Hg vacuum pressure to ensure all debris can be efficiently removed from the sewer.
- B. A device designed to minimize debris from escaping down the sewer line, the design and use of which is subject to approval by Owner, shall be used in all sewer line cleaning operations. When hydraulic cleaning equipment is used, a suitable sand trap, weir, basket, or dam shall be constructed in the downstream manhole in such a manner that the solids will be trapped while using a rake or sewer shovel to help collect solids.
- C. Material or debris removed from the sewer shall be immediately placed in watertight containers. Containers may include valved drains to remove excess water from containers.
- D. Drainage, including rainfall, shall be contained and returned to the sewer by means acceptable to the Owner.

# 2.08 DEBRIS DISPOSAL

- A. All debris removed from the sewer shall be legally disposed of by and at the expense of the Contractor. The disposal facility shall be a permitted landfill. The debris shall be dewatered and suitable for immediate disposal prior to weighing at the landfill. Contractor shall provide the Owner with scale tickets to verify quantities of debris disposed of in an approved landfill.
- B. Transportation of debris or other material by the Contractor shall be done in vehicles or equipment which contain the debris or other material in such a manner to minimize objectionable odor and avoid the possibility of dripping, spilling, scattering, leaking, or blowing. Should mishaps occur for any reason, the Contractor shall be responsible for cleaning up any debris or other material to the satisfaction of the Owner or other authorities having jurisdiction. All vehicles transporting debris or other material shall not exceed the maximum allowable load limits of any road being used.

#### 2.09 CLEANING PRECAUTIONS

- A. During sewer cleaning operations, satisfactory precautions shall be taken in the use of cleaning equipment. When hydraulically propelled cleaning tools, which depend on water pressure to provide their cleaning force, or tools which retard flow in the sewer line are used, precautions shall be taken to ensure that the water pressure created does not damage or cause flooding to public or private property being served by the sewer being cleaned or does not cause bypassing of flow to nearby waterways.
- B. The flow of wastewater in the sewers shall be utilized to provide necessary pressures of hydraulic cleaning devices whenever possible. When additional water is required from other sources to avoid delay in normal work procedures, the water shall be conserved and not used unnecessarily. No fire hydrant shall be obstructed in case of fire in the area served by the hydrant.
- C. The Contractor shall be responsible for all damage to public and private property as a result of all cleaning operations. The cost of restoring any damaged area to conditions prior to cleaning shall be borne by the Contractor at no additional cost to the Owner.

#### 2.10 PUMPING AND BYPASSING

- A. When pumping and bypassing is required, Contractor shall supply the pumps, piping, and other equipment necessary to divert the flow of wastewater around the sewer section being cleaned and back into the interceptor sewer. All existing wastewater flows, plus waters added to the flow due to cleaning, shall be contained within the existing sewer system. The bypass system shall have the necessary capacity to handle all the flow.
- B. The Contractor shall be responsible for furnishing the labor and supervision necessary to set up and operate the pumping and bypass system. For pumping and bypassing operations, a plan must be submitted in accordance with the procedures set forth in the submittals section.
- C. In performing the work under this Contract, Contractor shall be thoroughly familiar with federal, state, and local statutes, ordinances, and directives with respect to excessive noise and pollution of air and water due to construction operations. If pumping and bypassing is required, engines shall be equipped in a manner to keep noise to a minimum.

#### 2.11 ACCEPTANCE OF WORK

- A. Contractor shall televise the sewers, in accordance with the television inspection section, upon the completion of cleaning. Acceptance of sewer line cleaning shall be based upon the review of the inspection videos by the Owner or Owner's Representative.
- B. If cleaning inspections show the cleaning to be unsatisfactory, the Contractor shall be required to reclean and reinspect the sewer line, at no additional cost to the Owner, until cleaning is shown to be satisfactory.

End of Section.

#### SECTION 02686 – TELEVISION INSPECTION

#### PART 1 - GENERAL

#### 1.01 SUMMARY

- A. The work covered by this section shall consist of furnishing all labor, equipment, and supplies required to perform internal closed-circuit television (CCTV) inspections of gravity storm or sanitary sewer lines as described herein.
- B. CCTV inspection is used to determine the physical condition of a sewer system by viewing and evaluating the inside of the sewer piping. Physical condition assessments of piping are used to:
  - 1. Identify defects that may result in eventual pipe failure or are allowing inflow and infiltration (I/I) to enter the sewer
  - 2. Identify failures of the sewer pipe
  - 3. Identify obstructions
  - 4. Locate and classify connections to the sewer
  - 5. Acceptance inspection

#### 1.02 SPECIFICATION MODIFICATIONS

A. It is understood that throughout this section these Specifications may be modified by appropriate items in Section 01015 – Specific Project Requirements, or as otherwise indicated on the Contract Drawings.

#### 1.03 RELATED SECTIONS

- A. Section 00700 General Conditions
- B. Section 01015 Specific Project Requirements
- C. Section 01020 Record Documents
- D. Section 01300 Submittals
- E. Section 01566 Cleanup Operations
- F. Section 01700 Traffic Control
- G. Section 02580 Pipe Bursting for Gravity Sewers
- H. Section 02676 Sewer Line Cleaning
- I. Section 06010 Cured-in-Place Pipe (CIPP)

#### 1.04 CODES AND STANDARDS

- A. The publications listed below form a part of this specification to the extent referenced. The publications are referred to within the text by the basic designation only.
- B. National Association of Sewer Service Companies (NASSCO)
  - 1. CCTV inspection, coding, and grading procedures based upon the most current NASSCO Pipeline Assessment and Certification Program (PACP) Version 7.0, observation classifications.

#### 1.05 DEFINITIONS

A. Safety Representative: as defined by Section 00700 – General Conditions, Article 6 – Contractor's Responsibilities.

- B. Preconstruction Television Inspection: the requirements for Preconstruction Television Inspections are defined in other Sections of the Contract Documents. Sections that include specific requirements include, but are not limited to, the following:
  - 1. Section 02580 Pipe Bursting
  - 2. Section 06010 Cured-in-Place Pipe (CIPP)
- C. Post-Construction Television Inspection: All post construction CCTV inspection and/or post installation CIPP inspections will follow all requirements listed in this section, in addition to any other requirements listed in the contract documents or plans. Sections that include specific requirements include, but are not limited to, the following:
  - 1. Section 02580 Pipe Bursting
  - 2. Section 06010 Cured-in-Place Pipe (CIPP)

#### 1.06 INFORMATION PROVIDED BY CITY

- A. Work order numbers if assigned by the City
- B. "Comp Key" numbers if assigned by the City
- C. Manhole numbers to be used when unrecorded or unnamed manholes are encountered.

#### 1.07 SUBMITTALS

- A. Submit as specified in Section 01300 Submittals
- B. Shop Drawings
  - 1. Not applicable.
- C. Product Data
  - 1. Complete details and specifications covering all television inspection equipment. Information shall include, but is not limited to, that required to verify conformance with the following:
    - (a) Part 2.01 TELEVISION INSPECTION EQUIPMENT FOR MAINLINE SEWERS
    - (b) Part 2.02 TELEVISION INSPECTION EQUIPMENT FOR LATERALS
    - (c) That the equipment is suitable and can provide video recordings in the resolution and format specified in Part 2.03 VIDEO RECORDINGS.
    - (d) That the equipment is suitable and can provide still photographs in the resolution and format specified in Part 2.04 PHOTOGRAPHS.
  - 2. Inspection procedures.
    - (a) Provide example NASSCO PACP Header Form to be used.
    - (b) Provide example NASSCO PACP Inspection Form to be used.
- D. Samples
  - 1. Not applicable
- E. Other Submittals
  - 1. CCTV Operators PACP certifications.
  - 2. Requests for Working Hours Adjustment (as required).
  - 3. Preconstruction and Postconstruction CCTV inspection videos and cable footage meter calibration reports shall be submitted weekly.
  - 4. Preconstruction and Postconstruction inspections shall be submitted monthly, as a condition to payment, and include at a minimum the following:
    - (a) Could Not Access (CNA) List: Submit a list of manholes that could not be accessed and why they couldn't be accesses.

- (b) Clearing Request Map: Submit with the CNA List a map showing the requested areas for clearing (as applicable).
- (c) Could Not Locate (CNL) List: Submit a list of manholes that could not be located.
- (d) Map Change Forms
- (e) Videos
- (f) PACP Pipe Run Reports: Reports shall be submitted as individual PDF files for each pipe segment.
- (g) PACP Microsoft Access Database (Postconstruction Only)
- 5. Postconstruction inspection and documentation shall be submitted as one final consolidated package at the end of the project, as a condition to final completion, and include at a minimum the following:
  - (a) Videos
  - (b) Photographs
  - (c) PACP Microsoft Access Database
  - (d) PACP Pipe Run Reports: Reports shall be submitted as individual PDF files for each pipe segment.
  - (e) A log of all manholes located in the field but not included on City maps
  - (f) A log of all manholes included on City maps but not located in the field
  - (h) A log of pipes that were inspected before cleaning.

#### 1.08 QUALITY ASSURANCE

- A. All CCTV inspections shall be conducted by a NASSCO certified PACP operator (Operator).
- B. Contractor shall submit a copy of each CCTV Operator's PACP certification with Name, Certification Number, and Expiration Date clearly visible.. The NASSCO PACP certification shall be current upon Notice to Proceed. If the operator's certification expires during the Work, documentation of recertification shall be provided to the City prior to the expiration.
- C. All videos, photographs, and audio recordings are subject to acceptance by the City. Equipment that does not produce a picture or audio quality acceptable to the City shall be replaced. For deliverables that are not accepted by the City, the inspection shall be re-conducted at no additional cost to the City.
- D. The data and information provided by the Contractor shall be delivered in strict accordance with the naming conventions for assets described herein. Information included as part of the final deliverables that cannot be associated with the Comp Keys provided, or does not meet the naming conventions specified, will not be accepted.
- E. Data cleanliness, handling, labeling, naming conventions, PACP coding standards, organization, and security are of the utmost importance to the City. Any CCTV videos, reports, or database not in compliance with Section 02686 TELEVISION INSPECTION specification will not be accepted.

# 1.09 PRODUCT DELIVERY, STORAGE AND HANDLING

A. Product Delivery for weekly deliverables shall be electronically uploaded to a City-designated site. Weekly submittals shall not represent interim acceptance by the City, with any quality control or quality assurance concerns, corrections, or required modifications, to be included in any and all final deliverables.

- B. Product Delivery for final consolidated package shall be delivered on an external, portable hard drive that will become the property of the City. Each external hard drive or digital file in the data set shall be given a unique name/label. The Contractor shall include an electronic photograph index that identifies the photographs by file name located on each external hard drive or digital file folder. The hard drive shall include a README text file that includes the following information:
  - 1. Name of Project
  - 2. City Project Number
  - 3. City Contract Number
  - 4. Date of Submittal
  - 5. Contractor Name
  - 6. Contractor Address
  - 7. Name of Contractor's Representative
  - 8. Phone Number of Contractor's Representative
  - 9. Email of Contractor's Representative
- C. Storage of all source media will be the sole responsibility of the Contractor and must be stored and properly maintained for a period of thirty-six (36) months after Contractor's Substantial Completion date, available to the City or its designated representatives within ten (10) business days of writing.
- D. All handling will be in digital format, as currently requested by the City.

#### 1.10 SAFETY PLAN

- A. The Contractor's responsibilities for safety are defined by Section 00700 General Conditions, Article 6 Contractor's Responsibilities.
- B. Entrance into any manhole is considered a Permit Required Confined Space.
- C. In addition to the safety requirements of Section 00700, the Contractor shall develop and implement a project-specific, comprehensive safety plan to address safety concerns related to the Work.
- D. The Safety Plan shall be submitted to the City prior to commencement of CCTV inspections.
- E. At a minimum, the safety plan shall conform to the following guidelines:
  - 1. The work area shall be properly barricaded to direct pedestrian and vehicular traffic away from the work site following local and state traffic control requirements and the latest edition of the Manual of Uniform Traffic Control Devices (MUTCD) and Section 01700 Traffic Control.
  - 2. The plan should describe personal protective equipment (i.e. hard hats, reflective safety vests and other required personal protective equipment) to be worn.
  - 3. The plan should describe all personal protective equipment to be worn while handling hazardous material (sewage).
  - 4. The plan should describe all confined space entry protocols.
  - 5. Work should be scheduled to avoid rush hour traffic when possible
- F. The Safety Plan shall include the name and contact information of the Contractor's Safety Representative with a description of their job duties and level of responsibility with respect to the Work described in this section.

#### 1.11 SCHEDULING THE WORK

A. Generally, the Work is to be conducted during times allowed by Section 00700, Article 6, Contractor's Responsibilities and Section 01000 – General Project Requirements, paragraph TEMPORARY ENVIRONMENTAL PROTECTION which establishes hours of operations.

B. See additional instruction for scheduling the Work in Section 01015 – Specific Project Conditions for Locations Work.

#### PART 2 - PRODUCTS

# 2.01 TELEVISION INSPECTION EQUIPMENT FOR MAIN LINE SEWERS

- A. All television inspection equipment shall be specifically designed and manufactured for the inspection purposes intended under this Contract.
- B. Video cameras/recorders not specifically intended for use for internal television inspection of sewer lines will not be allowed.
- C. The Contractor shall conduct CCTV inspections using a self-propelled tractor unit. The tractor unit shall have the following minimum features and capabilities:
  - 1. The camera shall be designed specifically for sewer pipe inspections and the appropriate diameter.
  - 2. The camera shall be capable of operating in 100% humidity.
  - 3. The camera shall have a minimum of 650 lines of resolution.
  - 4. The camera shall have either automatic or remote: focus and iris control.
  - 5. The camera shall have pan and tilt capabilities to facilitate defect viewing and evaluation.
  - 6. The unit shall be equipped with a lamp capable of lighting the entire periphery of the pipe. The illumination shall allow an even distribution of the light around the sewer perimeter without the loss of contrast or flare out of picture shadowing.
  - 7. Cable Footage Meter
    - (a) The unit shall be equipped with a cable footage meter so that the location of defects and service laterals relative to the starting manhole location can be reported.
    - (b) The cable footage meter shall be able to reach a minimum of 1,000 feet.
    - (c) The cable footage meter shall be accurate to 0.5 feet per 100 feet (0.5%).
    - (d) The cable footage meter shall be calibrated in accordance with paragraph CABLE FOOTAGE METER CALIBRATION.
  - 8. Camera must have capability to position camera head in the middle of the pipe (example: camera head will be 4-inches from pipe invert in an 8-inch pipe) by adjusting elevator or by varied wheel sizes.
  - 9. In no case shall cameras be equipped with carbide-tipped wheels that increase traction and potentially harm post-rehabilitation lining or pipe wall interiors. Any damage caused to post-rehabilitation repairs, relining, or rehabilitation will be the sole responsibility of the Contractor to correct or repair to the City's satisfaction.

# 2.02 TELEVISION INSPECTION EQUIPMENT FOR LATERALS

- A. If sewer service laterals are to be inspected, the Contractor may use one of the following:
  - 1. Inspections from the sewer main: a self-propelled tractor unit that incorporates a lateral launch camera tool.
  - 2. Inspections from a cleanout: a push camera system provided especially for lateral inspections.
- B. The lateral equipment shall have the following minimum features and capabilities:
  - 1. The camera shall be designed specifically for sewer pipe inspections and the appropriate diameter.
  - 2. The camera shall be capable of operating in 100% humidity.

- 3. The camera shall have a minimum of 650 lines of resolution.
- 4. The unit shall be equipped with a lamp capable of lighting the entire periphery of the pipe. The illumination shall allow an even distribution of the light around the sewer perimeter without the loss of contrast or flare out of picture shadowing.
- C. In the event of a full-length lateral rehabilitation, e.g. from sewer main connection-to-house, a full-length lateral inspection shall be conducted, in its entirety.

#### 2.03 VIDEO RECORDINGS

- A. Each pipe segment will have an individual, manhole-to-manhole, inspection. Each video television inspection shall be submitted in digital format with associated video, images, report, and all inspection data included in a Microsoft Access Database.
- B. All video recordings shall be recorded and provided in digital MPEG-4 Part 14 (MP4) format.
- C. All video recordings shall be in color.
- D. File Naming Convention Mainline Sewers
  - 1. Each line segment video shall be named using the upstream manhole identifier, underscore, downstream manhole identifier, underscore, date stamp, underscore and inspection direction (no exceptions). Use "U" for upstream and "D" for downstream inspection direction.
  - 2. For example, the video for the line segment from manhole S023-314 to manhole S023-317 inspected upstream to downstream would be labeled as follows: S023-314\_S023-317\_YYYYMMDD\_D. Any deviation from the File Naming Convention for Mainlines will not be accepted.
- E. File Naming Convention Service Laterals
  - 1. Each service lateral video shall be named using the upstream manhole identifier, underscore, downstream manhole identifier, underscore, date stamp, underscore, inspection direction, underscore, Tap Feature Code, underscore, and lateral location in feet from start of inspection. Use "U" for upstream and "D" for downstream inspection direction.
  - 2. For example, the video for a rehabilitated sewer service 50 feet downstream from manhole S023-314 on line segment S023-314\_S023-317 would be labeled as follows: S023-314\_S023-317\_YYYYMMDD\_D\_TRA\_50. Any deviation from the File Naming Convention for Laterals will not be accepted.
- F. Videos shall not be filtered, clipped, edited, modified, enhanced, or otherwise changed, except for overlay corrections. In no event shall videos have missing frames or sections of video.

#### 2.04 PHOTOGRAPHS

- A. All photographs shall be recorded and provided in a digital format.
- B. Photographs shall be provided in JPEG file format.
- C. All photographs shall be in color.
- D. File Naming Convention
  - 1. Digital photograph files shall be named using the associated video file name, associated defect code, and linear footage assigned to the defect for each line segment survey (**no exceptions**).
  - 2. For example, if a picture is taken March 25, 2019, at a Hole Soil Visible defect, 75 linear feet upstream against the direction of flow (reverse set up), on a line segment located south of the Missouri River on atlas map 24 between manholes 500 (upstream manhole) and 498 (downstream manhole), then the digital photograph file name would be as follows:

## S024-500 S024-498 20190325 U HSV 75

#### 2.05 SOFTWARE

- A. The CCTV data shall be delivered utilizing NASSCO PACP certified software.
- B. Acceptable software includes the following:
  - 1. WinCan V8
  - 2. Granite XP
  - 3. IT Pipes
  - 4. City approved equal
- C. The Data Viewer shall be provided in the most current version at the start of the inspection.

#### PART 3 - EXECUTION

# 3.01 OBSERVATION OF WORK

A. City reserves the right to be present and continuously observe the work and information being displayed at the recording site.

#### 3.02 TRAFFIC CONTROL

- A. Traffic control and signage for television inspection operation shall be the responsibility of the Contractor and shall be acceptable to the City.
- B. Traffic Control shall be conducted in accordance with Section 01700 Traffic Control.

#### 3.03 LOCATING MANHOLES

- A. The Contractor will be responsible for conducting a reasonable search to locate missing manholes. The minimum effort to locate missing manholes should include:
  - 1. Conducting a field search
  - 2. A comparison of verified field conditions against available City information
  - 3. Utilization of specialty equipment such as metal detectors
- B. If after conducting a reasonable search, a manhole cannot be found in the area specified by the sewer maps, then the Contractor should seek City assistance.

#### 3.04 UNRECORDED/UNNAMED MANHOLES

- A. Manholes located in the field, which are not shown on the Drawings or sewer atlas maps, shall be documented for submittal.
- B. If an unrecorded/unnamed manhole is encountered, television inspection may proceed, but the Contractor shall notify City and request a City assigned manhole number and comp key. Manhole numbers and Comp Keys be obtained from the City and the final deliverable data shall be modified to reflect the assigned manhole number and comp key on any segment connected to an unrecorded/unnamed manhole.
- C. Contractor shall submit weekly to the City: a Map Change Form with Unrecorded/Unnamed Manholes showing the revised system connectivity, photographs of the location, and a brief description of the location of each Unrecorded/Unnamed Manhole.

#### 3.05 SEWER FLOW DIVERSION AND CONTROL

- A. During CCTV inspection, the pipe should be free of obstructions that impede visibility. The depth of flow at the upstream manhole of the sewer line section being inspected shall not exceed 15 percent of the pipe diameter. As necessary, Contractor shall divert flow to allow for the CCTV inspection to capture as much of the invert of the pipe as possible.
- B. A sewer line plug may be installed upstream of the section being inspected. Sewer plugs are always installed in the upstream (incoming) pipe of a manhole. It is desirable that the plug be equipped with an air hose to permit deflation from above ground. A strong rope should be attached to enable the plug to be quickly pulled out of the manhole. Care must be taken to prevent a plug from being pushed into the outgoing pipe when the backed-up sewage is released.
- C. When pumping and diverting flow is required, pumps, conduits, and other equipment shall be used to divert the flow of sewage around the manhole section in which work is to be performed. The diversion system should have sufficient capacity to handle the existing flow plus additional flow that may occur. Bypass pumping plan to be submitted to the City for approval.
- D. When the flow in a sewer line is reduced, plugged, or diverted, precautions must be taken to ensure that the operations do not cause flooding or damage to public or private property. Contractor should closely monitor sewer surcharging upstream of the manhole section being inspected and be alert for situations such as residential flooding that would be likely to occur. Contractor is responsible for all backups, spills, or damage that may occur from plugging or diversion efforts.

#### 3.06 CABLE FOOTAGE METER CALIBRATION

- A. Calibration of the cable footage meter shall be done by checking the cable counter against a pre-measured length of 50 to 300 feet. At least one out of every five calibrations shall be in excess of 200 feet.
- B. At a minimum, calibration of the cable footage meter shall be conducted each day before the first use of the equipment, or as directed by the City.
- C. If a cable footage meters fails a calibration test, then all inspections completed since the last successful calibration shall be re-inspected at no additional cost to the City.
- D. The results of all calibration testing shall be submitted in accordance with paragraph SUBMITTALS.
- E. In no case shall footage readings start at anything more than 0.00.

#### 3.07 PIPE PREPARATION

- A. As needed or as indicated in the Contract Documents, the Contractor shall clean the sewer lines in accordance with Section 02676 Sewer Line Cleaning prior to CCTV work.
- B. All fog condensation shall be evacuated from the pipeline and the pipeline kept clear of any fog condensation during the inspection process.

#### 3.08 INSPECTION METHODS

A. Camera image shall be down the center axis of pipe when camera is in motion. Provide 360-degree sweep of pipe interior at points of interest to more fully document condition of existing sewer. Points of interest may include, but are not necessarily limited to, the following: defects, obstructions, encrustations, mineral deposits, debris, sediment, lateral connections, and any location determined not to be clean.

- B. The direction of the camera should be noted.
- C. The display shall always begin with the numbering from upstream manhole to downstream manhole. If a reverse setup is attempted, the same numbering system will be used, but the direction of camera will be switched.
- D. The television camera shall be a self-propelled unit.
- E. The rate of camera travel shall be slow enough to allow a thorough inspection of each pipe joint, tee connection, structural deterioration, defect, I/I source, deposits in the sewer line, and to record observations.
- F. The camera travel speed shall not exceed a rate of 30 feet per minute.
- G. Lighting during the inspection should adequately, but not excessively, illuminate the immediate area.

## 3.09 RECORDING OF FEATURES AND DEFECTS

- A. The CCTV Inspection shall capture the following minimum information:
  - 1. Starting point in the launch manhole panning up to see the general condition of the manhole and other incoming/outgoing pipes.
  - 2. Ending point at the downstream manhole (or upstream manhole for reverse setups) panning up to see the general condition of the manhole and other incoming/outgoing pipes.
  - 3. Defects and Points of Interest: The camera shall be stopped at each defect or other feature. The camera lens shall be rotated, panned and/or tilted to clearly show each defect or feature. The Contractor shall capture defects with still photographs.
  - 4. Service Connections: The camera shall be stopped at each service connection. The camera lens shall be rotated, panned and/or tilted to clearly show each connection. The Contractor shall capture service connections with still photographs.

# 3.10 INSPECTION AND DOCUMENTATION

- A. PACP Pipe Run Report
  - 1. A separate inspection form, otherwise known as a pipe run report, shall be produced for inspections of each complete sewer length between manholes.
  - 2. The Pipe Run Report shall be completed in accordance with NASSCO PACP requirements.
  - 3. General information should be documented on CCTV inspection field forms prior to beginning inspection activity for each pipe run section, including:
    - (a) Project name
    - (b) Operator's name
    - (c) Operator's NASSCO PACP certificate number
    - (d) Inspection date/time (i.e. date that the camera initiated or completed its inspection)
    - (e) Pipe diameter
    - (f) Pipe material
    - (g) Direction of inspection (upstream/downstream)
    - (h) Upstream and downstream manhole numbers
    - (i) Street location
    - (i) Inspection footage
    - (k) An alphanumeric tape/media number
    - (1) The level of cleaning before, or after, the investigation
    - (m) It should be noted if the pipe was cleaned before, or after, CCTV work.

- 4. The information documented on CCTV inspection field forms for each pipe run section should include, at a minimum, the following:
  - (a) A description of each service connection, type of each service connection, and defect observed
  - (b) The location of each service connection and defect reported as the distance from the start of the inspection
  - (c) The location of each service connection and defect reported with respect to the pipe axis
  - (d) A reference to each photograph taken. Each photograph reference should include:
    - (i) The location of the photograph from the start of the inspection
    - (ii) A description of the defect or connection
    - (iii) A reference to the electronic photograph file name
- 5. The field form format shall be that produced by City approved software with PACP coding.

#### B. Video

- 1. Electronic video shall be made for each line segment inspection.
- 2. All video recordings shall become the property of the City upon inspection completion and acceptance. The video cost shall be included in the unit price. Each video shall be prefaced with the following minimum information:
  - (a) Inspection date
  - (b) Inspection time
  - (c) Prevailing weather conditions
  - (d) Upstream/Downstream manholes indicating connectivity
  - (e) Direction of inspection
  - (f) Pipe diameter
  - (g) Pipe material
- 3. The videos shall include a report of the current inspection distance relative to the starting position.
- 4. The audio recording shall state the following minimum information
  - (a) Date of inspection
  - (b) Time of inspection
  - (c) Description of weather during the inspection
  - (d) Operator name
  - (e) Nearest street name
  - (f) Upstream and downstream manhole numbers
  - (g) Direction of the inspection in relation to the direction of flow
  - (h) Pipe diameter and material type
  - (i) Description of each service connection and pipe defect

#### C. Photographs

- 1. Digital photographs shall be taken of each significant structural defect, I/I source, and service connection.
- 2. The location of each photograph along with photograph file name shall be recorded.
- 3. Photographs shall be supplied as JPEG images or another approved format.
- 4. Digital photograph files are to be named as specified in paragraph 2.04. D.
- D. PACP Microsoft Access Database
  - 1. Technical: The PACP Microsoft Access Database shall be written in Version 7. The video and photo reference location/path shall be limited to one single folder named 'Video' and 'Picture', respectively. In no event shall files be password

- protected or otherwise inaccessible to the City, with any incorrect field or data entries the responsibility of the Contractor.
- 2. Header: The PACP Microsoft Access Database shall include, at a minimum, all the PACP mandatory header fields and the following non-mandatory or Cityspecific changes to the header fields:
  - (a) Field 1 Name of the Inspector's Company in a format agreed upon with the CITY. (Note, this is different than the Field 1 requirement in NASSCO)
  - (b) Field 7 P/O Number. Defined as the Inspector's contract number assigned by the CITY in four(4)-digit format.
  - (c) Field 8 Work Order Number. Work order number or inspection number if assigned by the CITY.
  - (d) Field 14 Weather
  - (e) Field 20 Inspection Technology Used
  - (f) Field 25 Pipe Segment Reference. (Upstream Access Point UNITID\_ Downstream Access Point UNITID)
  - (g) Field 35 Lining Method, if applicable.
  - (h) Field 38 Total Length (Anticipated Length from CITY GIS). Note, this field is only to be completed in the event of an MSA or partial survey.
  - (i) Field 39 Length Surveyed
- 3. All header fields shall be completed using the PACP abbreviations and units as defined in NASSCO PACP.
- 4. Inspection Form
  - (a) The CCTV inspection form within the PACP access database shall be completed in accordance with NASSCO requirements and include the following additions:
    - (i) The "Video Time" shall be included at the appropriate time in the CCTV video that represents the defect or feature code.
    - (ii) The remarks column shall be used to identify Drop Connections, Diversion Structure, Lamp Holes, Grit Chambers, etc.

#### 3.11 DELIVERABLES

All information developed as part of this section shall be considered a record document. Management and submittal of this information shall conform to Section 00700 – General Conditions, Article 6, Contractor's Responsibilities and Section 01020 – Record Documents.

#### 3.12 CLEAN UP

- A. The Contractor shall keep premises free from accumulation of waste materials, rubbish, and other debris generated by Contractor's operations.
- B. Cleanup shall be conducted in accordance with Section 01566 Cleanup Operations.

# 3.13 MEASUREMENT AND PAYMENT

A. Unless otherwise specified in the Contract Documents, the work associated with Television Inspection shall be considered ancillary and will not be measured for payment. All labor, material and equipment costs shall be included in the Bid.

# **END OF SECTION**

#### **SECTION 03362 - MANHOLE REHABILITATION**

## PART 1 - GENERAL

#### 1.01 SUMMARY

This section covers all work, materials, and equipment required for eliminating infiltration, providing corrosion protection, repairing voids, and restoring the structural integrity of the manhole. This shall be accomplished by applying a monolithic fiber reinforced structural cementitious liner to the corbel, wall, bench and channel surfaces of brick, concrete, or any other masonry construction material.

# 1.02 RELATED SECTIONS

- A. SECTION 01300 SUBMITTALS
- B. SECTION 02702 SEWER PIPE AND MANHOLE TESTING
- C. SECTION 03363 MANHOLE CORROSION RESISTANT TOP COAT (LINING)
- D. SECTION 05010 MANHOLE CASTINGS
- E. SECTION 06010 CURED-IN-PLACE-PIPE (CIPP) LINER
- F. SECTION 06013 CURED-IN-PLACE-PIPE (CIPP) END SEAL LINER

# 1.03 <u>REFERENCES</u>

- A. American Society for Testing and Materials (ASTM):
  - 1. ASTM C94 Standard Specification for Ready-Mixed Concrete.
  - 2. ASTM C109 Standard Test Method for Compressive Strength of Hydraulic-Cement Mortar.
  - 3. ASTM C267 Standard Test Methods for Chemical Resistance of Mortars, Grouts, and Monolithic Surfacings and Polymer Concretes.
  - 4. ASTM C293 Standard Test Method for Flexural Strength of Concrete.
  - 5. ASTM C321 Standard Test Method for Bond Strength of Chemical-Resistant Mortars.
  - 6. ASTM C496 Standard Test Method for Splitting Tensile Strength of Cylindrical Concrete Specimens.
  - 7. ASTM C596 Standard Test Method for Drying Shrinkage of Mortar Containing Hydraulic Cement.
  - 8. ASTM C666 Standard Test Method for Resistance of Concrete to Rapid Freezing and Thawing.
  - 9. ASTM C882 Standard Test Method for Bond Strength of Epoxy-Resin Systems Used With Concrete By Slant Shear.
  - 10. ASTM C900-15 Standard Test Method for Pullout Strength of Hardened Concrete.

#### 1.04 SUBMITTALS

A. Submit as specified in SECTION 01300 – SUBMITTALS.

- B. Work Plan: Prior to the pre-construction conference, the Contractor shall submit a work plan for approval by the Owner. As a minimum, the following items shall be addressed in the work plan:
  - 1. Written description of construction procedures, including a bypass pumping plan and a detailed construction schedule.
  - 2. Third party agreement between Contractor and property owner for staging area.
  - 3. Detailed and complete product data submittals pertaining to the manhole rehabilitation materials and installations for approval by the Owner.
  - 4. Joint certificate of "Compliance with Specifications" between the manufacturer and applicator for the manhole rehabilitation material and installation.
  - 5. Certificate from the manufacturer for each applicators experience with the installation of the proposed material.
  - 6. Manufacturer's certifications indicated in this Section 1.06.
- C. Manhole rehabilitation material testing reports shall include but not limited to:
  - 1. Compressive strength
  - 2. Bond Strength
  - 3. Tensile Strength
  - 4. Flexural Strength
  - 5. Shrinkage
  - 6. Freeze/Thaw
- D. Contractor shall submit Owner manhole acceptance testing reports prior to final payment.

#### 1.05 **QUALIFICATIONS**

- A. Manufacturer: Company specializing in manufacturing the products specified in this section shall have a minimum of ten (10) years of experience.
- B. Applicator: Shall have a minimum of two (2) years of experience in cementitious manhole rehabilitation. Material manufacturer shall provide Owner with current written certification that the applicator's current employees have been trained and approved in handling, mixing and applying the material.
- C. All manhole rehabilitation crews shall have completed OSHA 10-hour training and follow all OSHA confined space regulations, as well as all hazard communication training.
- D. Contractor shall provide Owner three references from Municipal projects completed in the last 12 months indicating successful application of material(s).
- E. Equipment: Certification that the equipment to be used for applying the material(s) has manufacturer approval and the all applicators have been trained and certified for proper use of the equipment.

#### 1.06 DESCRIPTION

A. Manhole rehabilitation shall be completed by an applicator that is trained and certified by the manufacturer of the lining system materials. All aspects of the installation shall be in accordance with the manufacturer's recommendations and per this specification.

If a discrepancy occurs between the manufacturer's recommendation and this specification, the Owner shall determine the appropriate action.

- B. Manhole rehabilitation shall include:
  - 1. Removing any loose unsound materials.
  - 2. Cleaning manhole surface by spraying with high pressure water at a minimum of 3,500 psi @ 4 gpm.
  - 3. Filling of voids.
  - 5. Repairing and sealing of benches, pipe channels, and pipe seals.
  - 6. Applying the cementitious material to form a structural monolithic liner. Active infiltration shall be eliminated prior to the application of the cementitious materials

## 1.07 QUALITY ASSURANCE

A. Manhole testing shall be performed in accordance with SECTION 02702 – MANHOLE AND PIPE TESTING.

# 1.08 FIELD MEASUREMENTS

A. Verify that field measurements are as indicated on the construction contract documents.

### PART 2 - PRODUCTS

# 2.01 MANHOLE REHABILITATION MATERIALS

- A. Materials shall be manufactured by:
  - 1. Strong-Seal ® MS-2C by Strong Company, Inc., Pine Bluff, Arkansas.
  - 2. Permacast CR-9000 and Permaform MS-10000 by Permacast Products of Johnson, Iowa.
  - 3. Owner approved equal.
- B. Patching Material: A quick setting cementitious material shall be used as a patching material and is to be mixed and applied according to the manufacturer's recommendations. The patching material shall have the following minimum requirements:

1.	Compressive Strength	ASTM C109	>1800 psi, 1 hr.
			>2600 psi, 24 hrs.
2.	Bond Strength	ASTM C882	>1600 psi, 28 days
3.	Applied Density		$105 \text{ pcf} \pm 5 \text{ lbs}.$
4.	Shrinkage	ASTM C596	0% @ 90% Rel. Humidity
5.	Placement Time		5 to 10 minutes
6.	Set Time		15 to 30 minutes

C. Infiltration Control Material: A rapid setting cementitious product, specifically formulated for leak control, shall be used to stop minor water infiltration. The material shall be mixed and applied according to the manufacturer's recommendations. The infiltration control material shall have the following minimum requirements:

1.	Compressive Strength	ASTM C109	>1000 psi, 1 hour
			>2500 psi, 24 hours
2.	Sulfate Resistance	ASTM C267	No weight loss after 15
			cycles @ 2000 ppm
3.	Freeze Thaw	ASTM C666	Method A 100 Cycles
4.	Pull Out Strength		14,000 lbs
5.	Set Time		<1.0 minute

- D. Grouting Material: Chemical grouts may be used for stopping active infiltration and shall be mixed and applied per manufacturer's recommendations. Grout for this purpose shall have a minimum 28-day compressive strength of 250 psi. Grouting material shall be manufactured by:
  - 1. Avanti.
  - 2. Deneef.
  - 3. Owner approved equal.
- E. Liner Material: A cementitious product shall be used to form a structural monolithic liner covering all interior surfaces.
  - 1. All lining material shall contain Conshield additive for corrosion protection and Contint additive for color or Owner approved equal. The lining material shall be applied according to manufacturer's recommendations. If Conshield or Owner approved equal antimicrobial additive for microbial induced corrosion defense is not added, then epoxy shall be used.
  - 2. Where Conshield or engineered pre-approved equal is not added, 100 mils of 100% solids epoxy shall be top coated to cementitious liner, as specified in SECTION 03363 MANHOLE CORROSION RESISTANT TOP COAT (LINING).
  - 3. The liner material shall have the following minimum requirements at twenty-eight (28) days:

(-	- )		
a.	Compressive Strength	ASTM C109	>9000 psi
b.	Tensile Strength	ASTM C496	>800 psi
c.	Flexural Strength	ASTM C293	>1500 psi
d.	Shrinkage @ 90% R.H.	ASTM C596	0%
e.	Bond Strength	ASTM C882	>2000 psi
f.	Density, when applied		134+/-5 lbs./ft3 pcf
g.	Freeze/Thaw	ASTM C666	300 cycles no visible
	damage		<del>-</del>

- F. Water: Water used to mix product shall be potable.
- G. Pipe End Seal: Pipe End Seal shall be installed in accordance with SECTION 6013 CURED-IN-PLACE-PIPE (CIPP) END SEAL LINER.
- H. Other Materials: No other material shall be used with the mixes described above without Owner pre-approval.

#### PART 3 - EXECUTION

# 3.01 MANHOLE LINING

- A. Application equipment shall be as recommended by materials manufacturer.
- B. Application:
  - 1. Preparation:
    - a. Provide labor and equipment to plug, divert, or bypass the flow from laterals and pipes entering the manhole. Adequately sized pumps shall be provided and used by the Contractor, as needed.
    - b. Place covers over channels to prevent material from entering the sanitary sewer
    - c. All foreign material shall be removed from the manhole wall and bench using a high pressure water spray (minimum 3,500 psi @ 4 gpm). Detergents and/or hot water blasting may be necessary to remove oils, grease or other hydrocarbon residues from the manhole surface.
    - d. Fill voids with patching material, as specified herein.
    - e. Surface preparation shall result in a clean, sound surface and shall display a surface profile suitable for application of the liner material. If required, sandblasting or abrasive blasting may be used to create a roughened surface.
    - f. Active leaks shall be stopped using infiltration control material according to manufacturer's recommendations. Some leaks may require weep holes to localize the infiltration during the application. After application, the weep holes shall be plugged with infiltration control material prior to applying the cementitious liner. If necessary, drilling may be required in order to pressure grout using a chemical grout, as specified herein for grouting material. Manufacturer's recommendations shall be followed when grouting is required.
    - g. All manhole steps shall be removed flush with the wall and the wall repaired prior to lining.
    - h. Structure to be lined shall be wetted per the manufacturer's recommendations prior to applying lining material.
    - i. Manhole castings that are shifted or are not flush with pavement shall be adjusted to pavement elevation in accordance to SECTION 05010 MANHOLE CASTINGS.

# 2. Channel and bench repair:

- a. All channels and bench repairs shall be made using patching material in accordance with Section 2.01.B of this specification.
- b. Channel repair shall be performed on all channels with visible damage, where infiltration is present or when vacuum testing is specified. After blocking the manhole and thoroughly cleaning the invert, the patching material shall be applied to the channel. The material shall be troweled uniformly onto the invert at a minimum half (½) inch thick at the invert extending out onto the bench of the manhole sufficiently to tie into the structural monolithic liner. The finished channel surfaces shall be smooth and free of ridges. The flow

may be reestablished in the manhole within thirty (30) minutes after placement of the material.

# 3. Mixing:

- a. Mixing shall be done in accordance with the material manufacturers recommendations
- b. Addition of water to the mix shall be in accordance with the manufacturers recommendations.
- c. Re-mixing or tempering shall not be permitted. Rebound material shall not be re-used.
- d. The mixer shall be cleaned to remove all adherent materials for the mixing valves and from the drum at regular intervals.

# 4. Spraying:

- a. The surface shall be clean and free of all foreign material and shall be damp prior to application. Materials shall be spray applied a minimum of one (1) inch thick in one or more passes from the bottom of the frame or grade rings (no cementitious liner shall be applied to ductile iron castings or polymer grade rings). However, minimum total thickness shall not be less than one (1) inch thick to insure that all cracks, crevices, and voids are filled and a relatively smooth surface remains after light troweling. Troweling shall be performed to compact the material into voids and to set the bond.
- b. Bench application: The covers shall be removed at this time and the bench sprayed with materials in accordance with Part 2 of this specification and spray applied in such a manner that a gradual slope is produced from the walls to the invert with the thickness at the edge of the invert to be no less than one (1) inch thick. The wall/bench intersection shall be rounded to a uniform radius the full circumference of the intersection.
- c. Surface Defect Repair: Continual inspection during the coating application shall be maintained. Any imperfections shall be removed and replaced with sound material.

#### 5. Curing:

- a. At no time should the finished product be exposed to sunlight or air movement for longer than fifteen (15) minutes before covering or closing access. In extremely hot and arid climates, manhole should be shaded while material is in the curing process. The liner material shall have a minimum of four (4) hours cure time before being subjected to active flow.
- C. Weather: No application shall be made to frozen surfaces or if freezing is expected to occur within the substrate within twenty-four (24) hours after application. If ambient temperatures are in excess of 95 degrees F, precautions shall be taken to keep the mix temperature at time of application below 90 degrees F. Mix water temperature shall not exceed 85 degrees F.
- D. Product Testing: Four two inch cube specimens shall be cast each day or from every fifty (50) bags of product used and shall be properly packaged, labeled, and provided to the Owner or Owner's representative for testing.
- E. Acceptance Testing: Contractor shall test rehabilitated manholes as follows:

- 1. All manhole testing shall be completed in accordance with section SECTION 02702 SEWER PIPE AND MANHOLE TESTING.
- 2. Any deficiencies in the finished liner system shall be repaired in accordance with the manufacturer's recommendations and retested.

All manholes scheduled to be rehabilitated that have pipes coming in and out of them that have not been rehabilitated according to SECTION 06010 – CURED-IN-PLACE-PIPE (CIPP) LINER shall have a pipe end seal installed on those pipes in accordance with SECTION 06013 –PIPE END SEAL LINER.

End of Section.



#### **ADDENDUM NUMBER 3**

Project Number 81000978/1628

Project Title: City Wide Sewer Main Rehabilitation Fiscal Year 2022.

# ISSUE DATE: May 6, 2021

Bidders are hereby notified that the Bidding and Contract Documents for the above project, for which Bids are to be received on **May 11, 2021**, are amended as follows:

Information to Bidders The following is provided to Bidders for information only:

- 1. Due to the current "KC Re-Opening Plan" which includes limiting the number of individuals in City Hall, we would like to communicate the plans for handling the Public Bid Opening for **May 11, 2021**.
  - 1. We will allow Bidders to submit their bids at City Hall, however the Bid Box will be placed in the vestibule area on the outside of the security checkpoint on the North Entrance.
  - 2. The Bid Box will be removed at 2:00PM per the Bidding Instructions.
  - 3. We are offering a virtual meeting via the link and information for Microsoft Teams. The Bid Reading will be "Live" through any computer, tablet or mobile device using the provided link. You can also choose to call-in using the number provided as well
- 4. The Bid Results will be posted to the KCMO Planroom like our normal process.

# Microsoft Teams meeting

Join on your computer or mobile app

Click here to join the meeting

Or call in (audio only)

<u>+1 872-212-5076, 328194010#</u> United States, Chicago

Phone Conference ID: 328 194 010#

Find a local number | Reset PIN

Learn More | Meeting options

NOTE: Bidders must acknowledge receipt of this Addendum by listing the number and date, where provided, on the Bid Form - Document 00410.



# **CERTIFICATION PAGE**

Project/Contract Number 81000978/1628

Project Title City Wide Sewer Main Rehabilitation Fiscal Year 2022

I am responsible for the fol	lowing specifications and drawings:	
Drawings: <b>N/A</b>	Specifications: Divisions 1, 2, 3, 5, and 6	(SEAL
I am responsible for the foll	lowing specifications and drawings:	
Drawings:	Specifications:	
		(SEAL)
am responsible for the foll	owing specifications and drawings:	
Drawings:	Specifications:	
		(SEAL)

I certify under penalty of law that the document and all attachments were prepared under my direction or supervision in accordance with a system designed to assure that qualified personnel properly gathered and evaluated the information submitted, and that the information submitted is, to the best of my knowledge and belief, true, accurate, and complete. I am aware that there are significant penalties for submitting false information, including the possibility of fine and imprisonment for knowing violations.



### TABLE OF CONTENTS

Project/Contract Number: 81000978 / 1628

Project Title: City Wide Sewer Main Rehabilitation - Fiscal Year

<u>2022</u>

### INTRODUCTORY INFORMATION

00005 Certification Page 00010 Table of Contents

### **BIDDING REQUIREMENTS**

00130	Invitation to Bid
00210	Instruction to Bidders

00410 Bid Form

00410.01 Experience Reference Form

00410.02 Experience Reference Form Current Project

00410.03 List of Equipment and Staffing Available for Project

00412 Adjustable Unit Prices

00430 Bid Bond

00440 HRD 5: Construction Contract HRD Instructions

00450 HRD 8: Contractor Utilization Plan/Request for Waiver

00450.01 Letter of Intent to Subcontract

00460 HRD 10: Timetable for MBE/WBE Utilization 00470 HRD 11: Request for Modification or Substitution

00485 HRD Monthly Reporting Instructions 00485.01 MWBE Monthly Utilization Report

00485.01.1 MWBE Monthly Utilization Report Instructions

00485.02 Project Workforce Monthly Report
 00485.02.1 Workforce Monthly Report Instructions
 00485.03 City Wide Workforce Monthly Report
 00485.4 HRD Employee Identification Report Form

00485.5 Bidder Affidavit of Training

00490 Pre-Contract Bidder's Certification Form

### **CONTRACTING REQUIREMENTS**

00515	Construction Contract Required Submissions
00515.01	Employee Eligibility Verification Affidavit
00560	Missouri Project Exemption Certificate
00560.01	Kansas City Missouri Tax Exempt Certificate
00610	Performance and Maintenance Bond Form

00615 Payment Bond Form

00620 Insurance Certificate Forms

00630 Revenue Clearance Release Authorization

00630.01 Tax Clearance Letter 00700 General Conditions

00800 Supplementary Conditions

00830 Wage Rate Requirements [Cass, Clay, Jackson and Platte Counties]

00910	Construction Addenda
00930	Request for Interpretation Form
00930.01	Request for Interpretation Log
00931	Supplemental Design Instructions
00932	Request for Proposal
00933	Request for Proposal Log
00940	Change Order Form
00945	Work Change Directive
	-

<b>DIVISION 1 -</b>	GENERAL REQUIREMENTS
01000	General Project Requirements
01015	Specific Project Requirements
01270	Adjustment Unit Price and Measurement Procedures
01290.01	Application for Payment
01290.02	Schedule of Values
01290.03	Certified Payroll Report Instructions
01290.05	Certified Payroll Report form
01290.07	Payroll Certification
01290.09	Subcontractors and Major Material Suppliers List
01290.11	Daily Labor Force Report
01290.12	Certificate of Substantial Completion
01290.13	Punch List
01290.14	Contractor Affidavit for Final Payment
01290.15	Subcontractor Affidavit for Final Payment
01300	Submittals
01320	Construction Progress Documentation
01320.01	Daily Field Observation Report
01320.02	Periodic Field Observation Report
01320.03	Weekly Report of Working Days
01322	Photographic Documentation
01330.01	Transmittal Letter
01335	Document Management
01500	Temporary Facilities
01566	Cleanup Operations
01570	Temporary Erosion and Sediment Control
01581	Public Communications
04000	Ouds a Claudiana Diamana a C

### **DIVISION 2 – SITEWORK**

Substitution Request

Traffic Regulations

01630

01700

02180	Clearing and Grubbing
02200	Earthwork
02250	Trenching Pipe Embedment & Backfill
02505	Standard Specifications for Private Building Sewers in Public Right of Way
02575	Surface Restoration
02620	Ductile Iron Pipe for Waste Water Use
02624	Polyvinyl Chloride (PVC) Gravity Sewer
02702	Testing Requirements for Sanitary Sewer Mains and Manholes
02930	Seeding
02931	Sodding

### **DIVISION 3 – CONCRETE**

03000 Miscellaneous Concrete

03370 Sanitary Sewer Manhole Construction

### **DIVISION 4 – Not Used**

### **DIVISION 5 - METALS**

05010 Sanitary Sewer Manhole Castings

### **DIVISION 6 - WOOD AND PLASTICS**

06010 Cured-In-Place Pipe (CIPP)

06012 Trenchless Rehabilitation of Sewer Lateral & Main Line to Sewer Lateral Connections

### **DIVISION 7 THRU 16 – NOT USED**



### **INVITATION TO BID**

Project /Contract Number 81000978/1628

Project Title City Wide Sewer Main Rehabilitation Fiscal Year 2022

The General Services Department Water Services Department of Kansas City, Missouri will receive sealed Bids until 2:00 PM, on **May 11, 2021** at 414 E. 12<sup>th</sup> Street First Floor, Room 102W, Kansas City, Missouri 64106 for *81000978/1628 – City Wide Sewer Main Rehabilitation Fiscal Year 2022*. Bids will be opened after that time at the same location..

City desires that Minority Business Enterprises (MBE) and Women's Business Enterprises (WBE) have a maximum opportunity to participate in the performance of City contracts. The goals for this specific Project are (10%) MBE participation and (8%) WBE participation.

Bidding Documents will be available online to all interested parties at the Kansas City, Missouri Plan Room, <a href="http://www.kcmoplanroom.org">http://www.kcmoplanroom.org</a>. All addenda will be posted at this location. Any document or plan may be viewed or downloaded from this location.

Bidders are requested to attend the *Mandatory* Pre-Bid Conference at 10:00 am., on April 27<sup>th</sup> at Microsoft Teams below:

# Microsoft Teams meeting

Join on your computer or mobile app

Click here to join the meeting

Or call in (audio only)

+1 872-212-5076,,972914240# United States, Chicago

Phone Conference ID: 972 914 240#

Project Manager: Paul South Phone Number: 816-513-0268 Fax Number: 816-513-0266 E-mail: paul.south@kcmo.org

Contract Administrator: Delois Moore

Phone Number: 816-513-0807 Fax Number: 816-513-0807 E-mail: delois.moore@kcmo.org

View all procurement and contracting opportunities at <a href="http://www.kcmo.gov">http://www.kcmo.gov</a>



## INSTRUCTIONS TO BIDDERS

Project/Contract Number 81000978/1628

Project Title City Wide Sewer Main Rehabilitation Fiscal Year 2022

- 1. Sealed Bids for **City Wide Sewer Main Rehabilitation Fiscal Year 2022 81000978-1628,** will be received by the General Service Department at 414 E. 12<sup>th</sup> Street First Floor, Room 102W, Kansas City, Missouri 64106 until **2:00 P.M. May 11, 2021**, at which time bidding will be closed.
  - a. All Bids will be opened and read aloud. The Bid Envelope must contain all required submissions to be included with the Bid. No Bid may be withdrawn for a period of ninety (90) days after the Bid is opened. Bid security shall likewise continue for the same ninety (90) days unless earlier released by the City. The successful Bidder shall comply with all Bidding and contract requirements. Bids, once opened and read, may not be withdrawn without forfeiture of the Bid security.
  - b. All Bids shall be addressed to the Manager of Procurement, shall state on the outside of the sealed Bid envelope "Bid Enclosed", title and Project number, and shall be deposited in the locked Bid box. All Bids must comply with the Bidding Requirements of Kansas City, Missouri (CITY).

### 2. Consideration of Bids

- a. The City will determine the lowest and best Bid. The City may reject any or all bids. If the City rejects all Bids, the City may: (1) resolicit Bids following the City's normal solicitation procedure; or (2) solicit Bids only from those Bidders that submitted a Bid pursuant to the original solicitation; or (3) use an expedited Bid submission schedule with or without readvertising or issuing any other public notice when the City determines that the delay from the normal City solicitation procedure would not be in the City's best interests.
- b. <u>Alternates</u>. If this solicitation includes Bid Alternates, the City, in its sole discretion, may include any, all or none of the Alternates in determining the lowest and best Bid. In determining lowest and best Bid, the City may include the Alternates in any combination and in any order or priority or choose none of the Alternates. The City may make this determination at any time after Bid Closing and prior to Contract award. The City will act in the best interest of the City in determining whether to include any, all or none of the Alternates and the combination and priority of any Alternates selected. If additional funding becomes available after Contract award, City may add any or all of the Alternates to the Contract by change order.
- 3. <u>Evidence of Competency to Perform.</u> Each bidder shall furnish with the bid satisfactory evidence of Bidder's competency to perform the proposed work. Such evidence of competency shall consist of the following:
  - a. Completed Form 00410.01 Experience Reference Summary for three projects of similar scope performed within the past 5 years including the name, address and telephone number of the contact person having knowledge of the project and the dollar value of the project.
  - b. Statement that, during the three (3) years immediately preceding the date of the Bid, Bidder has received no written notices of violations of any federal or state prevailing wage statute in which prevailing wage penalties were assessed against the Bidder or Bidder has been found in such but has made restitution to affected workmen and complied with any statutory penalty; and a statement that Bidder is current on payment of Federal and State income tax withholdings and unemployment insurance payments

- c. Statement that Bidder participates in a training program that facilitates entry into the construction industry and which may include an on-the-job or in-house training program. By submitting its Bid, Bidder is agreeing to timely submit during the 48 hours after Bid opening an affidavit of describing such program and Bidder's participation.
- d. Identify the following Key Personnel proposed for the Project. (**NOTE:** Key Personnel must be committed to the Project for its duration, and may not be removed or substituted without the City's prior written consent.)
  - (1) GC Project Manager
  - (2) On-Site Field Superintendent
  - (3) QC/QA Manager
  - (4) Safety Officer
- e. For each of the Key Personnel, provide the following background information.
  - (1) Years of employment with current employer
  - (2) City of residence
  - (3) Identify any other projects this person will be involved with concurrently with the Project, and state the time commitment for the Project and each other project
  - (4) Discuss professional registrations, education, certifications, and credentials held by this person that are applicable to the Project
- f. Discuss generally the tasks involved in the Project.
- g. Illustrate clearly and concisely Bidder's understanding of the technical elements that must be addressed for successful completion of the Project.
- h. Submit a bid schedule with anticipated milestones for the Project using Microsoft Project 2007 or later format.
- i. Describe key issues that might affect the Project schedule and how Bidder proposes to address them.
- j. Summary of the Project Safety Plan for the Project.
  - (1) Describe how Bidder proposes to address any unique safety issues for the Project
  - (2) Describe your safety record and environmental compliance record along with your Firm's OSHA reportable accident rates on recent comparable size projects
  - (3) Statement of Bidder's Experience Modification Ratio (EMR)
- k. Discuss Bidder's understanding of the traffic control required for the Project, if applicable, and how traffic control will impact the Project schedule. Discuss any major traffic control issues that need to be addressed and Bidder's proposed solutions.
- 1. Identify any other special issues or problems that are likely to be encountered. Outline the manner in which Bidder suggests resolving them.
- m. Outline key community relations issues and how they might be resolved.
- n. Describe any difficulties Bidder anticipates encountering in serving the City, in light of the City's status as a municipality and public entity. Explain how Bidder plans to manage them.
- o. Summary of Bidder's Quality Assurance/Quality Control Plan for this project
- p. Statement regarding all work performed two (2) years immediately preceding the date of the Bid, that contains either (a) a contract by contract listing of any written notices of violations of any federal, state or local DBE/MBE/WBE Program and any damages assessed; or (b) a statement that there have been no such written notices of violations or such penalties assessed; and a statement that Program requirements have been met.

- q. Statement that the Bidder has not been rescinded or debarred from any bidding, contractual, procurement, or other such programs by federal, state or local entities.
- r. Statement that Bidder is current on payment of Federal and State income tax withholdings and unemployment insurance payments
- s. Statement of Bidder's litigation and/or arbitration history over the past five (5) years including final ruling.
- t. Statement of Bidder's bond history over the past five (5) years including any incidences of failure to perform.
- u. MBE / WBE past project performance and compliance with participation goals in comparable size commercial projects
- v. Other.
- 4. <u>Waiver of Bid Requirements</u> The City Manager or his delegate at any time may waive any requirements imposed by this solicitation or by any City regulation when failure to grant the waiver will result in an increased cost to the City and the requirement waived would be waived for all Bidders for this solicitation and it is in the best interest of the City to grant the waiver. The City Council at any time may waive any requirements imposed in this solicitation by the City's Code of Ordinances when it finds failure to grant the waiver will result in an increased cost to the City and the waived requirement would be waived for all Bidders for this solicitation and it is in the best interest of the City to grant the waiver. The City reserves the right to waive any irregularities and/or formalities as deemed appropriate.
- 5. <u>Late Bids</u> Bids and modifications of Bids received after the exact hour and date specified for receipt will not be considered unless: (1) the Bid is sent via the U.S. Postal Service, common carrier or contract carrier, by a delivery method that guarantees the Bid will be delivered to the City prior to the submission deadline; or (2) if the Bid is submitted by mail, common carrier or contract carrier it is determined by the City that the late receipt was due solely to an error by the U.S Postal Service, common carrier or contract carrier; or (3) the Bid is timely delivered to the City but is at a different City location than that specified in this IFB; or (4) the City extends the time after the deadline for a force majeure event that could potentially affect any or all Bidders meeting the deadline.
- 6. <u>Interpretations and Addenda</u> All questions about the meaning or intent of the Bidding Documents may be directed to the Project Manager listed at the end of these Instructions to Bidders. Interpretations or clarifications considered necessary by the Project Manager in response to such questions will be issued by Addenda to all parties recorded as having received the Bidding Documents. Questions received less than ten (10) days prior to the date for opening of Bids may not be answered. Only answers issued by formal written Addenda will be binding. Oral and other interpretations or clarifications will be without legal effect. Addenda may also be issued to modify the Bidding Documents as deemed advisable by the City.
- 7. <u>Bid Security Requirements</u> All Bids submitted must be accompanied by a Bid deposit in the amount of five percent (5%) of the base Bid which shall be in the form of a Bid Bond (on the form provided in these Bidding Documents), Cashier's Check, Letter of Credit, Certificate of Deposit or other instrument approved in advance by the City. Prior to submittal of the Bid the City Treasurer must approve both the financial institution and text of a Letter of Credit. A Cashier's Check or a Certificate of Deposit shall be payable to the City Treasurer.
- 8. <u>Forfeiture of Security</u> If a Bidder fails or refuses to execute the Contract when requested by the City, any Bid security given to the City shall immediately become due and payable and forfeited to the City as liquidated damages.
- 9. <u>Mistake in Bid Security</u> By submitting a Bid, Bidder is agreeing to correct any mistakes on a Bid security submission when requested by the City. When such a mistake occurs and a Bidder fails or refuses to correct the mistake or execute the Contract when requested by the City, any Bid security shall be forfeited to the City and the Bidder shall also be subject to debarment and damages.
- 10. <u>Bids that Exceed the Engineer's Estimate</u> The City may offer the apparent lowest and best Bidders the option of performing the Work for the Engineer's estimate for the Project with no changes to the Bid

requirements or scope of the Project if the Bid is not more than five percent higher than the Engineer's estimate.

- 11. <u>Post Bid Required Submissions</u> The successful Bidder will be required to submit the following documents with the signed copies of the Bid Form/Contract or within the timeframes specified in the Notice of Intent to Contract letter. Copies of the City's forms that the successful Bidder will be required to sign are bound into this Project Manual for information:
  - a. Properly signed, dated, and sealed Performance and Maintenance Bond and Payment Bond;
  - b. Properly completed certificates of insurance;
  - c. Copies of licenses required by the City to do the Work;
  - d. A copy of CONTRACTOR's current Certificate of Good Standing or Fictitious Name Registration from the Missouri Secretary of State, or other acceptable proof; and
- 12. <u>Indemnification City of Kansas City.</u> The contract documents contains a requirement that Contractor shall indemnify, defend and hold harmless the City and any of its agencies, officials, officers, or employees from and against all claims, damages, liability, losses, costs, and expenses, including reasonable attorneys' fees, arising out of or resulting from any acts or omissions in connection with the contract, caused in whole or in part by Contractor, its employees, agents, or Subcontractors, or caused by others for whom Contractor is liable, including negligent acts or omissions of the City, its agencies, officials, officers, or employees. The contract requires Contractor to obtain specified limits of insurance to insure the indemnity obligation. Contractor has the opportunity to recover the cost of the required insurance in the Contract Price by including the cost of that insurance in the Bid amount.
- 13. <u>City's Buy American and Missouri Preference Policies</u> It is the policy of the City that any manufactured goods or commodities used or supplied in the performance of any City contract or any subcontract thereto shall be manufactured or produced in the United States whenever possible. When Bids offer quality, price, conformity with specifications, term of delivery and other conditions imposed in the specifications that are equal, the City shall select the Bid that uses manufactured goods or commodities that are manufactured or produced in the United States. The City shall give preference to all commodities manufactured, produced, or grown within the State of Missouri and to all firms, corporations, or individuals doing business as Missouri firms, corporations or individuals, when quality is equal or better and delivered price is the same or less. It is the bidder's responsibility to claim these preferences.
- 14. <u>Affirmative Action</u> It is the policy of the City that any person or entity entering into a contract with the City, will employ applicants and treat employees equally without regard to their race, color, sex, religion, national origin or ancestry, disability, sexual orientation, gender identity or age. Bidder will be required to comply with the City's Affirmative Action ordinance if Bidder is awarded a contract from the City totaling more than \$300,000.00. If you have any questions regarding the City's Affirmative Action requirements, please contact HRD at (816) 513-1836 or visit the City's website at <a href="www.kcmo.gov">www.kcmo.gov</a>.
- 15. <u>Tax Clearance</u> Bidder will be required to furnish to CITY sufficient proof from City's Commissioner of Revenue, verifying that Bidder is in compliance with the license and tax ordinances administered by City's Revenue Division as a precondition to CITY making its first payment under any CONTRACT over \$160,000.00. Bidder will also be required to obtain proof of City tax compliance from all of its Subcontractors prior to the Subcontractors performing any Work.
- 16. <u>Substitutions or "Or-Equal" Items</u> The procedure for submission of substitutions or "or-equal" items is set forth in the General Conditions and Supplementary Conditions.
- 17. <u>Prevailing Wage Requirements</u> The successful Bidder shall pay the prevailing hourly rate of wages as determined by the Missouri Annual Wage Order and/or Federal Wage Determination set forth in the Project Manual. In case of a conflict between Missouri and Federal wage rates, the higher rate shall apply.

Successful Bidder shall be required to use City's Internet web based Prevailing Wage Reporting System provided by City and protocols included in that software during the term of this Contract. When requested by the City, Bidder shall submit user applications to City's provided Prevailing Wage Reporting System for all applicable personnel and shall require subcontractors to submit same.

- 18. <u>Contract Information Management System.</u> Successful Bidder shall be required to use City's Internet web based Contract Information Management System/Project Management Communications Tool provided by City and protocols included in that software during the term of this Contract. Bidder/Proposer shall submit user applications to City's provided Contract Information Management System for all personnel, subcontractors or suppliers as applicable.
- 19. <u>MBE/WBE Program Requirements</u> City desires that Minority Business Enterprises (MBE) and Women's Business Enterprises (WBE) have a maximum opportunity to participate in the performance of City contracts. The goals for this specific Project are (10%) MBE participation and (8%) WBE participation. The City's HRD Forms and HRD Instructions for Construction Projects are incorporated into these Bidding Documents and the Contract Documents. The MBE/WBE Directory is available on the City's website at <a href="www.kcmo.gov">www.kcmo.gov</a>. Please call the Human Relations Department at (816) 513-1836 for assistance.

Successful Bidder shall be required to use City's Internet web based MBE/WBE Program Reporting System provided by City and protocols included in that software during the term of this Contract. When requested by the City, Bidder shall submit user applications to City's provided MBE/WBE Program Reporting System for all applicable personnel and shall require subcontractors/subconsultants to submit same.

- 20. <u>Waiver of MBE/WBE Requirements</u> The City Council may waive any and all MBE/WBE requirements imposed by any Bidding Document or the MBE/WBE Ordinance and Contract with the lowest and best Bidder if the City Council determines a waiver is in the best interests of the City.
- 21. Forfeiture of Bid Bond for Failure to Make MBE/WBE Submissions By submitting its Bid, Bidder is agreeing to the following: (1) Bidder has made by Bid opening a good faith effort to meet the MBE/WBE goals established for the Project; or Bidder will continue to make during the 48 hours after Bid opening a good faith effort to meet the MBE/WBE goals established for the Project; and (2) Bidder will timely submit its 00450 HRD Construction Contractor Utilization Plan/Request for Waiver (HRD Form 8) and 00450.01 Letter of Intent to Subcontract for each MBE/WBE listed on the 00450 HRD Construction Contractor Utilization Plan/Request for Waiver; and (3) Bidder will submit documentation of its good faith efforts to meet the MBE/WBE goals when requested by the City. Failure to meet these requirements in good faith will result in Bidder being debarred and forfeiting its Bid Bond.
- 22. <u>Workforce Program Requirements.</u> City desires that minorities and women have a maximum opportunity to practice their trades on city construction projects. The minimum company-wide goals are a ten percent (10%) minority workforce and two percent (2%) women workforce. The City's HRD Forms and HRD Instructions for Construction Projects are incorporated into these Bidding Documents and the Contract Documents.

Successful Bidder shall be required to use City's Internet web based Workforce Program Reporting System provided by City and protocols included in that software during the term of this Contract. When requested by the City, Bidder shall submit user applications to City's provided Workforce Program Reporting System for all applicable personnel and shall require subcontractors to submit same.

### Subcontractors, Suppliers and Others

- a. If the Contract Documents require the identity of certain Subcontractors, Suppliers and other persons and organizations (including those who are to furnish the principal items of material and equipment) to be submitted to City, the apparent lowest and best Bidder, and any other Bidder so requested, shall submit to City a list of all such Subcontractors, Suppliers and other persons and organizations proposed for those portions of the Work for which such identification is required. An experience statement shall accompany such list with pertinent information regarding similar projects and other evidence of qualification for each subcontractor, Supplier or organization if requested by City. If City has reasonable objection to any proposed Subcontractor, Supplier or other person or organization, City may request the apparent lowest and best Bidder to submit an acceptable substitute without an increase in Bid price.
- b. By submitting its Bid, Bidder agrees that it has read and understands all the provisions of General Condition No. 6.07, Concerning Subcontractors, Suppliers and Others, and that it will comply with all those provisions including but not limited to mandatory mediation of disputes and the prohibition against paid-if-paid and paid-when-paid contract clauses. It is the City's expectation that all Subcontractors and

Suppliers will be treated fairly and in good faith by the successful Bidders and that the successful Bidder will make all reasonable efforts to resolve contract disputes with a Subcontractor or Supplier in a prompt and fair manner. If the City is notified by a Subcontractor or Supplier of a contract claim with the successful Bidder, City will notify the successful Bidder and will request prompt resolution of the claim. City will provide any such Subcontractor or Supplier information regarding mandatory mediation as well as a copy of the Payment Bond. City may notify the Surety that City has taken cognizance of such claim.

- c. In accordance with the Missouri Prompt Payment Act, City reserves the right to withhold payment(s) in good faith from the successful Bidder due to: i)the successful Bidder's failure to comply with any material provision of the contract; ii)third party claims filed or reasonable evidence that a claim will be filed; iii)the successful Bidder's failure to make timely payments for labor, equipment or materials; or iv)for damage to a Subcontractor or Supplier.
- d. By submitting its Bid, Bidder agrees it will not deny any Subcontractor subcontracting opportunities solely because the Subcontractor is not a signatory to collective bargaining agreements with organized labor.
- e. The provisions of GC 6.07 are a material term of the Contract with the City and failure by the successful Bidder to comply with the provisions of this section will be taken into consideration by City in making the determination of lowest and best bidder in any subsequent City contracts.
- Pre-Bid Conference: The Water Services Department will hold a pre-Bid conference on April 27th, 2021, at 10:00 A.M., Virtual through Microsoft (MS) Teams. The MS Teams meeting can be accessed by contacting the Project Manager at 816-513-0268 within 48 hours of the meeting and requesting the meeting invitation be forward to the attendee's email address. The meeting can also be access by phone at +1872-212-5076 conference ID: 972 914 240#. Attendance at the pre-Bid conference is Mandatory for all Bidders on this Project. For this Project, the City shall not contract with a Bidder who has not attended the entire pre-Bid conference for this Project.
- **On-Site Inspection** The Project Site will be available for inspection by Bidders. Bidders visiting the Project Site shall be responsible for their own safety.
- Signatures Each copy of the Bid Form/Contract must be signed and properly dated by the following, as applicable:

# **Limited Liability Company:** □ a member of the limited liability Company authorized to sign on behalf of the company. Partnership: □ a partner authorized to sign on behalf of the partnership. Sole Proprietor: $\Box$ the proprietor. Joint Venture:

□ the parties to the Joint Venture authorized to sign on behalf of each party to the Joint Venture, or a person authorized by each party to the Joint Venture to sign on behalf of all parties to the Joint Venture.

### Corporation:

- □ a corporate office authorized to sign on behalf of the corporation. Corporation's seal must be attached to the signature.
- 26. Forward all questions in writing to the following Project Manager and Contract Administrator. Questions received less than five (5) days prior to the Bid Date may not be answered. Interpretations or clarifications considered necessary by the Project Manager in response to such questions will be issued by Addenda to all Bidders. Oral or other interpretations or clarifications shall be without legal effect, even if made at a Pre-Bid Meeting.

Paul South, Project Manager Water Services Department City of Kansas City Missouri 4800 East 63<sup>rd</sup> Street Kansas City, MO 64130-4626 Phone No. (816) 513-0268 Facsimile Number (816) 513-0266

E-mail: paul.south@kcmo.org

Delois Moore, Contract Administration Procurement Services, General Services Department 414 East 12<sup>th</sup> Street, City Hall, 1<sup>st</sup> Floor Kansas City, MO 64106 (816) 513-0807

(816) 513-0807 (816) 513-2812

E-mail: delois.moore@kcmo.org



For persons with disabilities needing reasonable accommodations please contact Jean Lawson at 816-513-6566. If you need to use the Relay Service, please dial 711.

Bidder:	
---------	--



### **BID FORM/CONTRACT**

Project/Contract Number 81000978/1628

Project Title City Wide Sewer Main Rehabilitation – Fiscal Year 2022

- 1. Bidder, having examined the Bidding Documents, related documents and the Site of the Work, and being familiar with all the conditions affecting the construction of the proposed Work, including Laws and Regulations and the availability of materials and supplies, agrees, if this Bid is selected by CITY, this Bid Form/Contract will become the Contract between Bidder and CITY for Bidder to furnish all labor and materials, equipment and services necessary for the proper completion of the Work in accordance with the Contract Documents, including general construction work at the price(s) stated below, which stated sums include fees and all other charges applicable to materials, appliances, labor and all things subject to and upon which other charges may be levied.
- 2. Bidder agrees the Contract Documents will comprise the entire agreement between CITY and Bidder. The Contract Documents are identified in the General Conditions and are incorporated into and made part hereof this Bid Form/Contract by reference.
- 3. Bidder agrees that if this Bid Form/Contract is executed by CITY, Bidder's offer is accepted and this Bid Form/Contract that incorporates all other Contract Documents shall constitute the Contract between the parties. Bidder authorizes the CITY to fill in the Contract Price on this Bid Form/Contract in accordance with Bidder's Bid. Bidder agrees that this Bid Form/Contract may be executed in one or more counterparts, each of which will be deemed an original copy of this Bid Form/Contract and all of which, when taken together, will be deemed to constitute one and the same Bid Form/Contract. This Bid Form/Contract shall be effective upon the execution of counterparts by both parties, notwithstanding that both parties may not sign the same counterpart. The parties' signatures transmitted by facsimile or by other electronic means shall be proof of the execution of this Bid Form/Contract and shall be acceptable in a court of law. A copy of this Bid Form/Contract shall constitute an original and shall be acceptable in a court of law.
- 4. The Bid Price(s) shall be shown in numeric figures only.

TOTAL BASE BID IN NUMERIC FIGURES	\$
UNIT PRICES	\$
TOTAL BID IN NUMERIC FIGURES	\$

- 5. At its sole discretion, the City reserves the right to renew this contract up to a maximum of two renewals.
- 6. The undersigned Bidder has given CITY'S Project Manager written notice of all conflicts, errors or discrepancies that it has discovered in the Contract Documents and the written resolution thereof by the Project Manager or by the DESIGN PROFESSIONAL is acceptable to Bidder.
- 7. The undersigned Bidder agrees that this Bid shall remain subject to selection by CITY, and may not be withdrawn for ninety (90) days after the day Bids are opened.
- 8. The undersigned Bidder certifies that this Bid contains no modifications, deviations, riders or qualifications.
- 9. Form (s) 00412 Unit Prices contain prices included in the Base Bid, and are incorporated into this Bid. Form(s) must be completed and returned with this Bid.

Bidder:
---------

10. The undersigned Bidder acknowledges receipt of the following addenda listed by number and date appearing on each addendum:

Addendum Number	Dated		Addendum Number	Dated
(	) (	_) (_	)	()
(	) (	_) (_	)	()
(	) (	_) (_	)	()
(	) (	_) (_	)	()
(	) (	_) (_	)	()
(	) (	_) (_	)	()
(	) (	_) (_	)	()

- 11. By submitting its bid, Bidder is agreeing to meet or exceed the minimum employment goals of 10% minority and 2% women during the term of its contract with the City, or request a waiver of the goals. If a waiver is requested, Bidder must establish good faith efforts towards meeting the goals as set forth in the HRD Instructions for Construction Contracts and the City's Construction Employment Program Ordinance (commonly known as the "Workforce Ordinance") (City Code Section 3-515). Within forty-eight (48) hours after bid opening, the construction contractor shall submit **HRD**Employee Identification Report Form-Rev. 102715 which shall include: the name, home address, job title, sex and race/ethnicity of each person the contractor anticipates will be performing construction labor hours creditable towards the minimum workforce goals applicable to the construction contractor individually.
- 12. Should Bidder fail to meet or exceed the minimum employment goals or otherwise establish that Bidder is entitled to a waiver under circumstances in which Bidder has previously failed to meet or exceed the goals on one or more occasions with the twenty-four month period immediately preceding the completion of the Work under this Bid Form/Contract, Bidder may be suspended from participating, either as a contractor or subcontractor, on any future contract with the City for a period ranging from thirty days to six months as further specified in the Contract Documents. This program is distinguished from the M/WBE Program in that it is not based on company ownership but rather is based on workforce hours instead of a budgetary allocation of work.
- 13. By submitting its bid, Bidder warrants that if its bid should exceed \$300,000.00 and Bidder employs fifty (50) or more people, Bidder has an affirmative action program in place and will maintain the affirmative action program in place for the duration of its contract with the City. Bidder further warrants that it will comply with the affirmative action requirements contained in the General Conditions as incorporated by reference into this Bid Form/Contract.
- 14. Section 15 through Section 18 constitutes the Affidavit of Intended Utilization required to be submitted by Bidders.
- 15. By submitting its bid, Bidder is agreeing to the following: (1) Bidder has made by bid opening a good faith effort to meet the MBE/WBE/DBE goals established for the project; or Bidder will continue to make during the 48 hours after bid opening a good faith effort to meet the MBE/WBE/DBE goals established for the project; and (2) Bidder will timely submit its **00450 HRD 08 Contractor Utilization Plan/Request for Waiver** and **00450.01 Letter of Intent to Subcontract** for each

MBE/WBE listed on the 00450 HRD 08 Construction Contractor Utilization Plan/Request for Waiver;; and (3) Bidder will submit documentation of its good faith efforts to meet the MBE/WBE/DBE goals when requested by the City. Failure to meet these requirements in good faith will result in Bidder forfeiting its bid bond.

PROJECT GOALS:	10%	MBE	8%	WBE _		% DBE	
BIDDER PARTICIPATION:		%	MBE		% W	BE	_ % DBE
16. To the best of Bidder's knowledge, whom Bidder, or Bidder's subcontr the above project: (All firms mure Relations Department)	actors,	present	tly inter	d to cont	ract with	if awarded the	Contract on
A. Name of M/WBE Firm Address Telephone No I.R.S. No Area/Scope of work Subcontract amount							  _
B. Name of M/WBE Firm Address Telephone No I.R.S. No Area/Scope of work Subcontract amount							<del></del>
C. Name of M/WBE Firm Address Telephone No I.R.S. No Area/Scope of work Subcontract amount							  
D. Name of M/WBE Firm Address Telephone No I.R.S. No Area/Scope of work Subcontract amount							
E. Name of M/WBE Firm Address Telephone No I.R.S. No Area/Scope of work Subcontract amount							 
F. Name of M/WBE Firm Address Telephone No I.R.S. No Area/Scope of work							

	bluder
Subcontract amount	

(List additional MBE/WBEs, if any, on additional pages and attach to this form)

- 17. By submitting its bid, Bidder is agreeing it will identify and timely submit within 48 Hours after Bid opening those MBE/WBE subcontractors with dollar amounts and scopes of work, which apply to or exceed the MBE/WBE goals for the Project on the **00450 HRD 08 Contractor Utilization Plan/Request for Waiver.**
- 18. Bidder agrees that failure to meet or exceed the MBE/WBE Goals for the above project will require the Director of Human Relations to recommend disapproval of the bid unless the Director of Human Relations finds the Bidder established good faith efforts towards meeting the goals as set forth in the HRD Forms and Instructions for Construction Projects and the City's MBE/WBE Ordinance.

Business Entity Type:	
() Missouri Corporation () Foreign Corporation () Fictitious Name Registration () Sole Proprietor () Limited Liability Company () Partnership () Joint Venture () Other: (Specify)	BIDDER  Legal name & address of Bidder, person firm, partnership, corporation, or association submitting Bid:  Phone No: Cell No: Facsimile No: Bidder's E-Mail:
	Federal ID. No  I hereby certify that I have authority to execute this document on behalf of Bidder, person, firm, partnership, corporation or association submitting Bid.  By:
	Title: Date:
	(Attach corporate seal if applicable)
NOTARY	
Subscribed and sworn to be	efore me this, 20
My Commission Expires:	

Bidder:

	Bidder:	
A	ACCEPTANCE OF	BID
CITY, by executing this Bid Form/Coincorporates all other Contract Docum		ots Bidder's Bid and this Bid Form/Contract that the Contract between the Parties.
	_	ork in accordance with the Contract Documents a
maximum amount of	Dollars, (\$	_ ). The Contract Price includes:

00412 Unit Prices, included in the Bid, a copy of which is attached

By executing this Bid Form/Contract, CITY accepts Bidder's offer for the Contract Price stated above and this Bid Form/Contract that incorporates all other Contract Documents shall constitute the Contract between the parties

City of Kansas City, Missouri (OWNER or City)

Approved as to form:		
Assistant City Attorney		

I hereby certify that there is a balance, otherwise unencumbered, to the credit of the appropriation to which the foregoing expenditure is to be charged, and a cash balance, otherwise unencumbered, in the treasury, to the credit of the fund from which payment is to be made, each sufficient to meet the obligation hereby incurred.

Director of Finance	(Date)	



# **EXPERIENCE AND REFERENCE SUMMARY**

Project/Contract Numbers:	81000978/1628
•	

Project Title: City Wide Sewer Main Rehabilitation Fiscal Year 2022

Firm's Legal Name	
Mailing Address	
Contact - Name & Email	
Contact – Phone & Fax	

NO.	PROJECT & LOCATION	OWNER NAME & ADDRESS CONTACT & PHONE NUMBER	PROJECT DURATION & DATE COMPLETED	\$ VALUE
1.				
2.				
3.				
4.				
5.				
6.				
7.				
8.				
9.				



# EXPERIENCE AND REFERENCE SUMMARY – CURRENT PROJECTS

I	'	J	ontract Numbers: tle: <u>City Wide Sew</u>	8100978/1628 ver Main Rehabilitation Fiscal Year	2022		
	AS CITY OURI					Page of	
irm's	Legal Name						
[ailing	g Address						
ontac	t – Name & E-Mail						
ontac	t – Phone & Fax						
О.	PROJECT & LOCAT	TION	CONTRACT	OWNER NAME & ADDRESS	LENGTH, DIAMETER &	START DATE	

NO.	PROJECT & LOCATION	CONTRACT AMOUNT/ % COMPLETE	OWNER NAME & ADDRESS CONTACT & PHONE NUMBER	LENGTH, DIAMETER & MATERIAL OF CONSTRUCTION OR DESCRIPTION OF REPAIRS	START DATE
1.					
2.					
3.					
4.					
5.					
6.					
7.					
8.					



# LIST OF EQUIPMENT AND STAFFING AVAILABLE FOR PROJECT

Project/Contract Numbers: 8100978/1628			
Project Title: City Wide Sewer Main Rehabilitation Fiscal Year 2022			
	Page	of	

	EQUIPMENT AVAILABLE FOR CONSTRUCTION (OR ATTACH LIST)		STAFFING BREAKDOWN	NUMBER OF EACH CATEGORY
1.		1.	OFFICE STAFF	
2.		2.	SUPERVISORS	
3.		3.	FIELD STAFF – CREW FOREMEN	
4.		4.	FIELD STAFF – OPERATORS (NOT FOREMEN)	
5.		5.	FIELD STAFF – LABORERS (NOT FOREMEN)	
6.		6.		

### **ADJUSTABLE UNIT PRICES**

Project Nu	mber: <u>81000978 / 1628</u>
Project Title	e: City Wide Sewer Main Rehabilitation
-	FY 2022

NOTE: IN THE EVENT OF DISCREPANCY, UNIT PRICE SHALL GOVERN. The prices shown in this table are "Not To Exceed" Prices and lower prices may be negotiated based upon project scope of work.

TABLE A - Sewer Main Line Repair - CIPP (Cured-In-Place-Pipe) Installation Cost for Complete Manhole to Manhole Segments ONLY - City of Kansas City, MO

(Pricing to be per linear foot)	1 to 149 ft.	150 to 249 ft.	250 to 399 ft.	400 to 599 ft.	600 ft. and above
8" Dia. *					
6.0mm@					
7.5mm@					
10" Dia. *					
6.0mm@					
7.5mm@					
12" Dia. *					
6.0mm@					
7.5mm@					
9.0mm@					
10.5mm@					
12.0mm@					
15" Dia. *					
7.5mm@					
9.0mm@					
10.5mm@					
12.0mm@					
18" Dia.					
9.0mm@					
10.5mm@					
12.0mm@					

13.5mm@			
21" Dia.			
9.0mm@			
10.5mm@			
12.0mm@			
13.5mm@			
24" Dia.			
9.0mm@			
10.5mm@			
12.0mm@			
13.5mm@			
15.0mm@			
16.5mm@			
18.0mm@			
27" Dia.			
15.0mm@			
16.5mm@			
18.0mm@			
30" Dia.			
10.5mm@			
12.0mm@			
13.5mm@			
15.0mm@			
16.5mm@			
18.0mm@			
19.5mm@			
21.0mm@			
32" Dia.			
18.0mm@			
19.5mm@			
21.0mm@			
22.5mm@			
36" Dia.			

10.5mm@				
13.5mm@ 15.0mm@ 16.5mm@ 18.0mm@ 19.5mm@ 21.0mm@ 22.5mm@ 22.5mm@ 24.0mm@ 25.5mm@ 27.0mm@ 28.5mm@ 42" Dia. 12.0mm@ 15.0mm@ 18.0mm@ 21.0mm@ 21.0mm@ 22.5mm@ 22.5mm@ 23.5mm@ 23.5mm@ 23.5mm@ 24.0mm@ 23.5mm@ 33.0mm@ 33.5mm@	10.5mm@			
15.0mm@ 16.5mm@ 18.0mm@ 19.5mm@ 21.0mm@ 22.5mm@ 22.5mm@ 24.0mm@ 25.5mm@ 27.0mm@ 28.5mm@ 42" Dia. 12.0mm@ 18.0mm@ 18.0mm@ 21.0mm@ 48" Dia. 15.0mm@ 22.5mm@ 23.0mm@ 24.0mm@ 23.5mm@ 33.0mm@	12.0mm@			
18.5mm@ 19.5mm@ 21.0mm@ 22.5mm@ 22.5mm@ 24.0mm@ 25.5mm@ 27.0mm@ 28.5mm@ 42" Dia. 12.0mm@ 15.0mm@ 18.0mm@ 21.0mm@ 48" Dia. 15.0mm@ 18.0mm@ 21.0mm@ 22.5mm@ 30.0mm@ 30.0mm@ 33.0mm@ 33.5mm@	13.5mm@			
18.0mm@	15.0mm@			
19.5mm@ 21.0mm@ 22.5mm@ 24.0mm@ 25.5mm@ 27.0mm@ 28.5mm@ 42" Dia. 12.0mm@ 15.0mm@ 18.0mm@ 21.0mm@ 48" Dia. 15.0mm@ 21.0mm@ 22.5mm@ 30.0mm@ 30.0mm@ 33.0mm@ 34.5mm@ 33.0mm@ 33.0mm@ 34.5mm@ 33.0mm@ 33.0mm@ 33.0mm@ 33.0mm@	16.5mm@			
21.0mm@ 22.5mm@ 24.0mm@ 25.5mm@ 27.0mm@ 28.5mm@ 42" Dia. 12.0mm@ 15.0mm@ 18.0mm@ 21.0mm@ 48" Dia. 15.0mm@ 21.0mm@ 22.5mm@ 48" Dia. 48" Dia. 48" Dia. 49" Dia. 40" Dia	18.0mm@			
22.5mm@ 24.0mm@ 25.5mm@ 27.0mm@ 28.5mm@ 42" Dia. 12.0mm@ 15.0mm@ 18.0mm@ 21.0mm@ 48" Dia. 15.0mm@ 18.0mm@ 21.0mm@ 22.5.5mm@ 23.0mm@ 33.0mm@ 33.0mm@ 33.0mm@ 33.0mm@ 33.0mm@ 33.5mm@ 33.5mm@ 33.5mm@ 33.5mm@	19.5mm@			
24.0mm@ 25.5mm@ 27.0mm@ 28.5mm@ 42" Dia.  12.0mm@ 15.0mm@ 18.0mm@ 21.0mm@ 48" Dia.  15.0mm@ 21.0mm@ 22.0mm@ 23.0mm@ 23.5mm@ 23.0mm@ 33.0mm@ 33.0mm@ 33.0mm@ 33.0mm@ 33.0mm@ 33.0mm@	21.0mm@			
25.5mm@ 27.0mm@ 28.5mm@ 42" Dia. 12.0mm@ 15.0mm@ 18.0mm@ 21.0mm@ 48" Dia. 15.0mm@ 21.0mm@ 22.1.0mm@ 22.1.0mm@ 23.0mm@ 24.0mm@ 23.5mm@ 23.0mm@ 33.0mm@ 33.0mm@ 33.0mm@ 33.0mm@ 33.0mm@	22.5mm@			
27.0mm@ 28.5mm@ 42" Dia.  12.0mm@ 15.0mm@ 18.0mm@ 21.0mm@ 48" Dia.  15.0mm@ 18.0mm@ 21.0mm@ 22.0mm@ 23.0mm@ 24.0mm@ 25.5mm@ 27.0mm@ 28.5mm@ 30.0mm@ 33.0mm@ 33.0mm@ 33.0mm@ 33.0mm@ 33.0mm@	24.0mm@			
28.5mm@ 42" Dia.  12.0mm@ 15.0mm@ 18.0mm@ 21.0mm@ 48" Dia. 15.0mm@ 18.0mm@ 21.0mm@ 22.0mm@ 23.0mm@ 23.0mm@ 33.0mm@ 33.0mm@ 33.0mm@ 33.0mm@ 33.0mm@ 33.0mm@ 33.0mm@	25.5mm@			
42" Dia.         12.0mm@         15.0mm@         18.0mm@         21.0mm@         48" Dia.         15.0mm@         18.0mm@         21.0mm@         24.0mm@         25.5mm@         27.0mm@         28.5mm@         30.0mm@         60" Dia.         31.5mm@         33.0mm@         34.5mm@         36.0mm@	27.0mm@			
12.0mm@ 15.0mm@ 18.0mm@ 21.0mm@ 21.0mm@ 48" Dia. 15.0mm@ 18.0mm@ 21.0mm@ 21.0mm@ 224.0mm@ 24.0mm@ 25.5mm@ 27.0mm@ 28.5mm@ 30.0mm@ 30.0mm@ 31.5mm@ 33.0mm@ 34.5mm@ 36.0mm@	28.5mm@			
15.0mm@ 18.0mm@ 21.0mm@  48" Dia. 15.0mm@ 18.0mm@ 21.0mm@ 24.0mm@ 25.5mm@ 25.5mm@ 27.0mm@ 28.5mm@ 30.0mm@ 30.0mm@ 33.0mm@ 34.5mm@ 36.0mm@	42" Dia.			
18.0mm@ 21.0mm@ 48" Dia. 15.0mm@ 18.0mm@ 21.0mm@ 21.0mm@ 24.0mm@ 25.5mm@ 27.0mm@ 28.5mm@ 30.0mm@ 30.0mm@ 31.5mm@ 33.0mm@ 34.5mm@ 36.0mm@	12.0mm@			
21.0mm@  48" Dia.  15.0mm@  18.0mm@  21.0mm@  24.0mm@  25.5mm@  27.0mm@  28.5mm@  30.0mm@  60" Dia.  31.5mm@  34.5mm@  36.0mm@	15.0mm@			
48" Dia.         15.0mm@         18.0mm@         21.0mm@         24.0mm@         25.5mm@         27.0mm@         28.5mm@         30.0mm@         60" Dia.         31.5mm@         34.5mm@         36.0mm@	18.0mm@			
15.0mm@	21.0mm@			
18.0mm@ 21.0mm@ 24.0mm@ 25.5mm@ 25.5mm@ 27.0mm@ 28.5mm@ 30.0mm@ 60" Dia. 31.5mm@ 33.0mm@ 34.5mm@ 36.0mm@	48" Dia.			
21.0mm@ 24.0mm@ 25.5mm@ 27.0mm@ 28.5mm@ 30.0mm@  60" Dia. 31.5mm@ 33.0mm@ 34.5mm@ 36.0mm@	15.0mm@			
24.0mm@ 25.5mm@ 27.0mm@ 28.5mm@ 30.0mm@  60" Dia. 31.5mm@ 33.0mm@ 34.5mm@ 36.0mm@	18.0mm@			
25.5mm@ 27.0mm@ 28.5mm@ 30.0mm@  60" Dia. 31.5mm@ 33.0mm@ 34.5mm@ 36.0mm@	21.0mm@			
27.0mm@ 28.5mm@ 30.0mm@ 60" Dia. 31.5mm@ 33.0mm@ 34.5mm@ 36.0mm@	24.0mm@			
28.5mm@ 30.0mm@ 60" Dia. 31.5mm@ 33.0mm@ 34.5mm@ 36.0mm@	25.5mm@			
30.0mm@ 60" Dia. 31.5mm@ 33.0mm@ 34.5mm@ 36.0mm@	27.0mm@			
60" Dia.  31.5mm@  33.0mm@  34.5mm@  36.0mm@	28.5mm@			
31.5mm@ 33.0mm@ 34.5mm@ 36.0mm@	30.0mm@			
33.0mm@ 34.5mm@ 36.0mm@	60" Dia.			
34.5mm@ 36.0mm@	31.5mm@			
36.0mm@	33.0mm@			
	34.5mm@			
66" Dia.	36.0mm@			
	66" Dia.			

34.5mm@			
36.0mm@			
37.5mm@			
39.0mm@			
40.5mm@			
42.0mm@			
43.5mm@			
45.0mm@			
46.5mm@			
48.0mm@			
49.5mm@			
51.0mm@			
52.5mm@			
54.0mm@			
55.5mm@			
72" Dia.			
37.5mm@			
39.0mm@			
40.5mm@			
42.0mm@			
43.5mm@			
45.0mm@			
46.5mm@			
48.0mm@			
49.5mm@			
51.0mm@			
52.5mm@			
54.0mm@			
55.5mm@			

<sup>\*</sup> Includes bypass pumping costs or access if manhole top must be removed. Table A is per Standard Specification 06010 – Cured-In-Place-Pipe Liner (CIPP).

INVERSION LENGTH Table B – CIPP Service Laterals - City of Kansas City, MO

	< 5 LF	5-20 LF	> 20 LF
4" dia.			
6" dia.			

Table B includes mobilization, line cleaning if necessary, pre-post-construction CCTV, CIPP of the service lateral from the public main line to the R/W line or permanent easement line, and service line connection sealing system (BLD, Epros DrainLCR/MTH full diameter CIPP lateral liner, or approved equal).

Pricing to be per linear foot.

MANHOLE REHABILITATION VERTICAL FOOTAGE - Table C - Manhole Sealing

(48 inch diameter) - City of Kansas City. MO

	(10 men diameter) enj er ramete enj, me							
(Prices to be per Vertical Foot)	Work Orders up to 50 VF		Work Orders 51 to 200 VF		Work Orders over 200 VF			
	Manholes up to 8 VF deep	Manholes > 8 VF	Manholes up to 8 VF deep	Manholes > 8 VF	Manholes up to 8 VF deep	Manholes > 8 VF		
Cementitious								
Ероху								
Cementitious & Epoxy								

MANHOLE REHABILITATION VERTICAL FOOTAGE - Table D – Manhole Sealing (60 inch diameter) - City of Kansas City, MO

(Prices to be per Vertical Foot)	Work Orders up to 50 VF		Work Orders 51 to 200 VF		Work Orders over 200 VF	
	Manholes up to 8 VF deep	Manholes > 8 VF	Manholes up to 8 VF deep	Manholes > 8 VF	Manholes up to 8 VF deep	Manholes > 8 VF
Cementitious						
Ероху						
Cementitious & Epoxy						

### MANHOLE REHABILITATION VERTICAL FOOTAGE - Table E - Manhole Sealing (72 inch diameter) - City of Kansas City, MO

(Prices to be per Vertical Foot)	Work Orders up to 50 VF		Work Orders 51 to 200 VF		Work Orders over 200 VF	
	Manholes up to 8 VF deep	Manholes > 8 VF	Manholes up to 8 VF deep	Manholes > 8 VF	Manholes up to 8 VF deep	Manholes > 8 VF
Cementitious						
Ероху						
Cementitious & Epoxy						

Table C, D, and E is per Standard Specification 03362 – Manhole Cementitious Liner and 03363 – Manhole Epoxy Liner.

### POINT REPAIRS - Table F - Point Repair Pipe installation - City of Kansas City, M

(Pricing to be per	1 to 10 ft.		11 to 50 ft.	
linear foot)	Non Paved	Paved	Non Paved	Paved
8" Dia. to 10" Dia.				
0 to 15 feet deep				
15.1 + feet deep				
12" Dia. to 15" Dia.				
0 to 15 feet deep				
15.1 + feet deep				
18" Dia.				
0 to 15 feet deep				
15.1 + feet deep				

Table F includes mobilization, site work, and replacement and reconnection of the sanitary sewer service line within the trench width and not less than 5 L.F. (whichever is greater) of the service line (matching the size of the existing line). Service lines shall be connected to the main line in accordance with Standard Specification 02505.

Payment for point repairs on pipe diameters greater than 18" or lengths greater than 50 LF will be based on time and materials.

MANHOLES - Table G - New Manhole Construction - City of Kansas City, MO

(Prices to be per Vertical Foot)	48" Diameter Manhole		60" Diameter Manhole		72" Diameter Manhole	
	Manholes up to 8 ft. (each)	additional VF \$ per ft.	Manholes up to 8 ft. (each)	additional VF \$ per ft.	Manholes up to 8 ft. (each)	additional VF \$ per ft.
Non Paved		·				
Paved						

Table G is per Standard Specification 03370 – Sewer Manhole Construction.

### MANHOLES - Table H - Service Laterals in Separated Sewer Areas - City of Kansas City, MO

Unit	Lateral Repair/Replacement Type	Unit Price
Foob	Open Cut Lateral Replacement (Paved)	
Each	Open Cut Lateral Replacement (Paved)	
Each	Open Cut Lateral Replacement (Non Paved)	
Each	CIPP Short Liner Repair (18 Inches)	

Table H is per Standard Specification 06012 - Trenchless Rehabilitation of Sewer Lateral and Main Line to Sewer Lateral Connections and Drawing 06010-1 CIPP Lined Pipe Saddle Connection.

### Table I

In determining the lowest and best bid, please complete the unit price table below using the Unit Cost prices listed above from tables.

NOTE: The Unit Cost price listed below must match the Unit Cost price in Table A exactly.

NOTE:	The Unit Co		isted below must match the Unit Cost price i		
Item No.	Quantity	Unit	Item Description:	Per Unit	Extension
1	7750	L.F.	Install 8-inch CIPP (6mm) - 1 to 149 ft.		
2	8500	L.F.	Install 8-inch CIPP (6mm) - 150 to 249 ft.		
3	10,000	L.F.	Install 8-inch CIPP (7.5mm) - 150 to 249 ft.		
4	31,000	L.F.	Install 8-inch CIPP (6mm) - 250 to 399 ft.		
5	30,000	L.F.	Install 8-inch CIPP (7.5mm) - 250 to 399 ft.		
6	2800	L.F.	Install 8-inch CIPP (6mm) - 400 to 599 ft.		
7	3300	L.F.	Install 10-inch CIPP (7.5mm) - 1 to 149 ft.		
8	13,500	L.F.	Install 10-inch CIPP (7.5mm) - 150 to 249 ft.		
9	32,500	L.F.	Install 10-inch CIPP (6mm) - 250 to 399 ft.		
10	2900	L.F.	Install 12-inch CIPP (7.5mm) - 1 to 149 ft.		
11	10,000	L.F.	Install 12-inch CIPP (9mm) - 250 to 399 ft.		
12	5500	L.F	Install 12-inch CIPP (10.5mm) - 250 to 399 ft.		
13	5200	L.F.	Install 15-inch CIPP (12mm) - 250 to 399 ft.		
14	1850	L.F.	Install 18-inch CIPP (13.5mm) – 1 to 149 ft.		
15	1100	L.F.	Install 18-inch CIPP (13.5mm) - 150 to 249 ft.		
16	7300	L.F.	Install 21-inch CIPP (13.5mm) - 150 to 249 ft.		
17	3300	L.F.	Install 24-inch CIPP (18mm) - 150 to 249 ft.		
18	1900	L.F.	Install 27-inch CIPP (18mm) - 150 to 249 ft.		
19	500	L.F.	Install 30-inch CIPP (21mm) - 1 to 149 ft.		
20	850	L.F.	Install 33-inch CIPP (21mm) - 150 to 249 ft.		
21	120	L.F.	Install 33-inch CIPP (21mm) - 250 to 399 ft.		
22	370	L.F.	Install 42-inch CIPP (21mm) - 250 to 399 ft.		
23	230	L.F.	Install 48-inch CIPP (30mm) - 150 to 249 ft.		
24	240	L.F.	Install 72-inch CIPP (51mm) - 150 to 249 ft.		
25	30	L.F.	4" CIPP Service Laterals (6-20 LF)		
26	30	L.F.	6" CIPP Service Laterals (6-20 LF)		
27	250	L.F.	Point Repair Paved 8" to 10" Diameter (0 to 15 feet deep) - 1 to 10 feet		
28	250	L.F.	Point Repair Non Paved 8" to 10" Diameter (0 to 15 feet deep) - 1 to 10 feet		
29	200	L.F.	Point Repair Paved 12" to 15" Diameter (0 to 15 feet deep) - 1 to 10 feet		

30	200	L.F.	Point Repair Non Paved 12" to 15" Diameter (0 to 15 feet deep) - 1 to 10 feet		
31	50	L.F.	Point Repair Paved 12" to 15" Diameter (0 to 15 feet deep) - 1 to 10 feet		
32	3	Each	New Manhole Construction 48" Diameter (up to 8 feet deep) - Paved		
33	3	Each	New Manhole Construction 60" Diameter (up to 8 feet deep) – Paved		
34	10	Each	Open Cut Lateral Replacement (Non Paved)		
35	10	Each	Open Cut Lateral Replacement (Paved)		
36	120	Each	CIPP Short Liner Repair (18 inch) for separated sewer areas		
			See Paragraph 4 of 00410 – Construction Bid Form	Sum	\$



# **BID BOND**

Project/Contract Number 81000978/1628

Project Title City Wide Sewer Main Rehabilitation Fiscal Year 2022

KANSAS CITY M I S S O U R I	Bond Number
Surety, hereby bind themselves, thei	SENTS: That of of as Principal, and as ir heirs, executors, administrators, successors and assigns, jointly onts unto KANSAS CITY, MISSOURI, a constitutionally chartered he sum of
lawful money of the United States.	
WHEREAS, Principal is herewith subr referenced project,	mitting its Bid to enter into a contract with Kansas City for the above
Principal will, within the time required, secure the performance of the terms labor and material furnished in the probligation shall be void; otherwise the amount of this bond as liquidated darevent shall the Surety's liability exceed	his obligation is such that if the Principal is awarded the contract the enter into a contract and give a good and sufficient surety bonds to and conditions of the contract and for the prompt payment of all osecution thereof as required by the contract documents, then this e Principal and Surety will immediately pay unto the Obligee the full mages for failure to fulfill the conditions of this obligation, but in no d the penal sum hereof.  day of
	BIDDER AND PRINCIPAL
	Name, address and facsimile number of Bidder and Principal
	I hereby certify that I have authority to execute this document on behalf of Bidder and Principal.
	By:
	Title:

(Attach corporate seal if applicable)		
SURETY		
Name, ad	dress and facsimile number of Surety:	
on behalf better; (3) Holding ( Federal B published Managem the Treas	rertify that (1) I have authority to execute this document of Surety; (2) Surety has an A.M. Best rating of A- or Surety is named in the current list of "Companies Certificates of Authority as Acceptable Sureties on Bonds and as Acceptable Reinsuring Companies" as in Circular 570 (most current revision) by the Financia ent Service, Surety Bond Branch, U.S. Department of cury; and (4) Surety is duly licensed to issue bonds in of Missouri and in the jurisdiction in which the Project is	
Ву:		
Title:		

### **HRD INSTRUCTIONS**

### FOR CONSTRUCTION CONTRACTS

### PART A. MINORITY/WOMEN BUSINESS ENTERPRISE REQUIREMENTS

### I. City's MBE/WBE Program.

- A. The City has adopted a Minority/Women Business Enterprise ("MBE/WBE") Program (Sections 3-421 through 3-469, Code of Ordinances) (the "Program") to implement the City's policy of supporting the fullest possible participation in City contracts and change orders of firms owned and controlled by minorities and women. Each construction contract may have an MBE and/or WBE goal for participation. An MBE or WBE goal is a numerical objective the City has set for the contract that may be awarded pursuant to these bid specifications. Goals are stated as a percentage of contract dollars. For example, if an MBE goal for a contract is 10% and a Bidder submits a bid of \$100,000, the goal for MBE participation would equal \$10,000. The specific MBE/WBE goals on this contract are set forth elsewhere in the bid specifications.
- B. These Human Relations Department ("HRD") Forms & Instructions are part of the BIDDING DOCUMENTS and CONTRACT DOCUMENTS as defined in the General Conditions. By submitting a Bid, the Bidder agrees, as a material term of the contract, to carry out the City's MBE/WBE Program by making good faith efforts to include certified MBE/WBEs in the contract work to the extent of the goals listed for the contract and to the fullest extent consistent with submitting the lowest and best bid to the City. Bidder agrees that the Program is incorporated into this document and agrees to follow the Program. Although it is not a requirement that a Bidder in fact meet or exceed both the MBE and WBE Goals, it is a requirement for approval of the Bid that a Bidder objectively demonstrate to the City that good faith efforts have been made to meet the Goals. Bidders must attempt to meet both the MBE and WBE goals and request a waiver if either is not met.
- C. The following HRD Forms are attached and must be used for MBE/WBE submittals:
  - 1. Contractor Utilization Plan/Request for Waiver (HRD Form 8); and
  - 2. Letter of Intent to Subcontract (HRD Form 00450.01); and
  - 3. Timetable for MBE/WBE Utilization (HRD Form 10); and
  - 4. Request for Modification or Substitution (HRD Form 11); and
  - 5. Contractor Affidavit for Final Payment (Form 01290.14); and
  - 6. Subcontractor Affidavit for Final Payment (Form 01290.15).

Warning: The City only gives MBE/WBE credit for a Bidder's use of City certified MBE/WBEs. A certified MBE/WBE firm is a firm that has been certified by the City's Human Relations Department as such. An MBE/WBE firm must be certified before the date on which the contractor utilization plan is due. Certified MBEs and WBEs are listed in the M/W/DBE Kansas City Mo. Online Directory, which is available on the City's website at www.kcmo.org. Before a Bidder submits a bid, Bidder should contact HRD and consult the directory to make sure any firm proposed for use for MBE/WBE participation has been certified.

### II. Required Submissions Following Bid Opening.

- A. Bidder must submit the following documents within forty-eight (48) hours of bid opening:
  - 1. Contractor Utilization Plan/Request for Waiver (HRD Form 8). This form states a Bidder's plan to use specific certified MBE/WBEs in the performance of the contract and includes the following:
    - a. The work to be performed by each MBE/WBE and the amounts each is to be paid for the work; and
    - b. The name, address, race or ethnic origin, gender and employer identification number or social security number of each MBE/WBE that will perform the work.
    - c. An automatic request for waiver in the event Bidder has not met or exceeded the MBE and/or WBE goals for the contract but believes that it has made good faith efforts to meet or exceed the goals and desires a waiver of the goals. If a waiver is requested, HRD will examine the Bidder's documentation of good faith efforts and make a recommendation to grant or deny the waiver. HRD will recommend a waiver be granted only if the Bidder has made good faith efforts to obtain MBE/WBE participation.
  - 2. Letter(s) of Intent to Subcontract (HRD Form 00450.01). A letter must be provided from each MBE/WBE listed on the Contractor Utilization Plan. These letters verify that the MBE/WBE has agreed to execute a formal agreement for the work and indicate the scope of work to be performed and the price agreed upon for the work.

### III. Required Submission when Requested by City.

- A. Bidder must submit the following documents when requested by City:
  - 1. Timetable for MBE/WBE Utilization (HRD Form 10).
  - 2. Documentation of good faith efforts.

### IV. Required Monthly Submissions during term of Contract.

- A. Bidder must submit the following document on a monthly basis if awarded the contract:
  - 1. **M/WBE Monthly Utilization Report.** This report must be submitted to the Director by the 15<sup>th</sup> of each month. Failure to submit timely reports may result in delays in processing of current and future contract approvals and payment applications. The preferred method of submission of this report is through the B2GNow Diversity Management System (B2GNow) HRD Form 00485.01 may be submitted in lieu of the B2GNow system under certain conditions, with the consent of HRD.

### V. Required Submittals for Final Contract Payment.

- A. Contractor must submit the following documents with its request for final payment under the contract:
  - 1. Contractor Affidavit for Final Payment (Form 01290.14)
  - 2. Subcontractor Affidavit(s) for Final Payment (Form 01290.15)

3. Final B2GNow Monthly Contract Audit Report with all payment audits confirmed.

4.

### VI. Additional Submittals.

A. Contractor may be required to make additional submittals during the term of the Contract, including **Request for Modification or Substitution (HRD Form 11)**. Refer to Section IX, Modification of the Contractor Utilization Plan or Substitution of an MBE/WBE, for additional instructions on when this form must be submitted.

### VII. MBE/WBE Participation Credit.

- A. The following shall be credited towards achieving the goals:
  - 1. The total contract dollar amount that a prime contractor has paid or is obligated to pay to a subcontractor that is a certified MBE or WBE, except as otherwise expressly provided for herein.
  - 2. The total contract dollar amount that a prime contractor that is a certified MBE or WBE performed itself.
  - 3. Sixty percent (60%) of the total dollar amount paid or to be paid by a prime contractor to obtain supplies or goods from a supplier who is a certified MBE or WBE.
  - 4. Ten percent (10%) of the total dollar amount paid or to be paid by a prime contractor to obtain supplies or goods from a supply broker who is a certified MBE or WBE.
  - 5. One hundred percent (100%) of the total dollar amount paid or to be paid by a prime contractor to a manufacturer of construction supplies who is a certified MBE or WBE.
  - 6. Subcontractor participation with a lower tier MBE/WBE subcontractor using one of the above methods of participation.
- B. **NO CREDIT**, however, will be given for the following:
  - 1. Participation in a contract by a MBE or WBE that does not perform a commercially useful function as defined by the Program; and
  - 2. Any portion of the value of the contract that an MBE or WBE subcontractor subcontracts back to the prime contractor or any other contractor who is not a qualified MBE/WBE; and
  - 3. Materials and supplies used on the contract unless the MBE/WBE is responsible for negotiating the price, determining quality and quantity, ordering the materials and installing (where applicable) and paying for material itself; and
  - 4. Work performed by an MBE or WBE in a scope of work other than that in which the MBE or WBE is currently certified.

### VIII. Methods for Securing Participation of MBE/WBEs and Good Faith Efforts.

A. A bidder is required to make good faith efforts to achieve the MBE/WBE goals. Good faith efforts are efforts that, given all relevant circumstances, a Bidder actively and aggressively seeking to meet the goals can reasonably be expected to make. Good faith efforts must be made before the Bidder submits a Contractor Utilization Plan, in other

- words, within 48 hours of bid opening. However, efforts made to increase participation of MBEs and WBEs following submission of the CUP can be considered as evidence of good faith efforts to meet the goals.
- B. In evaluating good faith efforts, the Director of HRD will consider whether the Bidder has performed the following, along with any other relevant factors:
  - 1. Advertised for at least 15 calendar days prior to the bid or proposal due date opportunities to participate in the contract in general circulation media, trade and professional association publications, small and minority business media, and publications of minority and women's business organizations which are included in a list along with their current contact information identified on the directory as the list of publications available to publish such advertisements, which list shall be updated by HRD no less than every three (3) month.
  - 2. Sent written notices at least fifteen (15) calendar days prior to the bid or proposal due date containing the information required in section (9) below, by certified mail, e-mail, or facsimile, to at least 80% of MBEs and WBEs which are included in a list along with their contact information identified on the directory as the list of organizations available to receive such notices, which list shall be updated by HRD no less than every three (3) months.
  - 3. Sent written notices, containing the information required by section (9) below, by certified mail, e-mail or facsimile, to at least 80% of MBEs and WBEs listed on the directory certified in the applicable scopes of work for the particular bid soliciting their participation in the contract at least 15 calendar days prior to the bid or proposal due date.
  - 4. Attempted to identify portions of the work for qualified MBE and/or WBE participation in order to increase the likelihood of meeting the goals, including breaking down contracts into economically feasible units that take into consideration the capacity of available MBE/WBEs appearing on the HRD directory.
  - 5. At any time prior to submission of the CUP or submittal of a request for modification of a CUP, requested assistance in achieving the goals from the director and acted on the director's recommendations.
  - 6. Conferred with certified MBEs and WBEs which inquired about or responded to the bid solicitation and explained to such MBEs and WBEs the scope and requirements of the work for which their bids or proposals were solicited, and if not all certified MBEs and WBEs in the particular scopes listed on the directory have inquired about or responded to the bid solicitation for each scope of work, then contact by certified mail, e-mail or telephone the greater of ten (10) or 80% of additional certified MBEs and WBEs in the particular scopes of work listed on the directory and offer to confer with such MBEs and WBEs for such particular scope of work and request such MBEs and WBEs to submit a proposal.
  - 7. Attempted to negotiate in good faith with certified MBEs and WBEs which responded to the bid solicitation or those certified MBEs and WBEs that were conferred with as contemplated in section (6) above, and other qualified MBEs and WBEs, at the option of the bidder, proposer, or contractor, as applicable, to perform specific subcontracts,

- not rejecting them as unqualified without sound reasons based on a thorough investigation of their capabilities by the bidder, proposer, or contractor; in the event an MBE or WBE is the low bid, but rejected as unqualified, the bidder, proposer, or contractor and the director or board, as applicable, shall provide sound reasons for rejecting such MBE or WBE.
- 8. Attended pre-bid meeting when such meetings were indicated in the solicitation of bids or otherwise by the bidder, proposer, or contractor, as applicable or by the director provided the director provides written direction to the bidder, proposer, or contractor at the time the goals are recommended.
- 9. Written notices and advertisements to be provided pursuant to sections (1), (2) and (3) above shall include the following information:
  - a. The bid due date:
  - b. The name of the project;
  - c. The address or general location of the project;
  - d. The location of plans and specifications for viewing;
  - e. Contact information of the prime contractor;
  - f. A general description of the scopes of work that are the subject of the solicitation;
  - g. The goals established for the applicable contract, and if the goals are still subject to board approval, then a statement that the goals as stated are preliminary and are subject to board approval;
  - h. If the project or any portion of the project is subject to prevailing wage then a statement that all or a portion of the project will be subject to prevailing wage, as applicable; and if only a portion of the scopes are subject to prevailing wage, then identification of such scopes provided that such scopes are known as of the time of bid solicitation;
  - i. The date and time of any pre-bid meeting(s), if any, which have been scheduled by the bidder, proposer, contractor or developer as of the bid solicitation; and
- Any other information deemed relevant by the bidder, proposer, contractor or developer, as applicable, or the director to the extent the director provides written direction to the bidder, proposer, contractor or developer of such additional information at the time the goals are recommended by the director. 8. Within five (5) working days after drawing the bid specifications, sent certified letters, verifiable e-mails or proof of facsimiles to certified MBEs and WBEs listed in the M/W/DBE Kansas City Mo. Online Directory.
- C. A Bidder may be required to give the City documentation to prove that it made good faith efforts. The Bidder will be contacted by the City with further instructions about when this documentation must be submitted.

### IX. Modification of the Contractor Utilization Plan or Substitution of an MBE/WBE.

A. After bid opening, a Bidder or Contractor may need to substitute an MBE and/or WBE or

request that the amount of MBE/WBE participation listed in its Contractor Utilization Plan be modified. Bidder or Contractor must file a **Request for Modification or Substitution** (HRD Form 11) prior to actual substitution and within a reasonable time after learning that a modification or substitution is necessary. The Director may approve substitutions or modifications and upon approval, the modifications and substitutions will become an amendment to the Contractor Utilization Plan. Modifications or substitutions may be approved when:

- 1. The Director finds that the Bidder or Contractor made and provided evidence of good faith efforts to substitute the MBE/WBE listed on the Contractor Utilization Plan with other certified MBE/WBEs for the scope of work or any other scope of work in the contract; and
- 2. The Bidder or Contractor has not attempted intentionally to evade the requirements of the program and it is in the best interests of the City to allow a modification or substitution; and
- 3. The Director also finds one of the following:
  - a. The listed MBE/WBE is non-responsive or cannot perform; or
  - b. The listed MBE/WBE has increased its previously quoted price to the bidder, proposer or contractor without a corresponding change in the scope of the work; or
  - c. The listed MBE/WBE has committed a material default or breach of its contract with the contractor; or
  - d. Requirements of the scope of work of the contract have changed and render subcontracting not feasible or not feasible at the levels required by the goals established for the contract; or
  - e. The listed MBE/WBE is unacceptable to the contracting department; or
  - f. The listed MBE/WBE thereafter had its certification revoked; or
- B. A modification shall not be made unless the modification or substitution has first been requested and approved by the Director. Once a modification has been made, a Construction Contractor Employee Identification Report (HRD Form 0485.04) for the newly approved subcontractor must be submitted at least ten (10) days prior to the approved subcontractor commencing work on a City contract.

#### X. Appeals.

- A. In conformance with the Act, appeals may be made to the City Fairness in Construction Board or Fairness in Professional Services and Goods Board on the following:
  - 1. The grant or denial of a Request for Waiver;
  - 2. Substitution for an MBE/WBE listed on a Contractor Utilization Plan;
  - 3. Modification of the percentage of MBE/WBE participation on a Contractor Utilization Plan;
  - 4. Liquidated Damages;

- 5. The amount of MBE/WBE credit the Contractor may receive for MBE/WBE participation identified in the contractor utilization plan.
- B. Any appeal must be filed in writing with the Director within fifteen (15) calendar days of notice of the determination. Mailing, faxing, personal delivery or posting at HRD of determinations shall constitute notice. The appeal shall state with specificity why the Bidder or Contractor believes the determination is incorrect
- C. Failure to file a timely appeal shall constitute a waiver of a Bidder's or Contractor's right to appeal such determination and such person shall be estopped to deny the validity of any determination which could have been timely appealed.

#### XI. Access to Documents and Records.

- A. By submitting a Bid, each Bidder agrees to permit the City, its duly authorized agents or employees, access at all reasonable times to all books and business records of Bidder as may be necessary to ascertain compliance with the requirements of this document and the Act, within ten (10) calendar days of the date of the written request.
- B. All Bidders agree to cooperate with the contracting department and HRD in studies and surveys regarding the MBE/WBE program.

#### XII. Miscellaneous.

- A. A Bidder or Contractor shall bear the burden of proof with regard to all issues on appeal.
- B. In the event of any conflict between this document and the Program, the provisions of the Program shall control. The terms used in this document are defined in the Program.
- C. Oral representations are not binding on the City.
- D. The City Council may waive the requirements of this document and the Program and award the contract to the lowest and best bidder if the City Council determines a waiver is in the best interests of the City.
- E. The Director may grant extensions of time to Bidders to submit Letters of Intent to Subcontract (HRD Form 00450.01).

#### XIII. Liquidated Damages – MBE/WBE Program.

A. If Contractor fails to achieve the MBE/WBE goals stated in its Contractor Utilization Plan, as amended, the City will sustain damages, the exact extent of which would be difficult or impossible to ascertain. Therefore, in order to liquidate those damages, the monetary difference between either (1) the amount of the MBE/WBE goals set forth in the Contractor Utilization Plan, as amended, or (2) the goals established (whichever is lower) and the amount actually paid to qualified MBEs and WBEs for performing a commercially useful function will be deducted from the Contractor's payments as liquidated damages. In determining the amount actually paid to qualified MBEs and WBEs, no credit will be given for the portion of participation that was not approved by the Director, unless the Director determines that the Contractor acted in good faith. No deduction for liquidated damages will be made when, for reasons beyond the control of the Contractor, the MBE/WBE participation stated in the Contractor Utilization Plan, as amended and approved by the Director is not met.

#### PART B. CONSTRUCTION EMPLOYMENT PROGRAM REQUIREMENTS

**IMPORTANT**: This Part B is applicable to City construction contracts estimated by the City prior to solicitation as: (1) requiring more than 800 construction labor hours and (2) valued in excess of \$300,000.00. This program is distinguished from the M/WBE Program in that it is based on workforce hours of the Bidder and *all* its participating subcontractors rather than the actual contract value of work. The instructions herein detail the specifics related to this program. This program is in *addition* to the M/WBE program.

#### I. City's Construction Employment Program.

- A. The City has adopted a Construction Employment Program (Sections 3-501 through 3-525, Code of Ordinances) (the "Workforce Program" or "Program") to implement the City's policy of supporting the fullest possible utilization of minority and women workers in the construction industry.
- B. The minimum workforce goals are currently set by ordinance at 10% for minorities and 2% for women. These goals are separate from M/WBE goals. Public recognition may be provided if the bidder achieves at least twice the minimum participation.
- C. Construction contracts subject to the Workforce Program and the company-wide and project-specific workforce goals ("workforce goals") are those contracts to construct, reconstruct, improve, enlarge or alter any fixed work that is estimated by the City prior to solicitation to: (1) require more than 800 construction labor hours, (2) has estimated costs that exceed \$300,000.00, and (3) involve the expenditure of public funds.
- D. The successful bidder may meet company-wide goals by counting the bidder's utilization of minorities and women throughout the Kansas City metropolitan statistical area. . In addition, the successful Bidder is responsible to ensure that it and its subcontractors cumulatively make good faith efforts to meet project-specific goals for utilization of minorities and women.
- E. These Human Relations Department ("HRD") Forms & Instructions are part of the BIDDING DOCUMENTS and CONTRACT DOCUMENTS as defined in the General Conditions. By submitting a Bid, the Bidder agrees, as a material term of the contract, to carry out the City's Construction Employment Program by making good faith efforts to utilize minority and women workers to the fullest extent consistent with submitting the lowest and best bid to the City. Bidder agrees that the Program is incorporated into this document and agrees to follow the Program. Although it is not a requirement that a Bidder in fact meet or exceed the construction employment goals to receive approval from HRD, a Bidder not doing so is required to objectively demonstrate to HRD that good faith efforts have been made.
- F. The following HRD Forms are to be used for Construction Employment Program submittals:

- 1. Project Workforce Monthly Report (HRD Form 00485.02)
- 2. Company-Wide Workforce Monthly Report (HRD Form 00485.03)

#### II. Required Submissions.

A. Within forty-eight (48) hours after bid opening, the construction contractor shall submit the **Construction Employee Identification Report** (HRD Form 00485.03) and shall include: the name, home address, job title, sex and race/ethnicity of each person working for the Prime. The individuals to be listed on the form are those which the construction contractor *anticipates* will be performing construction labor hours creditable towards the minimum workforce goals applicable to the construction contractor individually.

The following circumstances also require the submission of a Construction Employee Identification Report:

- a. Prior to contract execution for those City construction contracts awarded pursuant to a request for proposals (RFP), the construction contractor shall submit a **Construction Employee Identification Report** (HRD Form 00485.03).
- At least ten (10) days prior to the date upon which any subcontractor is to commence work under a City construction contract, the Prime shall submit a Construction Employee Identification Report (HRD Form 00485.03) for the subcontractor.
- B. The HRD Director has established the B2GNow Diversity Management System ("B2GNOW") (an online reporting tool) as the preferred method for fulfilling reporting requirements of the Workforce Program. The HRD Director will allow paper submission of the following HRD Forms in lieu of on-line submission if the on-line submission process presents a hardship to the contractor:
  - 1. Project-Specific Workforce Monthly Report (HRD Form 00485.02)
  - 2. Company-Wide Workforce Monthly Report (HRD Form 00485.03)
- C. Bidder must submit the following documents through B2GNow or in paper format on a monthly basis if awarded the contract:
  - 1. **Project Workforce Monthly Report (HRD Form 00485.02).** This report is contract specific. This report must be submitted to the Director by the 15<sup>th</sup> of each month for the Contractor and each subcontractor. It will be utilized to report the Contractor's own workforce compliance data with regard to the City's construction contract. Failure to submit timely reports may result in delays in processing of current and future contract approvals and payment applications.
  - 2. Company-Wide Workforce Monthly Report (HRD Form 00485.03). This report is not contract specific; it is used to report on the utilization of women and minorities, by trade, company-wide. This report must be submitted to the Director by the 15<sup>th</sup> of each month. It will be utilized to report the Contractor's own workforce compliance data with regard to every contract (both privately and publicly funded) that the

Contractor has in progress throughout the Kansas City Metropolitan Statistical Area. Failure to submit timely reports may result in delays in processing of current and future contract approvals and payment applications.

#### III. Submittal Required for Final Contract Payment.

A. The final Project Workforce Monthly Report(s) and Company-Wide Workforce Monthly Report must be submitted before final payment will be made and/or retainage released. Contractor shall note the submittal of the final reports by notation in the box entitled "Final Report"

#### IV. Methods for Securing Workforce Participation and Good Faith Efforts.

- A. A bidder is required to make good faith efforts to achieve the construction employment goals and ensure its subcontractors are making good faith efforts to achieve the construction employment goals. If a Bidder or its subcontractors will be unable to secure enough minority and female participation to meet or exceed the construction employment goals, a bidder must, within a reasonable time after so learning, request a waiver or modification of the goals by the Director of HRD. The Director will request evidence of the Bidder's and its' subcontractors' good faith efforts to meet the goals. The Director will examine the Bidder's request and the Bidder's documentation of good faith efforts for itself and its subcontractors. The Director will examine the Bidder's request and the Bidder's documentation of good faith efforts and grant or deny a waiver or modification. The Director will grant a waiver or modification only if the Bidder has made good faith efforts to secure minority and female participation.
- **IMPORTANT:** The Bidder's subcontractors on a city construction contract must meet the workforce goals collectively. The bidder is responsible to ensure the subcontractors make good faith efforts to meet the workforce goals. Bidders are required to include language in its subcontracts that ensure the subcontractors make good faith efforts to meet or exceed the workforce goals.
- B. In evaluating good faith efforts, the Director will consider whether the Bidder and its subcontractors have performed the following:
  - 1. For those bidders that are not signatories to a collective bargaining agreement with organized labor:
    - a. Requested in writing the assistance of the Director with respect to efforts to promote the utilization of minorities and women in the workforce and acted upon the Director's recommendations; and
    - b. Advertised in minority or women trade association newsletters and/or minority or women owned media at least 15 calendar days prior to the utilization of any construction services on the city construction contract and used terminology that sufficiently describes the work available, the pay scale, the application process, and anything else that one might reasonably be expected to be informed of relevant to the position being advertised; and
    - c. Maintained copies of each advertisement and a log identifying the publication and date of publication; and

- d. Conducted real and substantial recruitment efforts, both oral and written, targeting resident, minority and women community-based organization, schools with a significant minority student population, and training organizations serving the recruitment area; and
- e. Established and maintained a current list of resident, minority and women recruitment sources, providing written notification to the recruitment sources of available employment opportunities, and maintained records of the notices submitted to the organizations and any responses thereto; and
- f. Maintained a current file for the time period of the city construction contract with the name, address, and telephone number of each resident, minority and woman job applicant, the source of the referral, whether or not the person was hired, and in the event that the applicant was not hired, the reason therefore; and
- g. Promoted the retention of minorities and women in its workforce with the goals of achieving sufficient annual hours for minorities and women to qualify for applicable benefits; and
- h. Required by written contract that all subcontractors comply with the above efforts.
- 2. For those bidders that are signatories to collective bargaining agreements with organized labor:
  - a. Requested in writing from each labor union representing crafts to be employed that:
    - i. the labor union make efforts to promote the utilization of residents of the City, minorities and women in the workforce; and
    - ii. the labor union identify any residents of the City, minorities and women in its membership eligible for employment; and
  - b. Collaborated with labor unions in promoting mentoring programs for journeypersons intended to assist minorities and women in increasing retention with the goals of achieving sufficient annual hours to qualify for applicable benefits; and
  - c. Maintained a current file with the name, address, and telephone number of each resident, minority and women worker identified by the labor union, whether or not the person was hired, and in the event the person was not hired, the reason therefore.
  - d. To the extent the good-faith efforts applicable to bidders that are signatories to collective bargaining agreements with organized labor conflict with the procedures implemented by the bidder in order to comply with the relevant bargaining agreement, the bidder shall substitute other procedures as may be approved by the Director in writing, in order to accomplish the purpose and intent of this section.
- C. In the event workforce goals are not met or there is anticipation that goals will not be met,

a Bidder will be required to give the City documentation to prove that it and/or it s subcontractors made good faith efforts. The Bidder will be contacted by the City with further instructions about when this documentation must be submitted.

#### V. Access to Documents and Records.

- A. By submitting a Bid, each Bidder agrees to permit the City, its duly authorized agents or employees, access at all reasonable times to all books and business records of Bidder as may be necessary to ascertain compliance with the requirements of this document and the Program, within ten (10) days of the date of the written request. Each bidder further agrees to require, if awarded the contract, that every subcontractor permit the City the same access to documents and records.
- B. All Bidders agree to cooperate with the contracting department and HRD in studies and surveys regarding the construction employment program.

#### VI. Appeals.

- A. In conformance with the Program, appeals may be made to the Construction Workforce Board on the following:
  - 1. Determinations by the Director that a contractor did not meet the construction employment goals and did not make a good faith effort to meet the goals;
  - 2. Recommendations by the Director to assess liquidated damages;
  - 3. Recommendation by the Director that a contractor be declared ineligible to receive any city construction contract for a period of time up to one year.
- B. Any appeal must be filed in writing with the Director within ten (10) working days of notice of the recommendation or determination. The appeal shall state with specificity why the Bidder or Contractor believes the recommendation or determination is incorrect.
- C. Failure to file a timely appeal shall constitute a waiver of a Bidder's or Contractor's right to appeal such determination or recommendation and such person shall be estopped to deny the validity of any order, determination, recommendation or action of HRD which could have been timely appealed.

#### VII. Miscellaneous.

- A. A Bidder or Contractor shall bear the burden of proof with regard to all issues on appeal.
- B. The successful bidder may be required to meet with the Director of HRD or the Director's designee for the purpose of discussing the construction employment program, the bidder's efforts to realize the goals, and any other problems and/or issues affecting the realization of the goals or the program in general.
- C. In the event of any conflict between this document and the Program, the provisions of the Program shall control. The terms used in this document are defined in the Program.
- D. Oral representations are not binding on the City.

#### VIII. Failure to Meet Workforce Goals

A. If Contractor or its subcontractors fail to achieve the construction employment goals or make good faith efforts to achieve those goals without having previously obtained a waiver

or modification of those goals, the City will sustain damages, the exact extent of which would be difficult or impossible to ascertain. These damages are magnified if the failure to abide by the requirements of the Workforce Program is recurring. Therefore, if the directory finds that the contractor or subcontractor have not met, or made good faith efforts to meet, the construction employment goals for any quarter, the director may:

- 1. Assess liquidated damages against the construction contractor, as specified in the city construction contract;
- 2. Require the contractor to attend mandatory training, as specified in the construction contract;
- 3. Declare the contractor ineligible to receive any city construction contract or participate as a subcontractor under any city construction contract for a period of time up to six months, as specified in the construction contract.

#### IX. First Source Program

- A. The City has established a labor force recruiting program intended to assist contractors in identifying, interviewing and hiring qualified job applicants residing in Kansas City, Missouri. While the contractor awarded a City construction contract is not prohibited from hiring persons residing outside Kansas City, Missouri, the recruiting resource provided for herein (the "First Source Program") must be utilized by the contractor subject to the construction employment goals as set forth in this **PART B, CONSTRUCTION EMPLOYMENT PROGRAM REQUIREMENTS**.
- B. The City utilizes the services of the Full Employment Council, Inc., to administer the First Source Program. The contractor shall contact the Full Employment Council within 48 hours of contract award, regardless of whether the contractor has any hiring needs at that time, and within 48 hours following any job vacancy which the contractor reasonably anticipates filling during the term of the City construction contract. The contractor shall comply with the First Source Program requirements as implemented by the Full Employment Council unless otherwise excused in writing by the Director of HRD for good cause shown. To ensure compliance with the First Source Program, the contractor shall contact those persons at the Full Employment Council responsible for administering the program, which may be identified by visiting their website at <a href="https://www.feckc.org">www.feckc.org</a> and clicking on the link for KCMO First Source Hiring Program. The contractor shall not hire any individual to provide construction services on a City construction contract unless the contractor has met the requirements of the First Source Program.
- C. The contractor shall require that its subcontractors utilize the First Source Program to the same extent that the contractor is required to do so, and shall incorporate the requirements of this Section IX into every subcontract. Every subcontractor shall be required to contact the Full Employment Council within 48 hours of subcontract award, regardless of whether the subcontractor has any hiring needs at that time, and within 48 hours following any job vacancy which the subcontractor reasonably anticipates filling during the term of their subcontract on a City construction project.

# CONTRACTOR UTILIZATION PLAN/REQUEST FOR WAIVER

Pro	roject /Contract Number <u>8</u>	1000978/1628	
Pro	roject Title <u>City Wide Sewe</u>	er Main Rehabilitation Fiscal Y	Year 2022
	(Dep	artment Project)	Department
		(Bidder/Proposer)	
ST	TATE OF	)	
CO	OUNTY OF	)	
fol	I, llows:	, of lawfu	al age and upon my oath state as
1.	submittal requirements or	n the above project and the Moser listed below. It sets out	with the provisions of the MBE/WBE MBE/WBE Program and is given on the Bidder/Proposer's plan to utilize
2.		lize a minimum of the fol	WBE. Bidder/Proposer percentages of MBE/WBE
	BIDDER/PROPOSE	R PARTICIPATION:	% MBE% WBE
3.	will meet or exceed th warrants that it will uti described in the applica	e above-listed Bidder/Propo lize the M/WBE subcontract able Letter(s) of Intent to S	utilization Bidder/Proposer warrants ser Participation. Bidder/Proposer ctors to provide the goods/services Subcontract, copies of which shall rms <u>must</u> <u>currently</u> be certified by
	Address Telephone No.		

	Address											
	Telephone N	0										
	I.R.S. No.											
c.	Name of M/V	WRF Firm										
C.	Address	WBE Firm										
	Telephone N	O										
	IRS No	·										
	1.11.5.110.											
d.	Name of M/	WBE Firm										
	Address											
	Telephone No											
e.	Name of M/	WBE Firm										
<b>C.</b>												
	Address Telephone No											
	I.R.S. No.											
	_											
f.	Name of M/	WBE Firm										
	Telephone N	0										
	I.R.S. No.											
(T. 1. 1.11.1	114/11/05	7.71.4	, ,	1 . 1 . 6								
(List addition	ıal M/WBEs, if	any, on addition	al page and a	ttach to this for	m)							
4 The fell	owing is a h	reakdown of th	a narcantag	a of the total	contract a	mount that						
	-	to pay to each list		e of the total	contract a	inount mat						
210001,1	oposer agrees	oo pay oo caca aas	.00111 11 221									
		MBE/WBE BE	REAKDOW	N SHEET								
MBE FIRM	C.											
WIDE FIRM	<u></u> •			Subcontract	Weighted	% of Total						
Name of MI	BE Firm	Supplier/Broker	r/Contractor	Amount*	Value**	Contract						
	<del></del>		<del></del>									

Name of M/WBE Firm \_\_\_\_\_

b.

TOTAL MBE \$ / TOTA	L MBE %:	\$		%
WBE FIRMS:  Name of WBE Firm	Supplier/Broker/Contractor	Subcontract Amount*	Weighted Value**	% of Total Contract
			·	
TOTAL WBE \$ / TOTA	\$		%	

5. Bidder/Proposer acknowledges that the monetary amount to be paid each listed M/WBE for their work, and which is approved herein, is an amount corresponding to the percentage of the total contract amount allocable to each listed M/WBE as calculated in the MBE/WBE Breakdown Sheet. Bidder/Proposer further acknowledges that this amount may be higher than the subcontract amount listed therein as change orders and/or amendments changing the total

<sup>\*&</sup>quot;Subcontract Amount" refers to the dollar amount that Bidder/Proposer has agreed to pay each M/WBE subcontractor as of the date of contracting and is indicated here solely for the purpose of calculating the percentage that this sum represents in proportion to the total contract amount. Any contract amendments and/or change orders changing the total contract amount may alter the amount due an M/WBE under their subcontract for purposes of meeting or exceeding the Bidder/Proposer participation.

<sup>\*\*&</sup>quot;Weighted Value" means the portion of the subcontract amount that will be credited towards meeting the Bidder/Proposer participation. See HRD Forms and Instructions for allowable credit and special instructions for suppliers.

contract amount may correspondingly increase the amount of compensation due an M/WBE for purposes of meeting or exceeding the Bidder/Proposer participation

- 6. Bidder/Proposer acknowledges that it is responsible for considering the effect that any change orders and/or amendments changing the total contract amount may have on its ability to meet or exceed the Bidder/Proposer participation. Bidder/Proposer further acknowledges that it is responsible for submitting a Request for Modification or Substitution if it will be unable to meet or exceed the Bidder/Proposer participation set forth herein.
- 7. If Bidder/Proposer has not achieved both the M/WBE goal(s) set for this Project, Bidder/Proposer hereby requests a waiver of the MBE and/or WBE goal(s) that Bidder/Proposer has failed to achieve
- 8. Bidder/Proposer will present documentation of its good faith efforts, a narrative summary detailing its efforts and the reasons its efforts were unsuccessful when requested by the City.
- 9. I hereby certify that I am authorized to make this Affidavit on behalf of the Bidder/Proposer named below and who shall abide by the terms set forth herein:

Address:			_ _	
Phone Number:			_	
Facsimile number:			_	
E-mail Address:			_	
	By:			
	Date:			
	(Attach	corporate sea	l if applicable)	
Subscribed and sworn to before me	e this	day of		, 20
My Commission Expires:				
			Notary Public	

# LETTER OF INTENT TO SUBCONTRACT

76		Project Name / Title	Original LOI:
		Project Location/Number	Updated LOI:
goods/ provide	ement with M/W/DBE/Section 3 Subcontractor		ovide the following goods/services to be in which M/W/DBE
for an	estimate	ed amount of \$ (or% of the total estimated contract value	ıe.)
M/WB	E Vendo	Subcontractor/manufacturer (counts as 100% of contract value toward Supplier (counts as 60% of the total dollar amount paid or to be paid by prime contractor for supplies or goods towards goals)  Broker (counts as 10% of the total dollar amount paid or to be paid by	ds goals) oy a
Kansas ıtilize above-	s City's l M/W/Dl reference	Human Relations Department to perform in the capacities indicated herein. Prime CoBE Subcontractor in the capacities indicated herein, and M/W/DBE Subcontractor agreed contract in the capacities indicated herein, contingent upon award of the contract to be contracted in the capacities indicated herein, contingent upon award of the contract to be contracted in the capacities indicated herein.	ontractor agrees to ees to work on the Prime Contractor.
sheets	as neede	ed for more than one intended sub-tier contract. IMPORTANT: Falsification of this de	
Select	one:	The M/W/DBE Subcontractor listed above <b>IS NOT</b> subcontracting any portions scope of work(s). (Continue to Part 3.)	of the above-stated
		The M/W/DBE Subcontractor listed above <b>IS</b> subcontracting certain portions of scope of work(s) to:	of the above stated
(1)	Compar	ny name:	
		Street number and name City, State and Zip Code	
		Name Phone	
	a) This	i: If this subcontractor is an M/W/DBE certified with the City of Kansas City, Missou	ıri, a separate Letter
		ii. If this subcontractor is NOT a certified M/W/DBE certified with the City of Kansar firm must still be listed for reporting purposes but a Letter of Intent is not required.	s City, Missouri, the
	b)	Scope of work to be performed:	
	c)	The dollar value of this agreement is:	

Check one:



# NOTE: SIGNATURES AND NOTARIZATIONS REQUIRED FOR NEW LETTERS OF INTENT (LOI); <u>SIGNATURES ONLY</u> FOR UPDATED LOI (ADDING VALUE TO EXISTING CONTRACT).

PRIME CON	NTRACTOR BUSINESS NAM	E:
Signature: Pri	me Contractor	Print Name
Title		Date
State of	)	
County of	)	
	belief.	, state that the above and foregoing is based on my best knowledge
	Subscribed and sworn to be day of, 20	fore me, a notary public, on this
STAMP:	My Commission Expires: _	Notary Public
	JBCONTRACTOR BUSINESS me Contractor	S NAME: Print Name
Title		Date
State of	)	
County of	)	
	pelief.	, state that the above and foregoing is based on my best knowledge
	Subscribed and sworn to be day of, 20	fore me, a notary public, on this
	My Commission Expires: _	
STAMP:		Notary Public

### **TIMETABLE FOR MBE/WBE UTILIZATION**

(This form should be submitted to the City after contract award.)

I,		, acting in	, acting in my capacity as								
(Nan	ne)	_		(Position	ı with Firm	ı)					
of		, with th	ne submittal c	of this Time	table, certi	fy that					
(Name of Fin											
_		E/WBE utilization in t	he fulfillment	of this contr	ract is corre	ect and					
true to the best of m	y knowledge	2.									
ALLOTT	TED TIME	FOR THE COMPLI	ETION OF T	ніс сомт	DACT						
ALLOTI		(Check one or		IIIS CONT	KACI						
15 days		75 days _		135 days							
30 days		90 days _		150 days							
45 days	<del></del>	105 days		165 days							
60 days		120 days		180 days							
Other		(Specify)									
Throughout		Begin	ning 1/3								
		Final									
		Middle 1/3									
PLEASE NOTE: Department in advar		es in this timetable ange.	require appro	val of the	Human Re	lations					
If you have any que of Human Relations	_	ding the completion of 13-1818.	of this form, p	lease contac	ct the Depa	rtment					
			(Si	gnature)							
			(Positio	n with Firm	)						
				(Date)							



# REQUEST FOR MODIFICATION OR SUBSTITUTION

(This Form **must** be submitted to HRD to request substitutions for an MBE/WBE listed in the Contractor Utilization Plan or for modification of the amount of MBE/WBE participation listed in the Contractor Utilization Plan. This Form shall be an amendment to the Contractor Utilization Plan.)

BIDDER/ ADDRES	PROPOSER/CONTRACTOR: S:									
PROJEC	I/CONTRACT NUMBER OR TITLI									
Rehabilitat <b>AMENDN</b>	tion Fiscal year 2022 MENT/CHANGE ORDER NO: (if ap	 plicable)								
	oject Goals: ontractor Utilization Plan:	% %	MBE MBE	% %	WBE WBE					
	e duly authorized representative of the this substitution or modification on beh				authorized to					
2. I hereby	y request that the Director of HRD reco	mmend or approve:	(check app	propriate space	ce(s))					
a.	A substitution of the certified M				,					
	to norform		ne of new j							
	to perform(Scope of work to	o be performed by n	ew firm)	······································						
	for the MBE/WBE firm(Name of listed on the Bidder's/Contractor's/Pr	fold firm)			ly					
	perform the following scope of work:									
	perform the following scope of work:	ork of old fi	irm)							
b.	bA modification of the amount of MBE/WBE participation currently li Bidder's/Contractor's/Proposer's Contractor Utilization Plan from									
	% MBE% WBE ( Contractor Utilization Plan)	(Fill in % of MBE/WBE Participation currently listed on								
	то									
	% MBE% WBE ( Contractor Utilization Plan)	Fill in New % of MI	BE/WBE P	articipation i	requested for					
	A., 1 00450 011 CI G	1 , , 1 , , 6	1 1		1 11 1					

- c. Attach 00450.01 Letter of Intent to Subcontract letter for each new MBE/WBE to be added.
- d. Attach a copy of the most recent 00485.01 or on-line M/WBE Monthly Utilization Report
- 3. Bidder/Contractor/Proposer states that a substitution or modification is necessary because: (check applicable reason(s))

	The MBE/WBE listed on the Contractor Utilization Plan is non-responsive or cannot perform.
	The MBE/WBE listed on the Contractor Utilization Plan has increased its previously quoted price without a corresponding change in the scope of work.
	The MBE/WBE listed on the Contractor Utilization Plan has committed a material default or breach of its contract.
	Requirements of the scope of work of the contract have changed and make subcontracting not feasible or not feasible at the levels required by the goals established for the contract.
	The MBE/WBE listed on the Contractor Utilization Plan is unacceptable to the City contracting department.
	Bidder/Contractor/Proposer has not attempted intentionally to evade the requirements of the Act and it is in the best interests of the City to allow a modification or substitution.
4.	The following is a narrative summary of the Bidder's/Contractor's/Proposer's good faith efforts exhausted in attempts to substitute the MBE/WBE firm named above which is currently listed on the Contractor Utilization Plan with other qualified, certified MBE/WBE firms for the listed scope of work or any other scope of work in the project:
5.	Bidder/Proposer/Contractor will present documentation when requested by the City to evidence its good faith efforts.
Da	ted:
	(Bidder/Proposer/Contractor)
	By: (Authorized Representative)
	• • • • • • • • • • • • • • • • • • • •

#### HRD MONTHLY REPORTING INSTRUCTIONS

#### M/WBE Monthly Utilization Report Instructions

- 1. MBE/WBE Reporting applies to Contracts that have approved MBE/WBE goals assigned.
- 2. The City will utilize a web based MBE/WBE Reporting System in the administration of this Contract. This web based application database is a collaboration tool selected and provided by City, which will allow Contractors and Consultants/Subcontractors and Subconsultants to enter data and report on compliance.

#### **Prevailing Wage Certified Payroll Report Instructions**

- 1. Prevailing Wage Certified Payroll Report applies to Contracts that include Prevailing Wage or Davis Bacon Provisions.
- 2. This web based application database is provided by City for reporting certified payrolls and other related prevailing wage data.
- 3. Computer Requirements: Minimum Intel Pentium® 4 Processor 2.4 GHz or equivalent processor with 512MB of RAM; recommended Centrino Duo® Processors 1.6 GHz or equivalent with 2GB of RAM, or higher.
  - a. Computer Operation System: Windows XP, Windows Vista, or Windows 7
  - b. Web Browser: Google Chrome
  - c. Connection Speed/Minimum Bandwidth: DSL, ADSL or T1 Line for transferring a minimum of 3 Mbps Downstream and 512 Kbps Upstream
- 4. City will assist Contractor in providing training of personnel and Subcontractor's personnel.
- 5. Contractor and Subcontractors shall have the responsibility for visiting the web site and entering data in on timely basis, and as necessary to be in compliance with Prevailing Wage Requirements included in their contracts.

#### **Workforce Monthly Report Instructions**

- 1. Workforce Monthly Reporting only applies to Construction Contracts greater than \$300,000 and greater than 800 projected labor hours.
- 2. The City will utilize a web based Reporting System in the administration of this Contract. This web based application database is a collaboration tool selected and provided by City, which will allow Contractors and Subcontractors to enter data and report on Workforce compliance.

# CITY OF KANSAS CITY, MISSOURI Human Relations Department M/WBE MONTHLY UTILIZATION REPORT

Report Date:		Project Name:		City Project Number: 60800028							
Project Address:				Contract Award	Date:		City Vendor ID:				
General Contracto	or (GC):			City Contract Nu	mber:		City Department Name				
Contact Person/P	hone:			General Contrac	t Amount:	Paid By City To Da	Paid By City To Date:				
				\$		\$					
General Contracto	or Address:			Contract Goals:		% DBE	% MBE	% WBE			
				Total Contract D	ave:		Completion Date	۸۰			
Email Address:				Total Contract B	ays.		Completion Date	<del></del>			
MBE/DBE	Dete of	Dete of	Cubaantnast	0/ of Total	Fatimatad	Am a cont Daid	Amazunt Daid	% of Contract			
Subcontractor	Date of Certification	Date of Subcontract	Subcontract Amount	% of Total Contract	Estimated Start date	Amount Paid	Amount Paid To Date	% of Contract Paid to Date			
Subcontractor	Certification	Subcontract	Amount	Contract	Start date	This Period	10 Date	Faiu to Date			
WBE/DBE											
Subcontractor											
Oubcontractor											
Totals											
	-1	•		*	•						
Contractor should sub	mit report by the 15t	th		Narrative:							
of each month.											
Phillip Yelder, Director											
Human Relations Department											
414 E. 12th Street, 4th F											
Kansas City, MO 64106	3										
Phone: 816-513-1836											
FAX: 816-513-1805											
Report Submitted	l By:		Da	ate							

**REMINDER:** CONTRACTOR is responsible for meeting or exceeding the the D/M/WBE participation amounts in its Contractor Utilization Plan (CUP) as amended by any previously approved Request for Modification/Substitution. Any Change Orders or amendements modifying the amount CONTRACTOR is to be compensated will have correspondingly impacted the amount of compensation due D/M/WBEs for purposes of meeting or exceeding the Bidder/Proposer participation. CONTRACTOR is again advised to consider the effect of any Change Order or amendment, and to submit a Request for Modification/Substitution if appropriate.

### M/WBE Monthly Utilization Report Instructions

- 1. Report Date: Insert the date the report was completed.
- 2. <u>Project Name:</u> Insert the name of the project for which the report is submitted.
- 3. <u>City Project Number:</u> Insert the Project Number assigned by the City.
- 4. <u>Project Address:</u> Insert the Project street address or location.
- 5. Contract Award Date: Insert the date the Contract was awarded.
- 6. <u>City Vender ID:</u> Insert the General Contractor's City Vender ID Number.
- 7. General Contractor: Insert the name of the General Contractor.
- 8. City Contract Number: Insert the City Contract Number.
- 9. <u>Contact Person/Phone:</u> Insert the name and phone number of the General Contractor's Contact person for the project.
- 10. <u>General Contract Amount:</u> Insert the Contract amount for the project, including all change orders or amendments.
- 11. <u>Total Amount Paid by City to Date:</u> Insert the total amount paid by the City to the General Contractor as of the end of the reporting period.
- 12. General Contractor Address: Insert the General Contractor's address.
- 13. Contract Goals: Insert the DBE, MBE, and WBE goals specified in the Contract.
- 14. Total Contract Days: Insert the total Contract days for this project.
- 15. <u>Completion Date:</u> Insert the scheduled maturity/completion date, including all change orders or amendments.
- 16. M/W/DBE Subcontractor: Insert the name of the M/W/DBE subcontractor.
- 17. M/W/DBE Date of Certification: Insert the date of certification of the M/W/DBE subcontractor.
- 18. M/W/DBE Date of Subcontract: Insert the date of the M/W/DBE subcontract.
- 19. M/W/DBE % of Total Contract: Insert the percentage of M/W/DBE Contract divided by General Contract amount.
- 20. <u>M/W/DBE Estimated Start date</u>: Insert the estimated start date of M/W/DBE subcontractor.
- 21. M/W/DBE Amount Paid This Period: Insert the dollar amount paid this period to the M/W/DBE subcontractor by the General Contractor.
- 22. <u>M/W/DBE Amount Paid To Date:</u> Insert the cumulative dollar amount paid to the M/W/DBE subcontractor by the General Contractor.
- 23. M/W/DBE % of Contract Paid to Date: Insert the percentage of the M/W/DBE Amount Paid to Date divided by the General Contractor's "Total Amount Paid By City to date"

Note #1: Complete one M/WBE report per project. Do not list more than one project on one report.

Note #2: If the Contract number and project number are the same, then list the number once.

Note#3: GC stands for General Contractor.

			Pro	ject Sp	ecif	іс Моі	nthly	Repo	rt					
			Human F	Relations D	epartm	ent - City	of Kansa	as City M	issouri					
Report Date:			Reporting Period:			Project De		:						
Project Name:			Contractor:			Contract /	Awarded	Date:						
City Project Number:			Contractor					City Conti	act Num	her.				
Project Address:			Contractor	7 taarooo.				City Vend		001.				
.,,			Contact Pe	erson/Phone:				Contracto			Subcont	ractor Rep	oort	
E-mail Address:			Contact i	713011/1 TIONE.	l			Final Cum					Yes	□No
Report the total monthly ho	urs of work performed	by all work	ers on the	City Construc	rtion Con	tract Enter	r the total I	1			mns		Reported	
workforce hours should be				,										
JOB CATEGORIES	OVERALL TOTAL (Sum of all Columns, A thru F Male & Female)	Total	A Hours mployees	B Total Ho Black Emp		Total   Hisp Emple	Hours anic	Total I Asian/F Islan	Hours Pacific	E Total H Native Ar Emplo	lours nerican	Other/U	F al Hours nknown Race nployee	G KCMO Resident Hours
Faranca /Cumanican		М	F	M	F	М	F	М	F	M	F	M	F	Total #
Foreman/Supervisor Asbestos Worker														
Journeyman														
Asbestos Worker														
Apprentice														
Boilermaker Journeyman Boilermaker Apprentice														
Bricklayer Journeyman														
Bricklayer Apprentice														
Carpenter Journeyman														
Carpenter Apprentice														
Cement Mason														
Journeyman Cement Mason Apprentice														
Electrician Journeyman														
Electrician Apprentice														
Elevator Constructor														
Journeyman														
Elevator Constructor														
Apprentice Glazier Journeyman														
Glazier Apprentice														
Iron Worker Journeyman														
Iron Worker Apprentice														
Laborer Journeyman														
Laborer Apprentice														
Operating Engineer Journeyman Operating Engineer														
Apprentice														
Painter Journeyman														
Painter Apprentice														
Pipe Fitter/Plumber Journeyman														
Pipe Fitter/Plumber Apprentice														
Plasterer Journeyman														
Plasterer Apprentice														
Roofer Journeyman														
Roofer Apprentice														
Sheet Metal Journeyman														
Sheet Metal Apprentice														
Sprinkler Fitter														
Sprinkler Fitter Apprentice Truck Driver Journeyman														
Truck Driver Journeyman  Truck Driver Apprentice														
Welder Journeyman														
Welder Apprentice														
Other														
Monthly Total Hours														-
Total % of Monthly Hrs.														
Contractor shall submit report by t Phillip Yelder, Director Human Re		1	I	1		1	Report Sub	mitted By						
414 E. 12th Street, 4th Floor	Kansas City, MO 64106			-			IVEHOIT OUT	этпией Бу:						
Phone: 816-513-1836 Email		kcmo.org					Date:	•					<del></del>	

1

# Workforce Monthly Report Forms only apply to Construction Contracts greater than \$324,000.01 with greater than 800 projected labor hours.

#### **Workforce Monthly Report Instructions**

(Instructions for Forms: 00485.02 Project Workforce Monthly Report 020408 and 00485.03 Company Wide Workforce Monthly Report 020408)

- 1. Report Date: Insert the date the report was completed.
- 2. Reporting Period: Insert the reporting month for hours performed.
- 3. <u>Project Description:</u> Insert the description/type of the project.
- 4. Project Name: Insert the name of the project for which the report is submitted.
- 5. Contractor: Insert the name of the Contractor.
- 6. Contract Award Date: Insert the date the Contract was awarded.
- 7. <u>City Project Number:</u> Insert the Project number assigned by the City.
- 8. Contractor Address: Insert the Contractor's address.
- 9. <u>City Contract Number:</u> Insert the City contract number.
- 10. City Vender ID: Insert the General Contractor's City Vender ID number.
- 11. Project Address: Insert the project street address or location.
- 12. <u>Contact Person/Phone:</u> Insert the name and phone number of the Contractor's contact person for the project.
- 13. <u>Contractor Report / Subcontractor Report</u>: Please check the box to indicate whether this is the contractor's report or subcontractors' summary report.
- 14. Email Address: Insert the contact person's email address.
- 15. Final Cumulative Report/Request for Retainage: Click box to mark whether report is final.
- 16. <u>Job Categories</u>: Select the appropriate Job Category for the worker.
- 17. Overall Total:\* Insert the total number of labor hours per trade (do not include resident hours in this total).
- 18. Monthly Total Hours:\* Insert the sum of all columns, A through G, male, female and residents for the month.
- 19. <u>Total Percentages of Monthly Hours:</u>\* Insert the total percentages of hours by race, gender and Kansas City, Mo resident for the month.
- 20. <u>Cumulative Total Hours</u>: Insert the total number of hours in each category plus the previous months' cumulative total hours through the duration of the project.
- 21. <u>Total Percent of Cumulative Hours</u>:\* Insert the total percent of hours worked for the project as a whole in each category.

#### **Notes**

**Note** #1: Complete two Monthly Project Reports per project. Do not list more than one project on one report.

- a) One Workforce Monthly Project Report should list all data for the Contractor.
- b) A separate Monthly Project Report should list all data consolidated for the subcontractors on the project.

**Note #2**: Contractors are required to submit four workforce forms required per month - (see instructions for Company-Wide Report for additional 2 forms:

- a.) Contractors Monthly *Project* Report (Form No.: 00485.02);
- b.) Subcontractors' Monthly *Project* Report (Form No.: 00485.02);
- c.) Contractor's Monthly Company Wide Workforce Report (Form No.: 00485.03); and
- d.) Subcontractors' Monthly Company Wide Workforce Report (Form No.: 00485.03).

**Note** #3: The last Workforce Monthly Project Reports and Workforce Monthly Company-Wide Reports will also serve as the final report. The "Yes" box should be checked in the Final Cumulative Report cell.

<sup>\*</sup> Self Calculating Cell

		Со		y-Wide						t				
					epartment	- City of I	Kansas (	ansas City, Missouri						
Report Date:			Reporting Period:				Contract Awarded Date:							
Contractor:								City Vend	or ID:					
Contact Person/Phone:			Contractor	Address:				Contractor	r Report		Subcontra	ctor Repo	rt 🗆	
E-mail Address:			Have you h	nired any new		Yes	#:	Final Cum	ulative R	eport:			Yes No	)
				n workers this		□No								
Report total of all hours of work per												based on pa	yroll records.	
JOB CATEGORIES	OVERALL TOTAL (Sum of all Columns, A thru F Male & Female)	Total	A Hours mployees	Total I Black Em		Total Hisp Emplo	Hours anic	D Total H Asian/F Islan M	lours Pacific	Total   Native A Empl M	Hours merican	Other/Un Em	F Il Hours known Race ployee F	G KCMO Resident Hours Total #
Foreman/Supervisor														
Asbestos Worker														
Journeyman Asbestos Worker Apprentice														
Boilermaker Journeyman														
Boilermaker Apprentice Bricklayer Journeyman														
Bricklayer Apprentice														
Carpenter Journeyman														
Carpenter Apprentice Cement Mason														
Journeyman														
Cement Mason Apprentice														
Electrician Journeyman Electrician Apprentice														
Elevator Constructor														
Journeyman														
Elevator Constructor Apprentice														
Glazier Journeyman														
Glazier Apprentice Iron Worker Journeyman														
Iron Worker Apprentice														
Laborer Journeyman														
Laborer Apprentice														
Operating Engineer Journeyman														
Operating Engineer Apprentice														
Painter Journeyman														
Painter Apprentice														
Pipe Fitter/Plumber Journeyman														
Pipe Fitter/Plumber Apprentice														
Plasterer Journeyman														
Plasterer Apprentice Roofer Journeyman														
Roofer Apprentice														
Sheet Metal Journeyman														
Sheet Metal Apprentice														
Sprinkler Fitter Sprinkler Fitter Apprentice														
Truck Driver Journeyman														
Truck Driver Apprentice														
Welder Journeyman Welder Apprentice														
Other														
Total March Lattern														-
Total Monthly Hours														
Total % of Hours  Contractor shall submit report by the	e 15th of each month		<u> </u>											
Phillip Yelder, Director Human Rela	ations Department						Report Sub	omitted By:						
414 E. 12th Street, 4th Floor, Kansa Phone: 816-513-1836 Email	as City, MO 64106 HRDcontractcompliance@kcr	no.ora					Date:							
1000 Email	KI		L										_	

#### City of Kansas City, Missouri Human Relations Department Construction Contractor Employee Identification Report

Company Name:	Prime's Name:
Company Address:	KCMO Project Name:
Company City, State, Zip:	KCMO Project Number:
Name of Person Completing Report:	Today's Date:
Phone Number:	
Email:	City Department:

- **Instructions:** 
  - 1) Each applicable Prime Contractors must complete this form for its company within 48 hours of bid opening
  - 2) The Human Relations Department strongly recommends usage of the electronic version of this form. This form may be obtained by visiting www.kcmo.gov website. The website is enabled with a "search" function on the Home page in the center titled "What are you looking for?". Type in the "What are you looking for?" field Contract Central. Click on the link to Standard City Contract Forms. Scroll down to Construction Contractor Employee Identification Report and click the link to open this document. Complete the fields in the Employee section; the Official Use Only section will automatically populate. NOTE: This form can be printed and attached to other required Bid documents.
  - 3) All subcontractors shall be required to complete this form and submit to the Prime Contractor. For each subcontractor, the Prime must submit this form to City at least at least (10) days prior to the date the subcontractor shall commence work under a city construction contract.
  - 4) Complete this form if you are the Prime contractor on a City construction project estimated over \$300,000 & over 800 man hours.
  - 5) Complete this form with data from your **current construction workforce** (no office personnel).
  - 6) Prime contractor is responsible to ensure subcontractor completes this form as required in #3 above.

	KC	СМО		K	СМО						
Females	Re	sident	Males	Re	esident		Journeyman	Apprentice		Journeyman	Apprentic
African American	0	0	African American	######	0	Foreman/Supervisor	0		Operating Engineer	0	0
Asian/Pacific Islander American	0	0	Asian/Pacific Islander American	######	0	Asbestos Worker	0	0	Painter	0	0
Caucasian American	0	0	Caucasian American	######	0	Boilermaker	0	0	Pipe Fitter/Plumber	0	0
Hispanic/Latino American	0	0	Hispanic/Latino American	######	0	Bricklayer	0	0	Plasterer	0	0
Native American	0	0	Native American	######	0	Carpenter	0	0	Roofer	0	0
Other	0	0	Other	######	0	Cement Mason	0	0	Sheet Metal	0	0
_	0	0		######	0	Electrician	0	0	Sprinkler Fitter	0	0
						Elevator Constructor	0	0	Truck Driver	0	0
			Number of KCMO Residen	nts 0		Glazier	0	0	Welder	0	0
			Number of Journeymo	an 0		Iron Worker	0	0	Other	0	
			Number of Apprentic	ce 0		Laborer	0	0		0	0

Company Name: 0 KCMO Project Name: 0 KCMO Project Number: 0

	Company Name:	0	KC	JMO Project Name:	KCMO Project Number: 0					
	Name		Tob Title ( , , , )	State	Zip	КСМО	Gender	F41		
	Last	First	Job Title (use drop down menu)	Address	City	State	Code	Resident	Gender	Ethnicity
1										
2										
3										
4										
5					_					
6										
7										
8										
9										
10										
11										
12										
13										
14										
15										
16										

	Name Name		I KC			CMO Project	I Tumber.			
	Last	First	Job Title (use drop down menu)	Address	City	State	Zip Code	KCMO Resident	Gender	Ethnicity
17										
18										
19										
20										
21										
22										
23										
24										
25										
26										
27										
28										
29										
30										
31										
32										
33										
34										
35										
36										
37										
38										
39										
40										
41										
42										
43										
44										
45										
46										
47										
48										
49										
50										
51										

_	Company Name: 0		KC	KCMO Project Number: 0						
	Name		Job Title (use drop down menu)	State	Zip	KCMO Resident	Gender	Ethnicity		
	Last	First	( and an approximately	Address	City		Code	Resident		
52										
53										
54										
55										
56										
57										
58										
59										
60										
61										
62										
63										
64										
65										
66										
67										
68										
69										
70										
71										
72										
73										
74										
75										
76										
77										
78										
79										
80										
81										
82										
83			1			l .		l		



## AFFIDAVIT OF TRAINING PROGRAM

This form must be submitted with 48 hours of Bid Opening

'\       ''	Bidder
W'	Project Title and Number 8 City Wide Sewer Main Rehabilitation Fiscal Year 2022
M I S S O U R I	81000978/1628
STATE OF MISSO	URI ) ) ss:
COUNTY OF	)
After being duly sw	from the person whose name and signature appears below hereby states under penalty of perjury that:
Bidder. 2. Bidder cert	ly authorized officer of the business indicated above ("Bidder") and I make this affidavit on behalf of ifies that it presently participates in a training program that facilitates entry into the construction y and which may include an on-the-job or in-house training program, further described as follows:
training 4. Bidder ackı	(attach additional pages, if necessary)  I by the City, Bidder agrees to provide City further documentation of, or other information about, this grogram within 48 hours of the request.  Howledges that failure to submit this form to the City within 48 hours of the Bid Opening will tically render its bid non-responsive.
	make this Affidavit on behalf of the Bidder named below as:
(Title)	of (Name of Bidder)
Dated:	By: (Affiant)
Subscribed and swo	orn to before me this day of, 20
My Commission Ex	xpires: Notary Public



### **Pre Contract Bidder's Certification**

Project /Contract Number 81000978/1628

Project Title City Wide Sewer Main Rehabilitation Fiscal Year 2022

	ANSAS CITY ISSOURI	ojoot mio <u>etty wide bet</u>	wer main remainmation risear rear 2022
ST	ATE OF	) ) SS	
CC	OUNTY OF	)	
	fore me, the undersigne ows:	ed authority, personally ap	peared, who, being by me duly sworn deposed as
cap			ehalf of the named Bidder. I am of sound mind, inted with the facts herein stated:
A.		either in Missouri for comp	d State Income tax withholding and unemployment anies doing business in Missouri, or in the state in
B.	Bidder declares one preceding the date of the		ng all work performed two (2) years immediately
	prevailing wage statute		written notices of violations of any Federal or State penalties were assessed against the Bidder or paid ets if necessary):
	2		
			ns of any Federal or State prevailing wage statute in gainst the Bidder or paid by the Bidder.
C.		good standing with the I s Name with the Missouri S	Missouri Secretary of State or Bidder has filed a Secretary of State.
	(Bidder's N	lame)	(Date)
			Signature of Person Making This Affidavit
		, I have hereunto subscribe	ed my name and affixed my official seal thisday



#### CONTRACT REQUIRED SUBMISSIONS

Project/Contract Number 81000978/1628

#### Project/Contract Title/Description City Wide Sewer Main Rehabilitation fiscal Year 2022

These instructions are to assist Contractor in providing all necessary documents to enter into a contract with the City.

#### **MI**

<b>MISSO</b>	DURI SECRETARY OF STATE BUSINESS ENTITY REGISTRATION
	For a corporation, current Certificate of Good Standing from the Missouri Secretary of State ((816) 889-2925 or (816) 889-2926 or a web site print-out, dated no more than ninety (90) days before the date furnished to the City – One Copy.
	For a business that is not a corporation and not doing business in the exact name of the proprietor, a copy from the Secretary of State, ((816) 889-2925 or (816) 889-2926 of the filed Registration of Fictitious Name dated no more than ninety (90) days before the date furnished to the City – One Copy.
<b>EMPL</b>	OYEE ELIGIBILITY VERIFICATION AFFIDAVIT [Required if the contract exceeds
\$5,000.	.00]
	00515.01 Employee Eligibility Verification Affidavit – One Executed Affidavit
	First and last pages of the E-Verify Program Memorandum of Understanding that your company has received from the U.S. Department of Homeland Security verifying enrollment in the program. For assistance, contact E-Verify Operations at 888-464-4218 – One Copy.
<b>SUBC</b>	ONTRACTORS LISTING [Applicable form provided]
	Non-Construction Subcontractors List – One Copy
	01290.09 Subcontractors & Major Material Suppliers List – One Copy
<b>PAYM</b>	ENT BONDS (If applicable)

#### PA

Each	copy	of	the	Payment	bond	must	be	<u>signed</u>	and	properly	dated	by	the	following,	as
applic	able:														

**Corporation -** A corporate officer authorized to sign on behalf of the corporation and the signature must be attested by a witness to the signature; OR

Limited Liability Company - A member of the limited liability company authorized to sign on behalf of the company and a witness to the signature must attest the signature; OR

Partnership - A partner authorized to sign on behalf of the partnership and the signature must be attested by a witness to the signature; OR

**Sole Proprietor** - By the proprietor and the signature must be attested by a witness to the signature; OR

**Joint Venture** - The parties to the Joint Venture authorized to sign on behalf of each party to the Joint Venture, or a person authorized by each party to the Joint Venture to sign on behalf of all parties to the Joint Venture; AND

**Surety -** A person authorized by the Surety to sign on behalf of the Surety. A power of attorney issued by the Surety Company authorizing its representative to sign the Agreement must be attached to the Agreement and each copy.

PERF	ORMANCE AND MAINTENANCE BOND (II applicable)
	As applicable, each copy of the Performance and Maintenance bond must be <u>signed</u> and <u>properly dated</u> by:
	<b>Corporation -</b> A corporate officer authorized to sign on behalf of the corporation and the signature must be attested by a witness to the signature; OR
	<b>Limited Liability Company - A</b> member of the limited liability company authorized to sign on behalf of the company and a witness to the signature must attest the signature; OR
	<b>Partnership - A</b> partner authorized to sign on behalf of the partnership and the signature must be attested by a witness to the signature; OR
	<b>Sole Proprietor</b> - By the proprietor and the signature must be attested by a witness to the signature; OR
	<b>Joint Venture -</b> The parties to the Joint Venture authorized to sign on behalf of each party to the Joint Venture, or a person authorized by each party to the Joint Venture to sign on behalf of all parties to the Joint Venture; AND
	<b>Surety -</b> A person authorized by the Surety to sign on behalf of the Surety. <u>A power of attorney issued by the Surety Company authorizing its representative to sign the Agreement must be attached to the Agreement and each copy.</u>
	<u>IFICATES OF INSURANCE</u> [Sample form provided] - If you have any questions regarding ments for insurance certificates, please contact the City's Risk Management Office, 816 513-1299.
	Provide a certificate of insurance for all insurance that may be required in the contract such as:
	Commercial General Liability Workers' Compensation and Employers' Liability Commercial Automobile Liability Railroad Protective Liability Environmental Liability Asbestos Liability Longshoremen's Insurance Property Insurance
	List the <u>NAIC Number</u> (National Association of Insurance Commissioners) or <u>A.M. Best Number</u> for each Insurer listed on the Certificate of Insurance.
	Certificate "Kansas City, Missouri" must named as an Additional Insured.
	Check the insurance requirements of the Contract. If Contract Documents require that other entities be included as additional insureds, each entity shall be listed on the certificate(s).
	Description of Operations must include Project/Contract Number and Project/Contract Title/Description as contained in the Contract Documents. The Certificate Holder and address block shall be completed as follows:
	Kansas City, Missouri [Name of applicable City Department] [Name of Contract Administrator, Buyer, or Project Manager] [Department Address] Kansas City, Missouri [Zip Code]
	If your insurance agent prepares an ACORD form, the automobile insurance must be "any auto" or better for acceptance by the City.

<b>AFFIR</b>	MATIVE ACTION REQUIREMENTS
	Proposed Affirmative Action Program or a copy of a Certificate of Affirmative Action Compliance – One copy.
PRE-C	CONTRACT BIDDER'S CERTIFICATION (Prevailing Wage Contracts; Form provided)
	Submit form 00490 - Bidder's Pre-Contract Certification (provided).
<b>HEAL</b>	TH AND SAFETY PLAN (If applicable)
	Bidder's Health and Safety Plan – One copy or one CD Rom.

#### EMPLOYEE ELIGIBILITY VERIFICATION AFFIDAVIT

(Required for any contract with the City of Kansas City, Missouri in excess of \$5,000.00)

STATE OF	)
STATE OF	) ss )
On this day of	, 20, before me appeared
	, personally known by me or otherwise
proven to be the person whose name	is subscribed on this affidavit and who, being duly sworn,
stated as follows:	
I am of sound mind, capable	of making this affidavit, and personally swear or affirm that
the statements made herein are truthf	ful to the best of my knowledge. I am the
(business entity) and I am duly author	orized, directed or empowered to act with full authority on
behalf of the business entity in making	ng this affidavit.

I hereby swear or affirm that the business entity does not knowingly employ any person in connection with the contracted services who does not have the legal right or authorization under federal law to work in the United States as defined in 8 U.S.C. § 1324a(h)(3).

I hereby additionally swear or affirm that the business entity is enrolled in an electronic verification of work program operated by the United States Department of Homeland Security (E-Verify) or an equivalent federal work authorization program operated by the United States Department of Homeland Security to verify information of newly hired employees, under the Immigration Reform and Control Act of 1986, and that the business entity will participate in said program with respect to any person hired by the business entity to perform any work in connection with the contracted services. I have attached hereto documentation sufficient to establish the business entity's enrollment and participation in the required electronic verification of work program.

I am aware and recognize that unless certain contractual requirements are satisfied and affidavits obtained as provided in Section 285.530, RSMo, the business entity may face liability for violations committed by its subcontractors, notwithstanding the fact that the business entity may itself be compliant.

I acknowledge that I am signing	this affidavit as the free act and deed of the bu	isiness
entity and that I am not doing so under d	luress.	
	Affiant's signature	
Subscribed and sworn to before	me this day of	_, 20
	N. D.I.	_
	Notary Public	
My Commission expires:		



This form is to be completed and given to your contractor.

	Name of Exempt Entity Issuing the Certificate				Missouri Tax Exemption Number				
	Address			City			State	ZIP Code	
-	E-mail Address								
•	Project Number				<b>I</b>	Estimated Project End Date (MM/DD/YYYY)			
•	Description of Project								
	Project Location					-	•	MM/DD/YYYY)	
	Provide a signed copy of this certificate, along with a copy of the exempt entity's Missouri Sales and Use Tax Exemption Letter to each contractor or subcontractor who will be purchasing tangible personal property for use in this project. It is the responsibility of the exempt entity to ensure the validity of the information on the certificate. The exempt entity must issue a new certificate if any of the information changes.								
	Signature of Authorized Exempt Entity	Pr	inted Name of A	uthorized Exe	mpt Entity		(MM/DD/Y /	YYY) /	
	The Missouri exempt entity named above hereby authorizes the purchase, without sales tax, of tangible personal property to be incorporated or consumed in the construction project identified herein and no other, pursuant to <a href="Section 144.062">Section 144.062</a> , RSMo. Under penalties of perjury, I declare that the above information and any attached supplement is true, complete, and correct.								
	Name of Purchasing Contractor		gnature of Contra		<u> </u>		MM/DD/YY		
	Address			City			State	ZIP Code	
	Contractors - Present this to your supplier in order to purchase the necessary materials tax exempt. Complete the Subcontractor portion if extending the certificate to your subcontractor. The contractor must sign the form in the space provided below.								
	Name of Purchasing Subcontractor								
	۸ ماماسه م			City			State	ZIP Code	
	Address						Otate	Zii Code	

Form 5060 (Revised 08-2015)

Taxation Division **Phone:** (573) 751-2836 P.O Box 358 **Fax:** (573) 522-1271

Jefferson City, MO 65105-0358 E-mail: salestaxexemptions@dor.mo.gov



# State of Missouri

#### EXEMPTION FROM MISSOURI SALES AND USE TAX ON PURCHASES

Issued to:

Missouri Tax ID Number: 12490466

CITY OF KANSAS CITY 414 E 12TH ST 3RD FLOOR KANSAS CITY MO 64106

Effective Date: 07/11/2002

Your application for sales/use tax exempt status has been approved pursuant to Section 144.030.1, RSMo. This letter is issued as documentation of your exempt status.

Purchases by your Agency are not subject to sales or use tax if within the conduct of your Agency's exempt functions and activities. When purchasing with this exemption, furnish all sellers or vendors a copy of this letter. This exemption may not be used by individuals making personal purchases.

A contractor may purchase and pay for construction materials exempt from sales tax when fulfilling a contract with your Agency only if your Agency issues a project exemption certificate and the contractor makes purchases in compliance with the provisions of Section 144.062, RSMo.

Sales by your Agency are subject to all applicable state and local sales taxes. If you engage in the business of selling tangible personal property or taxable services at retail, you must obtain a Missouri Retail Sales Tax License and collect and remit sales tax.

This is a continuing exemption subject to legislative changes and review by the Director of Revenue. If your Agency ceases to qualify as an exempt entity, this exemption will cease to be valid. This exemption is not assignable or transferable. It is an exemption from sales and use taxes only and is not an exemption from real or personal property tax.

Any alteration to this exemption letter renders it invalid.

If you have any questions regarding the use of this letter, please contact the Division of Taxation and Collection, P.O. Box 3300, Jefferson City, MO 65105-3300, phone 573-751-2836.



## PERFORMANCE AND MAINTENANCE BOND

Project/Contract Number 81000978/1628

Project Title City Wide Sewer Main Rehabilitation Fiscal Year 2022

MISSOURI	
KNOW ALL MEN BY THESE PRESENTS	
	te of Missouri, hereby bind themselves and their respective s, and assigns unto Kansas City, Missouri, a constitutionally
for the payment whereof CONTRACTOR administrators, successors and assigns, join	and SURETY bind themselves, their heirs, executors,
WHEREAS,	
Fiscal Year 2022 City of Kansas City	t with OWNER for <u>City Wide Sewer Main Rehabilitation</u> <u>Missouri</u> which Contract, including any present or future y reference and is hereinafter referred to as the Contract.
promptly and faithfully perform said Contraction any maintenance requirements contained funder which CONTRACTOR agrees to pay loof wages in the locality, as determined by fudicial determination, for each craft or type shall defend, indemnify, and hold harmles liquidated damages, loss and expense occasion.	F THIS OBLIGATION is such that, if CONTRACTOR shall t including all duly authorized changes thereto, and including therein, according to all the terms thereof, including those egally required wage rates including the prevailing hourly rate the Department of Labor and Industrial Relations or by final to of workman required to execute the Contract and, further, is OWNER from all damages, including but not limited to, sioned by any failure whatsoever of said CONTRACTOR and but each and every requirement of the Contract, then this main in full force and effect.
alteration or addition to the terms of the Cor way affect the obligations of this Bond; and i	, hereby expressly agrees that no change, extension of time, stract or to the Work to be performed thereunder, shall in any it does hereby waive notice of any such change, extension of the Contract or the Work to be performed thereunder.
IN WITNESS WHEREOF, the above pa, 20	arties have executed this instrument the day of
	NTRACTOR ne, address and facsimile number of Contractor
this	reby certify that I have authority to execute document on behalf of Contractor.
By: Title	2:
(Atta	ach corporate seal if applicable)

Name, address and facsimile number of Surety:
I hereby certify that (1) I have authority to execute this documen on behalf of Surety; (2) Surety has an A.M. Best rating of A-, V or better; (3) Surety is named in the current list of "Companies Holding Certificates of Authority as Acceptable Reinsuring Companies: as published in Circular 570 (most current revision by the Financial Management Service, Surety Bond Branch, U.S Department of the Treasury; and (4) Surety is duly licensed to issue bonds in the State of Missouri and in the jurisdiction in which the Project is located.
By:
Title:
Date:
(Attach seal and Power of Attorney)



## **PAYMENT BOND**

Project/Contract Number 81000978/1628

Project Title City Wide Sewer Main Rehabilitation Fiscal Year 2022

KNOW ALL MEN	BY THESE PRESENTS: That			_	as
	NTRACTOR), and		, (SURETY),	licensed	
business as such administrators, su	in the State of Missouri, hereby accessors, and assigns unto Kans NER), as obligee, in the penal sur	bind themselves and tas City, Missouri, a co			
Dollars (\$	) for the payment whereof administrators, successors and as	CONTRACTOR and			
WHEREAS.					

CONTRACTOR has entered into a contract with OWNER for <u>City Wide Sewer Main Rehabilitation</u> <u>Fiscal Year 2022 81000978/1628</u>, which Contract, including any present or future amendment thereto, is incorporated herein by reference and is hereinafter referred to as the Contract.

NOW, THEREFORE, THE CONDITION OF THIS OBLIGATION is such that, if in connection with the Contract, including all duly authorized modifications thereto, prompt payment shall be made to all laborers, subcontractors, teamsters, truck drivers, owners or other suppliers or for equipment employed on the job, and other claimants, for all labor performed in such work whether done for CONTRACTOR, a subcontractor, SURETY, a completion contractor or otherwise (at the full wage rates required by any law of the United States or of the State of Missouri, where applicable), for services furnished and consumed, for repairs on machinery, for equipment, tools, materials, lubricants, oil, gasoline, water, gas, power, light, heat, oil, telephone service, grain, hay, feed, coal, coke, groceries and foodstuffs, either consumed, rented, used or reasonably required for use in connection with the construction of the work or in the performance of the Contract and all insurance premiums, both for compensation and for all other kinds of insurance on the work, for sales taxes and for royalties in connection with, or incidental to, the completion of the Contract, in all instances whether the claim be directly against CONTRACTOR, against SURETY or its completion contractor, through a subcontractor or otherwise, and, further, if CONTRACTOR shall defend, indemnify and hold harmless OWNER from all such claims, demands or suits by any such person or entity, then this obligation shall be void; otherwise, it shall remain in full force and effect.

Any conditions legally required to be included in a Payment Bond on this Contract, including but not limited to those set out in §107.170 RSMo.are included herein by reference.

SURETY agrees that, in the event that CONTRACTOR fails to make payment of the obligations covered by this Bond, it will do so and, further, that within forty-five (45) days of receiving, at the address given below, a claim hereunder stating the amount claimed and the basis for the claim in reasonable detail, it (a) will send an answer to the claimant, with a copy to OWNER stating the amounts that are undisputed and the basis for challenging any amounts that are disputed, and (b) will pay any amounts that are undisputed. The amount of this Bond shall be reduced by and to the extent of any payment or payments made in good faith hereunder.

While this Bond is in force, it may be sued on at the instance of any party to whom any such payment is due, in the name of OWNER to the use for such party. OWNER shall not be liable for the payment of any costs or expenses of any such suit.

No suit shall be commenced or pursued hereunder other than in a state court of competent jurisdiction in Jackson, Clay or Platte County, Missouri, or in the United States District Court for the Western District of Missouri.

way affect the obligations of this Bond; and it does hereby waive notice of any such change, extension of time, or alteration or addition to the terms of the Contract or the Work to be performed thereunder. IN WITNESS WHEREOF, the above parties have executed this instrument the day of \_\_\_\_\_, 20\_\_\_\_. CONTRACTOR Name, address and facsimile number of Contractor I hereby certify that I have authority to execute this document on behalf of Contractor. Title: (Attach corporate seal if applicable) SURETY Name, address and facsimile number of Surety: I hereby certify that (1) I have authority to execute this document on behalf of Surety; (2) Surety has an A.M. Best rating of A-. or better; (3) Surety is named in the current list of "Companies Holding Certificates of Authority as Acceptable Sureties on Federal Bonds and as Acceptable Reinsuring Companies" as published in Circular 570 (most current revision) by the Financial Management Service, Surety Bond Branch, U.S. Department of the Treasury; and(4) Surety is duly licensed to issue bonds in the State of Missouri and in the jurisdiction in which the Project is located. Title: Date: (Attach seal and Power of Attorney)

WAIVER. That SURETY, for value received, hereby expressly agrees that no change, extension of time, alteration or addition to the terms of the Contract or to the Work to be performed thereunder, shall in any



## CERTIFICATE OF LIABILITY INSURANCE

DATE (MM/DD/YYYY)

THIS CERTIFICATE IS ISSUED AS A MATTER OF INFORMATION ONLY AND CONFERS NO RIGHTS UPON THE CERTIFICATE HOLDER. THIS CERTIFICATE DOES NOT AFFIRMATIVELY OR NEGATIVELY AMEND, EXTEND OR ALTER THE COVERAGE AFFORDED BY THE POLICIES BELOW. THIS CERTIFICATE OF INSURANCE DOES NOT CONSTITUTE A CONTRACT BETWEEN THE ISSUING INSURER(S), AUTHORIZED REPRESENTATIVE OR PRODUCER, AND THE CERTIFICATE HOLDER.

IMPORTANT: If the certificate holder is an ADDITIONAL INSURED, the policy(ies) must be endorsed. If SUBROGATION IS WAIVED, subject to the terms and conditions of the policy, certain policies may require an endorsement. A statement on this certificate does not confer rights to the certificate holder in lieu of such endorsement(s).

C	certificate holder in lieu of such endorsement(s).										
PRODUCER						CONTACT NAME:					
4	AGENT NAME AND ADDRESS				PHONE   FAX						
′	TOE! TO MILE THE TEST TEST				(A/C, No, Ext): (A/C, No):						
					ADDRESS:  INSURER(S) AFFORDING COVERAGE NAIC #						
					INSURE	RA · ABC INS				NAIO#	
INSI	RED				INSURE	R B ·				-	
	CONTRACTOR NAME AND ADDRESS					Service PAVES III					
CONTRACTOR NAME AND ADDRESS					INSURER C: INSURER D:					****	
					INSURER E :						
INSURER F:											
CO	VERAGES CER	TIFIC	CATE	NUMBER:				REVISION NUMBER:		17.00	
IN C	THIS IS TO CERTIFY THAT THE POLICIES OF INSURANCE LISTED BELOW HAVE BEEN ISSUED TO THE INSURED NAMED ABOVE FOR THE POLICY PERIOD INDICATED. NOTWITHSTANDING ANY REQUIREMENT, TERM OR CONDITION OF ANY CONTRACT OR OTHER DOCUMENT WITH RESPECT TO WHICH THIS CERTIFICATE MAY BE ISSUED OR MAY PERTAIN, THE INSURANCE AFFORDED BY THE POLICIES DESCRIBED HEREIN IS SUBJECT TO ALL THE TERMS, EXCLUSIONS AND CONDITIONS OF SUCH POLICIES. LIMITS SHOWN MAY HAVE BEEN REDUCED BY PAID CLAIMS.										
INSR LTR	TYPE OF INSURANCE	ADDL	SUBR WVD	POLICY NUMBER		POLICY EFF (MM/DD/YYYY)	POLICY EXP	LIMITS	S		
	GENERAL LIABILITY	11,515						EACH OCCURRENCE	\$ 1,00	0,000	
Α	COMMERCIAL GENERAL LIABILITY	Υ	Y	POLICY NUMBER	1/1/2011	1/1/2011	Current	DANIA OF TO DENTED	\$ 50,0	water and the same	
	CLAIMS-MADE OCCUR							MED EXP (Any one person)	10.00		
								PERSONAL & ADV INJURY	\$ 1,000,000		
								GENERAL AGGREGATE	\$ 2,000,000		
	GEN'L AGGREGATE LIMIT APPLIES PER:							PRODUCTS - COMP/OP AGG	\$ 2,00	0,000	
	POLICY PRO- LOC								\$		
	AUTOMOBILE LIABILITY				23/16/4			COMBINED SINGLE LIMIT (Ea accident)	<b>\$ 1,00</b>	0,000	
A	ANY AUTO ALL OWNED AUTOS AUTOS HIRED AUTOS HIRED AUTOS AUTOS AUTOS AUTOS AUTOS AUTOS AUTOS	Y	Y	POLICY NUMBER		1/1/2011	Current	BODILY INJURY (Per person)	\$		
								BODILY INJURY (Per accident)	\$		
								PROPERTY DAMAGE (Per accident)	\$	- 11/12	
									\$		
A	UMBRELLA LIAB OCCUR	Y	Y	POLICY NUMBER	1/1/2011	Current	EACH OCCURRENCE	\$ 2,00	0,000		
, ·	EXCESS LIAB CLAIMS-MADE			1 OLIO1 NOWIDEN		1/1/2011	Cullent	AGGREGATE	\$ 2,00	0,000	
	DED RETENTION \$ 10,000	1						L MC CTATH   LOTH	\$	W 194	
١.	WORKERS COMPENSATION AND EMPLOYERS' LIABILITY Y/N						WC STATU- OTH-				
A	ANY PROPRIETOR/PARTNER/EXECUTIVE OFFICER/MEMBER EXCLUDED?		Y	POLICY NUMBER		1/1/2011	Current	E.L. EACH ACCIDENT	\$ 1,000,000		
								E.L. DISEASE - EA EMPLOYEE	\$ 1,000,000		
	If yes, describe under DESCRIPTION OF OPERATIONS below	_	-					E.L. DISEASE - POLICY LIMIT	\$ 1.00	00,000	
A	Leased/Rented/Equip. Owned Equipment	N/A	Y	POLICY NUMBER		1/1/2011	Current	Limit, Deductible			
DES	Psuilders Risk/Installation Floater  DESCRIPTION OF OPERATIONS / LOCATIONS / VEHICLES (Attach ACORD 101, Additional Remarks Schedule, if more space is required)										
l	oject No[Title]. Certl					-	•	er entities named in 00800	) SCs a	re named	
	•				•	•	•				
as primary, noncontributing Additional Insureds including products and completed operations, excluding workers compensation, employers liability and											
pro	professional liability. Waiver of subrogation applies as allowed by law. [The policies required above shall contain no exclusions for work expressly within the										
subcontractors scope of work.]											
CERTIFICATE HOLDER CANCELLATION											
City of Kansas City, Missouri[Department]				SHOULD ANY OF THE ABOVE DESCRIBED POLICIES BE CANCELLED BEFORE THE EXPIRATION DATE THEREOF, NOTICE WILL BE DELIVERED IN ACCORDANCE WITH THE POLICY PROVISIONS.							
		[Add	iress]		ALLENS	DIZED DE-0-0-	NT A TIVE				
1.5			AUTHORIZED REPRESENTATIVE								

Kansas City, MO \_\_\_\_\_[Zip]



## AUTHORIZATION TO RELEASE A REVENUE CLEARANCE LETTER

Revenue Division 414 East 12<sup>th</sup> Street, 2<sup>nd</sup> floor, Room 202 W

Kansas City, MO 64106 Phone (816) 513-1135 Fax (816) 513-1077 email: revenue@kcmo.org

I authorize the City of Kansas City, Missouri, Finance Department, Revenue Division, to release a Revenue Clearance Letter for:							
Name of Taxpayer:	Name of Taxpayer:Tax I.D.#						
۸ ما ما برد م م م .	(PRINT)						
Check this box and the City will send the Clearance Letter to you or the contractor designated.  I authorize the City to provide a copy of the Taxpayer's Revenue Clearance Letter to the following:							
NAME (PRINT)	Opy of the Taxpayer a		NESS NA		TITLE		
,							
ADDRESS		CITY, STATE, ZIP CODE					
PHONE NUMBER	FAX NUMBER			E-MAIL ADDRI	ESS		
	1						
☐ I authorize the City to provide the Taxpayer's Revenue Clearance Letter to all City Departments and to publish on the City's internet/intranet website that the Taxpayer is in compliance with the tax ordinances administered by the City's Commissioner of Revenue.							
Please send my 1 <sup>st</sup> Revenue Clearance Letter to:							
(, The Number of Only Department Contract Cosonic E main ax Number)							
This authorization shall expire one (1) y	ear from the date of the	e signat	ture.				
The City, Commissioner of Revenue and the Revenue Division personnel (hereinafter "the City"), are hereby held harmless from any and all liability relating to unauthorized disclosure of confidential tax information resulting from release of information under all applicable confidentiality laws including federal, state, or local including any damages sustained by wrongful transmission of confidential tax information to any other person.							
UNDER PENALTIES OF PERJURY, I DECLARE THAT I HAVE EXAMINED THIS AUTHORIZATION, AND TO THE BEST OF MY KNOWLEDGE AND BELIEF, IT IS TRUE, CORRECT AND COMPLETE.							
I hereby certify that I am the Taxpayer named herein or that I have the authority to execute this authorization and hold harmless agreement on behalf of the Taxpayer.							
NAME (PRINT)		TITLE (IF APPLICABLE)					
SIGNATURE			PHONE I	NUMBER	DATE		

A FACSIMILE OF THIS DOCUMENT SHALL CONSTITUTE AN ORIGINAL



**Finance Department** 

**Revenue Division** 

1118 Oak Street

Kansas City, MO 64106-2786

## DO NOT MAIL atL003

Phone: (816) 513-1120 Fax: (816) 513-1264 Email: revenue@kcmo.org

kcmo.gov/kctax

Letter Id: L1139040512

Taxpayer Id: 1523670784

Date: 25-Oct-2017

TEST TAXPAYER 414 E 12TH ST KANSAS CITY MO 64106-2702

յլվիլի ինկանիկութին անգինական հորդինին անգին

## TAX CLEARANCE STATUS: APPROVED

As of this date, this notice is to inform you that TEST TAXPAYER is current with all taxes and license fees with the City of Kansas City, Mo., Finance Department/ Revenue Division.

Please note this could change if we perform a full review of your accounts in the future. We will let you know if we need to review your accounts. You will need to pay any amounts that are found due at that time.

Mari Ruck

Commissioner of Revenue

ha plan

# GENERAL CONDITIONS TABLE OF CONTENTS



#### ARTICLE 1 DEFINITIONS AND TERMINOLOGY

- 1.01 Defined Terms
- 1.02 Terminology

## **ARTICLE 2 PRELIMINARY MATTERS**

- 2.01 Delivery of Bonds
- 2.02 Evidence of Insurance
- 2.03 Copies of Documents
- 2.04 Commencement of Contract Times; Notice to Proceed
- 2.05 Starting the Work
- 2.06 Before Starting Construction
- 2.07 Initially Acceptable Schedules

## ARTICLE 3 CONTRACT DOCUMENTS: INTENT, AMENDING, REUSE

- 3.01 Intent
- 3.02 Reference to Standards and Specifications of Technical Societies
- 3.03 Reporting and Resolving Discrepancies
- 3.04 Amending and Supplementing Contract Documents
- 3.05 Reuse of Documents

## ARTICLE 4 AVAILABILITY OF LANDS; SUBSURFACE AND PHYSICAL CONDITIONS; REFERENCE POINTS

- 4.01 Availability of Lands
- 4.02 Subsurface and Physical Conditions
- 4.03 Differing Subsurface or Physical Conditions
- 4.04. Physical Conditions Underground Facilities
- 4.05 Reference Points
- 4.06 Asbestos, Lead-Based Paint, PCBs, Petroleum, Hazardous Waste or Radioactive Material

## **ARTICLE 5 BONDS AND INSURANCE**

- 5.01 Performance, Payment and Other Bonds
- 5.02 Licensed Sureties and Insurers
- 5.03 Certificates of Insurance
- 5.04 CONTRACTOR's Liability Insurance
- 5.05 CITY's Liability Insurance
- 5.06 Property Insurance
- 5.07 Waiver of Rights
- 5.08 Receipt and Application of Insurance Proceeds
- 5.09 Partial Utilization Property Insurance

#### **ARTICLE 6 CONTRACTOR'S RESPONSIBILITIES**

- 6.01 Indemnification
- 6.02 Supervision and Superintendence

- 6.03 Services, Working Hours, Labor, Materials and Equipment
- 6.04 Progress Schedule
- 6.05 Recovery Schedules
- 6.06 Substitutes and "Or-Equal" Items
- 6.07 Concerning Subcontractors, Suppliers and Others
- 6.08 Patent Fees and Royalties
- 6.09 Permits
- 6.10 Laws or Regulations
- 6.11 Taxes
- 6.12 Use of Site and Other Areas
- 6.13 Record Documents
- 6.14 Safety and Protection
- 6.15 Safety Representative
- 6.16 Hazard Communication Programs
- 6.17 Emergencies
- 6.18 Shop Drawings and Samples
- 6.19 Continuing the Work
- 6.20 CONTRACTOR's General Warranty and Guarantee

#### **ARTICLE 7 OTHER WORK**

- 7.01 Related Work at Site
- 7.02 Coordination

#### **ARTICLE 8 CITY'S RESPONSIBILITIES**

- 8.01 Communications to CONTRACTOR
- 8.02 Replacement of DESIGN PROFESSIONAL
- 8.03 Furnish Data and Prompt Payment
- 8.04 Lands and Easements; Reports and Tests
- 8.05 Insurance
- 8.06 Change Orders
- 8.07 Inspections, Tests and Approvals
- 8.08 Limitations on CITY's Responsibilities
- 8.09 Undisclosed Hazardous Environmental Condition
- 8.10 Evidence of Financial Arrangements
- 8.11 CITY's Representative
- 8.12 Visits to Site

## ARTICLE 9 DESIGN PROFESSIONAL'S STATUS DURING CONSTRUCTION

- 9.01 General Scope of DESIGN PROFESSIONAL's Duties
- 9.02 Resident Project Representative
- 9.03 Clarifications and Interpretations
- 9.04 Rejecting Defective Work
- 9.05 Shop Drawings, Change Orders and Payments
- 9.06 Determinations for Unit Prices
- 9.07 Decisions on Requirements of Contract Documents and Acceptability of Work
- 9.08 Limitations on DESIGN PROFESSIONAL's Authority and Responsibilities

#### **ARTICLE 10 CHANGES IN THE WORK**

- 10.01 Authorized Changes in the Work
- 10.02 Unauthorized Changes in the Work
- 10.03 Execution of Change Orders
- 10.04 Notification to Surety

## **ARTICLE 11 CHANGE OF CONTRACT PRICE**

- 11.01 Change of Contract Price
- 11.02 Cost of the Work
- 11.03 Cash Allowances
- 11.04 Unit Price Work
- 11.05 Dispute Resolution

## **ARTICLE 12 CONTRACT TIMES**

- 12.01 Time of the Essence
- 12.02 Change of Contract Times
- 12.03 Proof Required To Justify An Extension of Time For Excusable and Compensable Delays
- 12.04 Delays Within CONTRACTOR's Control
- 12.05 Delays Beyond the CITY's and CONTRACTOR's Control
- 12.06 Delay Damages
- 12.07 Dispute Resolution

## ARTICLE 13 TESTS AND INSPECTIONS; CORRECTION, REMOVAL OR ACCEPTANCE OF DEFECTIVE WORK

- 13.01 Access to Work
- 13.02 Tests and Inspections
- 13.03 Notice of Defects
- 13.04 Uncovering Work
- 13.05 CITY May Stop the Work
- 13.06 Correction or Removal of Defective Work
- 13.07 Correction Period
- 13.08 Acceptance of Defective Work
- 13.09 CITY May Correct Defective Work

#### ARTICLE 14 PAYMENTS TO CONTRACTOR AND COMPLETION

- 14.01 Schedule of Values
- 14.02 Application for Progress Payments
- 14.03 Contractor's Warranty of Title
- 14.04 Substantial Completion
- 14.05 Partial Utilization
- 14.06 Final Inspection
- 14.07 Final Payment
- 14.08 Final Completion Delayed
- 14.09 Waiver of Claims
- 14.10 Completion of Work by City

#### ARTICLE 15 SUSPENSION OF WORK AND TERMINATION

- 15.01 CITY May Suspend Work
- 15.02 CITY May Terminate for Default
- 15.03 CITY May Terminate for Convenience

#### **ARTICLE 16 CLAIMS AND DISPUTES**

- 16.01 Definition
- 16.02 Written Notice and Burden of Proof
- 16.03 Time Limits on Claims
- 16.04 Continuing Contract Performance
- 16.05 Injury or Damage to Person or Property
- 16.06 Initial Resolution of Claims and Disputes
- 16.07 Final Resolution of Claims and Disputes

## **ARTICLE 17 MISCELLANEOUS**

- 17.01 Giving Notice

- 17.02 Computation of Times 17.03 Cumulative Remedies 17.04 Survival of Obligations
- 17.05 Controlling Law

## **ARTICLE 1 DEFINITIONS AND TERMINOLOGY**

#### 1.01 Defined Terms

- A. Wherever used in these General Conditions or in the other Contract Documents, the following terms have the meanings indicated which are applicable to both the singular and plural thereof:
  - **1. Addenda** Written or graphic instruments issued prior to the opening of Bids that clarify, correct or change the Bidding Requirements or the Contract Documents.
  - **2. Agreement**—The written Contract between CITY and CONTRACTOR governing the Work to be performed; other Contract Documents are attached to the Agreement and made a part thereof as provided therein.
  - **3. Application for Payment**—The form accepted by CITY's Representative which is to be used by CONTRACTOR in requesting progress or final payments and which is to be accompanied by such supporting documentation as is required by the Contract Documents.
  - **4. Asbestos** Any material that contains more than one percent (1%) Asbestos and is friable or is releasing Asbestos fibers into the air above current action levels established by the United States Occupational Safety and Health Administration.
  - **5. Bid-** The offer or proposal of the Bidder submitted on the Bid Form/Contract setting forth the prices for the Work to be performed. A Bidder's Bid becomes a Contract with CITY if the CITY executes the Bid Form/Contract submitted by Bidder. If the CITY executes the Bid Form/Contract submitted by Bidder, the term "Bidder" shall mean CONTRACTOR.
  - **6. Bidder** One who submits a Bid directly to CITY, as distinct from a sub-bidder who submits a bid to a Bidder. If the CITY executes the Bid Form/Contract submitted by Bidder, the term "Bidder" shall mean CONTRACTOR in both the Bidding Documents and Contract Documents unless the context clearly indicates otherwise.
  - **7. Bidding Documents** The advertisement or Invitation to Bid, Instructions to Bidders, the Bid Form/Contract, and the proposed Contract Documents (including all Addenda issued prior to receipt of Bids).
  - **8. Bidding Requirements-** The advertisement or invitation to bid, Instructions to Bidders, Bid security, and the Bid Form/Contract with any supplements.
  - **9. Bonds** Payment Bond and Performance and Maintenance Bond and other instruments of security.
  - **10. Calendar Day-** Any day shown on the calendar, including Saturdays, Sundays, and holidays.
  - **11. Change Order-** A written document issued by CITY that authorizes an addition, deletion or revision in the Work, or an adjustment in the Contract Price or the Contract Times, issued on or after the Effective Date of the Contract.
  - **12. CITY/OWNER-** Kansas City, Missouri, a constitutionally chartered municipal corporation, with which CONTRACTOR has entered into the Contract and for whom the Work is to be provided.
  - **13. CITY's Representative-** Person or agency designated to act for the Director as provided in these Contract Documents.
  - **14. Consultant-** Person, firm or corporation having a contract with CITY or DESIGN PROFESSIONAL to furnish services as an independent professional associate or Consultant with respect to the Project and who's identified as such in the Supplementary Conditions.

The Consultant(s) is identified and their seals affixed on the Certification Page(s). The certifications describe the respective responsibilities for the Drawings and Specifications prepared by the Consultant(s) and are incorporated into this Contract.

- **15. Contract** The entire and integrated written agreement between CITY and CONTRACTOR concerning the Work that incorporates all Contract Documents. The Bid Form/Contract submitted by Bidder is the Contract between CITY and CONTRACTOR upon execution by CITY. The Contract supersedes prior negotiations, representations, or agreements, whether written or oral.
- 16. Contract Documents- The Contract Documents establish the rights and obligations of the parties and include the Contract, Addenda (which pertain to the Contract Documents), CONTRACTOR's Bid Form/Contract (including documentation accompanying the Bid and any post Bid documentation submitted prior to the Notice of Intent to Contract), the HRD Construction Project Instructions, the Contractor's Utilization Plan/Reguest for Waiver, the Notice to Proceed, the Bonds, these General Conditions, the Supplementary Conditions, the Specifications and the Drawings as the same are more specifically identified in the Project Manual and the certification page(s) of the DESIGN PROFESSIONAL and Consultant(s), together with approved project baseline schedule and amendments thereto and all Written Amendments, Change Orders, Work Change Directives, and DESIGN PROFESSIONAL's written interpretations and clarifications issued on or after the Effective Date of the Contract, and approved Shop Drawings. Reports and drawings of subsurface and physical conditions are not Contract Documents. Only printed or hard copies of the items listed in this Paragraph are Contract Documents. Files in electronic media format of text, data, graphics, and the like that may be furnished by CITY to CONTRACTOR are not Contract Documents, except project schedules submitted by CONTRACTOR and approved by CITY.
- **17. Contract Price** The money payable by CITY to CONTRACTOR for completion of the Work in accordance with the Contract Documents as stated in the Agreement.
- **18. Contract Times** The number of days or the dates stated in the Supplementary Conditions: (a) to achieve Substantial Completion, and (b) to complete the Work so that it is ready for final payment as evidenced by CITY's Representative's written recommendation of final payment.
- **19. CONTRACTOR-** The person, firm, partnership, company, corporation or association licensed or otherwise authorized by law to do business in Missouri, with whom CITY has entered into the Agreement.
  - 20. Day- Shall constitute a Calendar Day.
- **21. DESIGN PROFESSIONAL-** Architect, Engineer or other licensed professional who is either employed by or has contracted with CITY to serve in a design capacity and whose Consultants, members, partners, employees or agents have prepared and sealed the Drawings and Specifications.

The DESIGN PROFESSIONAL(s) is identified and their seals affixed on the Certification Page(s). The certifications describe the respective responsibilities for the Drawings and Specifications prepared by the DESIGN PROFESSIONAL and are incorporated into this Contract.

- **22. DESIGN PROFESSIONAL's Project Representative** The authorized representative of DESIGN PROFESSIONAL who may be assigned to the Site or any part thereof.
- **23. Director** The term Director shall mean the duly appointed executive officer of a department of City who is empowered by the City Charter or by the City Council to enter into a contract on behalf of City, or to grant a permit for improvements to land owned by City. A Director is authorized to delegate this authority to a City employee so designated in writing.
- **24. Drawings** The drawings which graphically show the scope, extent and character of the Work to be furnished and performed by CONTRACTOR and which have been prepared

- by DESIGN PROFESSIONAL and are included in the Contract Documents. Shop Drawings are not Drawings as so defined.
- **25. Effective Date of the Contract** The date indicated in the Contract on which it becomes effective, but if no such date is indicated it means the date on which the Contract is fully executed by CITY.
- **26. General Requirements-** Sections of Division 1 of the Specifications. The General Requirements pertain to all sections of the Specifications.
- **27.** Hazardous Environmental Condition- The presence at the Site of Asbestos, Lead-Based Paint, PCBs, Petroleum, Hazardous Waste, or Radioactive Material in such quantities or circumstances that may present a substantial danger to persons or property exposed thereto in connection with the Work.
- **28. Hazardous Waste-** The term Hazardous Waste shall have the meaning provided in Section 1004 of the Solid Waste Disposal Act (42 USC Section 6903) as amended from time to time.
- **29. Laws or Regulations** Any and all applicable laws, rules, regulations, ordinances, codes and orders of any and all governmental bodies, agencies, authorities and courts having jurisdiction.
- **30. Lead-Based Paint-** Any paint, varnish, stain, or other applied coating that has one (1) mg or more of lead per square centimeter. The terms "leaded paint" and "lead-containing paint" are synonymous with Lead-Based Paint.
- **31. Liens** Liens, charges, security interests or encumbrances upon real property or personal property.
- **32. Milestone-** A principal event specified in the Contract Documents relating to an intermediate completion date or time prior to Substantial Completion of all the Work.
- **33. Notice of Intent to Contract** The written notice by CITY to the apparent successful Bidder stating that upon compliance by that apparent successful Bidder with the conditions in the Bid Documents enumerated, within the time specified, and upon enactment of an appropriate ordinance or resolution, CITY will sign and deliver the Contract.
- **34. Notice to Proceed** A written notice given by CITY to CONTRACTOR fixing the date on which the Contract Times will commence to run and on which CONTRACTOR shall start to perform CONTRACTOR's obligations under the Contract Documents.
- **35. Partial Utilization** Use by CITY of a substantially completed part of the Work for the purpose for which it is intended (or a related purpose) prior to Substantial Completion of all the Work.
  - 36. PCBs- Polychlorinated biphenyls.
- **37. Petroleum** Petroleum, including crude oil or any fraction thereof which is liquid at standard conditions of temperature and pressure (60 degrees Fahrenheit and 14.7 pounds per square inch absolute), such as oil, petroleum, fuel oil, oil sludge, oil refuse, gasoline, kerosene, and oil mixed with other non-Hazardous Wastes and crude oils.
- **38. Project** The total construction of which the Work to be provided under the Contract Documents may be the whole, or a part as indicated elsewhere in the Contract Documents.
- **39. Project Manual-** The documentary information prepared for bidding and constructing the Work. A listing of the contents of the Project Manual may be issued in one or more volumes and is contained in the table(s) of contents.
- **40. Radioactive Material-** Source, special nuclear, or byproduct material as defined by the Atomic Energy Act of 1954 (42 USC Section 2011 et seq.) as amended from time to time.

- **41. Samples** Physical examples of materials, equipment, or workmanship that are representative of some portion of the Work and which establish the standards by which such portion of the Work will be judged.
- **42. Shop Drawings** All drawings, diagrams, illustrations, schedules and other data or information which are specifically prepared or assembled by or for CONTRACTOR and submitted by CONTRACTOR to illustrate some portion of the Work.
- **43. Site-** Lands or areas indicated in the Contract Documents as being furnished by CITY upon which the Work is to be performed, including rights-of-way and easements for access thereto, and such other lands furnished by CITY which are designated for the use of CONTRACTOR.
- **44. Specifications** Those portions of the Contract Documents consisting of written technical descriptions of materials, equipment, construction systems, standards and workmanship as applied to the Work and certain administrative details applicable thereto.
- **45. Subcontractor** Any individual, firm, partnership, company, corporation or association licensed or otherwise authorized by law to do business in Missouri, to whom CONTRACTOR, with written notification to CITY, has entered into an agreement to perform a part of the Work.
- **46. Substantial Completion** When Work (or a specified part thereof) has progressed to the point where, in the opinion of DESIGN PROFESSIONAL as evidenced by DESIGN PROFESSIONAL's definitive certificate of Substantial Completion, it is sufficiently complete, in accordance with the Contract Documents, so that the Work (or specified part) can be utilized for the purposes for which it is intended. The terms "substantially complete" and "substantially completed" as applied to all or part of the Work refer to Substantial Completion thereof.
- **47. Supplementary Conditions** The part of the Contract Documents which amends and/or supplements these General Conditions.
- **48. Supplier** A manufacturer, fabricator, supplier, distributor, materialman or vendor having a direct contract with CONTRACTOR or with any Subcontractor to furnish materials or equipment to be incorporated into the Work by CONTRACTOR or any Subcontractor.
- **49. Underground Facilities** All pipelines, conduits, ducts, cables, wires, manholes, vaults, tanks, tunnels or other such facilities or attachments, and any encasements containing such facilities which have been installed underground to furnish any of the following services or materials: electricity, gases, steam, liquid petroleum products, telephone or other communications, cable television, water, wastewater, storm water, other liquids or chemicals, or traffic or other control systems.
  - **50. Unit Price Work** Work to be paid for on the basis of unit prices.
- **51. Work** The entire completed construction or the various separately identifiable parts thereof required to be furnished under the Contract Documents. Work includes and is the result of performing or furnishing labor, and furnishing and incorporating material and equipment into the construction, and furnishing documents, all as required by the Contract Documents.
- **52. Work Change Directive-** A written directive to CONTRACTOR, issued on or after the Effective Date of the Contract, signed by CITY and recommended by DESIGN PROFESSIONAL, ordering an addition, deletion or revision in the Work, or responding to differing or unforeseen subsurface or physical conditions under which the Work is to be performed, or to emergencies. A Work Change Directive will not change the Contract Price or the Contract Times, but is evidence that the parties expect that the change directed or documented by a Work Change Directive will be incorporated in a subsequently issued Change Order following negotiations by the parties as to its effect, if any, on the Contract Price or Contract Times.
- **53. Work Day** Any day during which the CONTRACTOR is able to work a period of six (6) hours or more. Days that are not Work Days are days during which the CONTRACTOR is

unable to work for a period of six (6) hours by reason of strikes, boycotts, labor disputes, embargoes, unusual delays in transportation or shortage of material, acts of God, acts of the public enemy, acts of superior governmental authority, weather conditions, riots, rebellion, sabotage, or any other circumstances for which CONTRACTOR is not responsible or which is not within its control. Saturdays, Sundays, and holidays on which the CONTRACTOR's forces engage in Work requiring the presence of an inspector, will be considered as Work Days.

**54. Written Amendment**- A written statement modifying the Contract Documents, signed by CITY and CONTRACTOR on or after the Effective Date of the Contract and normally dealing with the non-engineering or non-technical rather than strictly construction-related aspects of the Contract Documents.

## 1.02 Terminology

## A. Intent of Certain Terms or Adjectives

1. Whenever in the Contract Documents the terms "as ordered," "as directed," "as required," "as allowed," "as approved," or terms of like effect or import are used, or the adjectives "reasonable," "suitable," "acceptable," "proper" or "satisfactory" or adjectives of like effect or import are used to describe a requirement, direction, review or judgment of DESIGN PROFESSIONAL as to the Work, it is intended that such requirement, direction, review or judgment will be solely to evaluate, in general, the completed Work for compliance with the requirements of and information in the Contract Documents and conformance with the design concept of the completed Project as a functioning whole as shown or indicated in the Contract Documents (unless there is a specific statement indicating otherwise). The use of any such term or adjective shall not be effective to assign to DESIGN PROFESSIONAL any duty or authority to supervise or direct the furnishing or performance of the Work or any duty or authority to undertake responsibility contrary to the provisions of Paragraph 9.08 or any other provision of the Contract Documents.

#### B. Defective

1. The word "defective," when modifying the word "Work," refers to Work that is unsatisfactory, faulty or deficient, in that it does not conform to the Contract Documents, or does not meet the requirements of any inspection, reference standard, test or approval referred to in the Contract Documents, or has been damaged prior to CITY's Representative's recommendation of final payment (unless responsibility for the protection thereof has been assumed by CITY at Substantial Completion in accordance with Paragraph 14.04 or 14.05).

#### C. Furnish, Install, Perform, Provide

- 1. The word "furnish," when used in connection with services, materials, or equipment, shall mean to supply and deliver said services, materials, or equipment to the Site (or some other specified location) ready for use or installation and in usable or operable condition.
- 2. The word "install," when used in connection with services, materials, or equipment, shall mean to put into use or place in final position said services, materials, or equipment complete and ready for intended use.
- 3. The words "perform" or "provide," when used in connection with services, materials, or equipment, shall mean to furnish and install said services, materials, or equipment complete and ready for intended use.
- 4. When "furnish," "install," "perform," or "provide" is not used in connection with services, materials, or equipment in a context clearly requiring an obligation of CONTRACTOR, "provide" is implied.
- **D**. Unless stated otherwise in the Contract Documents, words and phrases which have a well-known technical or construction industry or trade meanings are used in the Contract Documents in accordance with such recognized meaning.

## **ARTICLE 2 PRELIMINARY MATTERS**

## 2.01 Delivery of Bonds

**A**. CONTRACTOR shall deliver to CITY such Bonds as CONTRACTOR may be required to furnish.

#### 2.02 Evidence of Insurance

**A**. CONTRACTOR shall deliver to CITY certificates of insurance or other evidence of insurance that CITY may request, which CONTRACTOR is required to purchase and maintain in accordance with Article 5 or any other applicable provision in the Contract Documents.

## 2.03 Copies of Documents

**A**. CITY shall furnish to CONTRACTOR one (1) copy of the Drawings and Specifications, including addenda.

## 2.04 Commencement of Contract Times; Notice to Proceed

A. The Contract Times will commence to run on the date indicated in the Notice to Proceed.

## 2.05 Starting the Work

**A**. CONTRACTOR shall start to perform the Work on the date when the Contract Times commence to run, but no Work shall be done at the Site prior to the date on which the Contract Times commence to run, unless otherwise indicated in the Notice to Proceed.

## 2.06 Before Starting Construction

- **A**. CONTRACTOR's Review of Contract Documents: Before undertaking each part of the Work, CONTRACTOR shall carefully study and compare the Contract Documents and check and verify pertinent figures shown thereon and all applicable field measurements. CONTRACTOR shall promptly report in writing to DESIGN PROFESSIONAL any conflict, error, ambiguity or discrepancy which CONTRACTOR may discover and shall obtain a written interpretation or clarification from DESIGN PROFESSIONAL before proceeding with any Work affected thereby. CONTRACTOR shall not be liable to CITY or DESIGN PROFESSIONAL for failure to report any conflict, error, ambiguity or discrepancy in the Contract Documents, unless CONTRACTOR knew or reasonably should have known thereof.
- **B**. Preliminary Schedules: Within ten (10) days after the Effective Date of the Contract, or on such later date as CITY's Representative shall provide in writing, CONTRACTOR shall submit to CITY's Representative for review:
  - 1. Preliminary Project Schedule: CONTRACTOR shall submit a proposed project schedule for CITY's acceptance. The proposed project schedule shall include a detailed and comprehensive construction schedule utilizing a critical path method diagram network that (a) shows all major procurement and construction elements and phases of the Project; (b) breaks down each element or phase by trade; (c) shows early and late starts so that all float time will be accurately identified; (d) all other activities necessary for the timely completion of the Project in accordance with the scheduled dates for Substantial and Final Completion; and (e) highlights the project's critical path. CITY's acceptance is expressly limited to CITY's acknowledgement that, based upon CITY's limited review, the dates of Substantial Completion and Milestone dates are acceptable. After final acceptance of the preliminary project schedule by the CITY, it shall be considered the project baseline schedule pursuant to Paragraph 2.07(B).
  - 2. Preliminary schedule of Shop Drawings and Sample submittals which will list each required submittal and the times for submitting, reviewing and processing such submittal; and

- 3. Preliminary 01290.02 Schedule of Values for all of the Work which will include quantities and prices of items which when added together equals the Contract Price and will subdivide the Work into component parts in sufficient detail to serve as the basis for progress payments during performance of the Work. Such prices will include an appropriate amount of overhead and profit applicable to each item of Work.
- **C**. Preconstruction Conference: Before any Work at the Site may be started, a conference attended by CONTRACTOR, DESIGN PROFESSIONAL and others, as appropriate, will be scheduled by CITY's Representative to establish a working understanding among the parties as to the Work and to discuss the schedules referred to in Paragraph 2.06 B, procedures for handling Shop Drawings and other submittals, processing Applications for Payment, maintaining required records, Claims process, dispute resolution or any other applicable provisions of the Contract Documents.

## 2.07 Acceptable Schedules

- **A**. Acceptable schedule: The Contractor shall update and submit to the CITY for review the preliminary schedule within seven (7) Calendar Days after the Notice to Proceed.
  - 1. The CITY shall review and make any necessary comments and/or adjustments to the updated preliminary schedule. The Contractor shall incorporate the CITY's comments and resubmit the updated preliminary schedule within seven (7) Calendar Days from receipt of the CITY's comments.
- **B**. Project Baseline Schedule: The accepted updated preliminary schedule shall be considered the project baseline schedule and shall be used by the CONTRACTOR for planning, scheduling, managing, and executing the Work. The project baseline schedule shall not be changed without the written consent of CITY. The project baseline schedule may be further modified by the Supplemental Conditions.
- **C**. CONTRACTOR's schedule of values will be acceptable to CITY's Representative as to form and substance if it provides a reasonable allocation of the Contract Price to component parts of the Work.

## ARTICLE 3 CONTRACT DOCUMENTS: INTENT, AMENDING, REUSE

## **3.01** Intent

- **A**. The Contract Documents comprise the entire Contract between CITY and CONTRACTOR concerning the Work.
- **B**. It is the intent of the Contract Documents to describe a functionally complete Project (or part thereof) to be constructed in accordance with the Contract Documents. Any Work, materials or equipment that may reasonably be inferred from the Contract Documents or from prevailing custom or trade usage as being required to produce the intended result will be furnished and performed whether or not specifically called for at no additional cost to CITY. Clarifications and interpretations of the Contract Documents shall be issued by DESIGN PROFESSIONAL as provided in Paragraph 9.03.
- **C**. Correlation and intent of documents: The Drawings and Specifications are intended to supplement each other. Any Work shown on the Drawings and not mentioned in the Specifications (or vice versa) shall be as binding and shall be completed the same as if mentioned or shown on both. In the event of conflicts or discrepancies among the Contract Documents, interpretations will be based on the following priorities:
  - 1. Change Orders and Written Amendments
  - 2. Project Baseline Schedule Requirements
  - 3. Approved Shop Drawings
  - 4 Addenda, with those of later date having precedence over those of earlier date

- 5. The Supplementary Conditions
- 6. The General Conditions
- 7. Drawings and Specifications
- **D**. In the case of an inconsistency between Drawings and Specifications, the requirements of the Specifications shall govern. If Drawings are in conflict, larger scale details shall govern over smaller or no-scale Drawings. If Specification sections are in conflict with each other, the conflict shall be resolved by DESIGN PROFESSIONAL in accordance with reasonable interpretation of such documents.
- **E**. The general character of the detailed Work is shown on the Drawings, but minor modifications may be made in the full size or scale details. Where the word "similar" occurs on the Drawings, it shall be used in its general sense and not as meaning identical, and all details shall be worked out in relation to their location and their connection to the other parts of the Work. Where on any Drawings a portion of the Work is drawn out and the remainder is indicated in outline, the parts drawn out shall apply also to all other like portions of the Work. Where ornaments or other details are indicated by starting only, such details shall be continued throughout the courses or parts in which they occur and shall also apply to all other similar parts in the Work, unless otherwise indicated.

## 3.02 Reference to Standards and Specifications of Technical Societies

- **A**. Reference to standards, specifications, manuals or codes of any technical society, organization or association, or to Laws or Regulations, whether such reference be specific or by implication, shall mean the latest standard, specification, manual, code or Laws or Regulations in effect at the time of opening of Bids (or on the date of CONTRACTOR's proposal if there are no Bids), except as may be otherwise specifically stated in the Contract Documents.
  - 1. No provision of any such standard, specification, manual, code or instruction of Supplier shall be effective to change the duties or responsibilities of CITY, CONTRACTOR or DESIGN PROFESSIONAL, or any of their Subcontractors, Consultants, agents, or employees from those set forth in the Contract Documents, nor shall it be effective to assign to CITY or DESIGN PROFESSIONAL or any of their Consultants, agents or employees any duty or authority to supervise or direct the furnishing or performance of the Work or any duty or authority to undertake responsibility inconsistent with the provisions of the Contract Documents.

## 3.03 Reporting and Resolving Discrepancies

- **A. Reporting Discrepancies**: If, during the performance of the Work, CONTRACTOR discovers any conflict, error, ambiguity or discrepancy within the Contract Documents or between the Contract Documents and any provision of any Laws or Regulations applicable to the performance of the Work or of any standard, specification, manual, code or any instruction of any Supplier referred to in Paragraph 6.07, CONTRACTOR shall report it immediately to DESIGN PROFESSIONAL in writing. CONTRACTOR shall not proceed with the Work affected thereby (except in an emergency as authorized by Paragraph 6.17) until an amendment or supplement to the Contract Documents has been issued by one of the methods indicated in Paragraph 3.04; provided, however, that CONTRACTOR shall not be liable to CITY or DESIGN PROFESSIONAL for failure to report any such conflict, error, ambiguity or discrepancy unless CONTRACTOR knew or reasonably should have known thereof.
- **B.** Resolving Discrepancies. The provisions of the Contract Documents shall take precedence in resolving any conflict, error, ambiguity or discrepancy between the provisions of the Contract Documents and:
  - 1. the provisions of any standard, specification, manual, code or instruction (whether or not specifically incorporated by reference in the Contract Documents); or
    - 2. the provisions of any Laws or Regulations applicable to the performance of the Work.

## 3.04 Amending and Supplementing Contract Documents

- **A**. The Contract Documents may be amended to provide for additions, deletions and revisions in the Work or to modify the terms and conditions thereof in one or more of the following ways:
  - 1. a Written Amendment or
  - 2. a Change Order (pursuant to Article 10), whether pursuant to a Work Change Directive or otherwise.
- **B**. The requirements of the Contract Documents may be supplemented and minor variations and deviations in the Work may be authorized, in one or more of the following ways
  - 1. DESIGN PROFESSIONAL's approval of a Shop Drawing or Sample (pursuant to Paragraph 6.18), or
  - 2. DESIGN PROFESSIONAL's written interpretation or clarification (pursuant to Paragraph 9.03).

#### 3.05 Reuse of Documents

- **A**. CONTRACTOR and any Subcontractor or Supplier or other person or organization performing or furnishing any of the Work under this Contract:
  - 1. shall not have or acquire any title to or ownership rights in any of the Drawings, Specifications or other documents (or copies of any thereof) prepared by or bearing the seal of DESIGN PROFESSIONAL or Consultant, and
  - 2. shall not reuse any of such Drawings, Specifications, other documents or copies thereof on extensions of the Project or any other project without written consent of CITY, and of DESIGN PROFESSIONAL or Consultant, as applicable, and specific written verification or adaptation by DESIGN PROFESSIONAL or Consultant.

This prohibition will survive final payment, completion, and acceptance of the Work, or termination or completion of the Contract. Nothing herein shall preclude CONTRACTOR from retaining copies of the Contract Documents for record purposes.

## ARTICLE 4 AVAILABILITY OF LANDS; SUBSURFACE AND PHYSICAL CONDITIONS; REFERENCE POINTS

## 4.01 Availability of Lands

**A**. CITY shall furnish the Site. CITY shall identify any encumbrances or restrictions not of general application but specifically related to use of lands so furnished with which CONTRACTOR will have to comply in performing the Work. Easements for permanent structures or permanent changes in existing facilities will be obtained and paid for by CITY, unless otherwise provided in the Contract Documents. If CONTRACTOR and CITY are unable to agree on entitlement to or the amount or extent of any adjustments in the Contract Price or the Contract Times or both as a result of any delay in CITY's furnishing these lands, rights-of-way or easements, CONTRACTOR may make a Claim as provided in Article 16. CONTRACTOR shall provide for all additional lands and access thereto that may be required for temporary construction facilities or storage of materials and equipment.

## 4.02 Subsurface and Physical Conditions

- **A. Reports and Drawings**: Reference is made to the Supplementary Conditions for identification of:
  - 1. Subsurface Conditions: Those reports of explorations and tests of subsurface conditions at or contiguous to the Site that have been utilized by DESIGN PROFESSIONAL in preparing the Contract Documents; and

- 2. Physical Conditions: Those drawings of physical conditions in or relating to existing surface or subsurface structures at or contiguous to the Site (except Underground Facilities) that have been utilized by DESIGN PROFESSIONAL in preparing the Contract Documents.
- **B.** Limited Reliance by CONTRACTOR on Technical Data Authorized: CONTRACTOR may rely upon the general accuracy of the technical data contained in reports and drawings of subsurface or physical conditions, but such reports and drawings are not Contract Documents. The technical data is identified in the Supplementary Conditions. Except for reliance on such technical data, CONTRACTOR may not rely upon or make any Claim against CITY, DESIGN PROFESSIONAL or any Consultant with respect to:
  - 1. the completeness of such reports and drawings for CONTRACTOR's purposes, including, but not limited to, any aspects of the means, methods, techniques, sequences and procedures of construction to be employed by CONTRACTOR and safety precautions and programs incident thereto; or
  - 2. other data, interpretations, opinions and information contained in such reports or shown or indicated in such drawings, or
  - 3. any CONTRACTOR interpretation of or conclusion drawn from any technical data or any such other data, interpretations, opinions or information.

## 4.03 Differing Subsurface or Physical Conditions

- **A. Notice of Differing Subsurface or Physical Conditions**. If CONTRACTOR believes that any subsurface or physical condition at or contiguous to the Site that is uncovered or revealed either:
  - 1. is of such a nature as to establish that any technical data on which CONTRACTOR is entitled to rely as provided in Paragraphs 4.02 A and 4.02 B is materially inaccurate; or
    - 2. is of such a nature as to require a change in the Contract Documents; or
    - 3. differs materially from that shown or indicated in the Contract Documents; or
  - 4. is of an unusual nature, and differs materially from conditions ordinarily encountered and generally recognized as inherent in work of the character provided for in the Contract Documents; then CONTRACTOR shall, promptly after becoming aware thereof and before further disturbing the subsurface or physical conditions or performing any Work in connection therewith (except in an emergency as required by Paragraph 6.17), notify CITY and DESIGN PROFESSIONAL in writing about such condition(s). CONTRACTOR shall not further disturb such conditions or perform any Work in connection therewith (except as aforesaid) until receipt of written order to do so.
- **B. DESIGN PROFESSIONAL's Review**: After receipt of notice as required by Paragraph 4.03 A, DESIGN PROFESSIONAL will promptly review the pertinent conditions, determine the necessity for CITY to obtain additional exploration or tests with respect thereto and notify CITY in writing (with a copy to CONTRACTOR) of DESIGN PROFESSIONAL's findings and conclusions.
- **C.** Possible Contract Documents Change: If CITY concludes that a change in the Contract Documents is required as a result of a condition that meets one or more of the categories in Paragraph 4.03 A, a Work Change Directive or a Change Order will be issued as provided in Article 10 to reflect and document the consequences of such change.
- **D. Possible Price or Times Adjustments**: An equitable adjustment in the Contract Price or in the Contract Times, or both, will be allowed to the extent that the existence of a subsurface or physical condition causes an increase or decrease in CONTRACTOR's cost of, or time required for, performance of the Work; subject, however, to the following:
  - 1. the condition must meet any one or more of the categories described in Paragraphs 4.03 A.1 through 4.03 A.4, inclusive;

- 2. a change in the Contract Documents pursuant to Paragraph 4.03 C will not be an automatic authorization of, nor a condition precedent to, entitlement to any such adjustments;
- 3. with respect to Work that is paid for on a unit price basis, any adjustment in Contract Price will be subject to the provisions of Paragraphs 9.06 and 11.04; and
- 4. CONTRACTOR shall not be entitled to any adjustment in the Contract Price or Contract Times if;
  - a. CONTRACTOR knew, or by the exercise of ordinary care could have known, of such conditions at the time CONTRACTOR made a final commitment to CITY with respect to Contract Price and Contract Times by the submission of a Bid; or
  - b. the existence of such condition could reasonably have been discovered or revealed as a result of any examination, investigation, exploration, test or study of the Site and contiguous areas required by the Bidding Requirements or Contract Documents to be conducted by or for CONTRACTOR prior to CONTRACTOR's making such final commitment; or
    - c. CONTRACTOR failed to give the written notice as required by Paragraph 4.03 A.
- **E.** If CITY and CONTRACTOR are unable to agree on entitlement to, or magnitude of, an equitable adjustment in the Contract Price pursuant to Article 11 and/or Contract Times pursuant to Article 12, a Claim may be made therefore as provided in Article 16. However, CITY, DESIGN PROFESSIONAL and Consultants shall not be liable to CONTRACTOR for any costs, losses or damages (including but not limited to all fees and charges of engineers, architects, attorneys, and other professionals and all other dispute resolution costs) sustained by CONTRACTOR on or in connection with any other project or anticipated project.

## 4.04. Physical Conditions – Underground Facilities

- **A. Shown or Indicated**: The information and data shown or indicated in the Contract Documents with respect to existing Underground Facilities at or contiguous to the Site is based on information and data furnished to CITY or DESIGN PROFESSIONAL by the owners of such Underground Facilities or by others.
  - 1. CITY and DESIGN PROFESSIONAL shall not be responsible for the accuracy or completeness of any such information or data; and
  - 2. The cost of all of the following will be included in the Contract Price and CONTRACTOR shall have full responsibility for:
    - a. reviewing and checking all such information and data,
    - b. locating all Underground Facilities shown or indicated in the Contract Documents,
    - c. coordination of the Work with the owners of such Underground Facilities during construction, and
    - d. the safety and protection of all such Underground Facilities as provided in Paragraph 6.14 and repairing any damage thereto resulting from the Work.
- **B. Not Shown or Indicated**: If an Underground Facility is uncovered or revealed at or contiguous to the Site, and was not shown or indicated in the Contract Documents, or was shown or indicated incorrectly in the Contract Documents, CONTRACTOR shall, promptly after becoming aware thereof and before further disturbing conditions affected thereby or performing any Work in connection therewith (except in an emergency as required by Paragraph 6.17), identify the owner of such Underground Facility and give written notice to that owner and to CITY and DESIGN PROFESSIONAL.
- **C. DESIGN PROFESSIONAL's Review**: After receipt of notice as required by Paragraph 4.04 B, DESIGN PROFESSIONAL will promptly review the consequences of the existence of the Underground Facility and notify CITY in writing (with a copy to CONTRACTOR) of DESIGN PROFESSIONAL's findings and conclusions.

- **D. Possible Contract Documents Change**: If CITY concludes that a change in the Contract Documents is required as a result of the existence of an Underground Facility that either was not shown, or was shown incorrectly, in the Contract Documents, a Work Change Directive or Change Order will be issued as provided in Article 10 to reflect and document the consequences of such change.
- **E. Possible Price or Times Adjustments**: An equitable adjustment in the Contract Price or in the Contract Times, or both, will be allowed to the extent that the existence of the Underground Facility causes an increase or decrease in CONTRACTOR's cost of, or time required for, performance of the Work; subject, however, to the following:
  - 1. a change in the Contract documents pursuant to Paragraph 4.04 D will not be an automatic authorization of, nor a condition precedent to, entitlement to any such adjustments;
  - 2. with respect to Work that is paid for on a unit price basis, any adjustment in Contract Price will be subject to the provisions of Paragraphs 9.06 and 11.04; and
  - 3. CONTRACTOR shall not be entitled to any adjustment in the Contract Price or Contract Times if;
    - a. CONTRACTOR knew, or by the exercise of ordinary care could have known, of the existence of the Underground Facility at the time CONTRACTOR made a final commitment to CITY with respect to Contract Price and Contract Times by the submission of a Bid; or
    - b. the existence of the Underground Facility could reasonably have been discovered or revealed as a result of any examination, investigation, exploration, test or study of the Site and contiguous areas required by the Bidding Requirements or Contract Documents to be conducted by or for CONTRACTOR prior to CONTRACTOR's making such final commitment; or
      - c. CONTRACTOR failed to give the written notice as required by Paragraph 4.04 B.
- **F.** If CITY and CONTRACTOR are unable to agree on entitlement to, or magnitude of, an equitable adjustment in the Contract Price pursuant to Article 11 and/or Contract Times pursuant Article 12, a Claim may be made therefore as provided in Article 16. However, CITY, DESIGN PROFESSIONAL and Consultants shall not be liable to CONTRACTOR for any costs, losses or damages (including but not limited to all fees and charges of engineers, architects, attorneys, and other professionals and all other dispute resolution costs) sustained by CONTRACTOR on or in connection with any other project or anticipated project.

#### 4.05 Reference Points

**A**. CITY shall provide engineering surveys to establish reference points for construction that in DESIGN PROFESSIONAL's judgment are necessary to enable CONTRACTOR to proceed with the Work. CONTRACTOR shall be responsible for laying out the Work, shall protect and preserve the established reference points and property monuments, and shall make no changes or relocations without the prior written approval of CITY. CONTRACTOR shall report to DESIGN PROFESSIONAL whenever any reference point or property monument is lost or destroyed or requires relocation because of necessary changes in grades or locations, and shall be responsible for the accurate replacement or relocation of such reference points or property monuments by professionally qualified personnel.

## 4.06 Asbestos, Lead-Based Paint, PCBs, Petroleum, Hazardous Waste or Radioactive Material

**A. Reports and Drawings**: Reference is made to the Supplementary Conditions for the identification of those reports and drawings relating to a Hazardous Environmental Condition identified at the Site, if any, that have been utilized by the DESIGN PROFESSIONAL in the preparation of the Contract Documents.

- **B.** Limited Reliance by CONTRACTOR on Technical Data Authorized: CONTRACTOR may rely upon the general accuracy of the technical data contained in reports and drawings relating to a Hazardous Environmental Condition at the Site, but such reports and drawings are not Contract Documents. Such technical data is identified in the Supplementary Conditions. Except for such reliance on such technical data, CONTRACTOR may not rely upon or make any Claim against CITY, DESIGN PROFESSIONAL or any Consultant with respect to:
  - 1. the completeness of such reports and drawings for CONTRACTOR's purposes, including, but not limited to, any aspects of the means, methods, techniques, sequences and procedures of construction to be employed by CONTRACTOR and safety precautions and programs incident thereto; or
  - 2. other data, interpretations, opinions and information contained in such reports or shown or indicated in such drawings; or
  - 3. any CONTRACTOR interpretation of or conclusion drawn from any technical data or any such other data, interpretations, opinions or information.
- **C**. CONTRACTOR shall not be responsible for any Hazardous Environmental Condition uncovered or revealed at the Site which was not shown or indicated in Drawings or Specifications or identified in the Contract Documents to be within the scope of the Work. CONTRACTOR shall be responsible for all Hazardous Environmental Conditions created with any materials brought to the Site by CONTRACTOR, Subcontractors, Suppliers, or anyone else for whom CONTRACTOR is responsible. CONTRACTOR shall not be entitled to an extension of the Contract Times or an increase in the Contract Price if CONTRACTOR, Subcontractor, Supplier or anyone for whom CONTRACTOR is responsible created any Hazardous Environmental Condition at the Site or in connection with the Work.
- **D**. If CONTRACTOR encounters a Hazardous Environmental Condition at the Site or if CONTRACTOR or anyone for whom CONTRACTOR is responsible creates a Hazardous Environmental Condition at the Site, CONTRACTOR shall immediately:
  - 1. secure or otherwise isolate such condition;
  - 2. stop all Work in connection with such condition and in any area affected thereby (except in an emergency as required by Paragraph 6. 15); and
  - 3. notify CITY and DESIGN PROFESSIONAL (and promptly thereafter confirm such notice in writing). CITY shall promptly consult with DESIGN PROFESSIONAL concerning the necessity for CITY to retain a qualified expert to evaluate such condition or take corrective action, if any.
- **E**. CONTRACTOR shall neither resume Work nor be required to resume Work in connection with such condition or in any affected area until after CITY has obtained any required permits related thereto and delivered to CONTRACTOR written notice:
  - 1. specifying that such condition and any affected area is or has been rendered safe for the resumption of Work; or
  - 2. specifying any special conditions under which such Work may be resumed safely. If CITY and CONTRACTOR cannot agree as to entitlement to or on the amount or extent, if any, of any adjustment in Contract Price pursuant to Article 11and/or Contract Times to pursuant to Article 12 as a result of such Work stoppage or such special conditions under which Work is agreed to be resumed by CONTRACTOR, a Claim may be made therefore as provided in Article 16.
- **F.** If after receipt of written notice as required in Paragraph 4.06 E, CONTRACTOR does not agree to resume Work based on a reasonable belief it is unsafe, or does not agree to resume such Work under special conditions specified in the notice, then CITY may order the portion of the Work that is in the area affected by such condition to be deleted from the Work. If CITY and CONTRACTOR cannot agree as to entitlement to or magnitude of an equitable adjustment in Contract Price pursuant to Article 11and/or Contract Times pursuant to Article 12 as a result of

deleting such portion of the Work, then a Claim may be made therefore as provided in Article 16. CITY may have such deleted portion of the Work performed by CITY's own forces or others in accordance with Article 7.

- **G**. The provisions of Paragraphs 4.02, 4.03, and 4.04 are not intended to apply to a Hazardous Environmental Condition uncovered or revealed at the Site.
- **H**. All materials used, whether new or salvaged, shall be asbestos-free materials. CONTRACTOR shall immediately call to the attention of the CITY's Representative any specified material or product which the CONTRACTOR knows or suspects to contain asbestos, whether new or salvaged.

## **ARTICLE 5 BONDS AND INSURANCE**

## 5.01 Performance, Payment and Other Bonds

- **A**. CONTRACTOR shall furnish Performance and Maintenance and Payment Bonds, each in an amount at least equal to the Contract Price, as set out in the Contract Documents, as security for the faithful performance and payment of all CONTRACTOR's obligations under the Contract Documents. These Bonds shall remain in effect at least until one (1) year after the date when final payment of the Contract becomes due, except as provided otherwise by Laws or Regulations or by the Contract Documents. CONTRACTOR shall also furnish such other Bonds as are required by the Supplementary Conditions.
- **B**. All Bonds shall be in the form prescribed by the Contract Documents except as provided otherwise by Laws or Regulations. A certified copy of the agent's authority to act must accompany all Bonds signed by an agent.
- **C**. If the surety on any Bond furnished by CONTRACTOR is declared bankrupt or becomes insolvent, or its right to do business is terminated in any state where any part of the Project is located or it ceases to meet the requirement of Paragraph 5.01 B, CONTRACTOR shall within twenty (20) days thereafter substitute another Bond and surety, both of which must be acceptable to CITY.

#### 5.02 Licensed Sureties and Insurers

**A**. All Bonds and insurance required by the Contract Documents to be purchased and maintained by CITY or CONTRACTOR shall be obtained from surety or insurance companies that are duly licensed in the State of Missouri and in the jurisdiction in which the Project is located, if not in Missouri, to issue Bonds or insurance policies for the limits and coverages so required. All surety and insurance companies shall hold an A.M. Best rating of A-, V, or better.

## 5.03 Certificates of Insurance

- **A**. CONTRACTOR shall deliver to CITY and DESIGN PROFESSIONAL, prior to the start of any Work at the Project Site, properly completed certificates of insurance or other evidence that the required insurance is in full force and effect, in a form acceptable to CITY. The receipt or acceptance of a certificate of insurance that does not incorporate the required terms and coverage shall not constitute a waiver by the City of the insurance requirements contained in the Contract Documents.
- **B**. All policies of insurance (and the certificates or other evidence thereof) required to be purchased and maintained by CONTRACTOR in accordance with Paragraphs 5.04 and 5.06 will contain waiver provisions in accordance with Paragraph 5.07 A. The certificates of insurance will contain a provision stating that should any of the policies described in the certificate be cancelled before the expiration date thereof, notice will be delivered in accordance with the policy provisions.
- **C.** If the coverage afforded is cancelled or changed or its renewal is refused, CONTRACTOR shall give at least thirty (30) days prior written notice to CITY and to each other additional insured to whom a certificate of insurance has been issued.

## 5.04 CONTRACTOR's Liability Insurance

- **A**. CONTRACTOR shall purchase and maintain such liability and other insurance as is appropriate for the Work being performed and furnished, and will provide protection from claims set forth below which may arise out of or result from CONTRACTOR's performance and furnishing of the Work and CONTRACTOR's other obligations under the Contract Documents, whether it is to be performed or furnished by CONTRACTOR, any Subcontractor or Supplier, or by anyone directly or indirectly employed by any of them to perform or furnish any of the Work, or by anyone for whose acts any of them may be liable:
  - 1. claims under workers' compensation, disability benefits and other similar employee benefit acts;
  - 2. claims for damages because of bodily injury, occupational sickness or disease, or death of CONTRACTOR's employees;
  - 3. claims for damages because of bodily injury, sickness or disease, or death of any person other than CONTRACTOR's employees;
    - 4. claims for damages insured by customary personal injury liability coverage;
  - 5. claims for damages, other than to the Work itself, because of injury to or destruction of tangible property wherever located, including loss of use resulting therefore; and
  - 6. claims for damages because of bodily injury or death of any person or property damage arising out of the ownership, maintenance or use of any motor vehicle.
- **B**. The policies of insurance so required by Paragraph 5.04 A, to be purchased and maintained shall:
  - 1. with respect to insurance required by Paragraphs 5.04 A.3 through 5.04 A.5 inclusive, include as additional insureds (subject to any customary exclusion for professional liability) CITY, DESIGN PROFESSIONAL, Consultants and any other individuals or entities identified in the Supplementary Conditions to be listed as additional insureds, and include coverage for the respective officers, directors, partners, employees, agents, and other consultants and subcontractors of each and any of all such additional insureds, and the insurance afforded to these additional insureds shall provide primary coverage for all claims covered thereby;
  - 2. include at least the specific coverages and be written for not less than the limits of liability provided in Paragraph 5.04 C or required by Laws or Regulations, whichever is greater;
    - 3. include completed operations insurance;
  - 4. include contractual liability insurance covering CONTRACTOR's indemnity obligations;
  - 5. remain in effect at least until final payment and at all times thereafter when CONTRACTOR may be correcting, removing or replacing defective Work in accordance with Paragraphs 13.06 and 13.07;
  - 6. with respect to completed operations insurance, and any insurance coverage written on a claims-made basis, remain in effect for at least two (2) years after final payment (and CONTRACTOR shall furnish CITY and each other additional insured identified in the Supplementary Conditions to whom a certificate of insurance has been issued evidence satisfactory to CITY and any such additional insured of continuation of such insurance);
  - 7. contain a cross-liability or severability of interest clause or endorsement. Insurance covering the specified additional insureds shall be primary insurance, and all other insurance carried by the additional insureds shall be excess insurance;
  - 8. with respect to commercial automobile liability, commercial general liability, and umbrella liability insurance, CONTRACTOR shall require its insurance carrier(s) to waive all

rights of subrogation against CITY, and CITY's officers, directors, partners, employees and agents; and

- 9. contain a provision or endorsement that the costs of providing the insureds a defense and appeal, including attorneys' fees, as insureds, shall be supplementary and shall not be included as part of the policy limits but shall remain the insurer's responsibility.
- **C**. Specific policies of insurance required by this Paragraph 5.04 shall include:
- 1. Workers' Compensation and Employers' Liability Insurance. This insurance shall protect CONTRACTOR against all claims under applicable state workers'" compensation laws, including coverage as necessary for the benefits provided under the United States Longshoremen's and Harbor Workers' Act and the Jones Act. CONTRACTOR shall also be protected against claims for injury, disease, or death of employees which, for any reason, may not fall within the provisions of workers' compensation laws. This policy shall include an "all states" or "other states" endorsement. The liability limits shall be not less than:

Workers' Compensation: Statutory

Employers' liability: \$1,000,000 each occurrence

Commercial Automobile Liability Insurance. This insurance shall be occurrence type
written in comprehensive form and shall protect CONTRACTOR, and CITY, DESIGN
PROFESSIONAL and Consultants against all claims for injuries to members of the
public and damage to property of others arising from the use of motor vehicles, either
on or off the Project Site, whether they are owned, non-owned, or hired.

The liability limits shall be not less than: \$2,000,000

3. Commercial General Liability Insurance. This insurance shall be occurrence type written in comprehensive form acceptable to CITY. This insurance shall protect CONTRACTOR, and CITY, DESIGN PROFESSIONAL and Consultants as additional insureds, against claims arising from injuries, sickness, disease, or death of any person or damage to property arising out of performance of the Work. The policy shall also include coverage for personal injury liability; contractual liability; completed operations and products liability; and for blasting, explosion, and collapse of buildings; and damage to underground property. The liability limits for bodily injury and property damage shall be not less than:

\$2,000,000 combined single limit for each occurrence

\$2,000,000 general aggregate.

4. The insurer's costs of providing the insureds a defense and appeal as additional insureds, including attorney's fees, shall be supplementary and shall not be included as part of the policy limits but shall remain the insurer's separate responsibility.

#### 5.05 CITY's Liability Insurance

**A**. In addition to the insurance required to be provided by CONTRACTOR under Paragraph 5.04, CITY, at CITY's option, may purchase and maintain at CITY's expense liability insurance that will protect CITY against claims which may arise from operations under the Contract Documents.

## 5.06 Property Insurance

- **A**. Unless otherwise provided in the Supplementary Conditions, CONTRACTOR shall purchase and maintain property insurance on the Work at the Site in the amount of the full replacement cost thereof (subject to such deductible amounts as may be provided in the Supplementary Conditions or required by Laws or Regulations). This insurance shall:
  - 1. include the interests of CITY, CONTRACTOR, Subcontractors, and any other persons or entities identified in the Supplementary Conditions, each of whom is deemed to have an insurable interest and shall be listed as an insured or additional insured;

- 2. be written on a Builder's Risk "all-risk" or open peril or special causes of loss policy form that shall at least include insurance for physical loss or damage to the Work, temporary buildings, falsework and materials and equipment in transit, and shall insure against at least the following perils or causes of loss: fire, lightning, extended coverage, theft, vandalism and malicious mischief, earthquake, tornado, collapse, debris removal, demolition occasioned by enforcement of Laws or Regulations, water damage, damage caused by frost and freezing, and acts of God:
- 3. be maintained in effect until final payment is made unless otherwise agreed to in writing by CITY with thirty (30) days written notice to each other additional insured to whom a certificate of insurance has been issued.
- **B**. CITY shall not be responsible for purchasing and maintaining any property insurance to protect the interests of CONTRACTOR, Subcontractors or others involved in the Work to the extent of any deductible amounts. The risk of loss within the deductible amounts will be borne by CONTRACTOR, Subcontractor or others suffering any such loss and if any of them wishes property insurance coverage within the limits of such amounts, each may purchase and maintain it at the purchaser's own expense.

## 5.07 Waiver of Rights

A. CITY and CONTRACTOR intend that all policies purchased in accordance with Paragraphs 5.04 and 5.06 will protect CITY, CONTRACTOR, DESIGN PROFESSIONAL Consultants, Subcontractors, and all other persons or entities identified in the Supplementary Conditions to be listed as insureds or additional insureds in such policies and will provide primary coverage for all losses and damages caused by the perils covered thereby. All such policies shall contain provisions to the effect that in the event of payment of any loss or damage the insurers will have no rights of recovery against any of the insureds or additional insureds thereunder. CITY and CONTRACTOR waive all rights against each other and their respective officers, directors, partners, employees and agents for all losses and damages caused by, arising out of or resulting from any of the perils covered by such policies and any other property insurance applicable to the Work, but only to the extent of insurance coverage; and, in addition, waive all such rights against DESIGN PROFESSIONAL, Consultants, Subcontractors, and all other persons or entities identified in the Supplementary Conditions to be listed as insureds or additional insureds (and the officers, directors, partners, employees, agents, and other consultants and subcontractors of any and each of them) under such policies for losses and damages so caused and covered by insurance. None of the above waivers shall extend to the rights that any party making such waiver may have to the proceeds of insurance held by CITY as trustee or otherwise payable under any policy so issued. None of the above waivers shall apply if specifically in conflict with Laws and Regulations.

## 5.08 Receipt and Application of Insurance Proceeds

- **A**. Any insured loss under the property insurance will be adjusted with CITY and made payable to CITY as fiduciary for the insureds, as their interests may appear, subject to the requirements of any indentures of indebtedness entered into by CITY.
- **B**. CITY as fiduciary shall have power to adjust and settle any loss with the insurers unless one of the parties in interest shall object to CITY's exercise of this power in writing within fifteen (15) days after the occurrence of loss. If such objection is made, CITY as fiduciary shall make settlement with the insurers in accordance with such agreement as the parties in interest may reach. If no such agreement among the parties in interest is reached, CITY as fiduciary shall adjust and settle the loss with the insurers.

## 5.09 Partial Utilization – Property Insurance

**A.** If CITY finds it necessary to occupy or use a portion or portions of the Work prior to Substantial Completion of all the Work, such use or occupancy may be accomplished in accordance with Paragraph 14.05; provided that no such use or occupancy shall commence

before the insurers providing the property insurance have acknowledged notice thereof and in writing effected any changes in coverage necessitated thereby. The insurers providing the property insurance shall consent by endorsement on the policy or policies, but the property insurance shall not be canceled or permitted to lapse on account of any such partial use or occupancy.

#### ARTICLE 6 CONTRACTOR'S RESPONSIBILITIES

## 6.01 Indemnification

- **A**. For purposes of this Paragraph 6.01 only, the following terms shall have the meanings listed:
  - 1. Claims means all claims, damages, liability, losses, costs and expenses, including court costs and reasonable attorneys" fees, including attorney's fees incurred by the City in the enforcement of this indemnity obligation.
  - 2. CONTRACTOR'S Agents means CONTRACTOR's officers, employees, subconsultants, subcontractors, successors, assigns, invitees, and other agents.
  - 3. CITY means CITY, its Program Manager/Construction Advisor and any of their agents, officials, officers, employees and program managers or construction advisors.
- **B**. CONTRACTOR's obligations under this Paragraph with respect to indemnification for acts or omissions, including negligence, of CITY, shall be limited to the coverage and limits of insurance that CONTRACTOR is required to procure and maintain under this Contract. CONTRACTOR affirms that it has had the opportunity to recover the costs of the liability insurance required in this Contract in its contract price.
- **C**. CONTRACTOR shall defend, indemnify and hold harmless CITY from and against all Claims arising out of or resulting from all acts or omissions in connection with this Contract caused in whole or in part by CONTRACTOR or CONTRACTOR's Agents, regardless of whether or not caused in part by any act or omission, including negligence, of OWNER.
- **D**. In any and all Claims against CITY, DESIGN PROFESSIONAL, CONSULTANT, or any of their respective agents, officers, directors or employees by any employee (or the survivor or personal representative of such employee) of CONTRACTOR, any Subcontractor, any Supplier, any person or organization directly or indirectly employed by any of them to perform or furnish any of the Work, or anyone for whose acts any of them may be liable, the indemnification obligation under Paragraph 6.01 C shall not be limited in any way by any limitation on the amount or type of damages, compensation or benefits payable by or for CONTRACTOR or any such Subcontractor, Supplier or other person or organization under workers' compensation acts, disability benefit acts or other employee benefit acts.
- **E**. The indemnification obligations of CONTRACTOR under Paragraph 6.01 C shall not extend to liability arising out of, resulting from, or caused by the professional negligence, errors or omissions of DESIGN PROFESSIONAL, CONSULTANT, or any of their respective agents, officers, directors or employees.

## 6.02 Supervision and Superintendence

**A**. CONTRACTOR shall supervise, inspect and direct the Work competently and efficiently, devoting such attention thereto and applying such skills and expertise as may be necessary to perform the Work in accordance with the Contract Documents. CONTRACTOR shall be solely responsible for the means, methods, techniques, sequences and procedures of construction, but CONTRACTOR shall not be responsible for the negligence of others in the design or specification of a specific means, method, technique, sequence or procedure of construction which is shown or indicated in and expressly required by the Contract Documents. CONTRACTOR shall be responsible to see that the completed Work complies accurately with the Contract Documents.

- **B**. At all times during the progress of the Work, CONTRACTOR shall assign a competent resident superintendent of the Work, who shall not be replaced without written request to and approval by CITY except under extraordinary circumstances. The superintendent will be CONTRACTOR's representative at the Site and shall have authority to act on behalf of CONTRACTOR. All communications given to or received from the superintendent shall be binding on CONTRACTOR.
- **C**. If it is determined to be in the best interest of the Work, CONTRACTOR shall replace the project manager, resident superintendent or any other employee of the CONTRACTOR, Subcontractors, Suppliers or other persons or organizations performing or furnishing any of the Work on the project upon written request by the CITY.

## 6.03 Services, Working Hours, Labor, Materials and Equipment

- **A**. CONTRACTOR shall provide competent, suitably qualified personnel to survey, lay out and construct or perform the Work as required by the Contract Documents. CONTRACTOR shall at all times maintain good discipline and order at the Site. Except as otherwise required for the safety or protection of persons or the Work or property at the Site or adjacent thereto, and except as otherwise indicated in the Contract Documents, all Work at the Site shall be performed during regular working hours. CONTRACTOR shall not permit overtime work or the performance of Work on Saturday, Sunday or any legal holiday without CITY's written consent given after prior written notice to DESIGN PROFESSIONAL.
- **B**. Unless otherwise specified in Division 1, General Requirements, CONTRACTOR shall furnish and assume full responsibility for all services, materials, equipment, labor, transportation, construction equipment and machinery, tools, appliances, fuel, power, light, heat, telephone, water, sanitary facilities, temporary facilities and all other facilities and incidentals necessary for the furnishing, performance, testing, start-up and completion of the Work.
- **C**. All materials and equipment shall be of good quality and new, except as otherwise provided in the Contract Documents. All warranties and guarantees specifically called for by the Specifications shall expressly run to the benefit of CITY. If required by DESIGN PROFESSIONAL, CONTRACTOR shall furnish satisfactory evidence (including reports of required tests) as to the source, kind, and quality of materials and equipment. All materials and equipment shall be stored, applied, installed, connected, erected, used, cleaned and conditioned in accordance with instructions of the applicable Supplier, except as otherwise provided in the Contract Documents.
- **D**. It is the policy of the CITY that any manufactured goods or commodities used or supplied in the performance of this Contract and any subcontract hereto shall be manufactured or produced in the United States whenever possible.

## 6.04 Progress Schedule

- **A**. CONTRACTOR shall adhere to the progress schedule established in accordance with Article 2 as it may be adjusted from time to time as provided below:
  - 1. CONTRACTOR shall provide, at least once every thirty (30) calendar days, updated information on the project schedule, including thirty (30) day look ahead schedules, projected variances per event category and per Subcontractor, identification of all variances and calculation of the number of Days difference between the as-built critical path and the project schedule critical path
  - 2. CONTRACTOR shall, with each application for payment, provide completed monthly updated status report for the previous month on the project schedule and updated information indicating as-built and as-planned conditions. The updated information on the project schedule shall not modify any Milestone dates in the project schedule that CITY has previously approved. The updated information required is a condition precedent to payment pursuant to paragraph 14.02 and shall include at a minimum:

- a. a concise statement of the outlook for meeting project schedule dates and the reasons for any change in outlook from the previous report;
  - b. a review of any significant technical problems encountered during the month;
  - c. an explanation of any corrective action taken or proposed; and
- d. a summary of any Claims anticipated by CONTRACTOR with respect to the Work, including the anticipated costs and schedule impacts of any such Claims.

## 6.05 Recovery Schedules

#### A. If the CONTRACTOR should:

- 1. fail, refuse or neglect to supply a sufficient number of workers or to deliver the materials or equipment with such promptness as to prevent the delay in the progress of the Work:
- 2. fail in any respect to commence and diligently prosecute the Work in accordance with the approved baseline project schedule in order to achieve substantial completion;
- 3. fail to commence, prosecute, finish, deliver or install the different portions of the Work on time as specified in the approved baseline project schedule; or
  - 4. fail in the performance of any of the material covenants of the Contract Documents;

CITY shall have the right to direct the CONTRACTOR, upon seven (7) calendar days notice, to prepare a written recovery plan, for CITY's approval, to accelerate the Work in order to conform to the approved baseline project schedule, including, without limitation, providing additional labor or expediting delivery of materials, performing overtime or re-sequencing the Work without adjustments to the Contract value. Upon CITY's approval of the recovery plan, CONTRACTOR shall accelerate the Work in accordance with the plan.

- **B**. Proposed recovery schedules shall be submitted to the CITY as a separate project plan for review and approval by CITY prior to incorporation into the approved baseline schedule. The recovery schedule shall be submitted in a format compatible with the baseline schedule format. Each proposed revision shall be submitted as a separate schedule, with the following minimum requirements:
  - 1. A critical path method diagram showing revised and affected activities or Milestones.
  - 2. An activity report for all revised and affected activities or Milestones.
- **C**. Upon acceptance of the recovery schedule by CITY, data shall be added or revised for all new or revised activities and incorporated into the approved baseline project schedule.

## 6.06 Substitutes and "Or-Equal" Items

- **A**. Materials or equipment: Whenever an item of material or equipment is specified or described in the Contract Documents by using the name of a proprietary item or the name of a particular Supplier, the specification or description is intended to establish the type, function, appearance and quality required. Unless the specification or description contains, or is followed by, words reading that no like, equivalent or "or-equal" item or no substitution is permitted, other items of material or equipment or material or equipment of other Suppliers may be submitted to CITY for review by CITY's Representative under the following circumstances:
  - 1. "Or-Equal": If, prior to receipt of Bids, Bidder proposes an item of material or equipment as functionally equal to that named and sufficiently similar so that no change in related Work will be required, CITY's Representative may request DESIGN PROFESSIONAL to consider it as an "or-equal" item. DESIGN PROFESSIONAL will review and recommend the acceptance, or rejection, of the proposed item to the CITY's Representative. For the purposes of this Paragraph, a proposed item of material or equipment will be considered functionally equal to an item so named if:

- a. in the exercise of reasonable judgment DESIGN PROFESSIONAL determines that:
  - (1) it is at least equal in quality, durability, appearance, strength, and design characteristics; and
  - (2) it will reliably perform at least equally well the function imposed by the design concept of the completed Project as a functioning whole; and
  - b. Bidder certifies that:
    - (1) there is no increase in cost to the CITY; and
  - (2) it will conform substantially, even with deviations, to the detailed requirements of the item named in the Contract Documents.

If the CITY's Representative approves the proposed item, it may be accepted by CITY.

- 2. Substitute Items: If CONTRACTOR proposes an item of material or equipment as a substitute item, then CONTRACTOR shall submit sufficient information as provided below to allow CITY's Representative to determine that the item of material or equipment proposed is essentially equivalent to that named and an acceptable substitute therefore. The procedure for review by the CITY's Representative will include the following as supplemented in the General Requirements and as CITY's Representative may determine is appropriate under the circumstances:
  - a. Requests for review of proposed substitute items of material or equipment will not be accepted by CITY's Representative from anyone other than CONTRACTOR.
  - b. If CONTRACTOR wishes to furnish or use a substitute item of material or equipment, CONTRACTOR shall first make written application to CITY's Representative for acceptance thereof.
  - c. In the application, CONTRACTOR shall certify that the proposed substitute will perform adequately the functions and achieve the results called for by the general design, be similar in substance to that specified and be suited to the same use as that specified. The application will state the extent, if any, to which the evaluation and acceptance of the proposed substitute will impact CONTRACTOR's achievement of Substantial Completion, whether or not acceptance of the substitute for use in the Work will require a change in any of the Contract Documents (or in the provisions of any other direct contract with CITY for work on the Project) to adapt the design to the proposed substitute and whether or not incorporation or use of the substitute in connection with the Work is subject to payment of any license fee or royalty.
  - d. All variations of the proposed substitute from that specified will be identified in the application and available maintenance, repair and replacement service will be indicated. The application will also contain an itemized estimate of all costs or credits that will result directly or indirectly from acceptance of such substitute, including costs of redesign and claims of other contractors affected by the resulting change, all of which will be considered by CITY's Representative in evaluating the proposed substitute. CITY's Representative may require CONTRACTOR to furnish additional data about the proposed substitute.

If the CITY's Representative approves the proposed item, CITY may accept it.

**B.** Substitute Construction Methods or Procedures: If a specific means, method, technique, sequence or procedure of construction is shown or indicated in and expressly required by the Contract Documents, CONTRACTOR may furnish or utilize a substitute means, method, technique, sequence or procedure of construction acceptable to DESIGN PROFESSIONAL. CONTRACTOR shall notify CITY and submit sufficient information to allow DESIGN PROFESSIONAL, in DESIGN PROFESSIONAL's sole discretion, to determine that the substitute proposed is equivalent to that expressly called for by the Contract Documents.

- **C.** Expenses: Bidder shall provide all data in support of any "or equal" at Bidder's expense, and CONTRACTOR shall provide all data in support of any proposed substitute at CONTRACTOR's expense.
- **D**. Evaluation: DESIGN PROFESSIONAL and CITY's Representative will be allowed a reasonable time within which to evaluate each proposal or submittal made pursuant to Paragraphs 6.06 A, and 6.06 B. CITY will be the sole judge of acceptability. No "or-equal" or substitute will be ordered, installed or utilized without CITY's prior written acceptance which will be evidenced by either a Change Order or an approved Shop Drawing. CITY may require CONTRACTOR to furnish at CONTRACTOR's expense, a special performance guarantee or other surety with respect to any "or-equal' substitute. DESIGN PROFESSIONAL will record time required by DESIGN PROFESSIONAL and Consultants in evaluating substitutes proposed or submitted by CONTRACTOR pursuant to Paragraphs 6.06 A and 6.06 B and in making changes in the Contract Documents (or in the provisions of any other direct contract with CITY for work on the Project) occasioned thereby. Whether or not CITY accepts a substitute so proposed or submitted by CONTRACTOR, CONTRACTOR shall reimburse CITY for the reasonable charges of DESIGN PROFESSIONAL and Consultants for evaluating each such proposed substitute.

## 6.07 Concerning Subcontractors, Suppliers and Others

- **A.** CONTRACTOR shall not employ or retain any Subcontractor, Supplier or other person or organization (including those acceptable to CITY as indicated in Paragraph 6.07 B), whether initially or as a substitute, against whom CITY has a reasonable objection, including but not limited to debarment by City or another governmental entity or decertification of the Subcontractor from the City's Minority and Women's Business Enterprise Program as a result of the Subcontractor's failure to comply with any of the requirements of the provisions of Chapter 3 of the City's Code as determined by the Director of the Human Relations Department. Contractor shall insert this provision in any subcontractor agreement associated with this Contract. CONTRACTOR shall not be required to employ any Subcontractor, Supplier or other person or organization to furnish or perform any of the Work against whom CONTRACTOR has reasonable objection. CONTRACTOR shall submit required information for all Subcontractors on Form 01290.09 Subcontractor and Major Material Suppliers List, provided in these Contract Documents, prior to Subcontractor beginning Work at the Site.
- **B**. The Supplementary Conditions require the identity of certain Subcontractors, Suppliers or other persons or organizations (including those who are to furnish the principal items of materials or equipment) to be submitted to CITY on or before the date specified in the Supplementary Conditions, for acceptance by CITY. If CONTRACTOR has submitted a list thereof in accordance with the Supplementary Conditions, CITY may accept (either in writing or by failing to make written objection thereto by the date indicated for acceptance or objection in the Contract Documents) any such Subcontractor, Supplier or other person or organization so identified, or may reject same on the basis of reasonable objection after due investigation, in which case CONTRACTOR shall submit an acceptable replacement for the rejected Subcontractor, Supplier or other person or organization. The Contract Price will be adjusted by the difference in the cost occasioned by such substitution, and an appropriate Change Order will be issued or Written Amendment signed. No acceptance by CITY of any such Subcontractor, Supplier or other person or organization shall constitute a waiver of any right of CITY or DESIGN PROFESSIONAL to reject defective Work.
- **C**. CONTRACTOR shall be fully responsible to CITY for all acts and omissions of the Subcontractors, Suppliers and other persons and organizations performing or furnishing any of the Work under a direct or indirect contract with CONTRACTOR just as CONTRACTOR is responsible for CONTRACTOR's own acts and omissions. Nothing in the Contract Documents shall create for the benefit of any such Subcontractor, Supplier or other person or organization any contractual relationship between CITY or DESIGN PROFESSIONAL and any such Subcontractor, Supplier or other person or organization, nor shall it create any obligation on the part of CITY or DESIGN PROFESSIONAL to pay or to see to the payment of any moneys due

any such Subcontractor, Supplier or other person or organization except as may otherwise be required by Laws or Regulations.

- **D**. CONTRACTOR shall be solely responsible for scheduling and coordinating the Work of Subcontractors, Suppliers and other persons and organizations performing or furnishing any of the Work under a direct or indirect contract with CONTRACTOR.
- **E**. CONTRACTOR shall contractually require all Subcontractors, Suppliers and such other persons and organizations performing or furnishing any of the Work to communicate with CITY and DESIGN PROFESSIONAL through CONTRACTOR.
- **F**. The divisions and sections of the Specifications and the identifications of any Drawings shall not control CONTRACTOR in dividing the Work among Subcontractors or Suppliers or delineating the Work to be performed by any specific trade.
- **G**. All Work performed for CONTRACTOR by a Subcontractor or Supplier shall be pursuant to an appropriate written agreement between CONTRACTOR and the Subcontractor or Supplier that specifically binds the Subcontractor or Supplier to the applicable terms and conditions of the Contract Documents for the benefit of CITY. Whenever any such agreement is with a Subcontractor or Supplier who is listed as an additional insured on the property insurance provided in Paragraph 5.06, the agreement between the CONTRACTOR and the Subcontractor or Supplier will contain provisions whereby the Subcontractor or Supplier waives all rights against CITY, CONTRACTOR, DESIGN PROFESSIONAL, Consultants and all other additional insureds for all losses and damages caused by, arising out of or resulting from any perils, to the extent covered by such policies and any other property insurance applicable to the Work. If the insurers on any such policies require separate waiver forms to be signed by any Subcontractor or Supplier, CONTRACTOR will obtain the same.
- **H.** Except as otherwise provided in this subsection H and in accordance with the provisions of subsection C hereof, the agreement between CONTRACTOR and the Subcontractor or Supplier referred to in subsection G, shall provide that the CONTRACTOR and the Subcontractor or Supplier agree not to request CITY or CITY's Representative to intervene in or facilitate the resolution of claims or contract disputes arising out of or related to the agreement between CONTRACTOR and the Subcontractor or Supplier. Furthermore, the Contracts between CONTRACTOR and Subcontractors or Suppliers shall provide that all unresolved claims and disputes between CONTRACTOR and the Subcontractor or Supplier that remain unresolved after thirty (30) calendar days from the notice of claim, shall be subject to mediation as a condition precedent to the institution of legal proceedings by either party. Any such mediation shall be conducted in accordance with the CITY's Code Section 3-467.
- I. CONTRACTOR shall not insert any provision in any subcontractor agreement associated with this Contract that explicitly states or implies that the subcontractor shall only be paid for work performed if or when the general CONTRACTOR is paid by the CITY. Contractor's compliance with this provision is a material term of this Contract.
- **J.** CONTRACTORS shall not deny any Subcontractor subcontracting opportunities solely because the Subcontractor is not a signatory to collective bargaining agreements with organized labor.

## 6.08 Patent Fees and Royalties

**A**. CONTRACTOR shall pay all license fees and royalties and assume all costs incident to the use in the performance of the Work or the incorporation into the Work of any invention, design, process, product or device which is the subject of patent rights or copyrights held by others. If a particular invention, design, process, product or device is specified in the Contract Documents for use in the performance of the Work, and if to the actual knowledge of CITY or DESIGN PROFESSIONAL its use is subject to patent rights or copyrights calling for the payment of any license fee or royalty to others, the existence of such rights shall be disclosed by CITY in the Contract Documents. To the fullest extent permitted by Laws or Regulations, CONTRACTOR shall defend, indemnify and hold harmless CITY, DESIGN PROFESSIONAL, Consultants and the

officers, directors, employees, agents and other consultants of each and any of them from and against all claims, costs, losses and damages (including but not limited to all fees and charges of engineers, architects, attorneys, and other professionals and all court or arbitration or other dispute resolution costs) arising out of or resulting from any infringement of patent rights or copyrights incident to the use in the performance of the Work or resulting from the incorporation into the Work of any invention, design, process, product or device not specified in the Contract Documents.

#### 6.09 Permits

- **A**. Unless otherwise provided in the Supplementary Conditions, CONTRACTOR shall obtain and pay for all construction permits and licenses. CITY shall assist CONTRACTOR, when necessary, in obtaining such permits and licenses. CONTRACTOR shall pay all governmental charges and inspection fees necessary for the prosecution of the Work, which are applicable at the time of opening of Bids, or, if there are no Bids, on the Effective Date of the Contract. CONTRACTOR shall pay all charges of utility owners for connections to the Work.
- B. CONTRACTOR, at its own expense, shall comply with all Federal, State and local laws and regulations, including, but not limited to the Missouri Clean Water Law (Chapter 644 RSMo) together with any accompanying regulation(s) contained in the Missouri Code of State Regulations (CSR Title 10), as well as any implementing permits, together with any CITY Provisions during the life of this Contract including but not limited to:
  - 1. Approvals and permits as required for construction or land disturbance activities.
  - 2. Compliance with the State of Missouri Department of Natural Resources ("MDNR") Missouri State Operating Permit ("Land Disturbance Permit"), MO-R100006 for all construction or land disturbance activity.
    - 3. Development and implementation of a Storm Water Pollution Prevention Plan (SWPPP).
    - (a) Contractor shall not commence land disturbance activity until the initial SWPPP has been finalized.
    - (b) Preparation and submittal of all applications, documentation and exhibits required to obtain MDNR approvals for uninterrupted Work at the Site.
      - (c) Amending/Updating SWPPP.
      - (d) Site Inspections and submittal of Inspection Reports
    - (e) Proper Operation and Maintenance to achieve compliance with the terms of the Permit.
    - (f) Maintenance of required records in accordance with MDNR requirements and requirements included in Article 6 of these Contract Documents.
  - 4. In addition to requirements of Article 6, Contractor shall also provide record access to Missouri Department of Natural Resources (MDNR).
  - 5. Failure to control erosion and water pollution is a permit violation. CONTRACTOR shall have 24 hours after receiving notice of the violation to correct the problem. If the CONTRACTOR fails to correct the problem after the time prescribed, the City will hire a remediation expert to fix the problem. In such an event, the CONTRACTOR shall be liable to the City for the remediation costs plus a 10% mark-up of the total contract price. If the CONTRACTOR receives three (3) notices of violation of the erosion control plan and the City's MS4 permit, the Director may issue a stop work order and delay any payment until control measures are properly functioning and stream damage has been mitigated. In such an event, any delay to the project schedule will result in liquidated damages assessed against the CONTRACTOR.

## 6.10 Compliance with Laws and Regulations

- **A**. CONTRACTOR shall give all notices and comply with all Laws or Regulations applicable to furnishing and performing the Work. Except where otherwise expressly required by applicable Laws or Regulations, neither CITY nor DESIGN PROFESSIONAL shall be responsible for monitoring CONTRACTOR's compliance with any Laws or Regulations. The Laws or Regulations included in this Paragraph shall include, but not be limited to, those set forth in the Supplementary Conditions.
- **B.** Failure to Comply. If CONTRACTOR performs any Work in violation of applicable Laws or Regulations, CONTRACTOR shall bear all claims, costs, losses and damages (including but not limited to all fees and charges of engineers, architects, attorneys, and other professionals and all court or arbitration or other dispute resolution costs) caused by, arising out of or resulting therefrom; however, it shall not be CONTRACTOR's primary responsibility to make certain that the Specifications and Drawings are in accordance with Laws or Regulations, but this shall not relieve CONTRACTOR of CONTRACTOR's obligations under Paragraph 3.03.
- **C.** Conflicts of Interest. The provisions of City's Code Sections 2-1015 and 3-301, prohibiting City officers and employees from having a financial or personal interest in any contract with City, and Code Sections 3-307, and 3-309, imposing sanctions for violations, shall apply to this Contract. CONTRACTOR certifies that no officer or employee of City has, or will have, a direct or indirect financial or personal interest in this Contract, and that no officer or employee of City, or member of such officer's or employee's immediate family, either has negotiated, or has or will have an arrangement concerning employment to perform services on behalf of CONTRACTOR on this Contract.
- **D.** Licenses and Permits. CONTRACTOR, at its own expense, shall secure or cause to be secured all licenses and permits from public or private sources necessary for the fulfillment of its obligations under this Contract. All references in this Contract to the "Code" shall mean City's Code of Ordinances, including any amendments thereto or re-codification thereof unless the context clearly indicates otherwise. CONTRACTOR shall obtain copies of all necessary licenses and permits from Subcontractors required for the Work before Subcontractors begin Work at the Site. CONTRACTOR shall retain such evidence in its files and make available to CITY within ten (10) days after CITY's written request.
- **E.** Americans with Disabilities Act. CONTRACTOR agrees to comply, during the course of this Contract, with all provisions of Title II of the 2010 ADA Standards for Accessible Design as amended from time to time.
- **F. Affirmative Action**. If the Contract Price exceeds \$300,000.00 and CONTRACTOR employs fifty (50) or more people, CONTRACTOR shall comply with City's Affirmative Action requirements in accordance with the provisions of Chapter 3 of City's Code, the rules and regulations relating to those sections, and any additions or amendments thereto. CONTRACTOR shall not discriminate against any employee or applicant for employment because of race, color, sex, religion, national origin or ancestry, disability, sexual orientation, gender identity or age in a manner prohibited by Chapter 3 of City's Code.

#### **CONTRACTOR** shall:

- 1. Submit, in print or electronic format, a copy of CONTRACTOR'S current certificate of compliance to the City's Human Relations Department (HRD) prior to receiving the first payment under the contract, unless a copy has already been submitted to HRD at any point within the previous two calendar years. If, and only if, CONTRACTOR does not possess a current certification of compliance, CONTRACTOR shall submit, in print or electronic format, a copy of its affirmative action program to HRD prior to receiving the first payment under the contract, unless a copy has already been submitted to HRD at any point within the previous two calendar years.
- 2. Require any Subcontractor awarded a subcontract exceeding \$300,000.00 to affirm that Subcontractor has an affirmative action program in place and will maintain the affirmative action program in place for the duration of the subcontract.

3. Obtain from any Subcontractor awarded a subcontract exceeding \$300,000.00 a copy of the Subcontractor's current certificate of compliance and tender a copy of the same, in print or electronic format, to HRD within thirty (30) days from the date the subcontract is executed. If, and only if, Subcontractor does not possess a current certificate of compliance, CONTRACTOR shall obtain a copy of the Subcontractor's affirmative action program and tender a copy of the same, in print or electronic format, to HRD within thirty (30) days from the date the subcontract is executed.

City has the right to take action as directed by City's Human Relations Department to enforce this provision. If CONTRACTOR fails, refuses or neglects to comply with the provisions of Chapter 3 of City's Code, then such failure shall be deemed a total breach of this Contract and this Contract may be terminated, canceled or suspended, in whole or in part, and CONTRACTOR may be declared ineligible for any further contracts funded by City for a period of one (1) year. This is a material term of this Contract.

**G. Minority and Women Business Enterprises and Workforce**. City is committed to ensuring that minorities and women participate to the maximum extent possible in the performance of City's construction contracts. If minority and women business enterprise (M/WBE) goals have been set for this Contract, CONTRACTOR agrees to comply with all requirements of City's Minority and Women's Business Enterprise Program as enacted in City's Code, Sections 3-421 through 3-469 and as hereinafter amended. CONTRACTOR shall meet or exceed both the MBE and WBE goals set forth in its Contractor Utilization Plan/Request for Waiver. If workforce utilization goals are applicable to this Contract, CONTRACTOR agrees to comply with all requirements of City's Construction Employment Program as enacted in City's Code, Sections 3-501 through 3-525 and as hereinafter amended. CONTRACTOR shall meet or exceed the construction employment goals unless the same shall have been waived in the manner provided by law. CONTRACTOR's compliance with this provision is a material part of this Contract.

#### H. Records.

- 1. For purposes of this section:
- (a) "City" shall mean the City Auditor, the City's Internal Auditor, the City's Director of Human Relations, the City Manager, the City department administering this Contract and their delegates and agents.
- (b) "Record" shall mean any document, book, paper, photograph, map, sound recordings or other material, regardless of physical form or characteristics, made or received in connection with this Contract and all Contract amendments and renewals.
- 2. Contractor shall maintain and retain all Records for a term of five (5) years that shall begin after the expiration or termination of this Contract and all Contract amendments. City shall have a right to examine or audit all Records and Contractor shall provide access to City of all records upon ten (10) days written notice from the City.

## I. Prevailing Wage.

- 1. CONTRACTOR shall comply and require its Subcontractors to comply with;
- a. sections 290.210 to 290.340, RSMO the State of Missouri Prevailing Wage Law (the "Law"); and
- b. 8 CSR 30-3.010 to 8 CSR 30-3.060, the Prevailing Wage Law Rules (the "Rules"); and
- c. the Annual Wage Order (Wage Order) issued by the State of Missouri's Department of Labor and Industrial Relations; and
- d. any applicable Annual Incremental Wage Increase (Wage Increase) to the Annual Wage Order.
- 2. The Law, Rules, Annual Wage Order and any Wage Increase are incorporated into and made part hereof this Contract and shall be collectively referred to in this Section as the "Prevailing Wage Requirements."

- 3. CONTRACTOR shall pay and require its Subcontractors to pay to all workers performing work under this Contract not less than the prevailing hourly rate of wages for the class or type of work performed by the worker in accordance with the Law, Rules, Wage Order and any applicable Wage Increase. CONTRACTOR shall take whatever steps are necessary to insure that the prevailing hourly wage rates are paid and that all workers for CONTRACTOR and each of its Subcontractors are paid for the class or type of work performed by the worker in accordance with the Prevailing Wage Requirements. If CONTRACTOR shall fail to start to perform CONTRACTOR's obligations under the Contract Documents within sixty (60) days from the Effective Date of the Contract, CONTRACTOR and each of its subcontractors shall be obligated to pay all workers in accordance with any new Wage Order, as subsequently amended by any applicable Wage Increase, issued by the Department of Labor and Industrial Relations within the aforementioned sixty (60) day period. The new Wage Order and any applicable Wage Increase shall govern notwithstanding the fact that the Wage Order being replaced might be physically attached or incorporated in the Contract Documents.
- 4. Prior to each of its Subcontractors beginning Work on the Site, CONTRACTOR shall require each Subcontractor to complete CITY's Form 00490 entitled "Pre-contract Certification" that sets forth the Subcontractor's prevailing wage and tax compliance history for the two (2) years prior to the bid. CONTRACTOR shall retain one (1) year and make the Pre-contract Certifications available to CITY within five (5) days after written request.

## 5. CONTRACTOR shall:

- a. Keep and require each of its Subcontractors engaged in the construction of public works in performance of the Contract to keep full and accurate records on City's "Daily Labor Force Report" Form indicating the worker's name, occupational title or classification group & skill and the workers' hours. City shall furnish blank copies of the Daily Labor Force Report Form to Contractor for its use and for distribution to Subcontractors. Contractor shall submit its and its Subcontractors Daily Labor Force Reports to City each day; and
- b. Submit, and require each of its Subcontractors engaged in the construction of public works in performance of the Contract to submit electronically, in a format prescribed by the City, Certified Payroll Report Information indicating the worker's name, address, social security number, occupation(s), craft(s) of every worker employed in connection with the public work together with the number of hours worked by each worker and the actual wages paid in connection with the Project and other pertinent information as requested by the City; and
- c. Submit, and require each of its Subcontractors engaged in the construction of public works in performance of the Contract to submit, electronically, in format prescribed by the City, a Payroll Certification. The Payroll Certification must be signed by the employee or agent who pays or supervises the payment of the workers employed under the Contract for the Contractor and each Subcontractor; and
- d. The Daily Labor Force Report, documents used to compile information for the Certified Payroll Report, and Payroll Certification are collectively referred to in this Section as the "Records."
- 6. CONTRACTOR shall submit its and its Subcontractors Daily Labor Force Reports to CITY each day. CONTRACTOR shall make all of CONTRACTOR's and Subcontractors' Records open to inspection by any authorized representatives of OWNER and the Missouri Department of Labor and Industrial Relations at any reasonable time and as often as they may be necessary and such Records shall not be destroyed or removed from the State of Missouri for a period of one (1) year following the completion of the public work in connection with which the Records are made. CONTRACTOR shall have its and its Subcontractors Certified Payroll Reports and Payroll Certifications available at the CONTRACTOR's office and shall provide the Records to the City electronically at City's sole discretion. In addition, all Records shall be considered a public record and CONTRACTOR shall provide the Records

- to the CITY in the format required by the CITY within three (3) working days of any request by CITY at the CONTRACTOR's cost. CITY, in its sole discretion, may require CONTRACTOR to send any of the Records directly to the person who requested the Record at CONTRACTOR's expense.
- 7. CONTRACTOR shall post and keep posted a clearly legible statement of all prevailing hourly wage rates to be paid to all workers employed by CONTRACTOR and each of its Subcontractors in the performance of this Contract in a prominent and easily accessible place at the Site of the Work by all workers.
- 8. If the Contract Price exceeds \$250,000.00, CONTRACTOR shall and shall require each Subcontractor engaged in any construction of public works to have its name, acceptable abbreviation or recognizable logo and the name of the city and state of the mailing address of the principal office of the company, on each motor vehicle and motorized self-propelled piece of equipment which is used in connection with the Project during the time the CONTRACTOR or Subcontractor is engaged on the project. The sign shall be legible from a distance of twenty (20') feet, but the size of the lettering need not be larger than two (2") inches. In cases where equipment is leased or where affixing a legible sign to the equipment is impractical, the CONTRACTOR may place a temporary stationary sign, with the information required pursuant to this section, at the main entrance of the Project in place of affixing the required information on the equipment so long as such sign is not in violation of any state or federal statute, rule or regulation. Motor vehicles which are required to have similar information affixed thereto pursuant to requirements of a regulatory agency of the state or federal government are exempt from the provisions of this subsection.
- 9. CONTRACTOR must correct any errors in CONTRACTOR's or any Subcontractors' Records, or CONTRACTOR's or any Subcontractors' violations of the Law, Rules, Annual Wage Order and any Wage Increase within fourteen (14) calendar days after notice from CITY.
- 10. CONTRACTOR shall and shall require its Subcontractors to cooperate with the CITY and the Department of Labor and Industrial Relations in the enforcement of this Section, the Law, Rules, Annual Wage Order and any Wage Increase. Contractor shall and shall require its Subcontractors to permit CITY and the Department of Labor and Industrial Relations to interview any and all workers during working hours on the Project at CONTRACTOR's sole cost and expense.
- 11. CONTRACTOR shall file with CITY, upon completion of the Project and prior to final payment therefore, affidavits from CONTRACTOR and each of its Subcontractors, stating that each has fully complied with the provisions and requirements of the Missouri Prevailing Wage Law. CITY shall not make final payment until the affidavits, in proper form and order, from CONTRACTOR and each of its Subcontractors, are filed by CONTRACTOR.
- 12. CONTRACTOR shall forfeit as a statutory penalty to the CITY one hundred dollars (\$100.00) for each worker employed, for each calendar day, or portion thereof, such worker is paid less than the prevailing hourly rates for any work done under this Contract, by CONTRACTOR or by any of CONTRACTOR's Subcontractors. If CONTRACTOR or any of its Subcontractors have violated any section(s) of 290.210 to 290.340, RSMo, in the course of the execution of the Contract, CITY shall when making payments to the CONTRACTOR becoming due under this Contract, withhold and retain therefrom all sums and amounts due and owing as a result of any violation of sections 290.210 to 290.340, RSMo.
- J. Prevailing Wage Damages. CONTRACTOR acknowledges and agrees that, based on the experience of CITY, violations of the Missouri Prevailing Wage Act, whether by CONTRACTOR or its Subcontractors, commonly result in additional costs to CITY. CONTRACTOR agrees that additional costs to CITY for any particular violation are difficult to establish and include but are not limited to: costs of construction delays, additional work for CITY, additional interest expenses, investigations, and the cost of establishing and maintaining a special division working under the City Manager to monitor prevailing wage compliance.

- 1. In the event of the failure by CONTRACTOR or any of its Subcontractors to pay wages as provided in the Missouri Prevailing Wage Act, CITY shall be entitled to deduct from the Contract Price, and shall retain as liquidated damages, one hundred dollars (\$100.00) per day, per worker who is paid less than the prevailing hourly rate of wages, to approximate the additional costs. The sum shall be deducted, paid or owed whether or not the Contract Times have expired.
- 2. CITY shall give written notice to CONTRACTOR setting forth the workers, who have been underpaid, the amount of the statutory penalty and the amount of the liquidated damages as provided for in this Subparagraph **J.** CONTRACTOR shall have fourteen (14) calendar days to respond, which time may be extended by CITY upon written request. If CONTRACTOR fails to respond within the specified time, the CITY's original notice shall be deemed final. If CONTRACTOR responds to CITY's notice, CITY will furnish CONTRACTOR a final decision in writing within five (5) days of completing any investigation.
- **K. Missouri Secretary of State Business Entity Registration**. CONTRACTOR shall obtain from all Subcontractors for the Project, a copy of their current certificate of good standing or fictitious name registration from the Missouri Secretary of State before they begin work on the Site. CONTRACTOR shall retain such documents in its files and make available to CITY within ten (10) days after written request.
- **L. Tropical Hardwoods**. The provisions of Code Section 2-1872, restricting the use of tropical hardwoods, shall apply to this Contract.
- **M**. **Preference for Missouri Products**. Pursuant to Section 71.140 RSMo., preference shall be given to materials, products, supplies and all other articles produced, manufactured, made or grown within the State of Missouri.

## N. Guidelines for Open Excavations.

- 1. CONTRACTOR shall restore required excavations to the level of the adjacent surfaces as soon as practicable. Unsupervised open excavations on public properties are discouraged at all times. If CONTRACTOR, in performance of the Work, makes or causes to be made any excavation in, upon, under, through or adjoining any street, sidewalk, alley, park, boulevard, parkway or any other public properties, and shall leave any part or portion thereof open, CONTRACTOR shall provide effective protection to the public.
- 2. CONTRACTOR shall protect and secure all excavations in roadways in compliance with existing federal, state and local codes and standards, including, but not limited to the most current edition of the Manual of Uniform Traffic Control Devices. CONTRACTOR shall protect and secure all unsupervised excavations not within roadways, either by covering or fencing.
  - a. Covering. A protective cover that can sustain the weight of persons or of objects that are placed upon it may be installed over an unsupervised excavation. The cover shall be secured to the ground to prevent movement. Protective covers shall have no opening(s) or protuberance(s) of sufficient size to cause a fall and/or injury. Advance warning devices shall be installed as necessary.
  - b. Fencing. Fencing to prevent entry may be installed surrounding an unsupervised excavation not protectively covered in its entirety. The fencing shall be a minimum of 42" in height. The fencing shall be constructed in such a manner that it is adequately secured and will remain upright at all times under normal Site conditions. All protective coverings and fences over and around excavations shall be inspected at least daily to assure integrity. Protective coverings and/or fences in heavily trafficked areas shall be inspected more often as necessary.
- **O**. **Notification of Utilities**. CONTRACTOR shall adhere to the provisions of Sections 319.010 et seq., RSMo., which requires that a person or firm making an excavation in any public street, road or alley, right of way dedicated to public use, utility easement of record, or within any private street or private property do so only after giving notice to, and obtaining information from,

owners of Underground Facilities. The 24-hour, toll-free accident prevention hotline number in Missouri is 1-800-344-7483 (1-800-Digrite).

- P. Employee Eligibility Verification. CONTRACTOR shall adhere to the provisions of Sections 285.525 et seg., RSMo., which requires that for any contract exceeding five thousand dollars (\$5,000.00), CONTRACTOR shall execute and submit an affidavit, in a form prescribed by CITY, affirming that CONTRACTOR does not knowingly employ any person in connection with the contracted services who does not have the legal right or authorization under federal law to work in the United States as defined in 8 U.S.C.§ 1324a(h)(3). CONTRACTOR shall attach to the affidavit documentation sufficient to establish CONTRACTOR'S enrollment and participation in an electronic verification of work program operated by the United States Department of Homeland Security (E-Verify) or an equivalent federal work authorization program operated by the United States Department of Homeland Security to verify information of newly hired employees, under the Immigration Reform and Control Act of 1986. CONTRACTOR may obtain additional information about E-Verify and enroll at https://e-verify.uscis.gov/enroll/StartPage.aspx?JS=YES. For those Contractors enrolled in E-Verify, the first and last pages of the E-Verify Memorandum of Understanding that CONTRACTOR will obtain upon successfully enrolling in the program shall constitute sufficient documentation for purposes of complying with this Section. CONTRACTOR shall submit the affidavit and attachments to CITY prior to execution of the Contract, or at any point during the term of the Contract if requested by City.
- Q. OSHA 10-Hour Training Requirement. CONTRACTOR and any subcontractor working under this Contract shall require every employee on the Site to complete a ten-hour construction safety program which meets the requirements of Section 292.675, RSMo, except for those employees who shall have previously completed the required program and hold documentation to that effect. CONTRACTOR shall remove or require the removal of any person from the Site who is subject to this requirement and who does not complete or is unable to produce documentation of their successful completion of the required program within the time limitations prescribed by Section 292.675, RSMo. CONTRACTOR shall forfeit the sum of two thousand five hundred dollars (\$2,500.00), in addition to one hundred dollars (\$100.00) per employee each calendar day, or portion thereof, the employee(s) shall continue to be employed without having completed the required program within the time limitations prescribed by Section 292.675, RSMo. CITY shall be entitled to withhold and retain any amounts due and owing hereunder when making payment to CONTRACTOR.
- **R.** Clean Air Act and Clean Water Act. CONTRACTOR shall comply with requirements of the Clean Air Act (42 U.S.C. 7401 *et seq.*); Clean Water Act (33 U.S.C. 1251 *et seq.*), Missouri Clean Water Law (Chapter 644 RSMo), Code of Federal regulations (Title 40: Protection of Environment, Title 33: Navigation and Navigable Waters) and the rules of the Missouri Code of State Regulations (CSR Title 10).
- **S.** Contract information Management System. If applicable, CONTRACTOR shall comply with CITY's Contract Information Management System requirements. CONTRACTOR shall use CITY's Internet web based Contract Information Management System/Project Management Communications Tool provided by CITY and protocols included in that software during the term of this Contract. CONTRACTOR shall maintain user applications to CITY's provided system for all personnel, subcontractors or suppliers as applicable and shall require subcontractors/subconsultants to maintain same.
- **T. Anti-Discrimination Against Israel.** If this Contract exceeds \$100,000.00 and CONTRACTOR employs at least ten employees, pursuant to Section 34.600, RSMo., by executing this Contract, CONTRACTOR certifies it is not currently engaged in and shall not, for the duration of this contract, engage in a boycott of goods or services from the State of Israel; companies doing business in or with Israel or authorized by, licensed by, or organized under the laws of the State of Israel; or persons or entities doing business in the State of Israel.

#### **6.11 Taxes**

**A**. CONTRACTOR shall pay all sales, consumer, use and other similar taxes required to be paid by CONTRACTOR in accordance with the Laws or Regulations of the place of the Project which are applicable during the performance of the Work.

## B. Tax Compliance.

- 1. As a condition precedent to CITY making its first payment to CONTRACTOR under this Contract, CONTRACTOR shall furnish to CITY sufficient proof from City's Commissioner of Revenue, dated not more than one (1) year prior to the date provided to CITY, verifying that CONTRACTOR is in compliance with the license and tax ordinances administered by City's Revenue Division of the Finance Department.
- 2. As a condition precedent to Subcontractors performing any Work under this Contract, CONTRACTOR shall obtain from Subcontractor sufficient proof from City's Commissioner of Revenue, dated not more than one (1) year before the date Subcontractor begins Work, verifying that the Subcontractor is in compliance with the license and tax ordinances administered by City's Revenue Division of the Finance Department. CONTRACTOR shall retain such documentation in its files and make available to CITY within ten (10) days after a written request.
- 3. As a condition precedent to CITY making final payment under this Contract, if this Contract is longer than one (1) year and exceeds the dollar threshold established by ordinance and included in the Supplementary Conditions, CONTRACTOR shall furnish to CITY sufficient proof from City's Commissioner of Revenue, dated not more than one (1) year before the filing of a final Application for Payment, verifying that CONTRACTOR is in compliance with the license and tax ordinances administered by City's Revenue Division of the Finance Department.
- 4. If this Contract is longer than one (1) year and exceeds the dollar threshold established by ordinance and included in the Supplementary Conditions, CONTRACTOR shall obtain from Subcontractors sufficient proof from City's Commissioner of Revenue, dated not more than one (1) year before the date of CONTRACTOR's final payment to the Subcontractor, that the Subcontractor was or is in compliance with the license and tax ordinances administered by City's Revenue Division of the Finance Department. CONTRACTOR shall retain such documentation in its files and make available to CITY within ten (10) days after written request.
- 5. If, at the time of final payment to CONTRACTOR, CONTRACTOR is unable to obtain from all its Subcontractors, if any, and furnish to CITY sufficient proof from City's Commissioner of Revenue that all its Subcontractors are in compliance with the license and tax ordinances administered by City's Revenue Division of the Finance Department, CITY may approve final payment to CONTRACTOR if CITY determines that CONTRACTOR has made a good faith effort to furnish evidence or that there are other extenuating circumstances which make it impossible for CONTRACTOR to furnish sufficient proof.
- **C. Missouri Sales Tax Exemption**. Pursuant to Section 144.062, RSMo, CITY is a Missouri exempt entity and tangible personal property to be incorporated or consumed in the construction of this Project may be purchased without sales tax. CITY shall furnish CONTRACTOR a Missouri Project Exemption Certificate for Sales Tax at the time of issuance of the Notice to Proceed.

#### 6.12 Use of Site and Other Areas

**A**. CONTRACTOR shall confine construction equipment, the storage of materials and equipment, and the operations of workers to the Site and other areas identified in and permitted by the Contract Documents and other areas permitted by Laws or Regulations. CONTRACTOR shall not unreasonably encumber the Site and the other areas with construction equipment or other materials or equipment. CONTRACTOR shall assume full responsibility for any damage to the Site or the other areas, or to the owner or occupant thereof, or of any adjacent land or areas, resulting from the performance of the Work.

- **B**. Should any claim be made by any such owner or occupant because of the performance of the Work, CONTRACTOR shall promptly settle with such other party by negotiation or otherwise resolve the claim by arbitration or other dispute resolution proceeding or at law. In case of a failure on the part of the CONTRACTOR to restore such property or to make good such damage or injuries, the CITY may, upon forty-eight (48) hours written notice to the CONTRACTOR, repair, rebuild or otherwise restore such property as the CITY may deem necessary, and the cost thereof will be deducted from any moneys due or which may become due the CONTRACTOR under this Contract.
- **C.** CONTRACTOR shall, to the fullest extent permitted by Laws or Regulations, defend, indemnify and hold harmless CITY, DESIGN PROFESSIONAL, Consultants and the officers, directors, employees, agents and other consultants of each and any of them from and against all claims, costs, losses and damages (including but not limited to all fees and charges of engineers, architects, attorneys, and other professionals and all court or arbitration or other dispute resolution costs) arising out of or resulting from any claim or action, legal or equitable, brought by any such owner or occupant against CITY, DESIGN PROFESSIONAL or any other party indemnified hereunder to the extent caused by or based upon CONTRACTOR's performance of the Work.
- **D**. During the progress of the Work, CONTRACTOR shall keep the Site and the other areas free from accumulations of waste materials, rubbish and other debris resulting from the Work. At the completion of the Work CONTRACTOR shall remove all waste materials, rubbish and debris from Site and other areas as well as all tools, appliances, construction equipment and machinery and surplus materials. CONTRACTOR shall leave the Site clean and ready for utilization or occupancy by CITY at Substantial Completion of the Work. CONTRACTOR shall restore to all property not designated for alteration by the Contract Documents to its pre-Work condition.
- **E**. CONTRACTOR shall not load nor permit any part of any structure to be loaded in any manner that will endanger the structure, nor shall CONTRACTOR subject any part of the Work or adjacent property to stresses or pressures that will endanger it.

#### **6.13 Record Documents**

**A**. CONTRACTOR shall maintain in a safe place at the Site one record copy of all Drawings, Specifications, Addenda, the Contract, Written Amendments, Change Orders, Work Change Directives, and written interpretations and clarifications in good order and annotated to show all changes made during construction. These record documents, together with all approved Samples and a counterpart of all approved Shop Drawings, will be available to CITY and DESIGN PROFESSIONAL for reference. Upon completion of the Work, these record documents, Samples and Shop Drawings will be delivered to DESIGN PROFESSIONAL for CITY.

# 6.14 Safety and Protection

- **A.** CONTRACTOR shall be solely responsible for initiating, maintaining and supervising all safety precautions and programs in connection with the Work. CONTRACTOR shall comply with all applicable Laws or Regulations relating to the safety of persons or property to protect them from damage, injury or loss; and shall erect and maintain all necessary safeguards for safety and protection. CONTRACTOR shall deliver to CITY a copy of CONTRACTOR'S Health and Safety Plan as provided in the Notice of Intent to Contract.
- **B.** CONTRACTOR shall notify owners of adjacent property and of Underground Facilities and other utility owners when prosecution of the Work may affect them, and shall cooperate with them in the protection, removal, relocation and replacement of their property. All damage, injury or loss to any property referred to in Paragraph 6.14 B.2 or 6.14 B.3 caused, directly or indirectly, in whole or in part, by CONTRACTOR, any Subcontractor, Supplier or any other person or organization directly or indirectly employed by any of them to perform or furnish any of the Work or anyone for whose acts any of them may be liable, shall be remedied by CONTRACTOR (except damage or loss attributable to the fault of Drawings or Specifications or to the acts or omissions of CITY, DESIGN PROFESSIONAL, Consultant, or anyone employed by any of them or anyone for whose acts any of them may be liable, and not attributable, directly or indirectly, in whole or in

part, to the fault or negligence of CONTRACTOR, Subcontractor, Supplier or other person or organization directly or indirectly employed by any of them). CONTRACTOR's duties and responsibilities for safety and for protection of the Work shall continue until such time as all the Work is completed and DESIGN PROFESSIONAL has issued a notice to CONTRACTOR in accordance with Paragraph 14.07 that the Work is acceptable (except as otherwise expressly provided in connection with Substantial Completion). CONTRACTOR shall take all necessary precautions for the safety of, and shall provide the necessary protection to prevent damage, injury or loss to:

- 1. all persons on the Site or who may be affected by the Work;
- 2. all the Work and materials and equipment to be incorporated therein, whether in storage on or off the Site; and
- 3. other property at the Site or adjacent thereto, including trees, shrubs, lawns, walks, pavements, roadways, structures, utilities and Underground Facilities not designated for removal, relocation or replacement in the course of the Work.

## 6.15 Safety Representative

**A**. In accordance with OSHA standards, CONTRACTOR shall designate a qualified and experienced safety representative whose duties and responsibilities shall be the prevention of accidents and the maintaining and supervising of safety precautions and programs. CONTRACTOR's safety representative shall remain at the Site whenever there is Work in progress and shall immediately notify CITY of any emergencies or accidents occurring at the Site

# **6.16 Hazard Communication Programs**

**A**. CONTRACTOR shall be responsible for coordinating any exchange of material safety data sheets or other hazard communication information required to be made available to or exchanged between or among employers at the Site in accordance with Laws or Regulations.

# 6.17 Emergencies

- **A**. In emergencies affecting the safety or protection of persons or the Work or property at the Site or adjacent thereto, CONTRACTOR, without special instruction or authorization from CITY or DESIGN PROFESSIONAL, is obligated to act to prevent threatened damage, injury or loss. CONTRACTOR shall give CITY and DESIGN PROFESSIONAL prompt written notice if CONTRACTOR believes that any significant changes in the Work or variations from the Contract Documents have been caused thereby or are required as a result thereof. If CITY determines that a change in the Contract Documents is required because of the action taken by CONTRACTOR in response to an emergency, a Work Change Directive or Change Order will be issued.
- **B**. A change in the Contract Documents pursuant to Paragraph 6.15 A will not be an automatic authorization of, nor a condition precedent to, entitlement to adjustment in the Contract Price or Contract Times. If CITY and CONTRACTOR are unable to agree on entitlement to, or magnitude of, an equitable adjustment in the Contract Price or Contract Times, a Claim may be made therefore as provided in Article 16. However, OWNER, DESIGN PROFESSIONAL and Consultants shall not be liable to CONTRACTOR for any costs, losses or damages (including but not limited to all fees and charges of engineers, architects, attorneys, and other professionals and all other dispute resolution costs) sustained by CONTRACTOR on or in connection with any other project or anticipated project.

#### 6.18 Shop Drawings and Samples

**A**. CONTRACTOR shall submit Shop Drawings to DESIGN PROFESSIONAL for review and approval in accordance with the accepted schedule of Shop Drawings and Sample submittals (see Paragraph 2.07). All submittals shall be identified as DESIGN PROFESSIONAL may require and in the number of copies specified in the General Requirements. The data shown on the Shop Drawings shall be complete with respect to quantities, dimensions, specified performance and design criteria, materials and similar data to show DESIGN PROFESSIONAL the services, materials and equipment CONTRACTOR proposes to provide and to enable DESIGN

PROFESSIONAL to review the information for the limited purposes required by Paragraph 6.18 D.

**B**. CONTRACTOR shall also submit Samples to DESIGN PROFESSIONAL for review and approval in accordance with said accepted schedule of Shop Drawings and Sample submittals. Each Sample shall be identified clearly as to material, Supplier, pertinent data such as catalog numbers and the use for which intended and otherwise as DESIGN PROFESSIONAL may require to enable DESIGN PROFESSIONAL to review the submittal for the limited purposes required by Paragraph 6.18 D. The numbers of each Sample to be submitted will be as specified in the Specifications.

#### C. Submittal Procedures:

- 1. Before submitting each Shop Drawing or Sample, CONTRACTOR shall have determined and verified:
  - a. all field measurements, quantities, dimensions, specified performance criteria, installation requirements, materials, catalog numbers and similar information with respect thereto;
  - b. all materials with respect to intended use, fabrication, shipping, handling, storage, assembly and installation pertaining to the performance of the Work;
  - c. all information relative to means, methods, techniques, sequences and procedures of construction and safety precautions and programs incident thereto; and
  - d. CONTRACTOR shall also have reviewed and coordinated each Shop Drawing or Sample with other Shop Drawings and Samples and with the requirements of the Work and the Contract Documents.
- 2. Each submittal shall bear a stamp or specific written indication that CONTRACTOR has satisfied CONTRACTOR's obligations under the Contract Documents with respect to CONTRACTOR's review and approval of that submittal.
- 3. At the time of each submission, CONTRACTOR shall give DESIGN PROFESSIONAL specific written notice of such variations, if any, that the Shop Drawing or Sample submitted may have from the requirements of the Contract Documents, the notice to be in a written communication separate from the submittal, and, in addition, shall cause a specific notation to be made on each Shop Drawing and Sample submitted to DESIGN PROFESSIONAL for review and approval of each such variation.

# D. DESIGN PROFESSIONAL's Review:

- 1. DESIGN PROFESSIONAL will review and approve Shop Drawings and Samples in accordance with the schedule of Shop Drawings and Sample submittals accepted by DESIGN PROFESSIONAL as required by Paragraph 2.06. DESIGN PROFESSIONAL's review and approval will be only to determine if the items covered by the submittals will, after installation or incorporation into the Work, conform to the information given in the Contract Documents and be compatible with the design concept of the completed Project as a functioning whole as indicated by the Contract Documents.
- 2. DESIGN PROFESSIONAL's review and approval will not extend to means, methods, techniques, sequences or procedures of construction (except where a particular means, method, technique, sequence or procedure of construction is specifically and expressly called for by the Contract Documents) or to safety precautions or programs incident thereto. The review and approval of a separate item as such will not indicate approval of the assembly in which the item functions.
- 3. DESIGN PROFESSIONAL's review and approval of Shop Drawings or Samples shall not relieve CONTRACTOR from responsibility for any variation from the requirements of the Contract Documents unless CONTRACTOR has in writing called DESIGN PROFESSIONAL's attention to each such variation at the time of submission as required by Paragraph 6.18 C.3,

and DESIGN PROFESSIONAL has given written approval of each such variation by specific written notation thereof incorporated into or accompanying the Shop Drawing or Sample approval; nor will any approval by DESIGN PROFESSIONAL relieve CONTRACTOR from responsibility for complying with the requirements of Paragraph 6.18 C.1.

**E**. Where a Shop Drawing or Sample is required by the Contract Documents or the schedule of Shop Drawings and Sample submissions accepted by DESIGN PROFESSIONAL as required by Paragraph 2.06, any related Work performed prior to DESIGN PROFESSIONAL's review and approval of the pertinent submittal will be at the sole expense and responsibility of CONTRACTOR.

**F.** CONTRACTOR shall make corrections required by DESIGN PROFESSIONAL and shall return the required number of corrected copies of Shop Drawings and submit as required new Samples for review and approval. CONTRACTOR shall direct specific attention in writing to revisions other than the corrections called for by DESIGN PROFESSIONAL on previous submittals.

# **6.19 Continuing the Work**

**A**. CONTRACTOR shall carry on the Work and adhere to the progress schedule during all disputes or disagreements with CITY No Work shall be delayed or postponed pending resolution of any disputes or disagreements, except as permitted by Paragraph 15.04 or as CITY and CONTRACTOR may otherwise agree in writing.

# 6.20 CONTRACTOR's General Warranty and Guarantee

- **A**. CONTRACTOR warrants and guarantees to CITY, DESIGN PROFESSIONAL and Consultants that all Work will be in accordance with the Contract Documents and will not be defective. CONTRACTOR's warranty and guarantee hereunder excludes defects or damage caused by:
  - 1. abuse, modification or improper maintenance or operation by persons other than CONTRACTOR, Subcontractors, Suppliers or any other individual or entity for whom CONTRACTOR is responsible; or
    - 2. normal wear and tear under normal usage.
- **B**. CONTRACTOR's obligation to perform and complete the Work in accordance with the Contract Documents shall be absolute. None of the following will constitute an acceptance of Work that is not in accordance with the Contract Documents or a release of CONTRACTOR's obligation to perform the Work in accordance with the Contract Documents:
  - observations by DESIGN PROFESSIONAL;
  - 2. recommendation of any progress or final payment by DESIGN PROFESSIONAL;
  - 3. the issuance of a certificate of Substantial Completion or any payment related thereto by CITY to CONTRACTOR;
    - 4. use or occupancy of the Work or any part thereof by OWNER;
  - 5. any review and approval of a Shop Drawing or Sample submittal or the issuance of a notice of acceptability by DESIGN PROFESSIONAL;
    - 6. any inspection, test or approval by others; or
    - 7. any correction of defective Work by CITY.
- **C**. Nonconforming Work is rejected unless expressly accepted in writing by the CITY's Representative.

#### **ARTICLE 7 OTHER WORK**

## 7.01 Related Work at Site

- **A**. CITY may perform other work related to the Project at the Site by CITY's own forces, or let other direct contracts therefore, or have other work performed by utility owners. If such other work is to be performed and such fact was not noted in the Contract Documents, then:
  - 1. Written notice thereof will be given to CONTRACTOR prior to starting any such other work, and
  - 2. CONTRACTOR may make a Claim therefore as provided in Article 16 if CONTRACTOR believes that such performance involves additional expense to CONTRACTOR or requires additional time and the parties are unable to agree as to the amount or extent thereof.
- **B**. CONTRACTOR shall afford each other contractor who is a party to such a direct contract, and each utility owner (and CITY, if CITY is performing the additional work with CITY's employees) proper and safe access to the Site and a reasonable opportunity for the introduction and storage of materials and equipment and the execution of such other work and shall properly connect and coordinate the Work with theirs. Unless otherwise provided in the Contract Documents, CONTRACTOR shall do all cutting, fitting and patching of the Work that may be required to properly connect or otherwise make its several parts come together and properly integrate with such other work. CONTRACTOR shall not endanger any work of others by cutting, excavating or otherwise altering their work and will only cut or alter their work with the written consent of CITY and the others whose work will be affected. The duties and responsibilities of CONTRACTOR under this Paragraph are for the benefit of such utility owners and other contractors to the extent that there are comparable provisions for the benefit of CONTRACTOR in said direct contracts between CITY and such utility owners and other contractors.
- **C**. If the proper execution or results of any part of CONTRACTOR's Work depends upon work performed by others under this Article 7, CONTRACTOR shall inspect such other work and promptly report to CITY and DESIGN PROFESSIONAL in writing any delays, defects or deficiencies in such other work that render it unavailable or unsuitable for the proper execution or results of CONTRACTOR's Work. CONTRACTOR's failure to report same will constitute an acceptance of such other work as fit and proper for integration with CONTRACTOR's Work, except for latent or non-apparent defects and deficiencies in such other work.

#### 7.02 Coordination

- **A**. If CITY contracts with others for the performance of other work on the Project at the Site, the following will be set forth in Supplementary Conditions:
  - 1. the person, firm or corporation who will have authority and responsibility for coordination of the activities among the various prime contractors will be identified;
  - the specific matters to be covered by such authority and responsibility will be itemized;
  - 3. the extent of such authority and responsibilities will be provided.
- **B**. Unless otherwise provided in the Supplementary Conditions, CITY shall have sole authority and responsibility in respect of such coordination.

# **ARTICLE 8 CITY'S RESPONSIBILITIES**

## **8.01 Communications to CONTRACTOR**

**A**. Except as otherwise provided in these General Conditions, CITY shall issue all communications to CONTRACTOR.

#### 8.02 Replacement of DESIGN PROFESSIONAL

**A**. In case of termination of the employment of DESIGN PROFESSIONAL, CITY shall appoint a DESIGN PROFESSIONAL whose status under the Contract Documents shall be that of the former DESIGN PROFESSIONAL.

# 8.03 Furnish Data and Prompt Payment

**A**. CITY shall promptly furnish the data required of OWNER under the Contract Documents and shall make payments to CONTRACTOR when they are due.

# 8.04 Lands and Easements; Reports and Tests

**A**. CITY's duties in respect of providing lands and easements and providing engineering surveys to establish reference points are set forth in Paragraphs 4.01 and 4.05. Paragraph 4.02 refers to CITY's duty to identify and make available to CONTRACTOR copies of reports of explorations and tests of subsurface conditions at the Site and drawings of physical conditions in existing structures at or contiguous to the Site that have been utilized by DESIGN PROFESSIONAL in preparing the Contract Documents.

#### 8.05 Insurance

**A**. CITY's responsibilities, if any, for purchasing and maintaining liability and property insurance are set forth in Article 5 and the Supplementary Conditions.

# 8.06 Change Orders

**A**. CITY is obligated to execute Change Orders as indicated in Paragraph 10.03.

# 8.07 Inspections, Tests and Approvals

**A**. CITY's responsibility for certain inspections, tests and approvals is set forth in Paragraph 13.02 F.

# 8.08 Limitations on CITY's Responsibilities

**A**. The CITY shall not supervise, direct or have control or authority over, nor be responsible for, CONTRACTOR's means, methods, techniques, sequences or procedures of construction, or the safety precautions and programs incident thereto, or for any failure of CONTRACTOR to comply with Laws or Regulations applicable to the furnishing or performance of the Work. CITY will not be responsible for CONTRACTOR's failure to perform or furnish the Work in accordance with the Contract Documents.

#### 8.09 Undisclosed Hazardous Environmental Condition

**A**. CITY's responsibility for an undisclosed Hazardous Environmental Condition uncovered or revealed at the Site is set forth in Paragraph 4.06.

# 8.10 Evidence of Financial Arrangements

**A**. CITY will furnish CONTRACTOR reasonable evidence that financial arrangements have been made to satisfy OWNER's obligations under the Contract.

# 8.11 CITY's Representative

**A**. CITY will provide a representative during the construction period. The duties, responsibilities and the limitations of authority of the CITY "s Representative during construction are set forth in the Contract Documents.

## 8.12 Visits to Site

**A**. CITY's Representative will make visits to the Site at intervals appropriate to the various stages of construction as CITY's Representative deems necessary in order to observe the progress that has been made and the quality of the various aspects of CONTRACTOR's executed Work. Based on information obtained during such visits and observations, CITY's Representative will endeavor to determine, in general, if the Work is proceeding in accordance with the Contract Documents. CITY's Representative will not be required to make exhaustive or continuous on-Site inspections to check the quality or quantity of the Work.

# ARTICLE 9 DESIGN PROFESSIONAL'S STATUS DURING CONSTRUCTION

# 9.01 General Scope of DESIGN PROFESSIONAL's Duties

**A**. DESIGN PROFESSIONAL's efforts will be directed toward providing for CITY a greater degree of confidence that the completed Work will conform generally to the Contract Documents. On the basis of visits to the Site and on-Site observations, DESIGN PROFESSIONAL will keep CITY informed of the progress of the Work and will endeavor to guard CITY against defective Work. DESIGN PROFESSIONAL's visits to the Site and on-Site observations are subject to all the limitations on DESIGN PROFESSIONAL's authority and responsibility set forth in Paragraph 9.08.

# 9.02 Resident Project Representative

**A**. If CITY and DESIGN PROFESSIONAL agree, DESIGN PROFESSIONAL will furnish a resident Project representative to assist DESIGN PROFESSIONAL in providing more extensive observation of the Work. The responsibilities, authority and limitations thereon of any such resident Project representative and assistants will be as provided in Paragraph 9.08 and in the Supplementary Conditions.

# 9.03 Clarifications and Interpretations

**A.** DESIGN PROFESSIONAL will issue with reasonable promptness written clarifications or interpretations (which may be in the form of Drawings) of the requirements of the Drawings and Specifications prepared by the DESIGN PROFESSIONAL as DESIGN PROFESSIONAL may determine necessary, which shall be consistent with the intent of and reasonably inferable from the Contract Documents. Such written clarifications and interpretations will be binding on CITY and CONTRACTOR. If CITY or CONTRACTOR believes that a written clarification or interpretation justifies an adjustment in the Contract Price pursuant to Article 11 and/ or the Contract Times pursuant to Article 12 and the parties are unable to agree to the amount or extent thereof, if any, a Claim may be made therefore as provided in Article 16.

# 9.04 Rejecting Defective Work

**A**. DESIGN PROFESSIONAL will have authority to disapprove or reject Work which DESIGN PROFESSIONAL believes to be defective, that DESIGN PROFESSIONAL believes will not produce a completed Project that conforms to the Contract Documents, or that will prejudice the integrity of the design concept of the completed Project as a functioning whole as indicated by the Contract Documents. DESIGN PROFESSIONAL will also have authority to require special inspection or testing of the Work as provided in Paragraph 13.04 B, whether or not the Work is fabricated, installed or completed.

# 9.05 Shop Drawings, Change Orders and Payments

- **A**. In connection with DESIGN PROFESSIONAL's authority as to Shop Drawings and Samples, see Paragraph 6.18.
- **B**. In connection with DESIGN PROFESSIONAL's authority as to Change Orders, see Article 10.
- **C**. In connection with DESIGN PROFESSIONAL's authority as to Applications for Payment, see Article 14.

# 9.06 Determinations for Unit Prices

**A**. DESIGN PROFESSIONAL will initially determine the actual quantities and classifications of Unit Price Work performed by CONTRACTOR. DESIGN PROFESSIONAL will review with CONTRACTOR the DESIGN PROFESSIONAL's preliminary determinations on such matters before rendering a written opinion thereon (by recommendation of an Application for Payment or otherwise to the CITY). CITY reserves the right to make a final determination of the actual quantities and classifications of Unit Price Work in reviewing an Application for Payment. Within ten (10) days after the date of receipt of any such decision, CONTRACTOR may deliver to CITY and to DESIGN PROFESSIONAL written notice of intention to appeal CITY's decision pursuant to Article 16.

## 9.07 Decisions on Requirements of Contract Documents and Acceptability of Work

- **A**. DESIGN PROFESSIONAL will be the initial interpreter of the requirements of the Drawings and Specifications prepared by DESIGN PROFESSIONAL and judge of the acceptability of the Work thereunder.
- **B**. When functioning as interpreter and judge under this Paragraph 9.07, DESIGN PROFESSIONAL will not show partiality to OWNER or CONTRACTOR.
- **C**. Claims, disputes and other matters relating to the acceptability of the Work, quantities and classifications of Unit Price Work, or the interpretation of the requirements of the Contract Documents pertaining to the performance and furnishing of the Work will be referred initially to CITY's Representative in writing with a request for a formal decision in accordance with Article 16.

# 9.08 Limitations on DESIGN PROFESSIONAL's Authority and Responsibilities

- **A**. Neither DESIGN PROFESSIONAL's authority or responsibility under this Article 9 or under any other provision of the Contract Documents nor any decision made by DESIGN PROFESSIONAL in good faith either to exercise or not exercise such authority or responsibility or the undertaking, exercise or performance of any authority or responsibility by DESIGN PROFESSIONAL shall create, impose or give rise to any duty owed by DESIGN PROFESSIONAL to CONTRACTOR, any Subcontractor, any Supplier, any other person or organization, or to any surety for or employee or agent of any of them.
- **B**. DESIGN PROFESSIONAL will not supervise, direct, control or have authority over or be responsible for CONTRACTOR's means, methods, techniques, sequences or procedures of construction, or the safety precautions and programs incident thereto, or for any failure of CONTRACTOR to comply with Laws or Regulations applicable to the furnishing or performance of the Work. DESIGN PROFESSIONAL will not be responsible for CONTRACTOR's failure to perform or furnish the Work in accordance with the Contract Documents.
- **C**. DESIGN PROFESSIONAL will not be responsible for the acts or omissions of CONTRACTOR or of any Subcontractor, any Supplier, or of any other person or organization performing or furnishing any of the Work.
- **D**. DESIGN PROFESSIONAL's review of the final Application for Payment and accompanying documentation, and all maintenance and operating instructions, schedules, guarantees, Bonds and certificates of inspection, tests and approvals and other documentation required to be delivered by Paragraph 14.07 will only be to determine generally that their content complies with the requirements of, and in the case of certificates of inspections, tests and approvals, that the results certified indicate compliance with, the Contract Documents.
- **E**. The limitations upon authority and responsibility set forth in this Paragraph 9.08 shall also apply to DESIGN PROFESSIONAL's Consultants, resident Project representative and assistants as identified in the Supplementary Conditions.

# **ARTICLE 10 CHANGES IN THE WORK**

# 10.01 Authorized Changes in the Work

- **A**. Without invalidating the Contract and without notice to any surety, CITY may, at any time or from time to time, order additions, deletions or revisions in the Work. Such additions, deletions or revisions will be authorized by a Written Amendment, a Change Order, or a Work Change Directive. Upon receipt of any such document, CONTRACTOR shall promptly proceed with the Work involved that will be performed under the applicable conditions of the Contract Documents (except as otherwise specifically provided).
- **B**. If CITY and CONTRACTOR are unable to agree on entitlement to, or on the amount or extent, if any, of an adjustment in the Contract Price pursuant to Article 11 or an adjustment of the Contract Times pursuant to Article 12 or both that should be allowed as a result of a Work Change Directive, a Claim may be made therefore as provided in Article 16.

# 10.02 Unauthorized Changes in the Work

**A**. CONTRACTOR shall not be entitled to an increase in the Contract Price or an extension of the Contract Times with respect to any work performed that is not required by the Contract Documents as amended, modified or supplemented as provided in Paragraph 3.04, except in the case of an emergency as provided in Paragraph 6.17 or in the case of uncovering Work as provided in Paragraph 13.04.

# 10.03 Signing of Change Orders

- **A**. CITY and CONTRACTOR, and DESIGN PROFESSIONAL shall sign appropriate Change Orders covering:
  - 1. changes in the Work which are:
    - a. ordered by CITY pursuant to Paragraph 10.01 A; or
  - b. required because of acceptance of defective Work under Paragraph 13.08 or correcting defective Work under Paragraph 13.09; or
    - c. agreed to by the parties;
  - 2. changes in the Contract Price or Contract Times or both which are agreed to by the parties, including any undisputed sum or amount of time for Work actually performed in accordance with a Work Change Directive; and
  - 3. changes in the Contract Price or Contract Times or both which embody the substance of any written decision recommended by DESIGN PROFESSIONAL and approved by CITY pursuant to Paragraph 9.06, provided that, in lieu of signing any such Change Order, an appeal may be taken from any such decision in accordance with the provisions of the Contract Documents and applicable Laws or Regulations, but during any such appeal, CONTRACTOR shall carry on the Work and adhere to the progress schedule as provided in Paragraph 6.19.

# 10.04 Notification to Surety

**A**. If notice of any change affecting the general scope of the Work or the provisions of the Contract Documents (including, but not limited to, Contract Price or Contract Times or both) is required by the provisions of any Bond to be given to a surety, the giving of any such notice will be CONTRACTOR's responsibility, and the amount of each applicable Bond will be adjusted accordingly.

## **ARTICLE 11 CHANGE OF CONTRACT PRICE**

## 11.01 Change of Contract Price

- **A**. The Contract Price constitutes the total compensation (subject to authorized adjustments) payable to CONTRACTOR for performing the Work. All duties, responsibilities and obligations assigned to or undertaken by CONTRACTOR shall be at CONTRACTOR's expense without change in the Contract Price.
- **B**. The Contract Price may only be changed by a Change Order. Any request for an adjustment in the Contract Price shall be based on written notice delivered within fourteen (14) calendar days after occurrence of the event giving rise to the request or within fourteen (14) calendar days after first recognition of the conditions giving rise to the request. Prior notice is not required for requests or claims relating to an emergency endangering life or property as described in Paragraph 6.16. Thereafter, the CONTRACTOR shall submit written documentation of its request, including appropriate supporting documentation, within ten (10) calendar days after giving notice, unless the CITY grants an extension based on good cause shown by the CONTRACTOR that such additional time is warranted.
- **C**. The value of any Work covered by a Change Order or of any request for an adjustment in the Contract Price will be determined as follows:

- 1. where the Work involved is covered by Unit Prices contained in the Contract Documents, by application of such Unit Prices to the quantities of the items involved (subject to the provisions of Paragraph 11.04); or
- **2**. where the Work involved is not covered by Unit Prices contained in the Contract Documents, by a mutually agreed lump sum; or
- **3**. where the Work involved is not covered by Unit Prices contained in the Contract Documents and agreement to a lump sum is not reached under Paragraph 11.01 C.2, on the basis of the Cost of the Work (determined as provided in Paragraphs 11.02 A and B) plus a CONTRACTOR's fee for overhead and profit (determined as provided in Paragraph 11.01 D).
- **D**. The CONTRACTOR's fee allowed to CONTRACTOR for overhead and profit shall be determined as follows:
  - 1. a mutually acceptable fixed fee; or
  - 2. if a fixed fee is not agreed upon, then a fee based on the following percentages of the various portions of the Cost of the Work:
    - a. for costs incurred under Paragraphs 11.02 A.1 and 11.02 A.2, the CONTRACTOR's fee shall be ten percent (10%);
    - b. for costs incurred under Paragraph 11.02 A.3, the CONTRACTOR's fee shall be five percent (5%);
    - c. where one or more tiers of subcontracts are on the basis of the Cost of the Work plus a fee and no fixed fee is agreed upon, the intent of Paragraphs 11.01 D.2 and 11.02 A.1 through A.3 is that the Subcontractor who actually performs or furnishes the Work, at whatever tier, will be a paid a fee of ten percent (10%) of the costs incurred by such Subcontractor under Paragraphs 11.02 A.1 and 11.02 A.2 and that any higher tier Subcontractor and CONTRACTOR will each be paid a fee of five percent (5%) of the amount paid to the next lower tier Subcontractor;
    - d. no fee shall be payable on the basis of costs itemized under Paragraphs 11.02 A.4, 11.02 A.5 and 11.02 B;
    - e. the amount of credit to be allowed by CONTRACTOR to CITY for any change which results in a net decrease in cost will be the amount of the actual net decrease in costs plus a deduction in CONTRACTOR's fee by an amount equal to five percent (5%) of such net decrease; and
    - f. when both additions and credits are involved in any one change, the adjustment in CONTRACTOR's fee shall be computed on the basis of the net change in accordance with Paragraphs 11.01 D.2.a through 11.01 D.2.e, inclusive.
- **E**. Whenever the Cost of the Work is to be determined pursuant to Paragraphs 11.02 A and B, CONTRACTOR shall establish and maintain records thereof in accordance with generally accepted accounting practices and submit in form acceptable to CITY an itemized cost breakdown together with supporting data.

#### 11.02 Cost of the Work

**A**. The term "Cost of the Work" means the sum of all costs necessarily incurred and paid by CONTRACTOR in the proper performance of the Work. When the value of any Work covered by a Change Order or when a request for an adjustment in Contract Price is determined on the basis of Cost of the Work, the costs to be reimbursed to CONTRACTOR will be only those additional or incremental costs required because of the change in the Work or because of the event giving rise to the request. Except as otherwise agreed to in writing by CITY, costs covered by Change Orders or requests shall be in amounts no higher than those prevailing in the locality of the Project, shall include only the following items and shall not include any costs itemized in 11.02 B:

- 1. Payroll costs for employees in the direct employ of CONTRACTOR in the performance of the Work, using occupational titles and job classifications agreed upon by CITY and CONTRACTOR. Such employees shall include, without limitation, job Site superintendents, foremen and other personnel employed full time at the Site. Payroll costs for employees not employed full time on the Work shall be apportioned on the basis of their time spent on the Work. Payroll costs shall include, but not be limited to, salaries and wages plus the cost of fringe benefits which shall include social security contributions, unemployment, excise and payroll taxes, workers'" compensation, health and retirement benefits, bonuses, sick leave, vacation and holiday pay applicable thereto. The expenses of performing the Work after regular working hours, on Saturdays, Sundays or legal holidays, shall be included in the above to the extent authorized by OWNER.
- 2. Cost of all materials and equipment furnished and incorporated into the Work, including costs of transportation and storage thereof, and Suppliers' field services required in connection therewith. All cash discounts shall accrue to CONTRACTOR unless CITY deposits funds with CONTRACTOR with which to make payments, in which case the cash discounts shall accrue to CITY. All trade discounts, rebates and refunds and returns from sale of surplus materials and equipment shall accrue to CITY, and CONTRACTOR shall make provisions so that they may be obtained.
- 3. Payments made by CONTRACTOR to Subcontractors for Work performed or furnished by Subcontractors. If required by CITY, CONTRACTOR shall obtain competitive bids from Subcontractors acceptable to OWNER and CONTRACTOR and shall deliver such bids to CITY who will then determine, with the advice of DESIGN PROFESSIONAL, which bids, if any, will be accepted. If any subcontract provides that the Subcontractor is to be paid on the basis of the Cost of the Work plus a fee, the Subcontractor's Cost of the Work and fee shall be determined in the same manner as CONTRACTOR's Cost of the Work and fee as provided in Paragraphs 11.01 D and E and 11.02 A and B. All subcontracts shall be subject to the other provisions of the Contract Documents insofar as applicable.
- 4. Costs of special consultants (including but not limited to engineers, architects, testing laboratories, surveyors, attorneys and accountants) employed for services specifically related to the Work when such services are approved in advance by CITY in writing.
  - 5. Other costs including the following:
  - a. The proportion of necessary transportation, travel and subsistence expenses of CONTRACTOR's employees incurred in discharge of duties connected with the Work.
  - b. Cost, including transportation and maintenance, of all materials, supplies, equipment, machinery, appliances, office and temporary facilities at the Site and hand tools not owned by the workers, which are consumed in the performance of the Work, and cost, less market value of such items used but not consumed which remain the property of CONTRACTOR.
  - c. Rentals of all construction equipment and machinery and the parts thereof whether rented from CONTRACTOR or others in accordance with rental agreements approved by CITY with the advice of DESIGN PROFESSIONAL, and the costs of transportation, loading, unloading, installation, assembly, dismantling and removal thereof, all in accordance with the terms of said rental agreements. The rental of any such equipment, machinery or parts shall cease when the use thereof is no longer necessary for the Work.
  - d. Applicable sales, consumer, use or similar taxes related to the Work, and for which CONTRACTOR is liable, imposed by Laws or Regulations.
  - e. Deposits lost for causes other than negligence of CONTRACTOR, any Subcontractor or anyone directly or indirectly employed by any of them or for whose acts any of them may be liable, and royalty payments and fees for permits and licenses required to perform the Work.

- f. Losses and damages (and related expenses) caused by damage to the Work, not compensated by insurance or otherwise, sustained by CONTRACTOR in connection with the performance and furnishing of the Work (except losses and damages within the deductible amounts of property insurance established by CITY in accordance with Article 5), provided they have resulted from causes other than the negligence of CONTRACTOR, any Subcontractor, or anyone directly or indirectly employed by any of them or for whose acts any of them may be liable. Such losses shall include settlements made with the written consent and approval of CITY. No such losses, damages and expenses shall be included in the Cost of the Work for the purpose of determining CONTRACTOR's fee. If, however, any such loss or damage requires reconstruction and CONTRACTOR is placed in charge thereof, CONTRACTOR shall be paid for those services a fee proportionate to that stated in Paragraph 11.01 D.2.
  - g. The cost of utilities, fuel and sanitary facilities at the Site.
- h. Minor expenses such as telegrams, long distance telephone calls, telephone service at the Site, expressage and similar petty cash items in connection with the Work.
- i. Cost of premiums for additional or increased Bonds, or for insurance required because of approved changes in the Work.
- **B**. Costs excluded: The term "Cost of the Work" shall not include any of the following:
- 1. Payroll costs and other compensation of CONTRACTOR's officers, executives, principals (of partnership and sole proprietorships), general managers, engineers, architects, estimators, attorneys, auditors, accountants, purchasing and contracting agents, expediters, timekeepers, clerks and other personnel employed by CONTRACTOR whether at the Site or in CONTRACTOR's principal or a branch office for general administration of the Work (if not specifically included in the agreed upon occupational titles and job classifications referred to in Paragraph 11.02 A.1 or specifically covered by Paragraph 11.02 A.4), all of which are to be considered administrative costs covered by the CONTRACTOR's fee.
- 2. Expenses of CONTRACTOR's principal and branch offices other than CONTRACTOR's office at the Site.
- 3. Any part of CONTRACTOR's capital expenses, including interest on CONTRACTOR's capital employed for the Work and charges against CONTRACTOR for delinquent payments.
- 4. Costs due to the negligence of CONTRACTOR, any Subcontractor, or anyone directly or indirectly employed by any of them or for whose acts any of them may be liable, including but not limited to, the correction of defective Work, disposal of materials, or equipment wrongly supplied, and making good any damage to property.
- 5. Other overhead or general expense costs of any kind and the costs of any item not specifically and expressly included in Paragraph 11.02 A.

#### 11.03 Cash Allowances

- **A**. It is understood that CONTRACTOR has included in the Contract Price all allowances so named in the Contract Documents and shall cause the Work so covered to be furnished and performed for such sums as may be acceptable to CITY. CONTRACTOR agrees that:
  - 1. the allowances include the cost to CONTRACTOR (less any applicable trade discounts) of materials and equipment required by the allowances to be delivered at the Site, and all applicable taxes; and
  - 2. CONTRACTOR's costs for unloading and handling on the Site, labor, installation costs, overhead, profit and other expenses contemplated for the allowances have been included in the Contract Price and not in the allowances, and no demand for additional payment on account of any of the foregoing will be valid.

**B**. Prior to final payment, an appropriate Change Order will be issued by CITY to reflect actual amounts due CONTRACTOR on account of Work covered by allowances, and the Contract Price shall be correspondingly adjusted.

## 11.04 Unit Price Work

- **A**. Where the Contract Documents provide that all or part of the Work is to be Unit Price Work, initially the Contract Price will be deemed to include for all Unit Price Work an amount equal to the sum of the established unit price for each separately identified item of Unit Price Work times the estimated quantity of each item as indicated in the Contract. The estimated quantities of items of Unit Price Work are not guaranteed and are solely for the purpose of comparison of Bids and determining an initial Contract Price. Determinations of the actual quantities and classifications of Unit Price Work performed by CONTRACTOR will be made in accordance with Paragraph 9.06.
- **B**. Each unit price will be deemed to include an amount considered by CONTRACTOR to be adequate to cover CONTRACTOR's overhead and profit for each separately identified item.
- **C**. CITY or CONTRACTOR may negotiate an adjustment of the price per unit of Unit Price Work stated in the Contract if:
  - 1. the quantity of any item of Unit Price Work performed by CONTRACTOR differs by twenty percent (20%) or more from the estimated quantity of such item indicated in the Contract; and
    - 2. there is no corresponding adjustment with respect to any other item of Work; and
  - 3. CONTRACTOR believes that CONTRACTOR is entitled to an increase in Contract Price as a result of having incurred additional expense or CITY believes that CITY is entitled to a decrease in Contract Price.

# 11.05 Dispute Resolution

A. If CITY and CONTRACTOR are unable to agree on entitlement to, or magnitude of, an equitable adjustment in the Contract Price in accordance with Article 11 within fourteen (14) calendar days from the receipt of supporting documentation of the request pursuant to 11.01.B., unless the CITY grants an extension based on good cause shown by the CONTRACTOR that such additional time is warranted, then a Claim for such adjustment may be made pursuant to Article 16.

## **ARTICLE 12 CONTRACT TIMES**

## 12.01 Time of the Essence

A. All times stated in the Contract Documents are of the essence of the Contract.

## 12.02 Change of Contract Times

**A**. The Contract Times (or Milestones) may only be changed by a Change Order. Any request for an adjustment in the Contract Times shall be based on written notice delivered within fourteen (14) calendar days after occurrence of the event giving rise to the request or within fourteen (14) calendar days after first recognition of the conditions giving rise to the request. Thereafter, the CONTRACTOR shall submit written documentation of its requests, including appropriate supporting documentation, within ten (10) days after giving notice, unless the CITY grants an extension based on good cause shown by the CONTRACTOR that such additional time is warranted.

# 12.03 Proof Required To Justify an Extension of Time For Excusable and Compensable Delays

**A**. In support of any request for an extension of the Contract Times pursuant to this Article, CONTRACTOR must demonstrate to the reasonable satisfaction of the CITY that the critical path of the approved baseline project schedule was delayed. CONTRACTOR shall be entitled to an increase in contract time for the number of days that the critical path was delayed solely as a

result of the compensable or excusable event. A compensable or excusable event includes, but is not limited to:

- 1. unreasonable delay of issuance of Notice to Proceed by CITY;
- 2. CITY's unreasonable delay of delivery furnished materials, equipment, or work;
- 3. unreasonable delay responding to shop drawings and submittals;
- 4. CITY's unreasonable delay in issuing a Change Order;
- 5. an order by the CITY to stop the Work where the CONTRACTOR was not at fault; and
- 6. other reasonable grounds as determined by the City in its sole discretion.
- **B**. CONTRACTOR shall compare the critical path of the approved baseline project schedule to the actual critical path of the Work, identifying the specific impact of the compensable or excusable event.
- **C**. CONTRACTOR shall submit to the CITY a written time impact analysis illustrating the influence of each compensable or excusable event on the date of Substantial Completion. The time impact analysis shall demonstrate the time impact based on the date of the delay in time and the event time computations or all affected activities.
- **D**. If the critical path of the Work is delayed by "Force Majeure", the CONTRACTOR shall be entitled only to an extension of the Contract Times for the number of days of delay to the critical path. For purposes of this paragraph, "Force Majeure" shall mean fire, tornado, flood, earthquake, war, act of terrorism, civil disturbance, or labor strikes away from the project site.
- **E**. Extensions of contract time pursuant to the this section will be granted only to the extent that the time adjustments exceed the total float time available when the event causing the delay occurred.

# 12.04 Delays Within CONTRACTOR's Control

**A**. The Contract Times (or Milestones) will not be extended due to delays within the control of CONTRACTOR. Delays attributable to and within the control of a Subcontractor or Supplier shall be deemed to be delays within the control of CONTRACTOR.

# 12.05 Delays Beyond the CITY's and CONTRACTOR's Control

**A**. Where CONTRACTOR is prevented from completing any part of the Work within the Contract Times (or Milestones) due to delay beyond the control of both CITY and CONTRACTOR, an extension of the Contract Times (or Milestones) in an amount equal to the time lost due to such delay shall be CONTRACTOR's sole and exclusive remedy for such delay.

#### 12.06 Delay Damages

- **A**. In no event shall CITY be liable to CONTRACTOR, any Subcontractor, any Supplier, any other person or organization, or to any surety for or employee or agent of any of them, for damages arising out of or resulting from:
  - 1. delays caused by or within the control of CONTRACTOR, or
  - 2. delays beyond the control of CITY or CONTRACTOR including but not limited to fires, floods, epidemics, abnormal weather conditions, acts of God or acts or neglect by utility owners or other contractors performing other work as contemplated by Article 7.
- **B**. Nothing in this Paragraph 12.06 bars a change in Contract Price pursuant to this Article 12 to compensate CONTRACTOR due to delay, interference, or disruption directly attributable to actions or inaction of CITY, DESIGN PROFESSIONAL, Consultant or anyone for whom CITY, DESIGN PROFESSIONAL or Consultant is responsible.

# 12.07 Dispute Resolution

**A**. If CITY and CONTRACTOR are unable to agree on entitlement to, or magnitude of, an equitable adjustment in the Contract Time in accordance with Article 12 within fourteen (14) calendar days from the receipt of supporting documentation of the request pursuant to 12.02, unless the CITY grants an extension based on good cause shown by the CONTRACTOR that such additional time is warranted, then a Claim for such adjustment may be made pursuant to Article 16.

# ARTICLE 13 TESTS AND INSPECTIONS; CORRECTION, REMOVAL OR ACCEPTANCE OF DEFECTIVE WORK

## 13.01 Access to Work

**A**. CITY, DESIGN PROFESSIONAL, Consultants, other representatives and personnel of CITY, independent testing laboratories and governmental agencies with jurisdictional interests will have access to the Site and Work at reasonable times for their observation, inspecting and testing. CONTRACTOR shall provide them proper and safe conditions for such access and advise them of CONTRACTOR's Site safety procedures and programs so that they may comply therewith as applicable.

# 13.02 Tests and Inspections

- **A**. CONTRACTOR shall give DESIGN PROFESSIONAL and CITY's Representative timely notice of readiness of the Work for all required inspections, tests or approvals, and shall cooperate with inspection and testing personnel to facilitate required inspections or tests.
- **B**. If any Work (or the work of others at the Site) that is to be inspected, tested or approved is covered by CONTRACTOR without written approval required by Paragraphs 13.02 D or 13.02 E, it must, if requested by CITY's Representative, be uncovered for observation.
- **C**. Uncovering Work as provided in Paragraph 13.02 B, shall be at CONTRACTOR's expense unless CONTRACTOR has given DESIGN PROFESSIONAL and CITY's Representative timely notice of CONTRACTOR's intention to cover the same and DESIGN PROFESSIONAL and CITY's Representative have not acted with reasonable promptness in response to such notice.
- **D**. If Laws or Regulations of any public body (including City) having jurisdiction require any Work (or part thereof) specifically to be inspected, tested or approved by an employee or other representative of such public body, CONTRACTOR shall assume full responsibility for arranging and obtaining such inspections, tests or approvals, pay all costs in connection therewith, and furnish DESIGN PROFESSIONAL and CITY's Representative the required certificates of inspection or approval.
- **E**. CONTRACTOR shall be responsible for arranging and obtaining and shall pay all costs in connection with any inspections, tests or approvals required for CITY's and DESIGN PROFESSIONAL's acceptance of materials or equipment to be incorporated into the Work, or acceptance of materials, mix designs, or equipment submitted for approval prior to CONTRACTOR's purchase thereof for incorporation into the Work. Such inspections, tests, or approvals shall be performed by organizations acceptable to CITY and DESIGN PROFESSIONAL.
- **F.** CITY shall employ and pay for the services of an independent testing laboratory to perform all inspections, tests, or approvals required by the Contract Documents except:
  - 1. for inspections, tests or approvals covered by Paragraph 13.02 D and E;
  - 2. that costs incurred in connection with tests or inspections conducted pursuant to Paragraph 13.04 B shall be paid as provided in said Paragraph 13.04 B; and
    - 3. as otherwise specifically provided in the Contract Documents.

#### 13.03 Notice of Defects

**A**. Prompt notice of all defective Work of which either CITY or DESIGN PROFESSIONAL has actual knowledge will be given to CONTRACTOR. Defective Work may be rejected, corrected or accepted as provided in this Article 13.

# 13.04 Uncovering Work

**A**. If any Work (or the work of others at the Site) is covered contrary to the written request of DESIGN PROFESSIONAL or CITY's Representative, it must, if requested by CITY's Representative, be uncovered for DESIGN PROFESSIONAL's or CITY's Representative's observation and replaced at CONTRACTOR's expense.

B. If CITY considers it necessary or advisable that covered Work be observed by DESIGN PROFESSIONAL or CITY's Representative or be inspected or tested by others. CONTRACTOR. at CITY's request, shall uncover, expose or otherwise make available for observation, inspection or testing as may be required, that portion of the Work in question, furnishing all necessary labor, material and equipment. If it is found that such Work is defective, CONTRACTOR shall pay all costs, losses and damages (including but not limited to all fees and charges of engineers, architects, attorneys, and other professionals and all court or arbitration or other dispute resolution costs) caused by, arising out of or resulting from such uncovering, exposure, observation, inspection and testing and of satisfactory replacement or reconstruction (including but not limited to all costs of repair or replacement of work of others); and CITY shall be entitled to an appropriate decrease in the Contract Price. If the parties are unable to agree as to the amount thereof, CITY may make a Claim therefore as provided in Article 16. If, however, such Work is not found to be defective, CONTRACTOR shall be allowed an increase in the Contract Price or an extension of the Contract Times (or Milestones), or both, directly attributable to such uncovering, exposure, observation, inspection, testing, replacement and reconstruction. If the parties are unable to agree as to the amount or extent thereof, CONTRACTOR may make a Claim therefore as provided in Article 16.

## 13.05 CITY May Stop the Work

**A**. If the Work is defective, or CONTRACTOR fails to supply sufficient skilled workers or suitable materials or equipment, or fails to furnish or perform the Work in such a way that the completed Work will conform to the Contract Documents, CITY may order CONTRACTOR to stop the Work, or any portion thereof, until the cause for such order has been eliminated; however, this right of CITY to stop the Work shall not give rise to any duty on the part of CITY to exercise this right for the benefit of CONTRACTOR, any Subcontractor, Supplier, other individual or entity or any surety or employee or agent of any of them.

# 13.06 Correction or Removal of Defective Work

**A**. If required by CITY, CONTRACTOR shall promptly, as directed, either correct all defective Work, whether or not fabricated, installed or completed, or, if the Work has been rejected by either DESIGN PROFESSIONAL or CITY's Representative, remove it and replace it with Work that is not defective. CONTRACTOR shall pay all costs, losses and damages (including but not limited to all fees and charges of engineers, architects, attorneys, and other professionals and all court or arbitration or other dispute resolution costs) caused by or resulting from such correction or removal (including but not limited to all costs of repair or replacement of work of others).

#### 13.07 Correction Period

**A**. If within one (1) year after the date of Substantial Completion, or such longer period of time as may be prescribed by Laws or Regulations, by the terms of any applicable special guarantee required by the Contract Documents, or by any specific provision of the Contract Documents, any Work is found to be defective, or if the repair of any damages to the land or areas made available for CONTRACTOR's use by CITY or permitted by Laws and Regulations as contemplated in Paragraph 6.10 is found to be defective, CONTRACTOR shall promptly, without cost to CITY and in accordance with CITY's written instructions:

- 1. correct the repair of damages to such land or areas; or
- 2. correct such defective Work, or if it has been rejected by CITY, remove it from the Site and replace it with Work that is not defective; and
- 3. satisfactorily correct or remove and replace any damage to other Work or to the work of others or damage to other lands or areas resulting therefrom. If CONTRACTOR does not promptly comply with the terms of such instructions, or in the event of an emergency where delay by CONTRACTOR would cause serious risk of loss or damage, CITY may have the defective Work corrected or the rejected Work removed and replaced, and all costs, losses and damages (including but not limited to all fees and charges of engineers, architects, attorneys, and other professionals and all court or arbitration or other dispute resolution costs) caused by or resulting from such removal and replacement (including but not limited to all costs of repair or replacement of work of others) will be paid by CONTRACTOR.
- **B**. In special circumstances where a particular item of equipment is placed in continuous service before Substantial Completion of all the Work, the correction period for that item may start to run from an earlier date if so provided in the Specifications or by Written Amendment.
- **C**. Where defective Work (and damage to other Work resulting therefrom) has been corrected or removed and replaced under this Paragraph 13.07, the correction period hereunder with respect to such Work will be extended for an additional period of one (1) year, or such longer period of time as may be prescribed within Paragraph 13.07 A, after such correction or removal and replacement has been satisfactorily completed.
- **D**. CONTRACTOR's obligations under this Paragraph 13.07 are in addition to any other obligation or warranty. The provisions of this Paragraph 13.07 shall not be construed as a substitute for or waiver of the provisions of any applicable statute of limitation or repose.

# 13.08 Acceptance of Defective Work

**A**. If, instead of requiring correction or removal and replacement of defective Work, CITY prefers to accept it, CITY may do so. CONTRACTOR shall pay all costs, losses and damages (including but not limited to all fees and charges of engineers, architects, attorneys, and other professionals and all court or arbitration or other dispute resolution costs) attributable to CITY's evaluation of and determination to accept such defective Work and shall pay OWNER for the diminished value of the Work. If any such acceptance occurs prior to DESIGN PROFESSIONAL's recommendation of final payment, a Change Order will be issued incorporating the necessary revisions into the Contract Documents with respect to the Work and, due to the diminished value of the Work, CITY shall be entitled to an appropriate decrease in the Contract Price. If the parties are unable to agree as to the amount thereof, CITY may make a Claim therefore as provided in Article 16. If the acceptance of defective Work occurs after such recommendation, an appropriate amount shall be paid by CONTRACTOR to CITY.

# 13.09 CITY May Correct Defective Work

- **A.** If CONTRACTOR fails within a reasonable time after written notice from DESIGN PROFESSIONAL or CITY's Representative to correct defective Work or to remove and replace rejected Work as required by CITY in accordance with Paragraph 13.06, or if CONTRACTOR fails to perform the Work in accordance with the Contract Documents, or if CONTRACTOR fails to comply with any other provision of the Contract Documents, CITY may, after seven (7) days written notice to CONTRACTOR, correct and remedy any such deficiency.
- **B.** CITY shall proceed expeditiously when exercising the rights and remedies under this Paragraph 13.09. In connection with such corrective and remedial action, CITY may exclude CONTRACTOR from all or part of the Site; take possession of all or part of the Work and suspend CONTRACTOR's services related thereto; take possession of CONTRACTOR's tools, appliances, construction equipment and machinery at the Site; and incorporate into the Work all materials and equipment stored at the Site or for which CITY has paid CONTRACTOR but which are stored elsewhere. CONTRACTOR shall allow CITY, CITY's Representative, agents and

employees, CITY's other contractors, DESIGN PROFESSIONAL and Consultants access to the Site to enable CITY to exercise the rights and remedies under this Paragraph 13.09.

- **C**. All costs, losses and damages (including but not limited to all fees and charges of engineers, architects, attorneys, and other professionals and all court or arbitration or other dispute resolution costs) incurred or sustained by CITY in exercising such rights and remedies will be charged against CONTRACTOR and a Change Order will be issued incorporating the necessary revisions into the Contract Documents with respect to the Work; and CITY shall be entitled to an appropriate decrease in the Contract Price. If CITY and CONTRACTOR are unable to agree as to the amount thereof, CITY may make a Claim therefore as provided in Article 16. Such Claims for costs, losses and damages will include but not be limited to all costs of repair or replacement of work of others destroyed or damaged by correction, removal and replacement of CONTRACTOR's defective or rejected Work.
- **D**. CONTRACTOR shall not be allowed an extension of the Contract Times (or Milestones) because of any delay in the performance of the Work attributable to the exercise by CITY of CITY's rights and remedies under Paragraphs 13.06 and 13.09.

#### ARTICLE 14 PAYMENTS TO CONTRACTOR AND COMPLETION

#### 14.01 Schedule of Values

**A**. 01290.02 Schedule of Values established as provided in Article 2 will serve as the basis for progress payments and will be incorporated into form 01290.01 Application for Payment acceptable to DESIGN PROFESSIONAL and CITY. Progress payments for Unit Price Work will be based on the number of units completed.

# 14.02 Application for Progress Payments

## A. Application for Payment

- 1. At least twenty (20) days before the date stipulated in the Supplementary Conditions for each progress payment (but not more often than once a month), CONTRACTOR shall submit to DESIGN PROFESSIONAL for review an Application for Payment filled out and signed by CONTRACTOR covering the Work completed as of the date of the Application and accompanied by such supporting documentation as is required by the Contract Documents. If payment is requested on the basis of materials and equipment not incorporated into the Work but delivered and suitably stored at the Site or at another location agreed to in writing, the Application for Payment shall also be accompanied by a bill of sale, paid invoice or other documentation warranting that CITY has received the materials and equipment free and clear of all Liens and evidence that the materials and equipment are covered by appropriate property insurance and other arrangements to protect CITY"s interest therein, all of which will be subject to CITY's approval.
  - 2. Beginning with the second Application for Payment, each Application shall include:
  - a. an affidavit of CONTRACTOR stating that all previous progress payments received for the Work have been applied to discharge CONTRACTOR's legitimate obligations associated with prior Applications for Payment, and
  - b. a copy of the most recent 00485.01 M/WBE Monthly Utilization Report CONTRACTOR has submitted to the CITY's Human Relations Department.
  - c. a copy of the most recent 00485.02 Project Workforce Monthly Report and 00485.03 Company-Wide Workforce Monthly Report CONTRACTOR has submitted to the OWNER's Human Relations Department.
    - d. an update to the approved schedule pursuant to paragraphs 6.04 and 6.05.
- 3. The amount of retainage with respect to progress payments will be stated in the Supplementary Conditions.

# **B.** Review of Applications

- 1. DESIGN PROFESSIONAL will, within ten (10) days after receipt of each Application for Payment, either indicate in writing a recommendation of payment and present the Application to CITY, or return the Application to CONTRACTOR indicating in writing DESIGN PROFESSIONAL's reasons for refusing to recommend payment. In the latter case, CONTRACTOR shall make the necessary corrections and resubmit the Application.
  - a. After presentation of the Application for Payment to CITY, and if CITY's Representative agrees with DESIGN PROFESSIONAL's recommendation, the amount recommended will (subject to the provisions of Paragraph 14.02 B.4) become due and will be paid by CITY to CONTRACTOR, subject to the provisions of Laws or Regulations.
  - b. No payment shall be approved until the CONTRACTOR has submitted with the Application accompanying documentation as required by the Contract Documents, including, but not limited to, the documentation required by paragraphs 6.04 and 6.05.
- 2. DESIGN PROFESSIONAL's recommendation of any payment requested in an Application for Payment will constitute a representation by DESIGN PROFESSIONAL to CITY, based on DESIGN PROFESSIONAL's observations of the executed Work as an experienced and qualified DESIGN PROFESSIONAL and on DESIGN PROFESSIONAL's review of the Application for Payment and the accompanying data and schedules, that to the best of DESIGN PROFESSIONAL's knowledge, information and belief:
  - a. the Work has progressed to the point indicated;
  - b. the quality of the Work is generally in accordance with the Contract Documents (subject to an evaluation of the Work as a functioning whole prior to or upon Substantial Completion, to the results of any subsequent tests called for in the Contract Documents, to a final determination of quantities and classifications for Unit Price Work under Paragraph 9.06, and to any other qualifications stated in the recommendation); and
  - c. the conditions precedent to CONTRACTOR being entitled to such payment appear to have been fulfilled in so far as it is DESIGN PROFESSIONAL's responsibility to observe the Work.
- 3. DESIGN PROFESSIONAL's recommendation of any payment, including final payment, shall not mean that DESIGN PROFESSIONAL is responsible for CONTRACTOR's means, methods, techniques, sequence or procedures of construction, safety precautions and programs incident thereto, or any failure of CONTRACTOR to comply with Laws or Regulations applicable to the furnishing or performance of Work.
- 4. DESIGN PROFESSIONAL may refuse to recommend the whole or any part of any payment if, in DESIGN PROFESSIONAL's opinion, it would be incorrect to make the representations to CITY referred to in Paragraph 14.02 B.2. DESIGN PROFESSIONAL may also refuse to recommend any such payment or, because of subsequently discovered evidence or the results of subsequent inspections or tests, nullify any such payment previously recommended, to such extent as may be necessary in DESIGN PROFESSIONAL's opinion to protect CITY from loss because:
  - a. the Work is defective, or completed Work has been damaged requiring correction or replacement;
    - b. the Contract Price has been reduced by Written Amendment or Change Orders;
  - c. CITY has been required to correct defective Work or complete Work in accordance with Paragraph 13.09; or
  - d. DESIGN PROFESSIONAL has actual knowledge of the occurrence of any of the events enumerated in Paragraph 15.02.

# C. Reduction in Payment

- 1. CITY may refuse to make payment of the full amount recommended by DESIGN PROFESSIONAL because:
  - a. Claims have been made by third parties against CITY on account of CONTRACTOR's performance or furnishing of the Work; or
  - b. Claims have been made by CITY against CONTRACTOR in connection with the Work, except where CONTRACTOR has delivered a specific Bond satisfactory to CITY to secure the satisfaction and discharge of such Claims;
  - c. there are other items entitling CITY to a set-off against the amount recommended; or
  - d. CITY has actual knowledge of the occurrence of any of the events enumerated in Paragraphs 14.02 B.4.a through c or 15.02 A.1 through 4; but CITY must give CONTRACTOR written notice (with a copy to DESIGN PROFESSIONAL) stating the reasons for such action and promptly pay CONTRACTOR the amount so withheld, or any adjustment thereto agreed to by CITY and CONTRACTOR, when CONTRACTOR corrects to CITY's satisfaction the reasons for such action; or
  - e. CITY has made a different determination of the actual quantities and classifications of Unit Price Work.

# 14.03 CONTRACTOR's Warranty of Title

**A**. CONTRACTOR warrants and guarantees that title to all Work, materials and equipment covered by any Application for Payment, whether incorporated into the Project or not, will pass to CITY no later than the time of payment, free and clear of all Liens.

# 14.04 Substantial Completion

- A. When CONTRACTOR considers the entire Work ready for its intended use CONTRACTOR shall notify CITY and DESIGN PROFESSIONAL in writing that the entire Work is substantially complete (except for items specifically listed by CONTRACTOR as incomplete) and request that CITY issue a certificate of Substantial Completion. Within a reasonable time thereafter, CITY, together with CONTRACTOR and DESIGN PROFESSIONAL, shall make an inspection of the Work to determine the status of completion. If DESIGN PROFESSIONAL does not consider the Work substantially complete, DESIGN PROFESSIONAL will notify CONTRACTOR and CITY in writing giving the reasons therefore. If DESIGN PROFESSIONAL considers the Work substantially complete. DESIGN PROFESSIONAL will prepare and deliver to CITY a recommended certificate of Substantial Completion that shall establish the date of Substantial Completion. There shall be attached to the certificate a tentative list of items to be completed or corrected before final payment. CITY shall have seven (7) days after receipt of the recommended certificate during which to make written objection to DESIGN PROFESSIONAL as to any provisions of the certificate or attached list. At the time of delivery of the recommended certificate of Substantial Completion, DESIGN PROFESSIONAL will deliver to CITY and CONTRACTOR a written recommendation as to division of responsibilities pending final payment between CITY and CONTRACTOR with respect to security, operation, safety, protection of the Work, maintenance, heat, utilities, insurance and warranties and guarantees.
- **B**. CITY shall have the right to exclude CONTRACTOR from the Site after the date of Substantial Completion, but CITY shall allow CONTRACTOR reasonable access to complete or correct items on the tentative list.

#### 14.05 Partial Utilization

**A**. Use by CITY at CITY's option of any substantially completed part of the Work which has specifically been identified in the Contract Documents, or which CITY, DESIGN PROFESSIONAL and CONTRACTOR agree constitutes a separately functioning and usable part of the Work that can be used by CITY for its intended purpose without significant interference with

CONTRACTOR's performance of the remainder of the Work, may be accomplished prior to Substantial Completion of all the Work subject to the following:

- 1. CITY at any time may request CONTRACTOR in writing to permit CITY to use any such part of the Work which CITY believes to be ready for its intended use and substantially complete. If CONTRACTOR agrees that such part of the Work is substantially complete, CONTRACTOR will certify to CITY and DESIGN PROFESSIONAL that such part of the Work is substantially complete and request CITY to issue a certificate of Substantial Completion for that part of the Work. CONTRACTOR at any time may notify CITY and DESIGN PROFESSIONAL in writing that CONTRACTOR considers any such part of the Work ready for its intended use and substantially complete and request CITY to issue a certificate of Substantial Completion for that part of the Work. Within a reasonable time after either such request, CITY, together with CONTRACTOR and DESIGN PROFESSIONAL, shall make an inspection of that part of the Work to determine its status of completion. If DESIGN PROFESSIONAL does not consider that part of the Work to be substantially complete, DESIGN PROFESSIONAL will notify CITY and CONTRACTOR in writing, giving the reasons therefore. If DESIGN PROFESSIONAL considers that part of the Work to be substantially complete, the provisions of Paragraph 14.04 will apply with respect to certification of Substantial Completion of that part of the Work and the division of responsibility in respect thereof and access thereto.
- 2. No occupancy or separate operation of part of the Work will be accomplished prior to compliance with the requirements of Paragraph 5.09 with respect to property insurance.

# 14.06 Final Inspection

**A**. Upon written notice from CONTRACTOR that the entire Work or an agreed portion thereof is complete, DESIGN PROFESSIONAL will make a final inspection with CITY and CONTRACTOR and will notify CONTRACTOR in writing of all particulars in which this inspection reveals that the Work is incomplete or defective. CONTRACTOR shall immediately take such measures as are necessary to complete such Work or remedy such deficiencies.

## 14.07 Final Payment

## A. Application for Payment

- 1. After CONTRACTOR has completed all corrections required by Paragraph 14.06 to the satisfaction of DESIGN PROFESSIONAL and CITY's Representative and delivered in accordance with the Contract Documents all maintenance and operating instructions, schedules, guarantees, Bonds, certificates or other evidence of insurance required by Paragraph 5.04, certificates of inspection, marked-up record documents (as provided in Paragraph 6.13) and other documents, CONTRACTOR may make application for final payment following the procedure for progress payments.
- 2. The final Application for Payment shall be accompanied (except as previously delivered) by:
  - a. all documentation required by the Contract Documents, including but not limited to the evidence of insurance required by Subparagraph 5.04 B.7; and
  - b. 01290.14 "Contractor Affidavit for Final Payment" from CONTRACTOR and 01290.15 "Subcontractor Affidavit for Final Payment" from all Subcontractors, regardless of tier.

## B. Review of Application and Acceptance

1. If, on the basis of DESIGN PROFESSIONAL's and CITY's Representative's observation of the Work during construction and final inspection, and DESIGN PROFESSIONAL's and CITY's Representative's review of the final Application for Payment and accompanying documentation as required by the Contract Documents, DESIGN PROFESSIONAL and CITY's Representative are satisfied that the Work has been completed and CONTRACTOR's other obligations under the Contract Documents have been fulfilled,

DESIGN PROFESSIONAL will, within ten (10) days after receipt of the final Application for Payment, indicate in writing DESIGN PROFESSIONAL's and CITY's Representative's recommendation of payment and present the Application to CITY for payment. At the same time DESIGN PROFESSIONAL will also give written notice to CITY and CONTRACTOR that the Work is acceptable subject to the provisions of Paragraph 14.09.

2. Otherwise, DESIGN PROFESSIONAL will return the Application to CONTRACTOR, indicating in writing the reasons for refusing to recommend final payment, in which case CONTRACTOR shall make the necessary corrections and resubmit the Application to DESIGN PROFESSIONAL. After the presentation to CITY of the Application and accompanying documentation, in appropriate form and substance, including applicable federal and state prevailing wage provisions, and with DESIGN PROFESSIONAL's recommendation and notice of acceptability, the amount recommended by DESIGN PROFESSIONAL will become due and will be paid by CITY to CONTRACTOR in accordance with Laws and Regulations.

# 14.08 Final Completion Delayed

**A**. If, through no fault of CONTRACTOR, final completion of the Work is significantly delayed and if DESIGN PROFESSIONAL so recommends and CITY concurs, CITY shall, upon receipt of CONTRACTOR's final Application for Payment and recommendation of DESIGN PROFESSIONAL, and without terminating the Contract, make payment of the balance due for that portion of the Work fully completed and accepted. If the remaining balance to be held by CITY for Work not fully completed or corrected is less than the retainage stipulated in the Supplementary Conditions, and if Bonds have been furnished as required in Paragraph 5.01, the written consent of the surety to the payment of the balance due for that portion of the Work fully completed and accepted shall be submitted by CONTRACTOR to DESIGN PROFESSIONAL with the Application for Payment. Payment shall be made under the terms and conditions governing final payment, except that it shall not constitute a waiver of Claims.

## 14.09 Waiver of Claims

- **A**. The making and acceptance of final payment will constitute:
- 1. a waiver of all claims by CITY against CONTRACTOR, except claims previously made in writing and still unsettled, or claims arising from defective Work appearing after final inspection pursuant to Paragraph 14.06, from failure to comply with the Contract Documents or the terms of any special guarantees specified therein, or from CONTRACTOR's continuing obligations under the Contract Documents; and
- 2. a waiver of all Claims by CONTRACTOR against CITY other than those previously made in writing pursuant to Paragraphs 16.02 and 16.03 and still unsettled.

# 14.10 Completion of Work by CITY

**A**. If CITY must complete the Work, all costs and charges incurred by CITY, together with the cost of completing the Work under the Contract, will be deducted from any monies due or which may become due CONTRACTOR. If such expense exceeds the sum which would have been payable under the Contract, then CONTRACTOR and the surety shall be liable and shall pay to CITY the amount of such excess.

## ARTICLE 15 SUSPENSION OF WORK AND TERMINATION

#### 15.01 CITY May Suspend Work

**A**. Notwithstanding any other provision of this Contract, at any time and without cause, and at is sole and absolute discretion, CITY, may suspend the Work or any portion of the Work by written notice to CONTRACTOR, which will initially fix the date on which Work will be resumed. CONTRACTOR shall resume the Work on the date so fixed in the notice unless the date is changed by a subsequent written notice from CITY. CONTRACTOR may be allowed an adjustment in the Contract Price or an extension of the Contract Times, or both, directly

attributable to any suspension if CONTRACTOR makes a Claim therefore in accordance with Article 16.

**B.** CONTRACTOR will not be allowed an adjustment in the Contract Price or an extension of the Contract Times if CITY suspends the Work because CONTRACTOR's acts or omissions create or cause an emergency that CITY believes affects the safety or protection of persons, the Work, or property at the Site or adjacent thereto. CITY may order CONTRACTOR to stop the Work, or any portion thereof, until the cause for such order has been adequately addressed by CONTRACTOR; however, this right of CITY to stop the Work shall not give rise to any duty on the part of CITY to exercise this right for the benefit of CONTRACTOR, any Subcontractor, Supplier, other individual or entity or any surety or employee or agent of any of them.

# 15.02 CITY May Terminate for Default

- **A**. CONTRACTOR may be deemed in default and CITY may terminate the services of CONTRACTOR upon the occurrence of any one or more of the following events:
  - 1. CONTRACTOR fails to perform the Work in accordance with the Contract Documents (including, but not limited to, failure to supply sufficient skilled workers or suitable materials or equipment or failure to adhere to the progress schedule established under Paragraph 2.06 and 2.07 as adjusted from time to time pursuant to Paragraphs 6.04, 6.05, 12.02 and 12.03);
    - 2. CONTRACTOR abandons the Work or declares its intention to abandon the Work;
  - 3. CONTRACTOR assigns or attempts to assign its rights or obligations under this Contract or any part thereof to any third party without the prior written consent of CITY;
  - 4. CONTRACTOR fails to make prompt payment duly owing to any subcontractor for Work completed in accordance to the Contract Documents or material supplier for materials delivered for incorporation into the Work within thirty (30) calendar days after payment was due;
    - 5. CONTRACTOR fails to achieve the required dates of substantial and final completion;
    - 6. CONTRACTOR disregards Laws or Regulations of any public body having jurisdiction;
    - 7. CONTRACTOR disregards the authority of DESIGN PROFESSIONAL or OWNER; or
  - 8. CONTRACTOR otherwise violates in any substantial way any provisions of the Contract Documents.
- B. CITY may, after giving CONTRACTOR (and the surety) seven (7) days written notice and to the extent permitted by Laws or Regulations, terminate the services of CONTRACTOR, exclude CONTRACTOR from the Site and take possession of the Work and of all CONTRACTOR's tools, appliances, construction equipment and machinery at the Site and use the same to the full extent they could be used by CONTRACTOR (without liability to CONTRACTOR for trespass or conversion), incorporate into the Work all materials and equipment stored at the Site or for which CITY has paid CONTRACTOR but which are stored elsewhere, and finish the Work as CITY may deem expedient. In such case, CONTRACTOR shall not be entitled to receive any further payment until the Work is finished. If the unpaid balance of the Contract Price exceeds all costs, losses and damages (including but not limited to all fees and charges of engineers, architects, attorneys, and other professionals and all court or arbitration or other dispute resolution costs) sustained by CITY arising out of or resulting from completing the Work, such excess may be paid to CONTRACTOR. If such costs, losses and damages exceed such unpaid balance, CONTRACTOR shall pay the difference to CITY within fourteen (14) calendar days of CITY'S demand for payment. When exercising any rights or remedies under this Paragraph CITY shall not be required to competitively bid this work unless required by law.
- **C**. Where CONTRACTOR's services have been so terminated by CITY, the termination will not affect any rights or remedies of CITY against CONTRACTOR then existing or which may thereafter accrue. Any retention or payment of moneys due CONTRACTOR by CITY will not release CONTRACTOR from liability.

**D.** If, after a default termination, it is determined that the CONTRACTOR was not in default, the rights and obligations of the parties shall be the same as if the termination had been issued for the convenience of the CITY. The CITY shall then be liable to CONTRACTOR for only those costs enumerated in paragraph 15.03.

# 15.03 CITY May Terminate for Convenience

- **A**. Notwithstanding any other provision of this Contract, upon seven (7) calendar days written notice to CONTRACTOR, CITY may, at its sole and absolute discretion, without cause and without prejudice to any other right or remedy of CITY, elect to terminate the Contract. In such case, CONTRACTOR shall, with thirty (30) calendar days of receiving notice of termination under this paragraph, submit to CITY its statement of costs and expenses and shall be paid:
  - 1. for completed and acceptable Work executed in accordance with the Contract Documents prior to the effective date of termination, including fair and reasonable sums for overhead and profit on such Work;
  - 2. for expenses sustained prior to the effective date of termination in performing services and furnishing labor, materials or equipment as required by the Contract Documents in connection with uncompleted Work, plus fair and reasonable sums for overhead and profit on such expenses;
  - 3. for all costs, losses and damages incurred in settlement of terminated contracts with Subcontractors, Suppliers and others; and
  - 4. for reasonable expenses directly attributable to termination if approved in advance by CITY.
- **B**. CONTRACTOR shall not be paid on account of loss of anticipated profits or revenue or other economic loss arising out of or resulting from such termination.
  - C. CONTRACTOR waives any costs not submitted to CITY pursuant to paragraph 15.03.A.
- **D.** CITY shall, within thirty (30) calendar days after receipt of CONTRACTOR's statement, pay CONTRACTOR all amounts it determines are properly determined.

#### **ARTICLE 16 CLAIMS AND DISPUTES**

## 16.01 Definition

A. A Claim is a demand or assertion by the CONTRACTOR seeking, as a matter of right, the adjustment of Contract price and/or times with respect to the terms of the Contract.

## 16.02 Written Notice and Burden of Proof

- **A**. Claims must be made by written notice pursuant to Paragraph 17.01. The written notice shall clearly indicate that the CONTRACTOR is making a claim. The responsibility to substantiate Claims shall rest with the CONTRACTOR. No Claim may be made under this Contract except as provided in this Article.
- B. Certification of Claim: The written notice of Claim shall include the following statement signed by the CONTRACTOR's representative: "The CONTRACTOR certifies that all statements made and the facts set out in this claim are true and correct and that no false records have been submitted in support of this claim." Strict compliance with this paragraph shall be a condition precedent to the creation, existence or validity of any Claim.

#### 16.03 Time Limits on Claims

- **A**. The CONTRACTOR must give notice to the CITY within fourteen (14) calendar days after the denial of a request for or failure to reach an agreement on a change in Contract Price and/or change in Contract Time pursuant to Article 11 and Article 12 respectively. After the fourteen (14) day period for making Claims has expired, the Claim shall be considered waived.
  - **B**. The CONTRACTOR shall submit the Claim to the CITY's Representative.

# **16.04 Continuing Contract Performance**

**A**. Pending final resolution of a Claim, unless otherwise agreed in writing, the CONTRACTOR shall proceed diligently with performance of the Work and the CITY shall continue to make payments in accordance with the Contract Documents. The CITY may, but is not obligated to, notify the Surety of the nature and amount of the Claim.

# 16.05 Injury or Damage to Person or Property

**A**. If either party to the Contract suffers injury or damage to person or property because of an act or omission of the other party, of any of the other party's employees or agents, or of others for whose acts that party is legally liable, written notice of the injury or damage, whether or not insured, shall be given to the other party within a reasonable time not exceeding thirty (30) days after first observance. The notice shall provide sufficient detail to enable the other party to investigate the matter.

# 16.06 Initial Resolution of Claims and Disputes

- **A**. After the CONTRACTOR has submitted the Claim to the CITY's Representative, the CITY'S Representative and CONTRACTOR'S Representative shall conduct a settlement conference within fourteen (14) calendar days from the date of receipt of the Claim. If the Claim is not settled within seven (7) calendar days following the date of the settlement conference, the CITY'S Representative and the CONTRACTOR's Representative shall state, in writing, following the conclusion of the seven (7) calendar day period, their respective position as to the matters in dispute.
- **B**. The CITY'S and CONTRACTOR'S statement of positions shall state all known factual grounds for each party's position. If the dispute remains unresolved at the end of the seven (7) calendar days from submission of the parties' written position statements, the CONTRACTOR shall have the right to proceed with the pursuit of Claims pursuant to paragraph 16.07.
- **C**. If a Claim has been resolved, the OWNER will prepare or obtain appropriate documentation.

# 16.07 Final Resolution of Claims and Disputes

- **A.** All administrative procedures set forth in this contract must first be exhausted before suit is filed.
- **B**. If the CITY'S Representative and the CONTRACTOR'S Representative are unable to resolve the dispute pursuant to 16.06, the parties must submit their statements of position to the Director, who shall review the Claim and make a decision within fourteen (14) calendar days.
- **C**. Absent fraud, gross mistake or bad faith, the Director's decision shall be final and binding on CITY and CONTRACTOR within fourteen (14) calendar days after issuance. The CONTRACTOR shall give written notice to the CITY stating its intent to submit its Claim to a court of law pursuant to paragraph 17.05.A. within thirty (30) calendar days after notice of Director's decision.
- **D**. The time frames for the Director's decision and for CONTRACTOR'S written notice of intent may be tolled by participation in voluntary mediation. Mediator selection and the procedures to be employed in voluntary mediation shall be mutually acceptable to the parties. Costs of the mediator shall be shared equally among the parties participating in the mediation. In no event shall any time frame be tolled more than 30 days for mediation. However, mediation may be employed at any time at the discretion and mutual agreement of the parties.
- **E.** If the dispute is not resolved during voluntary mediation, The CONTRACTOR agrees that it will file no suit based on facts or evidentiary materials that were not presented for consideration to the CITY during the mediation process or of which the CONTRACTOR had knowledge and failed to present during the administrative procedures.

#### **ARTICLE 17 MISCELLANEOUS**

## 17.01 Giving Notice

**A**. Whenever any provision of the Contract Documents requires the giving of written notice, it will be given by personal delivery, by registered or certified mail, postage prepaid, to the last business address known to the giver of the notice or by confirmed electronic facsimile transmission. Notice is effective on the date of personal delivery, deposit of registered or certified mail, postage prepaid, or confirmed electronic facsimile transmission.

# 17.02 Computation of Times

**A**. When any period of time is referred to in the Contract Documents by days, it will be computed to exclude the first and include the last calendar day of such period. If the last day of such period falls on a Saturday or Sunday or on a day made a legal holiday by the law of the applicable jurisdiction, such day will be omitted from the computation.

#### 17.03 Cumulative Remedies

**A**. The duties and obligations imposed by these General Conditions and the rights and remedies available hereunder to the parties hereto, and, in particular but without limitation, the warranties, guarantees and obligations imposed upon CONTRACTOR and all of the rights and remedies available to CITY and DESIGN PROFESSIONAL hereunder are in addition to, and are not to be construed in any way as a limitation of, any rights and remedies available to any or all of them which are otherwise imposed or available by Laws or Regulations, by special warranty or guarantee or by other provisions of the Contract Documents, and the provisions of this Paragraph will be as effective as if repeated specifically in the Contract Documents in connection with each particular duty, obligation, right and remedy to which they apply.

# 17.04 Survival of Obligations

**A**. All representations, indemnifications, warranties, and guarantees made in, required by, or given in accordance with the Contract Documents, as well as all continuing obligations indicated in the Contract Documents will survive final payment, completion, and acceptance of the Work or termination or completion of the Contract.

## 17.05 Controlling Law

**A**. This Contract shall be construed and governed in accordance with the laws of the State of Missouri without giving effect to Missouri's choice of law provisions. The CITY and CONTRACTOR: (1) shall submit exclusively to the jurisdiction of the state and federal courts located in Jackson County, Missouri and no other; (2) shall waive any and all objections to jurisdiction and venue; and (3) shall not raise forum non conveniens as an objection to the location of any litigation.



#### **SUPPLEMENTARY CONDITIONS**

Project Number: 81000978
Project Title: City Wide Sewer Main Rehabilitation - Fiscal Year 2022
·

These Supplementary Conditions amend or supplement the General Conditions of the Construction Contract and other provisions of the Contract Documents as indicated below. All provisions that are not so amended or supplemented remain in full force and effect.

**SC-2.03 A.** Article 2, Paragraph 2.03, Copies of Documents, is amended by deleting Paragraph 2.03 A and replacing it with the following:

A. CITY shall furnish to CONTRACTOR one executed copy of the Project Manual including all Addenda.

[Instruction for 4.02 A: List drawings and/or reports including date issued, preparer, title and access location. Identify technical data contained in the drawings and/or reports as stated in 4.02 B. If there are no drawings or reports, utilize the alternate language below. Delete unnecessary language included. Be certain to remove this note before your final Contract Document is printed.]

**SC-4.02** Article 4, Paragraph 4.02, Subsurface and Physical Conditions; Subparagraphs A and B are supplemented as follows:

In the preparation of the Contract Documents, the following reports of explorations and tests of subsurface conditions at or contiguous to the Site of the Work were utilized:

In the preparation of the Contract Documents, no reports of explorations and tests of subsurface conditions at or contiguous to the Site of the Work have been prepared.

In the preparation of the Contract Documents, no drawings of physical conditions in or relating to existing surface or subsurface structures which are at or contiguous to the Site of the Work are available.

[Instruction for 4.06A: List drawings and/or reports including date issued, preparer, title and access location. Identify technical data contained in the drawings and/or reports as stated in 4.06 B. If there are no reports or drawings, utilize the alternate language below. Delete unnecessary language included. Be certain to remove this note before your final Contract Document is printed.]

**SC-4.06** Article 4, Paragraph 4.06, Asbestos, Lead-Based Paint, PCBs, Petroleum Waste or Radioactive Material, Subparagraphs A and B are supplemented as follows:

In the preparation of the Contract Documents, no reports of explorations and tests of any Hazardous Environmental Condition(s) at the Site of the Work have been prepared.

**SC- 5.01 A.** Article 5, Paragraph 5.01, Performance, Payment and Other Bonds, Subparagraph A, second sentence, is revised as follows:

These Bonds shall remain in effect at least until <u>three (3) years</u> after the date when final payment becomes due, except as provided otherwise by Laws or Regulations or by the Contract Documents.

**SC-5.03 A.** Article 5, Paragraph 5.03 Certificates of Insurance, Subparagraph A is amended by adding the following Subparagraph 1:

1. CONTRACTOR shall obtain evidence that all Subcontractors have in force the required coverage in the amounts required by these Contract Documents, and evidence that each is current on its unemployment insurance payments before Subcontractors begin Work at the Site. CONTRACTOR shall retain such evidence in its files and make available to CITY within ten (10) days after written request.

**SC-5.06 A.** Article 5, Paragraph 5.06, Property Insurance, Paragraph A, is amended by adding the following after the first sentence:

Property Insurance on the Work at the Site shall be written with a deductible amount not to exceed \$10,000.00.

**SC-6.06 A.1** Article 6, Paragraph 6.06 Substitutes and "Or-Equal" Items, Paragraph A is amended by adding the following at the end of Paragraph A.1:

Proposed "or-equal" items must be submitted to CITY at least eleven (11) days prior to Bid date at the following address:

Water Services Department 4800 East 63<sup>rd</sup> Street Kansas City, Missouri 64130 Attn: Paul South, Project Manager

Only Bidders may submit proposed "or-equal" items and such items must require no change in related Work. Acceptance by CITY of any proposed "or-equal" items will be made by Addendum only.

**SC-6.06 A.2.** Article 6, Paragraph 6.06 Substitutes and "Or-Equal" Items, Paragraph A is amended by adding the following at the end of Paragraph A.2:

Proposed substitute items must be submitted to CITY's Representative not later than 10 days prior to the time the item is to be incorporated into the Work. Only CONTRACTOR may submit proposed substitute items, and such items must be submitted to CITY's Representative on the standard City form 01630 - Substitution Request. Acceptance by CITY of any proposed substitute item will be made by Change Order.

**SC-6.07 J** Article 6, Paragraph 6.07, concerning Subcontractors, Suppliers and Others, is supplemented by adding Subparagraph J as follows:

CONTRACTOR shall perform with its own organization Work amounting to not less than 51% of the total Contract Price. "Its own organization" shall be construed to include only workers employed and paid by the CONTRACTOR and equipment owned or rented by the CONTRACTOR, with or without operators. Such term does not include employees or equipment of a subcontractor, assignee, or agent of the CONTRACTOR.

**SC-6.10.** Article 6, Paragraph 6.10, Compliance with Laws and Regulations, is amended by adding the following new Subparagraphs immediately following Subparagraph 6.10 I 2:

a. CONTRACTOR will be required to comply with wage rates as follows:

County – Cass, Clay, Jackson, Platte

Work Type State – Heavy

- **SC-6.10.** Article 6, Paragraph 6.10, Compliance with Laws and Regulations, is amended by adding the following new Subparagraph 6.10 S:
  - 1. "Resident Laborers" means laborers who have been residents of the State of Missouri for at least thirty days and who intend to remain Missouri residents, and residents of Nonrestrictive States.
  - 2. "Nonrestrictive States" means states identified by the Missouri Department of Labor and Industrial Relations Division of Labor Standards that have not enacted state laws restricting Missouri laborers from working on public works projects. A list of Nonrestrictive States can be found on the Division web site at <a href="http://www.dolir.mo.gov/ls/index.htm">http://www.dolir.mo.gov/ls/index.htm</a>.
  - 3. A period of Excessive Unemployment is declared when the Missouri Department of Labor and Industrial Relations Division of Labor Standards provides notice of such declaration. When in effect, notice will be provided on the Division web site at <a href="http://www.dolir.mo.gov/ls/index.htm">http://www.dolir.mo.gov/ls/index.htm</a>. It is CONTRACTOR's obligation to determine whether a period of Excessive Unemployment is in effect when this Contract is let.
  - 4. CONTRACTOR agrees to follow the provisions of Section 290.560 290.575 RSMo and agrees that if a period of Excessive Unemployment has been declared at any point during the term of this Contract, it will employ and require all Subcontractors of whatever tier to employ only Resident Laborers for the Work to be performed under this CONTRACT. Provided, however, CONTRACTOR may use laborers who are not Resident Laborers when Resident Laborers are not available or are incapable of performing the particular type of work involved if CONTRACTOR so certifies in writing to CITY and CITY issues a written approval. This provision does not apply to regularly employed nonresident executive, supervisory or technical employees.

Article 6, Paragraph 6.10, Compliance with Laws and Regulations, is amended by adding the following new Subparagraph 6.10 T:

Contract Information Management System. CONTRACTOR shall comply with CITY's Contract Information Management System requirements. CONTRACTOR shall use CITY's Internet web based Contract Information Management System/Project Management Communications Tool provided by CITY and protocols included in that software during the term of this Contract. CONTRACTOR shall maintain user applications to CITY's provided system for all personnel, subcontractors or suppliers as applicable.

- **SC-6.11.** Article 6, Paragraph 6.11, Taxes, is amended by adding the following sentence to Subparagraph 6.11 B:
  - B. Tax Compliance. The following subparagraphs apply if the Contract is over \$150,000.00.

**SC-12.01** Article 12, Paragraph 12.01, Time of the Essence is amended by adding the following new Subparagraphs immediately following Subparagraph 12.01 A:

- B. Starting and Completion
  - The Work to be performed under this Contract shall begin on the date specified in the written Notice to Proceed issued by the Director of Water Services, and the Work shall be substantially complete, in accordance with Paragraph 14.04, within 400 Calendar Days thereafter. Once the Work starts, CONTRACTOR shall continuously pursue completion of the Work.

2. The Work shall be completed and ready for final payment in accordance with Paragraph 14.07 within 60 Calendar Days after the date of Substantial Completion of the Work.

[Instruction for 12.01 C: Do not include both types of damages clauses. Consult with the Law Department <u>before</u> choosing the type of damages provision that will be included in the Contract as well as the amount of liquidated damages to include in subsection C. Be certain to remove this note before your final Contract Document is printed.]

# C. Liquidated Damages

- If the Work is not substantially completed, in accordance with Paragraph 14.04, within
  the period stated in Paragraph 12.01 B.1, CONTRACTOR shall pay to CITY the
  amount of SIX HUNDRED DOLLARS (\$600) as liquidated damages and not as a
  penalty for each Calendar Day until the Work is substantially complete. The amount
  of liquidated damages shall be deducted from any payments due or to become due
  CONTRACTOR.
- 2. If the Work is not completed and ready for final payment in accordance with Paragraph 14.07, within the period stated in Paragraph 12.01 B.2, CONTRACTOR shall pay to CITY the amount of TWO HUNDRED DOLLARS (\$200) as liquidated damages and not as a penalty for each Calendar Day until the Work is completed and ready for final payment. The amount of liquidated damages shall be deducted from any payments due or to become due CONTRACTOR.

**SC-13.07** Article 13, Paragraph 13.07, Correction Period, Subparagraph A is amended as follows:

The correction period set forth in Paragraph 13.07 A shall be three (3) years instead of one (1) year, which longer period of time shall also be applicable to the correction period set forth in Paragraph 13.07 C. All other provisions of Paragraph 13.07 remain unchanged except as necessary to accommodate the revised length of the correction period.

**SC-14.02 A.** Article 14, Paragraph 14.02, Application for Progress Payments, Subparagraph A is amended by deleting Item 3 and adding the following:

3. CITY shall process payments to CONTRACTOR on a monthly basis. Payments to CONTRACTOR will be made on the basis of ninety-five percent (95%) of the value of the Work satisfactorily completed plus ninety-five percent (95%) of the value of properly stored and insured, unused materials on hand on the Site of the Work. CITY shall retain five percent (5%) of each partial payment until completion and acceptance of the Work covered by the Contract and final payment is due. All Work covered by a payment becomes CITY's property, provided that the Work paid for remains the sole responsibility of CONTRACTOR until all terms and conditions of the Contract have been met.

[Instruction for 14.04: For applicable projects it may help to avoid disputes between CITY and CONTRACTOR if it is stated that certain specific items of the Work either must be, or need not be, fully completed at the time of Substantial Completion. This may be accomplished in SC-14.04 by adding language to expand GC-14.04 A to list certain principal items that must be ready for continuous service by CITY, or to list such items as fencing, landscaping, or signing, the completion of which may not be a requirement for Substantial Completion. If not applicable, delete this SC. Be certain to remove this note before your final Contract Document is printed.]

**SC-14.04.** Article 14, Paragraph 14.04, Substantial Completion, Subparagraph A is supplemented as follows:

A. To be considered substantially complete, the following items of the Work must be operational and ready for CITY's continuous use as intended:

- 1. Water distribution mains installed and successfully tested, disinfected, and connected to existing water distribution system.
- 2. All service lines and appurtenances transferred.
- 3. Restoration of pavement surface construction completed.
- 4. All wastes and debris shall be removed from the site and properly disposed.
- 5. All grading and surface restoration, including seeding and sodding, riprap, and road replacement work.
- 6. All fencing, gates, and landscaping installed.
- 7. All cleanup and miscellaneous repair work.

**SC-14.05** Article 14, Paragraph 14.05, Partial Utilization is amended by adding the following new Subparagraph A.3. immediately following Subparagraph 14.05 A.2:

3. CITY at any time may make a written request to CONTRACTOR to permit CITY to take over operation of any part of the Work although it is not substantially complete. A copy of the request will be sent to DESIGN PROFESSIONAL, and within a reasonable time thereafter CITY, CONTRACTOR and DESIGN PROFESSIONAL shall make an inspection of that part of the Work to determine its status of completion and will prepare a list of the items remaining to be completed or corrected thereon before final payment. If CONTRACTOR does not make written objection to CITY and DESIGN PROFESSIONAL that such part of the Work is not ready for separate operation by CITY, DESIGN PROFESSIONAL will finalize the list of items to be completed or corrected and will deliver such lists to CITY and CONTRACTOR. DESIGN PROFESSIONAL will also make a written recommendation as to the division of responsibilities pending final payment between CITY and CONTRACTOR with respect to security, operation, safety, maintenance, utilities, insurance, warranties and quarantees for that part of the Work, which recommendation will become binding upon CITY and CONTRACTOR at the time when CITY takes over such operation (unless they shall have otherwise agreed in writing and so informed DESIGN PROFESSIONAL). During such operation and prior to Substantial Completion of such part of the Work, CITY shall allow CONTRACTOR reasonable access to complete or correct items on said list and to complete other related Work.

#### **SECTION 00830**

#### **PREVAILING WAGE**

- 1. Annual Wage Order No. 27
- 2. **0830.03 Division of Labor Standards Rules & Regulations** are incorporated into and made part of this Contract and are available at <a href="http://s1.sos.mo.gov/cmsimages/adrules/csr/current/8csr/8c30-3.pdf">http://s1.sos.mo.gov/cmsimages/adrules/csr/current/8csr/8c30-3.pdf</a>.

## Missouri Division of Labor Standards

WAGE AND HOUR SECTION



MICHAEL L. PARSON, Governor

## Annual Wage Order No. 27

Section 019
CASS COUNTY

In accordance with Section 290.262 RSMo 2000, within thirty (30) days after a certified copy of this Annual Wage Order has been filed with the Secretary of State as indicated below, any person who may be affected by this Annual Wage Order may object by filing an objection in triplicate with the Labor and Industrial Relations Commission, P.O. Box 599, Jefferson City, MO 65102-0599. Such objections must set forth in writing the specific grounds of objection. Each objection shall certify that a copy has been furnished to the Division of Labor Standards, P.O. Box 449, Jefferson City, MO 65102-0449 pursuant to 8 CSR 20-5.010(1). A certified copy of the Annual Wage Order has been filed with the Secretary of State of Missouri.

Original Signed by

Taylor Burks, Director Division of Labor Standards

Filed With Secretary of State:

March 10, 2020

Last Date Objections May Be Filed: April 9, 2020

Prepared by Missouri Department of Labor and Industrial Relations

	**Prevailing
OCCUPATIONAL TITLE	Hourly
OCCOPATIONAL TITLE	Rate
Asbestos Worker	\$62.83
Boilermaker	*\$21.50
Bricklayer	\$56.60
Carpenter	
	\$56.54
Lather	
Linoleum Layer	
Millwright	
Pile Driver	
Cement Mason	*\$21.50
Plasterer	
Communications Technician	\$58.75
Electrician (Inside Wireman)	\$62.79
Electrician Outside Lineman	*\$21.50
Lineman Operator	
Lineman - Tree Trimmer	
Groundman	
Groundman - Tree Trimmer	
Elevator Constructor	*\$21.50
Glazier	. *\$21.50
Ironworker	\$64.05
Laborer	\$46.57
General Laborer	
First Semi-Skilled	
Second Semi-Skilled	
Mason	*\$21.50
Marble Mason	
Marble Finisher	
Terrazzo Worker	
Terrazzo Finisher	
Tile Setter	
Tile Finisher	
Operating Engineer	*\$21.50
Group I	
Group II	
Group III	
Group III-A	
Group IV	
Group V	
Painter	\$48.30
Plumber	\$69.01
Pipe Fitter	171.00
Roofer	\$54.22
Sheet Metal Worker	\$66.52
Sprinkler Fitter	*\$21.50
Truck Driver	*\$21.50
Truck Control Service Driver	
Group I	
Group II	
Group III	
Group IV	

<sup>\*</sup>The Division of Labor Standards received less than 1,000 reportable hours for this occupational title.

Public works contracting minimum wage is established for this occupational title using data provided by Missouri Economic Research and Information Center.

<sup>\*\*</sup>The Prevailing Hourly Rate includes any applicable fringe benefit amounts for each occupational title.

CASS County	
OCCUPATIONAL TITLE	**Prevailing Hourly Rate
Corportor	
Carpenter	*\$21.50
Millwright	
Pile Driver	
Electrician (Outside Lineman)	*\$21.50
Lineman Operator	
Lineman - Tree Trimmer	
Groundman	
Groundman - Tree Trimmer	
Laborer	\$50.84
General Laborer	
Skilled Laborer	
Operating Engineer	\$59.85
Group I	
Group II	
Group III	
Group IV	
Truck Driver	\$44.77
Truck Control Service Driver	
Group I	
Group II	
Group III	
Group IV	

Use Heavy Construction Rates on Highway and Heavy construction in accordance with the classifications of construction work established in 8 CSR 30-3.040(3).

Use Building Construction Rates on Building construction in accordance with the classifications of construction work established in 8 CSR 30-3.040(2).

If a worker is performing work on a heavy construction project within an occupational title that is not listed on the Heavy Construction Rate Sheet, use the rate for that occupational title as shown on the Building Construction Rate Sheet.

\*The Division of Labor Standards received less than 1,000 reportable hours for this occupational title. Public works contracting minimum wage is established for this occupational title using data provided by Missouri Economic Research and Information Center.

<sup>\*\*</sup>The Prevailing Hourly Rate includes any applicable fringe benefit amounts for each occupational title.

## OVERTIME and HOLIDAYS

#### **OVERTIME**

For all work performed on a Sunday or a holiday, not less than twice (2x) the prevailing hourly rate of wages for work of a similar character in the locality in which the work is performed or the public works contracting minimum wage, whichever is applicable, shall be paid to all workers employed by or on behalf of any public body engaged in the construction of public works, exclusive of maintenance work.

For all overtime work performed, not less than one and one-half (1½) the prevailing hourly rate of wages for work of a similar character in the locality in which the work is performed or the public works contracting minimum wage, whichever is applicable, shall be paid to all workers employed by or on behalf of any public body engaged in the construction of public works, exclusive of maintenance work or contractual obligation. For purposes of this subdivision, "overtime work" shall include work that exceeds ten hours in one day and work in excess of forty hours in one calendar week; and

A thirty-minute lunch period on each calendar day shall be allowed for each worker on a public works project, provided that such time shall not be considered as time worked.

#### **HOLIDAYS**

January First;
The last Monday in May;
July Fourth;
The first Monday in September;
November Eleventh;
The fourth Thursday in November; and December Twenty-Fifth;

If any holiday falls on a Sunday, the following Monday shall be considered a holiday.

# Missouri Division of Labor Standards

WAGE AND HOUR SECTION



MICHAEL L. PARSON, Governor

## Annual Wage Order No. 27

Section 024

CLAY COUNTY

In accordance with Section 290.262 RSMo 2000, within thirty (30) days after a certified copy of this Annual Wage Order has been filed with the Secretary of State as indicated below, any person who may be affected by this Annual Wage Order may object by filing an objection in triplicate with the Labor and Industrial Relations Commission, P.O. Box 599, Jefferson City, MO 65102-0599. Such objections must set forth in writing the specific grounds of objection. Each objection shall certify that a copy has been furnished to the Division of Labor Standards, P.O. Box 449, Jefferson City, MO 65102-0449 pursuant to 8 CSR 20-5.010(1). A certified copy of the Annual Wage Order has been filed with the Secretary of State of Missouri.

Original Signed by

Taylor Burks, Director Division of Labor Standards

Filed With Secretary of State: \_\_\_\_\_

March 10, 2020

Last Date Objections May Be Filed: April 9, 2020

Prepared by Missouri Department of Labor and Industrial Relations

	**Prevailing
OCCUPATIONAL TITLE	Hourly
	Rate
Asbestos Worker	\$64.54
Boilermaker	*\$28.97
Bricklayer	\$57.05
Carpenter	\$57.21
Lather	
Linoleum Layer	
Millwright	
Pile Driver	
Cement Mason	\$52.12
Plasterer	402.12
Communications Technician	\$50.80
Electrician (Inside Wireman)	\$63.42
Electrician Outside Lineman	*\$28.97
	\$28.97
Lineman Operator	
Lineman - Tree Trimmer	
Groundman	
Groundman - Tree Trimmer	
Elevator Constructor	*\$28.97
Glazier	*\$28.97
Ironworker	\$63.92
Laborer	\$45.88
General Laborer	
First Semi-Skilled	
Second Semi-Skilled	
Mason	\$51.51
Marble Mason	
Marble Finisher	
Terrazzo Worker	
Terrazzo Finisher	
Tile Setter	
Tile Finisher	
Operating Engineer	\$57.47
Group I	
Group II	
Group III	
Group III-A	
Group IV	
Group V	
Painter	\$49.45
Plumber	\$69.36
Pipe Fitter	ψυσ.50
Roofer	\$53.77
Sheet Metal Worker	\$67.37
Sprinkler Fitter	*\$28.97
Truck Driver	*\$28.97
Truck Control Service Driver	Φ20.97
	+
Group II	
Group III	
Group III	+
Group IV	

<sup>\*</sup>The Division of Labor Standards received less than 1,000 reportable hours for this occupational title.

Public works contracting minimum wage is established for this occupational title using data provided by Missouri Economic Research and Information Center.

<sup>\*\*</sup>The Prevailing Hourly Rate includes any applicable fringe benefit amounts for each occupational title.

OLAT Obunty	
	**Prevailing
OCCUPATIONAL TITLE	Hourly
	Rate
Carpenter	\$58.30
Millwright	
Pile Driver	
Electrician (Outside Lineman)	*\$28.97
Lineman Operator	
Lineman - Tree Trimmer	
Groundman	
Groundman - Tree Trimmer	
Laborer	\$47.62
General Laborer	
Skilled Laborer	
Operating Engineer	\$55.35
Group I	
Group II	
Group III	
Group IV	
Truck Driver	\$46.51
Truck Control Service Driver	
Group I	
Group II	
Group III	
Group IV	

Use Heavy Construction Rates on Highway and Heavy construction in accordance with the classifications of construction work established in 8 CSR 30-3.040(3).

Use Building Construction Rates on Building construction in accordance with the classifications of construction work established in 8 CSR 30-3.040(2).

If a worker is performing work on a heavy construction project within an occupational title that is not listed on the Heavy Construction Rate Sheet, use the rate for that occupational title as shown on the Building Construction Rate Sheet.

\*The Division of Labor Standards received less than 1,000 reportable hours for this occupational title. Public works contracting minimum wage is established for this occupational title using data provided by Missouri Economic Research and Information Center.

<sup>\*\*</sup>The Prevailing Hourly Rate includes any applicable fringe benefit amounts for each occupational title.

## OVERTIME and HOLIDAYS

#### **OVERTIME**

For all work performed on a Sunday or a holiday, not less than twice (2x) the prevailing hourly rate of wages for work of a similar character in the locality in which the work is performed or the public works contracting minimum wage, whichever is applicable, shall be paid to all workers employed by or on behalf of any public body engaged in the construction of public works, exclusive of maintenance work.

For all overtime work performed, not less than one and one-half (1½) the prevailing hourly rate of wages for work of a similar character in the locality in which the work is performed or the public works contracting minimum wage, whichever is applicable, shall be paid to all workers employed by or on behalf of any public body engaged in the construction of public works, exclusive of maintenance work or contractual obligation. For purposes of this subdivision, "overtime work" shall include work that exceeds ten hours in one day and work in excess of forty hours in one calendar week; and

A thirty-minute lunch period on each calendar day shall be allowed for each worker on a public works project, provided that such time shall not be considered as time worked.

#### **HOLIDAYS**

January First;
The last Monday in May;
July Fourth;
The first Monday in September;
November Eleventh;
The fourth Thursday in November; and December Twenty-Fifth;

If any holiday falls on a Sunday, the following Monday shall be considered a holiday.

# Missouri Division of Labor Standards

WAGE AND HOUR SECTION



MICHAEL L. PARSON, Governor

## Annual Wage Order No. 27

Section 048

JACKSON COUNTY

In accordance with Section 290.262 RSMo 2000, within thirty (30) days after a certified copy of this Annual Wage Order has been filed with the Secretary of State as indicated below, any person who may be affected by this Annual Wage Order may object by filing an objection in triplicate with the Labor and Industrial Relations Commission, P.O. Box 599, Jefferson City, MO 65102-0599. Such objections must set forth in writing the specific grounds of objection. Each objection shall certify that a copy has been furnished to the Division of Labor Standards, P.O. Box 449, Jefferson City, MO 65102-0449 pursuant to 8 CSR 20-5.010(1). A certified copy of the Annual Wage Order has been filed with the Secretary of State of Missouri.

Original Signed by

Taylor Burks, Director Division of Labor Standards

Filed With Secretary of State: \_\_\_\_\_

March 10, 2020

Last Date Objections May Be Filed: April 9, 2020

**Prepared by Missouri Department of Labor and Industrial Relations** 

	**Decreeiling
OCCUPATIONAL TITLE	**Prevailing
OCCUPATIONAL TITLE	Hourly
Asbestos Worker	Rate
Boilermaker	\$63.92 *\$33.53
Bricklayer	*\$33.53
Carpenter	\$56.71
	\$57.23
Lather	
Linoleum Layer	
Millwright	
Pile Driver	
Cement Mason	\$51.50
Plasterer	
Communications Technician	\$57.83
Electrician (Inside Wireman)	\$63.56
Electrician Outside Lineman	\$65.49
Lineman Operator	
Lineman - Tree Trimmer	
Groundman	
Groundman - Tree Trimmer	
Elevator Constructor	*\$33.53
Glazier	\$54.70
Ironworker	\$63.98
Laborer	\$45.82
General Laborer	Ψ43.02
First Semi-Skilled	
Second Semi-Skilled	
Mason	\$51.48
Marble Mason	<b>\$31.40</b>
Marble Finisher	
Terrazzo Worker	
Terrazzo Finisher	
Tile Setter	
Tile Finisher	
Operating Engineer	\$57.14
Group I	\$37.14
Group II	
Group III	
Group III-A	
Group IV Group V	
Painter	¢40.70
Plumber	\$49.72
Pipe Fitter	\$69.71
Roofer	A50.07
Sheet Metal Worker	\$53.67
	\$67.20
Sprinkler Fitter Truck Driver	\$59.86
	\$49.82
Truck Control Service Driver	
Group I	
Group II	
Group III	
Group IV	

<sup>\*</sup>The Division of Labor Standards received less than 1,000 reportable hours for this occupational title. Public works contracting minimum wage is established for this occupational title using data provided by Missouri Economic Research and Information Center.

<sup>\*\*</sup>The Prevailing Hourly Rate includes any applicable fringe benefit amounts for each occupational title.

JACKSON County	
OCCUPATIONAL TITLE	**Prevailing Hourly Rate
Carpenter	\$65.11
Millwright	
Pile Driver	
Electrician (Outside Lineman)	\$65.49
Lineman Operator	
Lineman - Tree Trimmer	
Groundman	
Groundman - Tree Trimmer	
Laborer	\$48.45
General Laborer	
Skilled Laborer	
Operating Engineer	\$63.12
Group I	
Group II	
Group III	
Group IV	
Truck Driver	\$46.50
Truck Control Service Driver	
Group I	
Group II	
Group III	
Group IV	

Use Heavy Construction Rates on Highway and Heavy construction in accordance with the classifications of construction work established in 8 CSR 30-3.040(3).

Use Building Construction Rates on Building construction in accordance with the classifications of construction work established in 8 CSR 30-3.040(2).

If a worker is performing work on a heavy construction project within an occupational title that is not listed on the Heavy Construction Rate Sheet, use the rate for that occupational title as shown on the Building Construction Rate Sheet.

\*The Division of Labor Standards received less than 1,000 reportable hours for this occupational title. Public works contracting minimum wage is established for this occupational title using data provided by Missouri Economic Research and Information Center.

<sup>\*\*</sup>The Prevailing Hourly Rate includes any applicable fringe benefit amounts for each occupational title.

## OVERTIME and HOLIDAYS

#### **OVERTIME**

For all work performed on a Sunday or a holiday, not less than twice (2x) the prevailing hourly rate of wages for work of a similar character in the locality in which the work is performed or the public works contracting minimum wage, whichever is applicable, shall be paid to all workers employed by or on behalf of any public body engaged in the construction of public works, exclusive of maintenance work.

For all overtime work performed, not less than one and one-half (1½) the prevailing hourly rate of wages for work of a similar character in the locality in which the work is performed or the public works contracting minimum wage, whichever is applicable, shall be paid to all workers employed by or on behalf of any public body engaged in the construction of public works, exclusive of maintenance work or contractual obligation. For purposes of this subdivision, "overtime work" shall include work that exceeds ten hours in one day and work in excess of forty hours in one calendar week; and

A thirty-minute lunch period on each calendar day shall be allowed for each worker on a public works project, provided that such time shall not be considered as time worked.

#### **HOLIDAYS**

January First;
The last Monday in May;
July Fourth;
The first Monday in September;
November Eleventh;
The fourth Thursday in November; and December Twenty-Fifth;

If any holiday falls on a Sunday, the following Monday shall be considered a holiday.

# Missouri Division of Labor Standards

WAGE AND HOUR SECTION



MICHAEL L. PARSON, Governor

## Annual Wage Order No. 27

Section 083
PLATTE COUNTY

In accordance with Section 290.262 RSMo 2000, within thirty (30) days after a certified copy of this Annual Wage Order has been filed with the Secretary of State as indicated below, any person who may be affected by this Annual Wage Order may object by filing an objection in triplicate with the Labor and Industrial Relations Commission, P.O. Box 599, Jefferson City, MO 65102-0599. Such objections must set forth in writing the specific grounds of objection. Each objection shall certify that a copy has been furnished to the Division of Labor Standards, P.O. Box 449, Jefferson City, MO 65102-0449 pursuant to 8 CSR 20-5.010(1). A certified copy of the Annual Wage Order has been filed with the Secretary of State of Missouri.

Original Signed by

Taylor Burks, Director Division of Labor Standards

Filed With Secretary of State: March 10, 2020

Last Date Objections May Be Filed: April 9, 2020

Prepared by Missouri Department of Labor and Industrial Relations

	**Prevailing
OCCUPATIONAL TITLE	Hourly
OGGGI ATIONAL TITLE	Rate
Asbestos Worker	\$66.04
Boilermaker	*\$28.32
Bricklayer	\$57.42
Carpenter	\$57.36
Lather	\$57.36
Linoleum Layer	
Millwright	
Pile Driver	
Cement Mason	*\$28.32
Plasterer	
Communications Technician	\$58.21
Electrician (Inside Wireman)	\$65.07
Electrician Outside Lineman	*\$28.32
Lineman Operator	
Lineman - Tree Trimmer	
Groundman	
Groundman - Tree Trimmer	
Elevator Constructor	*\$28.32
Glazier	\$55.03
Ironworker	\$64.15
Laborer	\$45.80
General Laborer	7.0.00
First Semi-Skilled	
Second Semi-Skilled	
Mason	*\$28.32
Marble Mason	\$20.0Z
Marble Finisher	
Terrazzo Worker	
Terrazzo Finisher	
Tile Setter	
Tile Finisher	
Operating Engineer	\$56.63
Group I	<b>+00.00</b>
Group II	
Group III	
Group III-A	
Group IV	
Group V	-
Painter	\$47.99
Plumber	\$69.83
Pipe Fitter	φ09.63
Roofer	¢52.40
Sheet Metal Worker	\$53.40 <b>\$67.16</b>
Sprinkler Fitter	*\$28.32
Truck Driver	*\$28.32
Truck Control Service Driver	Φ20.32
Group I	
Group II	
Group III	
Group IV	
Oroup IV	

<sup>\*</sup>The Division of Labor Standards received less than 1,000 reportable hours for this occupational title. Public works contracting minimum wage is established for this occupational title using data provided by Missouri Economic Research and Information Center.

<sup>\*\*</sup>The Prevailing Hourly Rate includes any applicable fringe benefit amounts for each occupational title.

- TEATTE County	
OCCUPATIONAL TITLE	**Prevailing Hourly
	Rate
Carpenter	\$59.23
Millwright	
Pile Driver	
Electrician (Outside Lineman)	*\$28.32
Lineman Operator	
Lineman - Tree Trimmer	
Groundman	
Groundman - Tree Trimmer	
Laborer	\$48.37
General Laborer	
Skilled Laborer	
Operating Engineer	\$55.71
Group I	
Group II	
Group III	
Group IV	
Truck Driver	\$47.34
Truck Control Service Driver	
Group I	
Group II	
Group III	
Group IV	

Use Heavy Construction Rates on Highway and Heavy construction in accordance with the classifications of construction work established in 8 CSR 30-3.040(3).

Use Building Construction Rates on Building construction in accordance with the classifications of construction work established in 8 CSR 30-3.040(2).

If a worker is performing work on a heavy construction project within an occupational title that is not listed on the Heavy Construction Rate Sheet, use the rate for that occupational title as shown on the Building Construction Rate Sheet.

\*The Division of Labor Standards received less than 1,000 reportable hours for this occupational title. Public works contracting minimum wage is established for this occupational title using data provided by Missouri Economic Research and Information Center.

<sup>\*\*</sup>The Prevailing Hourly Rate includes any applicable fringe benefit amounts for each occupational title.

## OVERTIME and HOLIDAYS

#### **OVERTIME**

For all work performed on a Sunday or a holiday, not less than twice (2x) the prevailing hourly rate of wages for work of a similar character in the locality in which the work is performed or the public works contracting minimum wage, whichever is applicable, shall be paid to all workers employed by or on behalf of any public body engaged in the construction of public works, exclusive of maintenance work.

For all overtime work performed, not less than one and one-half (1½) the prevailing hourly rate of wages for work of a similar character in the locality in which the work is performed or the public works contracting minimum wage, whichever is applicable, shall be paid to all workers employed by or on behalf of any public body engaged in the construction of public works, exclusive of maintenance work or contractual obligation. For purposes of this subdivision, "overtime work" shall include work that exceeds ten hours in one day and work in excess of forty hours in one calendar week; and

A thirty-minute lunch period on each calendar day shall be allowed for each worker on a public works project, provided that such time shall not be considered as time worked.

#### **HOLIDAYS**

January First;
The last Monday in May;
July Fourth;
The first Monday in September;
November Eleventh;
The fourth Thursday in November; and December Twenty-Fifth;

If any holiday falls on a Sunday, the following Monday shall be considered a holiday.



# Rules of **Department of Labor and Industrial Relations**

### Division 30—Division of Labor Standards Chapter 3—Prevailing Wage Law Rules

Title		Page
8 CSR 30-3.010	Applicable Wage Rates for Public Works Projects	3
8 CSR 30-3.020	Definitions	4
8 CSR 30-3.030	Apprentices and Entry-Level Workers	4
8 CSR 30-3.040	Classifications of Construction Work	5
8 CSR 30-3.050	Posting of Prevailing Wage Rates	5
8 CSR 30-3.060	Occupational Titles of Work Descriptions	5



#### Title 8—DEPARTMENT OF LABOR AND INDUSTRIAL RELATIONS

Division 30—Division of **Labor Standards** Chapter 3—Prevailing Wage Law Rules

8 CSR 30-3.010 Applicable Wage Rates for

**Public Works Projects** 

PURPOSE: This rule sets forth applicable wage requirements relative to work performed by workers on public funded projects.

- (1) All public bodies of Missouri, before advertising for bids or undertaking construction work, must obtain from the department an annual wage order which sets forth the applicable hourly rate of wages (the prevailing wage or the public works contracting minimum wage as provided in section 290.257) in the locality. The rates so determined shall be incorporated in the contract specifications and made a part of those specifications, except that construction contracts of the State Highway and Transportation Commission need not list specific wage rates to apply, but may refer to the wage rates contained in the appropriate General Wage Orders issued by the department, as applicable.
- (2) Request for annual wage orders shall be initiated at least ten (10) calendar days before advertisement of the specifications for the contract for which the determination is sought. An exception from this provision will be made by the department only upon a proper showing of extenuating circumstances. The department has prepared and printed Form No. PW-3 for use in making a request. The form may be secured by writing Division of Labor Standards, PO Box 449, Jefferson City, MO 65102 or by visiting the following website: https://labor.mo.gov/sites/labor/files/pubs for ms/PW-3-AI.pdf.
- (3) A project notification form PW-2 must be filed for each separate project by the public body, except the State Highways and Transportation Commission, which will be furnished prevailing wage determinations under General Wage Orders.
- (4) The annual wage order issued by the department contains the current applicable wage rates in the locality at the time the annual wage order is issued. Hours worked during the calendar year are used to set the prevailing wage rates in the annual wage order issued in March of the following year. The department will consider hours submitted for use in its initial determination of the prevailing wage rates to be included in a particular year's wage order only if those hours are

received from a contractor, by either paper submission on a form provided by the department or in electronic format, no later than January 31 of that year. Handwritten submissions will not be accepted. For purposes of submitting reportable hours, the term "contractor" shall include a "subcontractor." The department will not include the following hours in the calculation of the annual wage order:

- (A) Hours not readily identifiable as being submitted by a contractor:
- (B) Hours worked by federally-registered apprentices or entry-level workers;
- (C) Hours worked on residential construction projects.
- (5) Section 290.262.8, RSMo, provides that the annual wage order for a particular occupational title may be altered once each year with an incremental increase. A public body shall specify in the call for bids for each contract the applicable hourly rate of wages in the locality for each type of worker as set forth in the annual wage order or any replacement page(s) identifying the annual incremental increase issued by the department for the prevailing hourly rate of wages. The wage rates attached to, and made a part of, the call for bids for a contract shall remain in effect for the duration of that particular contract.
- (6) It should be understood by all interested parties that the certified applicable wage rates determined by the department are minimum wage rates. The contractor may not pay less than the applicable wage rates determined by the department for the project or contract awarded to him/her as set forth in the proposal on which s/he submitted his/her bid. Employees are free to bargain for a higher rate of pay and employers are free to pay a higher rate of pay.
- (7) Each month the successful bid contractors shall submit certified copies of their current payrolls to the contracting public body. The public body, upon receipt of the payrolls on a project, shall keep the payrolls on file for a period of one (1) year from the date of submission of the final payrolls by the contractor. Payroll records shall set out accurately and completely, for each individual, the following information which shall be specifically recorded by occupational title classification and type of worker (journeyman, entry-level worker, or federally-registered apprentice): name and address of each worker, rate of pay, daily and weekly number of hours worked, deduction made, and actual wages paid. The payroll records shall be available at all times for inspection by authorized representatives of the Department of Labor and Industrial Relations.

(8) The public body shall make examinations of the payrolls and other records of each contractor or subcontractor as may be necessary to assure compliance with the provisions of the law. In connection with those examinations, particular attention should be given to the correctness of classifications and any disproportionate employment of any workers. The examinations shall be of a frequency that may be necessary to assure conformity with the provisions of the law. An examination shall be made after the project has been substantially completed but prior to the acceptance of the affidavit as required by section 290.290, RSMo. If any violation of sections 290.210-290.580, RSMo, is discovered by the inspecting public body, it is their duty under section 290.250, RSMo, to withhold and retain from payments to the contractor all sums and amounts due and owing as a result of any violation. Any violation shall be immediately reported to the Division of Labor Standards at PO Box 449, Jefferson City, MO 65102 or by telephone or electronically.

AUTHORITY: section 290.240.2, RSMo Supp. 2018.\* Original rule filed Dec. 18, 1975, effective Dec. 28, 1975. Amended: Filed July 24, 1984, effective Nov. 11, 1984. Amended: Filed Aug. 24, 1990, effective April 29, 1991. Emergency amendment filed Sept. 15, 1994, effective Sept. 25, 1994, expired Jan. 13, 1995. Emergency amendment filed Dec. 9, 1994, effective Jan. 14, 1995, expired May 13, 1995. Emergency amendment filed May 1, 1995, effective May 14, 1995, expired Sept. 10, 1995. Amended: Filed May 1, 1995, effective Aug. 30, 1995. Amended: Filed July 17, 1995, effective Jan. 30, 1996. Amended: Filed March 27, 2000, effective Oct. 30, 2000. Amended: Filed Nov. 9, 2000, effective May 30, 2001. Emergency amendment filed Nov. 10, 2015, effective Nov. 20, 2015, expired May 17, 2016. Amended: Filed Nov. 10, 2015, effective April 30, 2016. Emergency amendment filed Nov. 21, 2018, effective Dec. 1, 2018, expired May 29, 2019. Amended: Filed Nov. 21, 2018, effective July 30, 2019.

\*Original authority: 290.240, RSMo 1957, amended 1969. 2018.

Woodman Engineering Company v. Butler, 442 SW2d 83 (Mo. App. 1969). The function of reviewing court in prevailing wage cases is to decide if the determination of the commission was authorized by law and was supported by competent and substantial evidence upon the whole record. A decision clearly contrary to the evidence should be set aside. However, all pertinent evidence and factors must be considered in determining the applicable prevailing wage.



City of Joplin v. Industrial Commission of Missouri, 329 SW2d 687 (Mo. En Banc 1959). Administrative agencies do not have authority to determine constitutionality of legislation. Determination of prevailing wage earnings by commission must be based upon all current relevant factors.

#### 8 CSR 30-3.020 Definitions

PURPOSE: This rule sets forth the definition of certain terms for purposes of issuance and use of annual and general wage orders under the Prevailing Wage Law, sections 290.210–290.580, RSMo and the rules in this chapter.

(1) The term construction of public works generally includes construction activity as distinguished from manufacturing, furnishing of materials or servicing and maintenance work. The term includes, without limitation, the construction of buildings, structures and improvements of all types, such as bridges, dams, plants, highways, parkways, streets, subways, tunnels, sewers, mains, power lines, pumping stations, heavy generators, railways, airports, terminals, docks, piers, wharves, ways, lighthouses, buoys, jetties, breakwaters, levees, canals, dredging, shoring, rehabilitation and reactivation of plants, scaffolding, drilling, blasting, excavating, clearing and landscaping. The manufacture or furnishing of materials, articles, supplies or equipment is not construction of public works within the meaning of the Prevailing Wage Law unless conducted in connection with and at the site of construction. The term construction of public works also means all work done in the construction or development of a public works project, including without limitation, altering, remodeling, demolishing existing structures, installation on the site of the construction of items fabricated off-site, painting and decorating, the transporting of materials and supplies to or from the site of the construction by the employees of the construction contractor or construction subcontractor, and the manufacturing or furnishing of materials, articles, supplies or equipment on the site of the construction by persons employed by the contractor or subcontractor.

(2) The term site of the building or construction job means the physical place(s) where the public works are to be constructed, and also means other adjacent or nearby property used by the contractor or subcontractor in that construction which can reasonably be said to be included in the site. Except as otherwise provided in this section, fabrication plants, mobile factories, batch plants, borrow pits, job headquarters, tool yards and the like, are part of the site of the building or con-

struction job provided they are dedicated in a substantial degree to the performance of the public works project, and are so located in proximity to the actual construction location that it would be reasonable to include them. The dedication of seventy-five percent (75%) or more of the output of a fabrication plant, batch plant and the like, to the public works project raises a rebuttable presumption that the facility is part of the site of the building or construction job. The presumption may be rebutted by evidence showing that the facility was established for other legitimate commercial purposes that make the facility useful well after the public works project has been completed. Not included in the site of the building or construction job are permanent home offices, branch plant establishments. fabrication plants and tool yards of a contractor or subcontractor whose location and continuance in operation are determined wholly without regard to a particular public works project. In addition, fabrication plants, batch plants, borrow pits, job headquarters, tool yards and the like, of a commercial supplier or materialman which are established by a supplier of materials for the project before opening of bids and not on the project site are not included in the site of the building or construction job. The permanent, previously established facilities are not a part of the site of the building or construction job, even where the operations for a period of time may be dedicated exclusively, or nearly so, to the performance of a public works project.

AUTHORITY: section 290.240, RSMo 1994.\* Original rule filed Aug. 24, 1990, effective April 29, 1991. Amended: Filed July 17, 1995, effective Jan. 30, 1996.

\*Original authority: 290.240, RSMo 1957, amended

#### 8 CSR 30-3.030 Apprentices and Entry-Level Workers

PURPOSE: This rule sets forth the requirements for the payment of wages to apprentices and entry-level workers employed on public works subject to the Prevailing Wage Law.

PUBLISHER'S NOTE: The secretary of state has determined that the publication of the entire text of the material which is incorporated by reference as a portion of this rule would be unduly cumbersome or expensive. This material as incorporated by reference in this rule shall be maintained by the agency at its headquarters and shall be made available to the public for inspection and copying at no more than the actual cost of reproduction. This note applies only to the reference mate-

rial. The entire text of the rule is printed here.

(1) Journeymen's rate of pay shall be paid to all workers employed on public works construction except entry-level workers or apprentices registered and participating in apprentice programs registered with the United States Department of Labor, Employment and Training Administration; and apprentices registered and participating in programs certified by the Secretary of the United States Department of Transportation as promoting equal opportunity in connection with federal-aid highway construction programs. Such workers shall be paid not less than fifty percent (50%) of the applicable wage rate for a journeyman worker under the appropriate occupational title for a specific locality. In calculating the applicable wage rate for a journeyman worker, fringe benefits shall be included.

(2) As set forth in section 290.235, "on-the-job training workers" are defined as follows:

- (A) "Federally-registered apprentices" Workers participating in programs administered by the United States Department of Labor and subject to their specific requirements (See 29 U.S.C. section 50 and 29 C.F.R. 29) and workers participating in programs administered by the United States Department of Transportation and subject to their specific requirements. (See 23 U.S.C. section 113 and 23 C.F.R. 230); and
- (B) "Entry-level workers"—Any worker who is not a journeyman and who is not otherwise enrolled in a federally-registered apprenticeship program but is participating in an on-the-job training program provided by the contractor for whom they perform work on a public construction project.
- (3) Workers employed on federal-aid highway construction projects may be paid at an apprentice rate of pay if enrolled in an apprenticeship or skill training program which has been certified by the Secretary of the United States Department of Transportation pursuant to 23 U.S.C. 113. In the event the Secretary of Transportation withdraws approval of a program, the contractor will no longer be permitted to pay workers less than the applicable predetermined rate for the work performed until an acceptable program is approved.

AUTHORITY: section 290.240, RSMo Supp. 2018.\* Original rule filed Aug. 24, 1990, effective April 29, 1991. Amended: Filed July 17, 1995, effective Jan. 30, 1996. Emergency amendment filed Nov. 21, 2018, effective Dec. 1, 2018, expired May 29, 2019. Amended:

Filed Nov. 21, 2018, effective July 30, 2019.

\*Original authority: 290.240, RSMo 1957, amended 1969, 2018.

#### 8 CSR 30-3.040 Classifications of Construction Work

PURPOSE: The Department of Labor and Industrial Relations has the responsibility under section 290.260, RSMo to determine the prevailing hourly rate of wages to be paid to workers engaged in work of a similar character. This rule establishes classifications of construction work for the department to use in determining the prevailing hourly rate of wages for work of a similar character.

- (1) All public works construction, for which the prevailing hourly rate of wages or the public works contracting minimum wage of workers are to be determined, shall be classified as either—
  - (A) Building construction; or
  - (B) Highway and heavy construction.
- (2) Building construction shall mean the following:
- (A) Building structures, including modification, additions or repairs, or both, to be used for shelter, protection, comfort, convenience, entertainment or recreation, or for protection of people or equipment;
- (B) Buildings at an airport project, such as terminal buildings, freight buildings, and any other construction necessary for the operation of the airport facilities;
- (C) Stadiums, athletic fields, dressing rooms, bleachers, and all other buildings needed in connection with an athletic or entertainment facility;
- (D) Entire buildings that are built aboveground in connection with highway, subway, or tunnel projects, such as tool stations or housing for mechanical equipment;
- (E) Excavation for the building itself, including backfilling inside and outside the building;
- (F) Storm and sanitary sewers inside the building and to the curb line;
- (G) Work in connection with telephone, electrical, water, oil, gas, or fuel lines, or other utility or communication lines inside a building and to the curb line;
- (H) Sidewalks other than those that are poured in connection with a street or road project;
- (I) Driveways that are built to serve a building;
- (J) Parking lots connected to a building and all structures built as parking facilities;
  - (K) Retaining walls built in conjunction

with a building project;

- (L) Demolition of a building(s) as part of the site preparation for new building construction;
- (M) Landscaping of building sites or the planting of all shrubbery that is incidental to building construction as defined in section (2); and
- (N) Work on water and wastewater treatment plants within the fence line.
- (3) Highway and heavy construction shall mean the following:
- (A) Work in connection with roads, streets, parkways, alleys and highways including, but not limited to, grading, paving, curbing, signs, fences, guard rails, bridges, lighting, retaining walls, and landscaping;
- (B) Work on viaducts, overpasses, underpasses, drainage projects, aqueducts, irrigation projects, flood control projects, reclamation projects, reservoir filtration and supply projects, water power, duct lines, distribution lines, pipe lines, locks, dikes, levees, revetments projects, excluding work specifically defined as building construction;
- (C) Work in connection with underground construction on tunnels and shafts;
- (D) Railroad work in its entirety, including elevated railroads;
  - (E) Main and side sewers;
- (F) Work in connection with airports, such as runways, roads, and streets, but excluding that which is listed as building construction;
- (G) Work in connection with telephone, electrical, water, oil, gas, or fuel lines, or any other utility or communication lines from the curb line;
- (H) Sidewalks when poured incidental to a street or road project;
- (I) Parking lots not incidental to a building construction project; and
- (J) Demolition of all buildings as part of site preparation for any highway and heavy construction as is otherwise defined in section (3).

AUTHORITY: section 290.240, RSMo Supp. 2018.\* Original rule filed Aug. 24, 1990, effective April 29, 1991. Amended: Filed July 17, 1995, effective Jan. 30, 1996. Emergency amendment filed Nov. 21, 2018, effective Dec. 1, 2018, expired May 29, 2019. Amended: Filed Nov. 21, 2018, effective July 30, 2019.

\*Original authority: 290.240, RSMo 1957, amended 1969, 2018.

#### 8 CSR 30-3.050 Posting of Prevailing Wage Rates

PURPOSE: This rule sets forth the require-

ments for the posting of prevailing wage rates on public works projects subject to the Prevailing Wage Law.

(1) Contractors and subcontractors engaged in public works projects shall post the applicable hourly rate of wages (the prevailing wage or the public works contracting minimum wage as provided in section 290.257, excluding rates on projects for which the engineer's estimate or the bid accepted by the public body for the total project cost is less than seventy-five thousand dollars (\$75,000)) in a dry, accessible place within the field office at the site of the building or construction job. On public works projects for which no field office is needed or established, such as road construction, sewer lines, pipelines, and the like, a contractor/subcontractor may post the applicable hourly rates of wages at the contractor/subcontractor's local office or batch plant, so long as the contractor/subcontractor provides a copy of the prevailing hourly wage rates to any worker upon request. Applicable hourly wage rates must be posted and maintained in a clearly legible condition for the duration of the public works project as provided by law.

AUTHORITY: section 290.240, RSMo Supp. 2018.\* Original rule filed Aug. 24, 1990, effective April 29, 1991. Emergency amendment filed Nov. 21, 2018, effective Dec. 1, 2018, expired May 29, 2019. Amended: Filed Nov. 21, 2018, effective July 30, 2019.

\*Original authority: 290.240, RSMo 1957, amended 1969, 2018.

#### 8 CSR 30-3.060 Occupational Titles of Work Descriptions

PURPOSE: The Department of Labor and Industrial Relations is required to determine the prevailing hourly rate of wages to be paid to each worker engaged in construction on a public works project, relative to the type of work performed by each worker. This rule describes by occupational title the type of work performed in the construction of a public works project in Missouri and sets forth the procedures to be followed in identifying each occupational title utilized on a public works project.

(1) Each occupational title defines by name the type of work performed in the construction of a public works project. The description of work designated for a particular occupational title is not intended to be jurisdictional in scope or nature, and is not to be construed as limiting or prohibiting workers from engaging in construction work falling within



several occupational titles.

- (2) Each occupational title of work description shall be based upon the particular nature of the work performed, with consideration given to those trades, occupations or work generally considered within the construction industry as constituting a distinct classification of work. In determining occupational titles and scope of work definitions, the department shall consider the following:
  - (A) Collective bargaining agreements;
- (B) Dictionary of Occupational Titles, as published by the United States Department of Labor; and
- (C) Opinions of experts from organized labor and the opinions of contractors and contractor associations as they relate to the custom and usage applicable to the construction industry in Missouri.
- (3) Interested parties who wish to submit wage information to be used in establishing the prevailing hourly rate of wages for a particular class or type of work are required to identify the work according to the applicable occupational title of work description set forth in this rule. Hours of work reported by a contractor or subcontractor to the department shall not be used to establish the prevailing hourly rate of wages if the party submitting the hours of work fails to identify the work under one of the occupational titles included in section 290.257.
- (4) Any question as to the proper classification of work should be resolved before the work in question is commenced. Interested parties are encouraged to contact the Prevailing Wage Section of the Division of Labor Standards for an interpretation of these rules and for a determination of the appropriate occupational title of work description, relative to the class or type of work to be performed.
- (5) The occupational titles and work descriptions for each type or class of work contained herein are valid throughout the entire state of Missouri. Through an objection to a wage order, an interested party may assert that any given description of work, as stated within this rule, does not apply to a specific occupational title(s) and that a different work description should apply to that occupational title(s). The interested party shall have the burden of proving by a preponderance of the evidence the inapplicability of the description of work within that particular occupational title, but shall be afforded the opportunity to do so in a hearing on an objection to the wage order before the Labor and Industrial Relations Commission.

- (6) Occupational titles of work descriptions may be obtained from the department by written request to the director of the Division of Labor Standards, PO Box 449, Jefferson City, MO 65102 or by visiting the following website: https://labor.mo.gov/DLS/PrevailingWage/pw Contractors.
- (7) The occupational titles of work descriptions set forth here are as follows:
- (A) Asbestos Worker—Applies to workers who apply insulation materials to mechanical systems to reduce loss or absorption of heat, prevent moisture condensation, and to deaden sound and prevent vibration. The workers remove all insulation materials from mechanical systems unless the mechanical system is being scrapped. The work falling within this occupational title of work description includes:
- 1. The preparation, including the building of enclosures and hanging polyurethane, and physical distribution on the job site of asbestos, cork, plastic, magnesia or similar materials, or other materials used as a substitute, and used as thermal insulation. The manufacture, fabrication, assembling, molding, handling, erection, spraying, pouring, making, hanging, application, adjusting, alteration, repairing, dismantling, reconditioning, corrosion control, and testing of heat or frost insulation, such as asbestos, cork, mineral wall, infusorial earth, mercerized silk, flax, fiber, fire felt, asbestos paper, asbestos curtain, asbestos millboard, fibrous glass, foam glass, styrofoam, polyurethane, polystyrene, metals, plastics, fibrous matter, roving, and resins, and the erection of scaffolding up to fourteen feet (14'), working platform;
- 2. The covering, including encapsulation, of boilers, tanks, refrigeration units, evaporators, turbines, fittings, valves, ducts, flues, vats, equipment, hot and cold pipes, or any other hot or cold surfaces with the insulation materials listed in this rule, used for the purpose of thermal insulation, fire stoppage, fireproofing, radiator protection, sound deadeners, and the lagging (covering) on piping; and
- 3. The removal of all insulation materials from mechanical systems, unless the mechanical system is being scrapped, whether they contain asbestos or not (pipes, boilers, ducts, flues, breechings). All cleanup required in connection with this work, shall include the sealing, labeling, and dropping of scrap material into the appropriate containers. (After drop, final disposal is considered to be the class or type of work falling within the occupational title of work description for second semiskilled laborer.);
- (B) Boilermaker—Applies to workers who assemble, erect, and repair boilers, tanks,

- vats, and pressure vessels according to blueprint specifications, using handtools, portable power tools, and equipment. The work falling within this occupational title of work description includes:
- 1. Locating and marking of reference points for columns on plates or foundations, using master straightedge, squares, transit, and measuring tape;
- 2. Using rigging or cranes to lift parts to specified positions;
- 3. Aligning structures or plate sections, using plumb bobs, levels, wedges, dogs, or turnbuckles;
- 4. Drilling, reaming, chipping, caulking, and grinding of structures and sections and bolting or welding them together;
- 5. Setting of drums and headers and installation of tubes;
- 6. Cleaning up as necessary in connection with this work; and
- 7. Riveting, acetylene burning, rigging, fitting-up, impact machine operating, unloading and handling of material and equipment where power equipment and rigging are required;
- (C) Bricklayers—Applies to workers who prepare, lay, set, bed, point, patch, grout, caulk, cut, fit, plumb, align, level, anchor, bolt, or weld brick, stone masonry, precast aggregate panels, and all types of artificial or imitation masonry. Also, the workers install expansion joint materials in brick, stone masonry, precast aggregate panels, and all types of artificial or imitation masonry. The work falling within this occupational title of work description includes:
- 1. The unloading of brick, stone masonry, precast aggregate panels, and all types of artificial or imitation masonry where power equipment and rigging are required;
- 2. The masonry paving and rip-rapping of all types, with or without mortar;
- 3. The reinforcing of masonry, including placing, tying, and setting of rods;
- 4. The application of insulation systems and materials, and air and/or vapor barrier systems and materials, by spray, trowel, roller, adhesive, or mechanically fastened in or to all masonry walls;
- 5. The caulking of abutting masonry openings in masonry walls, expansion joints, and false joints in all types of masonry;
- 6. The waterproofing of all types of masonry, which shall include installation and application of air and/or vapor barrier systems and materials by spray, trowel, roller, adhesive, or mechanically fastened; and
- 7. The cleaning, tuckpointing, sandblasting, steam cleaning, and Gunite work on all types of masonry;
- (D) Carpenter (which shall include pile driver, millwright, lather, and linoleum layer)—Applies to workers who construct,

erect, install, and repair structures, structural members and fixtures made of wood, plywood, wallboard, and materials that take the place of wood, such as plastic, metals, composites, fiberglass, and Transit sheeting and Cemesto Board, using carpenter hand tools and power tools. The work falling within this occupational title of work description includes:

- 1. General Carpenter.
- A. The layout of buildings or structures on the site or plot. The installation of aluminum expansion joints for buildings and bridge structure as well as concrete strike-off machines.
- B. The making and setting of all concrete forms (except curb forms on heavy construction), including establishment of building lines or flow lines (box culverts, bridges) including footing forms. The making of all forms used in tilt-up construction. The layout, installation, and construction for wall forms and footing forms, all block-outs, wood or steel, layout, and installation of all embedded items.
- C. The building and handling of scaffolds used by carpenters to work from. All scaffolding, constructed or assembled, fourteen feet six inches (14'6") and higher for normal or specialty use-regardless of purpose.
- D. The building of rough wooden structures, such as concrete forms, scaffolds, wooden bridges, trestles, coffer dams, tunnel and sewer support, welding and burning.
- E. The selection of specified type of lumber or other materials. Prepare layout, using rule, framing square, and calipers. Mark cutting and assembling lines on materials, using pencil, chalk, and marking gauge. Shape materials to prescribed measurements, using saws, chisels, and planes. Assemble, cut, and shape materials and fasten them together with nails, dowel pins, or glue. Erect framework for structures. Verify trueness of structure with plumb bob and carpenter's level. Apply decorative paneling to walls.
- F. The installation of ladders, handrails, walkways, platforms, and gangways made of wood as well as shoring and lagging. Install doors and wood and metal windows and bucks, including hardware (bucks are rough frames in which finished frames are inserted) in building framework and brace them with boards nailed to framework. Install pallet racks and metal shelving. Install subflooring in buildings. Install insulation such as batt, board, safing, thermal, styrofoam, sound attenuation, fiberglass when the installation of the insulation material is not being applied as an integral part of the roofing system. Nail plaster grounds (wood or metal strips) to studding. Fit and nail sheathing on outer walls and roofs on

buildings. Install beams and trusses of wood laminate.

- G. The making, handling, and setting of all frames, sash, blinds, trim, and other fixtures (for example, cabinets, bookcases, and benches), when made of wood or any wood substitute. The handling and assembly of chairs, seats, bleachers, and benches and other furniture in theaters, halls, schools, and other places of assemblage on floors of any kind. Install protection screens, chalk boards, toilet partitions (plastic laminate, solid plastic). Caulking of fixtures and countertops including Corian tub and shower enclosures.
- H. The installation of wood and metal studs and exterior panels.
- I. The handling, cutting, sawing, fitting of drywall (sheetrock), and lead-lined drywall whether for walls, ceilings, floors, soffits, or any use, no matter how installednailed, screwed, glued, or otherwise (interior, exterior). Lead-lined drywall is used in X rays to avoid radiation exposure. Install corner guards and wooden and plastic column covers.
- J. The handling and installation of acoustical and egg crate ceiling systems in its entirety (hanger wire, grid, molding, tile) whether vertically or horizontally installed.
- K. The installation of all builders hardware, including door tracks of every description. The installation of all weather strips. The making, fitting, and hanging of fly screens for doors, windows, and other openings.
- L. Installation of wood and hollow metal doors, rollup garage doors, overhead doors or rolling fire doors, automatic doors, channel iron door bucks, glass sliding, and bi-fold doors.
- M. The installation of access flooring, computer floors, and raised or elevated floors. Install modular headwall units and laboratory casework and fume hoods;
- 2. Pile Driver—The work falling within the occupational title of work description for pile driver includes:
- A. The handling, layout, driving, cutting, and splicing of wood, metal, or concrete piling regardless of purpose (for example, sheets, I-beams, pile caps, and welding to piling);
- B. The assembly, disassembly, and rigging of the pile driving equipment; and
- C. The conduct of underwater diving that is incidental to pile driving work;
- 3. Millwright—Applies to workers who design, build, or repair mills or mill machinery; hoist, dismantle, erect, assemble, line, and adjust all machines used in the transmission of power in buildings, factories or elsewhere; unload machines used in the transmission of power in buildings, factories, or elsewhere, where power equipment and rigging

- are required. The work falling within this occupational title of work description includes: the setting of all classes of engines, direct drive motors, dynamos, turbines, generators, and air compressors and pumps. The assembling, setting, and packing of all compressors and pumps. The placing of all pulleys, sheaves, and fly wheels on the listed equipment. The making and setting of all templates and bolts for all machinery requiring same. Drypacking for sole plates. Installation of truck and railroad scales. Installation of trash compactors. Installation of all types of conveyors. The cutting and threading of all bolts. The handling and operating of all acetylene and devices for heating, welding, and cutting when used in connection with millwright work;
- 4. Lather—Applies to workers who erect horizontal metal framework to which laths are fastened, using nails, bolts, studgun, or a combination of these, drills holes in floor and ceiling, and drives ends of wooden or metal studs into holes to provide anchor for furring or rockboard laths. The occupational title of lather applies to workers who nail, clip, or fasten, all types of wood, wire, and metal laths, plasterboard, wallboard, rockboard, gypsum, sheetrock, and acoustical materials which take the place of same to walls, ceilings, and partitions of buildings to provide supporting base for plaster, fireproofing, or acoustical material. The occupational title of work description for lather applies to workers who erect all metal plastering accessories which are covered or serve as ground, or both, guard, stock, or screed for plaster materials, including wire mesh. The work falling within the occupational title of work description includes:
- A. The installing of carrying bars and purlins (pieces of horizontal timber), light iron, and metal furring (thin strips of wood or metal to create air space) of all descriptions, such as rods, channels, flat iron, T-bar, Hbar, and other ceiling bars or systems for the receipt of lath and board;
- B. The wiring of plasterer channels to overhead structural framework to provide support for plaster or acoustical ceiling tile; and
- C. The nailing of plaster grounds (wood or metal strips) to studding to provide a guide for those workers performing work falling within the occupational title of work description for plasterer;
- 5. Linoleum Layer—Applies to workers who measure, cut, sew, make-up and seam, tape, fit, lay, and install and seal and wax materials to be cemented, tacked, or otherwise applied to its base, wherever it may be. These materials may be used as shockabsorbing, sound-absorbing, or decorative coverings. With the exception of terrazzo,



magnesite, and latex built-up floors, the materials include oil cloth, matting, linen, carpet, synthetic turf, linoleum, vinyl, plastic, rubber, cork, mastic, asphalt, mastipave, tile, wood tile, interlocking and magnetic tile, chalk and bulletin board, nonslip or abrasive materials, resilient, decorative seamless surface coatings, monolithic coverings (monolithic shall mean all resilient seamless material such as epoxy, polyethylene, plastics and their derivatives, components and systems), and all other resilient coverings on floors, walls, counters, table tops, and ceilings. The work falling within the occupational title of work description includes:

- A. The handling of materials at the point of installation;
- B. The performing of all necessary preparation and finish work, such as sweeping, scraping, sanding, or chipping dirt and irregularities from base surfaces and filling cracks with putty, plaster, or cement grout to form smooth, clean foundations, drilling holes for sockets and pins;
- C. The installing of underlayment, sanding and filling, fitting of metal edgings, metal corners, and caps and fitting devices for attachment of these materials;
- D. The spreading of adhesive cement over floor to cement foundation material to the floor;
- E. The laying of covering on cement;
- F. The rolling of finished floor to smooth it out and press cement into base and covering;
- (E) Cement Mason (which shall include plasterer)—The work falling within this occupational title of work description includes:
- 1. Cement Mason Applies to workers who perform work on concrete where finishing tools are used.
- A. The setting of screeds, the rodding (buildings), shaping, smoothing, and finishing of the surfaces of freshly poured concrete floors, walls, sidewalks, curbs, steps, and stairways, the finishing of extruded barrier rails or any other concrete surface requiring finishing, using hand tools or power tools, including floats, trowels, screeds, and straightedge.
- B. The removing of rough or defective spots from concrete surfaces, using grinder or chisel and hammer and patching holes with fresh concrete or epoxy compound preparatory to sacking.
- C. The molding of expansion joints and edges, using edging tools, jointers, and straightedge.
- D. The application of penetrating sealer and primer protective coatings to concrete floors and steps when part of the finishing process.
  - E. The installation of seamless com-

- position floors and the installation and finishing of epoxy-based coatings or polyesterbased linings to all surfaces, when the coatings or linings are applied by spraying or troweling.
- F. The sandblasting or water blasting for architectural finish or preparatory to patching.
- G. The cutting of joints with concrete saw for the control of cracks in buildings and sidewalks, driveways, and curbs and gutters contiguous to buildings.
- H. The setting of concrete curb, gutter, and sidewalk forms one (1) board high up to twelve inches (12");
- 2. Plasterer Applies to workers who apply gypsum, Portland cement, stucco, imitation stone, and kindred materials and products to interior walls, ceilings, and partitions and to exterior walls of buildings, and finish those materials and products.
- A. The spreading of plaster over laths, masonry, or any other base, using trowel, and smoothing the plaster with darby and float for uniform thickness;
- B. The application of the various manufacturers' brand names of thin coat or plaster veneer;
- C. The application of all bonding agents and mastical;
- D. The roughing of undercoat with wire or metal scraper to provide bond for succeeding coat of plaster;
- E. The application of all malleable plastic materials and epoxy materials;
- F. The setting in place of plasterboard, insulation board, styrofoam and beadboard, ground, locks, patent dots, cork plates, brownstone and acoustical tile, fiberglass reinforcement and finished products;
- G. The plastering of joints, nail holes, and bruises on wallboard;
- H. The grouting and filling of door bucks, runners, and similar installations, in conjunction with plastering operations;
- I. The application of scratchcoat, browncoat, and finish coat of plaster to wood, metal or board laths successively to all ceilings and walls when finished with terrazzo or tile, and the application of any plastic material to same;
- J. The fireproofing of all building assemblies with plaster materials, sprayed fiberglass or similar materials, whether applied to gypsum, metal lath, or directly;
- K. The application of crushed stone, marble, or ceramic chips and broken glass where embedded in plaster, or similar materials:
- L. The placing of acoustic blocks with any plastic material, regardless of thickness:
- M. The placing, by any method, of plaster or composition caps and ornaments;

- N. The creating of decorative textures in finish coat by marking surface of coat with brush and trowel or by spattering it with small stones (stucco) where plastering equipment or materials, or both, are used; and
- O. The operation and control of all types of plastering machines, including power trowels and floats;
- (F) Communications Technician—Applies to workers who install, inspect, repair, and service electronic and telecommunication systems. The work falling within the occupational title of Communication (Electronic/Telecommunication) Technician includes:
- 1. Installing, repairing, and servicing of radio, television, and recording systems and devices; systems for paging, intercommunication, public address, wired music, clocks, security and surveillance systems, and mobile radio systems; fire alarm and burglar alarm systems;
- 2. Wiring of low-voltage surface wiring and wiring in nonmetallic conduits and incidental shielded metallic conduit runs of no longer than ten feet (10') nor larger than one inch (1") when required in conjunction with the work listed in this rule:
- 3. Installing, repairing, servicing, or a combination of these, of the Main Distribution Frame (MDF) where the permanent outside lines entering a building terminate and where the subscriber's line multiple cabling and trunk multiple cabling originate. It is usually located on the ground floor of a building;
- 4. Installing, repairing, servicing, or a combination of these, of the Intermediate Distribution Frames (IDF), which provides flexibility in allocating the subscriber's number to the line unit or equipment in the office that is to be associated with the particular line. These frames are located on each floor of a building:
- 5. Installing, repairing, servicing, or a combination of these, of the subpanels (blocks). The subpanels are connecting devices where large feed cables terminate at the distribution frames;
- 6. Installing, repairing common equipment or key service unit, or a combination of these. This equipment consists of a backboard assembly and an equipment mounting frame, which are utilized for connecting external telephones;
- 7. Installing, repairing, servicing of the instruments, terminals, and sets, or a combination of these. This equipment is at either end of a circuit, or at a subscriber's or user's terminal;
- 8. Installing, repairing, servicing, or a combination of these, of the ancillary or add-on equipment such as bells, buzzers,

speakerphones, headsets, automatic dialers, recorders; and

- 9. Installing, repairing, servicing of the telephone cable, or a combination of these. Telephone cable includes: network channel service cable: riser cables between floors of a building; distribution cables installed on each floor of a building in the floor or the ceiling, and inside wires between the telephone and the connection to the distribution cable;
- (G) Electrician-Applies to workers who are responsible for installation, assembly, construction, inspection, operation, and repair of all electrical work within the property lines of any given property (manufacturing plants, commercial buildings, schools, hospitals, power plants, parking lots). This scope of work shall begin at the secondary site of the transformer when the transformer is furnished by the local utility and the service conductors are installed underground. When service conductors are installed overhead in open air from wooden poles, this scope of work shall start immediately after the first point of attachment to the buildings or structures. The work falling within this occupational title of work description includes:
- 1. Planning and layout of electrical systems that provide power and lighting in all structures. This includes cathodic protection systems utilized to protect structural steel in buildings and parking structures;
- 2. All handling, moving, loading, and unloading of any electrical materials, materials used in association with an electrical system, electrical equipment, and electrical apparatus on the job site, whether by hand or where power equipment and rigging are required;
- 3. Welding, burning, brazing, bending, drilling, and shaping of all copper, silver, aluminum, angle iron, and brackets to be used in connection with the installation and erection of electrical wiring and equipment;
- 4. Measuring, cutting, bending, threading, forming, assembling, and installing of all electrical raceways (conduit, wireways, cable trays), using tools, such as hacksaw, pipe threader, power saw, and conduit bender;
- Installing wire in raceways (conduit, wireways, troughs, cable trays). This wire may be service conductors, feeder wiring, subfeeder wiring, branch circuit wiring;
- 6. Chasing and channeling necessary to complete any electrical work, including the fabrication and installation of duct banks and manholes incidental to electrical, electronic, data, fiber optic, and telecommunication installation:
- 7. Splicing wires by stripping insulation from terminal leads with knife or pliers, twisting or soldering wires together, and applying tape or terminal caps;

- 8. Installing and modifying of lighting fixtures. This includes athletic field lighting when installed on stadium structures or supports other than wooden poles, or both;
- 9. Installing and modifying of all electrical/fiber optic equipment (AC-DC motors, variable frequency drives, transformers, reactors, capacitors, motor generators, emergency generators, UPS equipment, data processing systems, and annunciator systems where sound is not a part thereof);
- 10. Installing of raceway systems utilizing conduit, conduit bodies, junction boxes, and device boxes for switches and receptacles. This also may include wiring systems utilizing other methods and materials approved by the National Electrical Code (MC cable, AC cable, BX, or flexible metal tubing or electrical nonmetallic tubing);
- 11. Installing of main service equipment, distribution panels, subpanels, branch circuit panels, motor starters, disconnect switches, and all other related items;
- 12. Installing and wiring of instrumentation and control devices as they pertain to heating, ventilating, air conditioning (HVAC) temperature control and energy management systems, building automation systems, and electrically or fiber optic operated fire/smoke detection systems where other building functions or systems are controlled;
- 13. Installing conduit or other raceway greater than ten feet (10') when used for the following: fire alarm systems, security systems, sound systems, closed circuit television systems or cable television systems, or any system requiring mechanical protection or metallic shielding (telephone systems);
- 14. Testing continuity of circuit to insure electrical compatibility and safety of components. This includes installation, inspecting, and testing of all grounding systems including those systems designed for lighting protection; and
- 15. Removing electrical systems, fixtures, conduit, wiring, equipment, equipment supports, or materials involved in the transmission and distribution of electricity within the parameters of the building property line if reuse of any of the existing electrical system is required. This may include the demolition and removal and disposal of the electrical system:
- (H) Elevator Constructor—Applies to workers who assemble and install electric and hydraulic freight and passenger elevators, escalators, dumbwaiters, and moving walks. The work falling within this occupational title of work description includes:
- 1. The handling, unloading, and hoisting of all equipment to be assembled or installed by workers performing work within this occupational title of work description,

from the time that equipment arrives at, or near the building site;

- 2. The wrecking or dismantling of elevator plants, to include elevators, escalators, dumbwaiters, moving walks, and all other equipment to be reused and assembled or installed by workers performing work within this occupational title of work description;
- 3. The sinking, drilling, boring, digging cylinder wells, or backfilling for hydraulic lifts, hydraulic elevators, or screw lifts;
- 4. The layout, erecting and assembling of all elevator equipment (for example, electric, hydraulic, steam, belt, compressed air, and hand-powered elevators; dumbwaiters, residence elevators, parking garage elevators), and the assembly of all escalators, moving walks and link belt carriers:
- 5. The erecting and assembly of all theater stage and curtain equipment and guides and rigging to them, organ consoles, and orchestra elevators;
- 6. The installing of all wiring, conduit, and raceways from the first point of attachment of main feeder terminals on the controller to other apparatus and operating cir-
  - 7. The operating of temporary cars; and
- 8. The installing of all elevator enclosures, fronts, fascias, sills, frames, and bucks;
- (I) Glazier-Applies to workers who select, cut, prepare, handle, install, or remove all window glass, plate, and all other types of glass, including structural glass, mirror glass, tempered and laminated glass, safety or protection glass, all types of insulating glass units, all plastics or other similar materials when used in place of glass and when set or glazed with putty, moulding rubber, cement, lead, and all types of mastic, or other materials used in place of same. The workers performing work within this occupational title of work description install these materials in windows, louvers, doors, partitions, skylights, and on building fronts, walls, ceilings and tables, whether the materials are set in wood, stone, cement, or metal of all types. The work falling within the occupational title of work description includes:
  - 1. The installing of mirrors of all types;
- 2. The marking of an outline or pattern on glass and cut glass with a glasscutter;
- 3. The breaking off of excess glass by hand or with a notched tool;
- 4. The fastening of glass panes into wood sash with glazier's points, and the spreading smooth of putty around the edge of panes with a knife to seal joints;
- 5. The installing of metal window and door frames into which glass panels are to be fitted or sliding windows. The bolting of metal hinges, handles, locks, and other hardware to prefabricated glass doors;



- 6. The installing of mirror or structural glass on building fronts, walls, ceilings or tables, using mastic, screws, or decorative moulding;
- 7. The installing of metal-framed glass enclosures for showers, bathtubs, and skylights; and
- 8. The installing, cutting, and removal of all window glass, plate, and all other types of glass, including structural glass, mirror glass, tempered and laminated glass, safety or protection glass, all types of insulating glass units, all plastics or other similar materials when used in place of glass and when set or glazed with putty, molding rubber, cement, lead, and all types of mastic, or other materials used in place of same;
- (J) Ironworker—Applies to workers who perform work in connection with field fabrication, erection, or both, installation, removal, wrecking, and dismantling of structural, architectural, and reinforcing iron and steel, ornamental lead, bronze, brass, copper, and aluminum, and plastics or other materials when used in place of them. The work falling within the occupational title of work description includes:
- 1. Structural. The unloading, erecting, bolting-up, plumbing-up, welding, and installing of structural steel, including any field fabrication;
- 2. Reinforcing. The unloading, carrying, placing, and tying of all concrete reinforcing, such as re-bar, wire mesh, expanded metal or post tensioning cable (including the tension process) or prestress cables when installed on the job site;
- 3. Rigging. The unloading, moving, handling, placing, and setting of electrical machinery and equipment when rigging or power equipment, or both, is used (with the exception of setting of electric motors). The assembly and erection of radio and television and other structural steel towers (with the exception of electrical transmission towers). The unloading, handling, moving, and placing of machinery to be assembled or dismantled, erected, or installed to its approximate position (over the anchor bolts);
- 4. Windows. The installation of metal windows (with the exception of store fronts display windows), curtain walls, and metal panels. The caulking of metal-to-metal joints and metal-to-brick;
- 5. Doors. The erection of curtain type doors (overhead rolling-type doors), heavy industrial doors when made of metal, fire doors, and exterior metal hinged doors that carry a fire underwriters label are erected by iron workers:
- 6. Sheeting and decking. The installation of sheeting which is attached to metal framework including metal floor decking;
  - 7. Metal buildings. The erection and

- installation of structural steel and sheet metal packaged buildings when they come in a package unit, such as Butler, Delta, Varco Prudent, or other name brand packaged buildings. The installation of all doors, windows, and insulation (when installed in conjunction with sheeting) in the packaged buildings. The installation of metal siding and metal roof decking, regardless of the fastening method or the object to which it is fastened;
- 8. Elevators. The installation of elevator doors for gates manually operated and all elevator enclosures, fronts, fascias, sills, frames, and bucks;
- 9. Precast. The unloading and installation/erection of precast bridge girders, single T's, double T's, top panels, and tilt-up slabs; and
- 10. Other. The installation of all catwalks, stairways, and hand rails made of aluminum, bronze, or any type of metal, glass or plastic. The installation of ornamental iron, such as revolving doors, gates, handrails, window grills, jail and cell work, and chain link fences. The installation of dry storage bins, hoppers, chutes, and conveyors where sand ore, coal, or any dry component is stored or transferred. The erection, installation, removal, wrecking, and dismantling of bridges, viaducts, cableways, tramway, monorail transportation systems. The erection, installation, removal, wrecking, and dismantling of locks, gates, metal forms, railings (including pipe). The erection, installation, removal, wrecking, and dismantling of frames in support of boilers. The installation of metal siding and metal roof decking, regardless of the fastening method, or the object to which it is fastened. The handling, burning, welding, and tying of all materials used to reinforce concrete structures. The installation and erection of TV and microwave towers, self-supporting towers, or guy towers. The installation of metal guardrails with metal posts and highway sig-
- (K) General Laborer (including first semiskilled laborer and second semi-skilled laborer)—Consists of providing routine manual labor. This work encompasses several subclassifications, with the title and work description considered in light of whether the public works project pertains to building construction or heavy/highway construction.
- 1. Building construction. The subtitles falling within the occupational title of work description for laborer, as applicable to building construction, are as follows:
- A. Laborer. The work falling within this subtitle of work description includes:
- (I) Being included in one (1) of the following categories: flagmen, heaters, material plant man, carpenter tender, landscaper, signalman, wrecker (old/new structures),

form handler, or posthole digger;

- (II) Cleaning and clearing of all debris for all crafts, loading and unloading, conveying, distributing, construction material by hand and collecting and hoisting debris, backfilling, grading, and landscaping by hand:
- (III) Covering of tanks, structures, and material piles with tarpaulins or other materials. Cleaning of masonry and other type walls and windows. Signaling and hoisting concrete buckets and for all other material handled by workers falling within the occupational title of work description for laborer;
- (IV) Providing drinking water. Handling and cleaning of concrete chutes. Cleaning of concrete spills and chipping where hand tools are required. Performance of work necessary in remedying defects in concrete caused by leakage, bulging, sagging, or shifting of forms when finishing tools are not used. Jackhammer and paving breaker, air compressors, motor buggies, pumps (removal of water), except set-up men and nozzle men, chipping tool operator, concrete mixer operator (up to and including two- (2-) bag capacity); and
- (V) Laying nonpressurized pipe for downspout drain lines, header lines, or laying of nonpressurized conduit, or a combination of these, for the carrying of storm water, waste, sewage, gravity flow lines, catch basins and manholes, effluent lines, originating outside the building and all those lines originating inside the building at the first Y, T, or connection outside the building;
- B. First semiskill laborer. The work falling within this subtitle of work description includes: hod-carriers, plasterers, and cement mason tenders (who assist bricklayers, plasterers, and cement masons). The mixing, packing, wheeling, and tempering of mortar and fire clay. The mixing, handling and conveying of all other materials used by bricklayers, plasterers, and cement masons (for example, brick, tile, stone and cast stone), whether done by hand or using a forklift (walk behind or similar types). Building of scaffolds, trestles, boxes, and swinging staging for bricklayers, plasterers, and cement masons; and
- C. Second semiskill laborer. The work falling within this subtitle of work description includes: concrete pump set-up men and nozzle men, tile layers and bottom men, on sewers and drains, cutting torch, and burning bar (demolition), trench, or pier holes twelve feet (12') or over, wagon drill, air track or any mechanical drill, powder man, tamper, one hundred pounds (100 lbs.) or over, laborers working for mechanical and electric contractors (including but not limited to digging of all trenches, ditches, holes, paving of concrete, and cleaning of all trash),

paving breaker, jackhammer and vibrator, laser beam man for sewer, grade checker for roads and railroads, asbestos removal (except mechanical systems that are not being scrapped and any type of roofing where the roof is to be relaid), hazardous waste removal, disposal work, or any combination of these.

- 2. Heavy/highway construction. The subtitle falling within the occupational title of work description for general laborer, as applicable to heavy/highway construction, are as follows:
- A. Laborer. The work falling within this subtitle of work description includes: carpenters tenders, salamander tenders, dump man, ticket takers, flagman, loading trucks under bins, hoppers and conveyors, track men, cement handler, dump man on earth fill, Georgia buggie man, material batch hopper man, spreader on asphalt machine, material mixer man (except on man holes), coffer dams, riprap pavers-rock, block, or brick, signal man for materials handled by laborers, scaffolds over ten feet (10') not self-supported from ground up, skipman on concrete paving, wire mesh setters on concrete paving, work in connection with nonpressurized pipelines, such as nonpressured sewer, water, gas, gasoline, oil, drainage pipe, conduit pipe, tile, and duct lines and other nonpressurized pipelines; power tool operator; work performed by hand in connection with hydraulic or general dredging operations, form setters (curb and gutter), puddlers (paving only), straw blower nozzleman, asphalt plant platform man, chuck tender, crusher feeder, men handling creosote ties or creosote materials, men working with and handling epoxy material(s), topper of standing trees, feeder man on wood pulverizers, board and willow mat weavers and cable tiers on river work, deck hands, guardrail and temporary signs, pile dike and revetment work, all laborers working on underground tunnels less than twenty-five feet (25') where compressed air is not used, abutment and pier hole men working six feet (6') or more below ground, men working in coffer dams for bridge piers and footings in the river, Barca tamper, Jackson or any other similar tamp, cutting torch man, liners, curb, gutters, ditchliners, hot mastic kettleman, hot tar applicator, hand blade operators and mortar men on brick or block manholes, rubbing concrete, air tool operator under sixty-five pounds (65 lbs.), caulker and led man, chain or concrete saw under fifteen horsepower (15 HP). The unloading, handling, and carrying of concrete reinforcing bars, by hand, to the areas in which they are used, wrecking, stripping, dismantling, cleaning, moving, and oiling of all concrete forms; digging and laying sewer tile; and
- B. Skilled laborer. The work falling within this subtitle of work description includes: vibrator man, asphalt raker, head pipe layer on sewer work, batterboard man on pipe and ditch work, cliff scalers working from Bosun's chairs, scaffolds, or platforms on dams or power plants over ten feet (10') high, air tool operator over sixty-five pounds (65 lbs.), stringline man on concrete paving and the like, sandblast man, laser beam man, wagon drill, churn drill, air track drill, and all other similar type drills, jackhammers, and other pneumatic hammers and tampers, Gunite nozzle man, pressure grout man, screed man on asphalt, concrete saw fifteen (15) HP and over, grade checker, stringline man on electronic grade control, manhole builder, dynamite man, powder man, welder, tunnel man waterblaster-one thousand pounds per square inch (1000 psi) over, asbestos (except mechanical systems that are not being scrapped), hazardous waste removal, disposal, or any combination of these:
- (L) Mason (which shall include marble mason, marble finisher, terrazzo worker, terrazzo finisher, tile setter, and tile finisher).
- 1. Marble Mason-Terazzo Worker—The work falling within the occupational title of work description for Marble Mason-Terazzo Worker includes:
- A. The installing of marble, mosaic, venetian enamel, and terrazzo; the cutting and assembling of mosaics and art ceramics; the casting of all terrazzo on the job site; all rolling of terrazzo work;
- B. The preparing, cutting, layering, or setting of metal, composition, or wooden strips and grounds on all bedding above concrete floors or walls; and the laying and cutting of metal, strips, lath, or other reinforcement, where used in terrazzo work;
- C. The installing of cement terrazzo, magnesite terrazzo, dex-o-tex terrazzo, epoxy matrix terrazzo, exposed aggregate. Rustic or rough wash of exterior or interior of buildings. The mixturing or applying of any other kind of mixtures of plastics composed of chips or granules of marble, granite, blue stone, enamel, mother of pearl, quartz ceramic colored quartz, and all other kinds of chips or granules when mixed with cement, rubber, neoprene, vinyl, magnesium chloride, or any other resinous or chemical substances used for seamless flooring systems. The applying of binding materials when used on walls, floors, ceilings, stairs, saddles, or any other part of the interior or exterior of the building, or other work not considered a part of the building such as fountains, swimming
- D. The finishing of cement floors where additional aggregate of stone is added by spreading or sprinkling on top of the fin-

- ished base and troweled or rolled into the finish and then the surface ground by grinding machines (When no additional stone aggregate is added to the finished mixture, even though the surface may be ground, the work falls within the occupational title of work description for cement masons.); and
- E. The carving, cutting, and setting of all marble, slate, including slate backboards, stone, albereen, carrara, sanionyx, vitrolite, and similar opaque glass, scaglioa, marbleithic, and all artificial, imitation, or case marble of whatever thickness or dimension. This shall apply to all interior work, such as sanitary, decorative, and other purposes inside of buildings of every description wherever required, including all polish, honed, or sand finish.
- 2. Marble Finisher—The work falling within the occupational title of work description for Marble Finisher includes:
- A. The preparation of floors and/or walls by scraping, sweeping, grinding, and related methods to prepare surface for Marble Mason installation of construction materials on floor and/or walls; the movement of marble installation materials, tools, machines, and work devices to work areas; the erection of scaffolding and related installation structures;
- B. The movement of marble slabs for installation; the drilling of holes and the chiseling of channels in edges of marble slabs to install wall anchors, using power drill and chisel; the securing of marble anchors to studding, using and covering ends of anchors with plaster to secure anchors in place;
- C. The supply and mixture of construction materials for Marble Mason; the mixture of grout, as required, following standard formulas and using manual or machine mixing methods; the application of grout to installed marble; the movement of mixed mortar or plaster to installation area, manually or using wheelbarrow;
- D. The removal of excess grout, using wet sponge; the cleaning of installed marble surfaces, work and storage areas, installation tools, machinery, and work aids, using water and cleaning agents;
- E. The modification of mixing, material moving, grouting, polishing, and cleaning metal pieces, using a torch, spatula, and heat sensitive adhesive and filler;
- F. The removal of marble installation materials and related debris from immediate work area; the storing of marble, installation material tools, machines, and related items; and
- G. The provision of assistance to Marble Mason with the following tasks: bending or forming of wire to form metal anchors, using pliers; inserting anchors into holes of marble slab; securing anchors in



place with wooden stakes and plaster; selecting marble slab for installation following numbered sequences or drawings; grinding and polishing marble, using abrasives, chemical and/or manual, in machine grinding and/or polishing techniques, under Marble Mason's direction; the moving and positioning of marble.

- 3. Terrazzo Finisher—The work falling within the occupational title of work description for Terrazzo Finisher includes:
- A. The preparation of floors and/or walls by scraping, sweeping, grinding, and related methods to prepare surface for Terrazzo Worker installation of construction materials on floors, base, and/or walls; the moving of terrazzo installation materials, tools, machines, and work devices to area, manually or using wheelbarrow;
- B. The supply and mixture of construction materials for Terrazzo Worker; the preparation, mixture by hand, mixture by mixing machine, or transportation of premixed materials and the distribution with shovel, rake, hoe, or pail, of all kinds of concrete foundations necessary for mosaic and terrazzo work; the dumping of mixed materials that form base or top surface of terrazzo into prepared installation site, using wheelbarrow; the measuring of designated amounts of ingredients for terrazzo or grout, using graduated containers and scale, following standard formulas and specifications, and the loading of portable mixer using proper means of transport; the mixture of materials according to experience and requests from Terrazzo Worker:
- C. The spreading of marble chips or other material over fresh terrazzo surface and the pressing of the material into terrazzo by use of a roller; the application of grout finishes to surfaces of installed terrazzo: the spreading of grout across terrazzo to finish surface imperfections, using trowel; the installation of grinding stones in power grinders, using hand tools; the fine grinding and polishing of the surface of terrazzo, when grout has set, using power grinders; the application of curing agent to installed terrazzo to promote even curing, using brush or sprayer; the cutting of grooves in terrazzo stairs, using power grinder, and the filling of grooves with nonskid material:
- D. The modification of mixing, grouting, grinding, and cleaning position and the securing of moisture membrane and wire mesh prior to pouring base materials for terrazzo installation;
- E. The washing of the surface of polished terrazzo, using cleaner and water, and the application of sealer, according to manufacturer specifications, using brush; the cleaning of the installation site, and storage areas, tools, machines, and equipment; the

removal of Terrazzo Worker materials and related debris from immediate work area; and

- F. The provision of assistance to Terrazzo Worker with the following tasks: grinding surfaces of cured terrazzo; using power grinders.
- 4. Tile Setter—The work falling within the occupational title of work description for Tile Setter includes:
- A. The application of tile to floors, walls, ceilings, stair treads, promenade roof decks, garden walks, swimming pools, and all places where tiles may be used to form a finished surface for practical use, sanitary finish, or decorative purpose. (Tile includes all burned clay products, as used in the tile industry, either glazed or unglazed, all composition materials; all substitute materials in single units up to and including, fifteen inches by twenty inches by two inches (15"  $\times$  20"  $\times$  2") (except quarry tiles larger than nine inches by eleven inches (9"  $\times$  11")) and all mixtures in the form of cement, plastics, and metals that are used as a finished surface.);
- B. The cutting and shaping of tile with saws, tile cutters, and biters; and
- C. The positioning of tile and tapping it with a trowel handle to affix tile to plaster or adhesive base.
- 5. Tile Finisher—The work falling within the occupational title of work description for Tile Finisher includes:
- A. The preparation of floors and/or walls by scraping, sweeping, grinding, and related methods for Tile Setter to install construction materials on floors and walls; the movement of tiles, tile setting tools, and work devices from storage area to installation site manually or using wheelbarrow;
- B. The supply and mixture of materials for Tile Setter; the supply and mixture of construction materials for Tile Setter; the mixture of mortar and grout accordingly to standard formulas and request from Tile Setter using bucket, water hose, spatulas, and portable mixer; the modification of mixing, grouting, grinding, and cleaning procedures according to type of installation or material used; the supply to Tile Setter of mortar, using wheelbarrow and shovel; the application of grout between joints of installed tile, using grouting trowel; the application of grout; the cutting of installed tile;
- C. The removal of excess grout from tile joints with a sponge and scraping of corners and crevices with a trowel; the application of caulk, sealers, acid, steam, or related agents to caulk, seal, or clean installed tile, using various application devices and equipment;
- D. The wiping of surfaces of tile after grouting to remove grout residue and polish tile, using non-abrasive materials; the removal of Tile Setter materials and related

debris from immediate work area; the cleaning of installation site, mixing and storage tools, and equipment, using water and various cleaning tools; the storing of tile setting material machines, tools, and equipment; and

- E. The provision of assistance to Tile Setter to secure position of metal lath, wire mesh, felt paper, Dur/rock or wonderboard prior to installation of tile;
- (M) Operating Engineer (which shall include operating engineer group I, operating engineer group II, operating engineer group III, operating engineer group III-A, operating engineer group IV, and operating engineer group V)-Applies to workers who perform work falling within the occupational title of work description for operating engineer/portable and hoisting operator. monitor, and control, repair, modify, assemble, erect, oil, service each or all electrically or electronically, hydraulically, or any poweroperated equipment. This occupational title encompasses several subclassifications, with the title and work description considered in light of whether the public works project pertains to building construction or heavy/highway construction.
- 1. Building construction. The subtitles falling within the occupational title of work description for operating engineer, as applicable to building construction, are as follows:
- A. Group I—This subtitle applies to workers who operate, monitor, and control, repair, modify, assemble, erect, oil, service each or all electrically or electronically, hydraulically, or any power-operated equipment set forth as follows: crane (for example, crawler or truck); dragline-clam shell-gradall; Derrick (all types); kimmer scoop; power shovel or backhoe over one (1) cubic yard; pile driver (for example, land or floating); Whirley; mechanic and welder; hydraulic, self-propelled crane; stinger or cherry picker crane; switch boat; concrete portable plant/concrete mixer paver; cableways;
- B. Group II—This subtitle applies to workers who operate, monitor, and control, repair, modify, assemble, erect, oil, service each or all electrically or electronically, hydraulically, or any power-operated equipment set forth as follows: asphalt paver and spreader/concrete spreader; asphalt plant mixer operators; asphalt plant operator; backfillers; back hoe (under one (1) cubic yard); Barber-Green loader (similar type); blade—power, all types; boats—power; boilers; boring machine (all types, including tunnel boring); brooms-power operated (all types); concrete saw (self-propelled); chip spreader (front man); clef plane operators; combination concrete hoist and mixer such as mix or mobile; crab-power operated; crusher rock; ditching machine; dozer/dredges;

finishing machine; firemen on rigs; flex plane; floating machine; form grader; greaser; hoist operator (all types); hopper-power operated; hydra hammer (all types); Lad-A-Vator—similar type; loaders—all types, including skid-steer (for example, Bobcat); locomotives (all types); curb finishing machine; mucking machine; orange peels; pumps (all types); push cats; rollers (all types); scoops (all types except skimmer scoop); self-propelled rotary drill; air compressors (all types); side boom; siphons, jets, and jennies; welding machine; subgrader; testhole machine; throttle man tractors over fifty (50) HP; air tugger with air compressor; anchor placing barge; Ahoy force feeder loader (self-propelled); bull float; pipe cleaning/wrapping machine; conveyor; heaters. fuel fired with forced air; quadtrack; tie tamper; vibrating machine; well drilling machine; forklift (except masonry forklift);

- C. Group III—This subtitle applies to workers who operate, monitor, and control, repair, modify, assemble, erect, oil, service each or all electrically or electronically, hydraulically, or any power-operated equipment set forth as follows: tractors (under fifty (50) HP); distributor (bituminous); scissor lift; small machine (operator); mud jack; wench truck operator; pug mill operator; elevator-push button; A-frame truck; mixers; oilers;
- D. Group III-A—This subtitle applies to workers who operate, monitor, and control, repair, modify, assemble, erect, oil, service each or all electrically or electronically, hydraulically, or any power-operated equipment set forth as a masonry forklift;
- E. Group IV—This subtitle applies to workers who operate, monitor, and control, repair, modify, assemble, erect, oil, service each or all electrically or electronically, hydraulically, or any power-operated equipment set forth as a self-propelled floor sweeper; and
- F. Group V—This subtitle applies to workers who operate, monitor, and control, repair, modify, assemble, erect, oil, service each or all electrically or electronically, hydraulically, or any power-operated equipment set forth as follows: elevator—auto; air pressure oiler; air pressure engineer.
- 2. Heavy/highway construction. The subtitles falling within the occupational title of work description for operating engineer, as applicable to heavy/highway construction, are as follows:
- A. Group I—This subtitle applies to workers who operate, monitor, and control, repair, modify, assemble, erect, oil, service each or all electrically or electronically, hydraulically, or any power-operated equipment set forth as follows: asphalt finishing machine and trench; widening spreader;

asphalt plant console operator; autograder; automatic slipform paver; backhoe; blade operator (all types); boat operator (all types); boilers—two (2); central mix concrete plant operator; clamshell operator; concrete mixer paver: crane operator: Derrick or Derrick trucks; ditching machine; dozer operator; dragline operator; dredge booster pump; dredge engineman; dredge operator; drill cat with compressor mounted on cat; drilling or boring machine rotary self-propelled; highloader including skid steer (for example, Bobcat); hoisting engine—two (2) active drums; launchhammer wheel; locomotive operator-standard gauge; mechanics and welders; mucking machine; piledriver operator; Pitman crane operator; push cat operator; quadtrack; scoop operator-all types; shovel operator; sideboom cats; skimmer scoop operator; trenching machine operator; truck crane;

- B. Group II—This subtitle applies to workers who operate, monitor, and control, repair, modify, assemble, erect, oil, service each or all electrically or electronically, hydraulically, or any power-operated equipment set forth as follows: A-frame truck; asphalt hot mix silo; asphalt plant fireman, drum or boiler; asphalt plant mixer operator; asphalt plant man; asphalt roller operator; backfiller operator; Barber-Greene loader; chip spreader; concrete mixer operator, skip loader; concrete plant operator; concrete pump operator; crusher operator; dredge oiler; elevating grader operator; forklift; greaser—fleet; hoisting engine—one (1); locomotive operator—narrow gauge; multiple compactor; pavement breaker; powerbroom—self-propelled; power shield; rooter; side discharge concrete spreader; slip form finishing machine; stumpcutter machine; throttle man; tractor operator—over fifty (50) HP; winch truck;
- C. Group III—This subtitle applies to workers who operate, monitor, and control, repair, modify, assemble, erect, oil, service each or all electrically or electronically, hydraulically, or any power-operated equipment set forth as follows: boilers—one (1); chip spreader (front man); churn drill operator; clef plane operator; concrete saw operator self-propelled; curb finishing machine; distributor operator; finishing machine operator; flex plane operator; float operator; form grader operator; pugmill operator; roller operator, other than high-type asphalt; screening and washing plant operator; siphons and jets; subgrading machine operator; spreader box operator, self-propelled (not asphalt); tank car heater operator-combination boiler and booster; tractor operator fifty (50) HP or less; Ulmac, Ulric, or similar spreader; vibrating machine operator, not hand;
  - D. Group IV—This subtitle applies to

workers who operate, monitor, and control, repair, modify, assemble, erect, oil, service each or all electrically or electronically, hydraulically, or any power-operated equipment set forth as an oiler or oiler-driver (fire-man—rig; maintenance operator);

- (N) Outside- lineman, lineman operator, groundman, lineman tree trimmer, groundman tree trimmer, and any combination thereof.
- 1. Outside-lineman—Applies to workers who erect and repair transmission poles (whether built of wood, metal, or other material), fabricated metal transmission towers, outdoor substations, switch racks, or similar electrical structures, electric cables, and related auxiliary equipment for high-voltage transmission and distribution powerlines used to conduct energy between generating stations, substations, and consumers. The work (overhead and underground) falling within this occupational title of work description includes:
- A. Construction, repair, or dismantling of all overhead and underground electrical installations. The handling and operation of all equipment used to transport men, tools, and materials to and from the job site. The framing, trenching, digging, and backfilling of vaults, holes and poles, and anchors (by hand or mechanical equipment), guying, fastening to the stub-in on concrete footings or pads, assembling of the grillage, grounding of all structures, stringing overhead wire, installing underground wire, splicing, and installation of transformers;
- B. Construction and repair of highway and street lighting and traffic signal systems, cathodic protection systems, and ball field lighting systems;
- 2. Lineman operator—Operates equipment used on the outside line portion of a project. The lineman operator assists linemen in the performance of their work but does not climb or work out of any type of aerial lift equipment. The lineman operator does not perform any work that requires the use of hand tools:
- 3. Groundman—Work performed on the ground to assist the journeymen outside line construction/lineman on work not energized. Groundmen use jack hammers, air drills, shovels, picks, tamps, trenching equipment, and other such tools for excavating and/or compacting dirt or rock on the outside line portion of a project but do not use hand tools;
- 4. Lineman tree trimmer—Trimming and removal of trees, stumps, limbs, brush, and other related tasks in and around electrical systems by use of chainsaws, pruners, pole saws, and hand saws only when specifically required to provide clearance and right-of-way preparation for installation of overhead or underground high-voltage electric



utility lines, and excluding the clearance of right-of-ways related to heavy-highway construction or other public projects not directly related to the installation of electrical utility lines. Lineman tree trimmer work may be performed on the ground and in the air; and

- 5. Groundman tree trimmer—Assists the lineman tree trimmer in the performance of their work using rakes, chainsaws, chippers, and industrial mowers in and around electrical systems only when specifically required to provide clearance and right-of-way preparation for installation of overhead or underground high-voltage electric utility lines, and excluding the clearance of right-of-ways related to heavy-highway construction or other public projects not directly related to the installation of electrical utility lines. Groundman tree trimmer work is only performed on the ground;
- (O) Painter—The work falling within the occupational title of work description for painter includes:
- 1. Preparation of surfaces. The washing, cleaning, pointing, and taping of drywall, regardless of material used, and smoothing of surfaces, using sandpaper, brushes, or steel wool. The removal of old paint or other coatings from surfaces, using paint remover, scraper, wire brushing, sandblasting, water blasting, liquid steam, or by any other similar process. The filling of nail holes, cracks, and joints with putty, plaster, or other fillers;
- 2. Color matching and mixing. The application of paint, varnish, stain, enamel, lacquer, vinyl, wallpaper, and other materials of whatever kind of quality applied to walls or ceilings with paste or adhesive, using brushes, spray gun (spray painter), or paint rollers. The application of polyurethane elastomers, vinyl plastics, neoprene, resin, polyester, and epoxy as waterproofing or protective coatings to any kind of surface (except roofs) when applied with brushes, spray guns, or rollers;
- 3. Texturing and decorating. The erecting of scaffolding or setting up of ladders to perform the work above ground level. The paperhanging of walls and ceilings with decorative wall coverings made of fabric, vinyl, or paper. The preparing of the surface to be covered by applying sizing, which seals the surface and makes the covering stick better. The removal of the old covering by soaking, steaming, or applying solvents. The patching of holes and other imperfections before applying the new wall covering. The measuring of the area to be covered; the cutting of the covering into strips of the proper size, the checking of the covering for flaws and the examination of the pattern so it can be matched when the strips are hung. The preparation of paste or other adhesives according to manufacturers' directions, and the brush-

- ing or rolling it on the covering. The placing of the strips on the wall or ceiling, to match adjacent patterns. The smoothing of the strips to remove bubbles and wrinkles; the trimming of the top and bottom with a razor blade; and the painting or taping of highway striping, or both; and
- 4. Cleanup. The cleanup of tools and equipment required in connection with work falling within this occupational title;
- (P) Plumber (which shall include pipe fitter).
- 1. General Plumber—Applies to workers who install and repair domestic potable water lines, gravity waste disposal systems inside the curb or fence lines, plumbing fixtures such as: bathtubs, sinks, and toilets—and appliances such as, dishwashers and water heaters. The work falling within the occupational title of work description for plumber includes:
- A. Assembling and installing piping systems, fixtures and equipment for the transportation of domestic water and sewage. Piping systems installed in structures (for example, buildings, industrial plants) to the first Y, T, or connection located outside the building;
- B. Cutting, threading, and bending pipe. Joining pipes by use of screws, bolts, fittings, solder, welding brazing, and caulking or any other method of making joints in the plumbing industry;
- C. Assembling, installing, and repairing valves, pipe fittings, and pumps. Testing the piping system. Installing and repairing plumbing fixtures, such as sinks, bathtubs, water heaters, and water softeners; and
- D. Cutting holes in floors and walls for pipes with point and hammer, core drill, or both.
- 2. Pipe Fitter—Applies to workers who fabricate, install, and repair piping systems to include: water and waste processing systems; heating and air-conditioning systems, pneumatic controls, and pneumatic delivery systems; powerhouse and all pressurized piping systems; gas, oxygen systems; gasoline systems not for public sale. The work falling within this occupational title of work description includes:
- A. Piping systems installed in structures (for example, buildings, industrial plants, and the like);
- B. Cutting, threading, and bending pipe. Joining pipes by use of screws, bolts, fittings, solder, welding, and caulking, or any other method of making joints in the pipefitting industry;
- C. Assembling, installing, and repairing valves, pipe fittings, and pumps. Testing the piping system. Cutting holes in floors and walls for pipes with point and hammer, coredrill, or both;

- D. Installing of distribution lines (for example, water mains, sewer mains, oil and gas lines);
- E. Welding of steel pipe joints and joining pipes with screws, bolts, fittings, solder, caulking, or any other method for making joints in the industry; and
- F. Joining ductile iron and plastic pipes by using any method for making joints in the industry, when the pipe will be under pressure:
- (Q) Roofer—Applies to workers who apply and install any and all types of roofing materials, other than sheet metal. The work falling within this occupational title of work description includes:
- 1. The installation of slate and tile and all substitute materials taking the place of slate and tile used for roofing including flat or promenade slate, with necessary metal flashing to make water-tight;
- 2. The cementing in, on, or around slate and tile roofs. The laying of felt or paper beneath the slate and tile. The dressing, punching, and cutting of all roof slate or tile either by hand or machinery;
- 3. The installation of all forms of plastic, slate, slag, gravel; asphalt and composition roofing; rock asphalt mastic when used for damp and waterproofing; prepared paper; compressed paper and chemically prepared paper, and burlap with or without coating. The installation of all damp resisting preparations regardless of the method of application in or outside of building. The installation of damp courses, sheeting, or coating on foundation work and tarred roofs. The laying of the tile or brick, when laid in asphalt or pitch tar;
- 4. The installation and application of new materials used in roofing, water-proofing, encapsulation, and containment process including all forms of elastomeric or plastic (elastoplastic), or both, roofing systems, both sheet and liquid applied, whether single-ply or multi-ply. The installation of aggregates or stone, used as a ballast for inverted roofing membrane assembly, or roof of similar construction where insulation is laid over the roofing membrane. The sealing and caulking of seams and joints on these elastoplastic systems to insure water-tightness. The applying of liquid-type elastoplastic preparation for roofing, damp, or waterproofing when applied with a squeegee, trowel, roller, or spray equipment whether applied inside or outside of a building. The priming of surfaces to be roofed, damp, or waterproofed, whether done by roller, mop, swab, three- (3-) knot brush, or spray systems. The waterproofing of all types of preformed panels;
- 5. The application of all types of spray-in-place such as urethane or polyurethane, and the coatings that are

applied over them;

- 6. The application of roof insulation, when the insulation material is applied as an integral part of the roofing system, whether the insulation material is applied as the first, last, or any other layer in between:
- 7. The operation and servicing of all kettles, bulk tankers, stationary heating tankers, and other types of equipment and tools used to accomplish this work (including heating systems for the operation of the equipment); and compressors for applying roofing material components, roof and mop carts, hydraulics, tools and equipment, be it hand or power, needed to apply waterproofing, insulated, and roofing materials;
- 8. The handling, hoisting, and storing of all roofing, damp, and waterproofing materials; and
- 9. The tear-off, removal, or both, of any type of roofing, all spudding, sweeping, vacuuming, cleanup, or a combination of these, of any areas of any type where a roof is to be relaved:
- (R) Sheet Metal Worker—The work falling within the occupational title of sheet metal worker includes:
- 1. The handling, conditioning, assembling, installing, servicing, repairing, altering, and dismantling of the duct work for the heating, ventilation, and air-conditioning systems regardless of the materials used and the setting of all equipment and all supports and reinforcements in connection with the sys-
- 2. The installation of expansion and discharge valves, air filters, and water filters in heating, ventilation, and air-conditioning sys-
- 3. The testing and balancing of air-handling equipment and duct work;
- 4. The forming, rolling, drawing, stamping, or pressing of sheet metal shingles, sheet metal tile, sheet metal brick, sheet metal stone, and sheet metal lumber, when specified for use as roofing, siding, waterproofing, weather proofing, fire proofing, or for ornamental or any other purpose;
- 5. The performing of sheet metal work specified for use in connection with or incidental to steeples, domes, minarets, look outs, dormers, louvers, ridges, copings, roofing, decking, hips, valleys, gutters, outlets, roof flanges, flashings, gravel stops, leader heads, down spouts, mansards, balustrades, skylights, cornice moulding, columns, capitals, panels, pilasters, mullions, spandrils, and any and all other shapes, forms and design of sheet metal work specified for use for waterproofing, weatherproofing, fire proofing, ornamental, decorative, or display purposes, or as trim on exterior of the build-
  - 6. The installing of sheet metal ceilings

- with cornices and mouldings of plain, ornamental, enameled, glazed, or acoustic type;
- 7. The installing of side walls, wainscoting of plain, ornamental, enameled, or glazed types, including sheet metal tile;
- 8. The application of all necessary wood or metal furring, plastic, or other materials, to which they are directly applied;
- 9. The performing of sheet-metal work specified for use in connection with or incidental to direct, indirect, or other types of heating, ventilating, air-conditioning, and cooling systems (including risers, stacks, ducts, S strips, fittings, dampers, casings, recess boxes, outlets, radiator enclosures, exhausts, ventilators, frames, grisses, louvers, registers, cabinets, fans, and motors);
- 10. The air washers, filters, air brushes, housings, air-conditioning chambers;
- 11. The setting and hanging of air-conditioning units, unit heaters or air-veyor systems, and air handling systems regardless of material used;
- 12. The assembling and setting up of all cast iron parts, warm air furnace, all stoker, gas, and oil burner equipment used in connection with warm air heating, all sheet metal hoods, casings, wall stacks, smoke pipes, truck lines, cold air intake, air chambers, vent pipes, frames, registers, dampers, and regulation devices;
- 13. The installing of equipment utilized in the operation of kitchens including ranges, canopies, steam tables, work tables, dishwashers, coffee urns, soda fountains, warming closets, sinks, drainboards, garbage chutes, incinerators, and refrigerators;
- 14. The installing of tubing, pipes, and fittings, used in connection with or incidental to coppersmithing work. The installation of fume hoods, metal toilet partitions, metal lockers, plain metal shelving; and
- 15. The handling, moving, hoisting, and storing of all sheet metal materials on the job site, where power equipment and rigging are required:
- (S) Sprinkler Fitter-Applies to workers who perform the installation, adjustments, and corrections, repair, and dismantling of all fire protection and fire control systems and the installation of all fire piping for tubing, appurtenances, and equipment. The work falling within the occupational title includes: The handling and installation of all piping and appurtenances pertaining to sprinkler equipment, including both overhead and underground water mains, fire hydrants and hydrant mains, standpipes, and hose connections to the sprinkler systems, sprinkler tank heaters, air lines and thermal systems used in connection with sprinkler and alarm systems, tank and pump connections, and fire protection systems using mulsifyre, spray, water,

- fog, carbon dioxide (CO<sub>2</sub>), gas and foam and dry chemical systems; and
- (T) Truck Driver (which shall include truck control service driver, truck driver group I, truck driver group II, truck driver group III, and truck driver group IV)—The workers who perform work falling within the occupational title of work description for truck driver includes the operation, repair, and servicing of the following mechanical equipment. This occupational title encompasses several subclassifications, with the title and work description considered in light of whether the public works project pertains to building construction or heavy/highway construction.
- 1. Building construction. The subtitles falling within the occupational title of work description for truck driver, as applicable to building construction, are as follows:
- A. Truck control service driver -Applies to workers who perform work including:
- (I) The delivery, installation, and pickup of traffic control devices;
- (II) The unloading and installation of barricades, plastic channelizer drums, safety cones, and temporary flashing lights not to exceed one hundred fifteen (115) volts;
- (III) Regular periodic inspections to assure that traffic control devices are clean, clearly visible, and properly positioned. Inspection and maintenance includes replacing batteries and bulbs in lights, cleaning reflective material and lenses, and repairing or replacing damaged or missing devices when incidental to and part of a public works construction project; and
- (IV) Removal of all traffic control devices by loading them on a truck and driving them to a storage yard where they are unloaded:
- B. Group I—This subtitle applies to workers who operate, monitor, control, repair, modify, assemble, erect, oil, and service the following equipment: flat bed trucks single axle, station wagons, pick-up trucks, material trucks single axle, tank wagon single
- C. Group II—This subtitle applies to workers who operate, monitor, control, repair, modify, assemble, erect, oil, and service the following equipment: agitator and transit mix-trucks:
- D. Group III—This subtitle applies to workers who operate, monitor, control, repair, modify, assemble, erect, oil, and service the following equipment: flat bed trucks tandem axle, articulated dump trucks, material trucks tandem axle, tank wagon tandem
- E. Group IV—This subtitle applies to workers who operate, monitor, control, repair, modify, assemble, erect, oil, and service the



following equipment: semi and/or pole trailers, winch, fork and steel trucks, distributor drivers and operators, tank wagon semi-trailer, Insley wagons, dumpsters, halftracks, speedace, euclids, and other similar equipment, A-frame and Derrick trucks, float or low boy, and boom truck.

- 2. Heavy/highway construction. The subtitles falling within the occupational title work description for truck driver, as applicable to heavy/highway construction, are as follows:
- A. Truck control service driver Applies to workers who perform work including:
- (I) The delivery, installation, and pickup of traffic control devices;
- (II) The unloading and installation of barricades, plastic channelizer drums, safety cones, and temporary flashing lights not to exceed one hundred fifteen (115) volts;
- (III) Regular periodic inspections to assure that traffic control devices are clean, clearly visible, and properly positioned. Inspection and maintenance includes replacing batteries and bulbs in lights, cleaning reflective material and lenses, and repairing or replacing damaged or missing devices when incidental to and part of a public works construction project; and
- (IV) Removal of all traffic control devices by loading them on a truck and driving them to a storage yard where they are unloaded;
- B. Group I—This subtitle applies to workers who operate, monitor, control, repair, modify, assemble, erect, oil, and service the following equipment: flat bed trucks single axle, station wagons, pick-up trucks, material trucks single axle, tank wagon single axle;
- C. Group II—This subtitle applies to workers who operate, monitor, control, repair, modify, assemble, erect, oil, and service the following equipment: agitator and transit mix-trucks;
- D. Group III—This subtitle applies to workers who operate, monitor, control, repair, modify, assemble, erect, oil, and service the following equipment: flat bed trucks tandem axle, articulated dump trucks, material trucks tandem axle, tank wagon tandem axle; and
- E. Group IV—This subtitle applies to workers who operate, monitor, control, repair, modify, assemble, erect, oil, and service the following equipment: semi-and/or pole trailers, winch, fork and steel trucks, distributor drivers and operators, tank wagon semi-trailer, Insley wagons, dumpsters, half-tracks, speedace, euclids, and other similar equipment, A-frame and Derrick trucks, float or low boy, and boom truck.

16

AUTHORITY: section 290.240.2., RSMo Supp. 2018.\* Original rule filed Sept. 15, 1992, effective May 6, 1993. Emergency amendment filed April 30, 1993, effective May 10, 1993, expired Aug. 28, 1993. Amended: Filed Aug. 13, 1996, effective Feb. 28, 1997. Amended: Filed Jan. 22, 1997, effective Sept. 30, 1997. Amended: Filed June 17, 2004, effective Dec. 30, 2004. Amended: Filed Aug. 19, 2010, effective Feb. 28, 2011. Amended: Filed Aug. 9, 2012, effective Feb. 28, 2013. Emergency amendment filed Nov. 7, 2014, effective Nov. 17, 2014, expired May 15, 2015. Amended: Filed Nov. 7, 2014, effective April 30, 2015. Emergency amendment filed Nov. 21, 2018, effective Dec. 1, 2018, expired May 29, 2019. Amended: Filed Nov. 21, 2018, effective July 30, 2019.

\*Original authority: 290.240, RSMo 1957, amended 1969, 2018.

Revisor of Statutes

**Publications Constitution** 

State of Missouri

**About** 

Help / FAQ

Words ▼

1st search term

And ▼

2nd search term

3 E

**290.010.** What constitutes a day's labor. — From and after the first day of May, in the year eighteen hundred and sixty-seven, the period of eight hours shall be and constitute a legal day's work; but nothing in this section shall be so construed as to prevent parties to any contract for work, services or labor from agreeing upon a longer or shorter time. This section shall not apply to persons hired or employed by the month, nor to laborers or farm hands in the service of farmers or others engaged in agriculture.

(RSMo 1939 § 10166)

Prior revisions: 1929 § 13205; 1919 § 6766; 1909 § 7812

**CROSS REFERENCE:** 

Election, employees allowed three hours to vote, 115.639 8/28/1939

290.020. Limitation of working hours in certain industries, exception by consent of worker. — It is hereby declared to be unlawful for any person, company or corporation engaged in carrying on any kind of mining, mechanical, chemical manufacturing or smelting business, to work their employees in any mill or mills, or plants, while engaged in crushing rocks and mine products, containing mineral or ores, or engaged in separating the minerals or ores from rock and such combination with which the mineral or ores are mixed, or reducing or roasting, or refining or smelting minerals or ores, from and after the time such rocks, or combination of rocks and mine products, or minerals or ores are taken out of the mines, at such labor or industry, for a period of time longer than eight hours in a day of twenty-four hours, without their consent, and it is hereby declared that eight hours shall constitute a day of employment, for all laborers, or employees, engaged in the kind of labor or industry aforesaid.

(RSMo 1939 § 10167, A.L. 1981 H.B. 748)

Prior revisions: 1929 § 13206; 1919 § 6767; 1909 § 7813 8/28/1981

**290.030. Penalty.** — Any person or persons, company or corporation who shall violate any of the provisions of section 290.020 shall, on conviction, be fined in a sum

not less than twenty-five dollars nor more than five hundred dollars.

(RSMo 1939 § 10168)

Prior revisions: 1929 § 13207; 1919 § 6768; 1909 § 7814

8/28/1939

**290.080.** Employees paid semimonthly, exception — statement of deductions — violation, misdemeanor. — All corporations doing business in this state, and all persons operating railroads or railroad shops in this state, shall pay the wages and salaries of their employees as often as semimonthly, within sixteen days of the close of each payroll period; provided, however, that executive, administrative and professional employees, and sales people and other employees compensated in whole or in part on a commission basis, at the option of such employers, may be paid their salaries or commissions monthly. Such corporations and persons either as a part of the check, draft or other voucher paying the wages or separately, shall furnish the employee at least once a month a statement showing the total amount of deductions for the period. Any corporation or person violating this section shall be deemed guilty of a misdemeanor, and upon conviction thereof shall be fined in any sum not less than fifty dollars, nor more than five hundred dollars, for each offense.

(RSMo 1939 §§ 5080, 5081, 10176, A. 1949 S.B. 1105, A.L. 1955 p. 596)

Prior revisions: 1929 §§ 4608, 4609, 13215; 1919 §§ 9802, 9803, 6778; 1909 § 7820

**CROSS REFERENCE:** 

Wages, when to be paid, interest, priority, 430.360 8/28/1955

290.090. Factory employees paid semimonthly — amount withheld — penalty. — The employees of the operators of all manufactories, including plate glass manufactories, operated within this state shall be regularly paid in full of all wages due them at least once in every fifteen days, in lawful money, and at no pay day shall there be withheld from the earnings of any employee any sum to exceed the amount due him for his labor for five days next preceding any such pay day. Any such operator who fails and refuses to pay his employees, their agents, assigns or anyone duly authorized to collect such wages, as in this section provided, shall become immediately liable to any such employee, his agents or assigns for an amount double the sum due such employee at the time of such failure to pay the wages due, to be recovered by civil action in any court of competent jurisdiction within this state, and no employee, within the meaning of this section, shall be deemed to have waived any

right accruing to him under this section by any contract he may make contrary to the provisions hereof.

(RSMo 1939 § 10175)

Prior revisions: 1929 § 13214; 1919 § 6775; 1909 § 7817

8/28/1939

1

**290.095.** Wage subsidies, bid supplements, and rebates for employment **prohibited**, when — violation, penalty. — 1. No contractor or subcontractor may directly or indirectly receive a wage subsidy, bid supplement, or rebate for employment on a public works project if such wage subsidy, bid supplement, or rebate has the effect of reducing the wage rate paid by the employer on a given occupational title below the wage rate required to be paid for such project pursuant to sections 290.210 to 290.340.

- 2. In the event a wage subsidy, bid supplement, or rebate is lawfully provided or received under subsection 1 of this section, the entity receiving such subsidy, supplement, or rebate shall report the date and amount of such subsidy, supplement, or rebate to the public body within thirty days of receipt of payment. This disclosure report shall be a matter of public record under chapter 610.
- 3. Any employer in violation of this section shall owe to the public body double the dollar amount per hour that the wage subsidy, bid supplement, or rebate has reduced the wage rate paid by the employer below the wage rate required to be paid for such project pursuant to sections 290.210 to 290.340 for each hour that work was performed. It shall be the duty of the department to calculate the dollar amount owed to the public body under this section.

(L. 2007 S.B. 339, A.L. 2018 H.B. 1729, et al.) 8/28/2018

**290.100.** Thirty days' notice of reduction of wages, how. — Any railway, mining, express, telegraph, manufacturing or other company or corporation doing business in this state, and desiring to reduce the wages of its employees, or any of them, shall give to the employees to be affected thereby thirty days' notice thereof. Such notice may be given by posting a written or printed handbill, specifying the class of employees whose wages are to be reduced and the amount of the reduction, in a conspicuous place in or about the shops, station, office, depot or other place where said employees may be at work, or by mailing each employee a copy of said notice or handbill, and such company or corporation violating any of the provisions of this section shall forfeit and

pay each party affected thereby the sum of fifty dollars, to be recovered by civil action in the name of the injured party, with costs, before any court of competent jurisdiction.

(RSMo 1939 §§ 5066, 5067, A.L. 1943 p. 410 § 75)

Prior revisions: 1929 §§ 4590, 4591; 1919 §§ 9782, 9783; 1909 §§ 3022, 3023 8/28/1943

290.110. Payment due discharged employee — exceptions — penalty for delay. — Whenever any person, firm or corporation doing business in this state shall discharge, with or without cause, or refuse to further employ any servant or employee thereof, the unpaid wages of the servant or employee then earned at the contract rate, without abatement or deduction, shall be and become due and payable on the day of the discharge or refusal to longer employ and the servant or employee may request in writing of his foreman or the keeper of his time to have the money due him, or a valid check therefor, sent to any station or office where a regular agent is kept; and if the money or a valid check therefor, does not reach the station or office within seven days from the date it is so requested, then as a penalty for such nonpayment the wages of the servant or employee shall continue from the date of the discharge or refusal to further employ, at the same rate until paid; provided, such wages shall not continue more than sixty days. This section shall not apply in the case of an employee whose remuneration for work is based primarily on commissions and whose duties include collection of accounts, care of a stock or merchandise and similar activities and where an audit is necessary or customary in order to determine the net amount due.

(RSMo 1939 § 5082, A.L. 1943 p. 410 § 76, A.L. 1963 p. 414, A.L. 1972 H.B. 1203)

Prior revisions: 1929 § 4610; 1919 § 9804 8/28/1972

**290.120.** Employee not entitled to benefits, when. — No such servant or employee who secretes or absents himself to avoid payment to him, or refuses to receive the same when fully tendered, shall be entitled to any benefit under sections 290.110 and 290.120 for such time as he so avoids payment.

(RSMo 1939 § 5083, A.L. 1943 p. 410 § 77)

Prior revisions: 1929 § 4611; 1919 § 9805

**290.130. Action by employees for breach of employment contract.** — Any such servant or employee whose employment is for a definite period of time, and who is discharged without cause before the expiration of such time, may, in addition to the penalty prescribed by this law, have an action against any such employer for any

8/28/1943

damages he may have sustained by reason of such wrongful discharge, and such action may be joined with an action for unpaid wages and penalty.

(RSMo 1939 § 5084, A.L. 1943 p. 410 § 78)

Prior revisions: 1929 § 4612; 1919 § 9806

8/28/1943

**1** 

**290.140.** Letter of dismissal, when — failure to issue, damages — punitive damages, limitations. — 1. Whenever any employee of any corporation doing business in this state and which employs seven or more employees, who shall have been in the service of said corporation for a period of at least ninety days, shall be discharged or voluntarily quit the service of such corporation and who thereafter within a reasonable period of time, but not later than one year following the date the employee was discharged or voluntarily quit, requests in writing by certified mail to the superintendent, manager or registered agent of said corporation, with specific reference to the statute, it shall be the duty of the superintendent or manager of said corporation to issue to such employee, within forty-five days after the receipt of such request, a letter, duly signed by such superintendent or manager, setting forth the nature and character of service rendered by such employee to such corporation and the duration thereof, and truly stating for what cause, if any, such employee was discharged or voluntarily quit such service.

2. Any corporation which violates the provisions of subsection 1 of this section shall be liable for compensatory but not punitive damages but in the event that the evidence establishes that the employer did not issue the requested letter, said employer may be liable for nominal and punitive damages; but no award of punitive damages under this section shall be based upon the content of any such letter.

(RSMo 1939 § 5064, A.L. 1941 p. 330, A.L. 1982 S.B. 747)

Prior revisions: 1929 § 4588; 1919 § 9780; 1909 § 3020

**CROSS REFERENCE:** 

Employee dismissal rights, damage action, time limitation, 516.140

(1985) Actual damages in a "service letter" case are proven by showing that the plaintiff was refused employment or hindered in obtaining employment, due to the absence or inadequacy of a service letter, that the position plaintiff was refused or hindered in obtaining was actually open, and the rate of pay of that position. Gibson v. Hummel (Mo. App. E.D.), 688 S.W.2d 4.

- (1985) An award of punitive damages based on the failure to provide a service letter is improper except upon a showing of actual or legal malice. Comerio v. Beatrice Foods Co., 616 F.Supp. 1423 (D.C.Mo.).
- (1986) An employer which fails to issue the service letter within forty-five days of it being requested may be liable for punitive damages. Talbert v. Safeway Stores, Inc. 651 F.Supp. 1563 (W.D. Mo.).
- 1986) A statement that termination is due to "unsatisfactory work performance" is insufficient as a matter of law under this section. Gloria v. University of Health Sciences, 713 S.W.2d 32 (Mo. App. W.D.).
- (1987) Legal malice must be proven in order to recover punitive damages pursuant to this section and such malice must be averred generally in the petition. Willett v. Slay Warehouse Co., Inc., 735 S.W.2d 60 (Mo. App. E.D.).
- (1987) Legal malice or the deliberate failure to provide a service letter knowing that an individual has requested one perhaps may be shown in order to recover punitive damages by proving that this section was cited in the request for a service letter. Fink v. Revco Discount Drug Centers, Inc., 666 F.Supp. 1325 (W.D. Mo.).
- (1990) Letter requesting statement of reasons for employee's discharge signed only by the employee's attorney and not by the employee is not a valid request for a service letter. Zeman v. V.F. Factory Outlet, Inc., 911 F.2d 107 (8th Cir.).
- (1990) Discharged employee not entitled to actual damages for an employer's violation of service letter statute for false statements unless employee can show evidence that prospective employer saw letter and held it against employee. Employee could seek nominal damages. Prewitt v. Factory Motor Parts, Inc., 747 F.Supp. 560 (W.D. Mo.). 8/28/1982
- 290.145. Discrimination, refusal to hire or discharge employee for alcohol or tobacco use not during working hours, prohibited, exception not cause for legal actions. It shall be an improper employment practice for an employer to refuse to hire, or to discharge, any individual, or to otherwise disadvantage any individual, with respect to compensation, terms or conditions of employment because the individual uses lawful alcohol or tobacco products off the premises of the employer during hours such individual is not working for the employer, unless such use interferes with the duties and performance of the employee, the employee's coworkers, or the overall operation of the employer's business; except that, nothing in this section shall prohibit an employer from providing or contracting for health insurance benefits at a reduced premium rate or at a reduced deductible level for employees who do not smoke or use

tobacco products. Religious organizations and church-operated institutions, and notfor-profit organizations whose principal business is health care promotion shall be exempt from the provisions of this section. The provisions of this section shall not be deemed to create a cause of action for injunctive relief, damages or other relief.

(L. 1992 S.B. 509, et al. § 6, A.L. 2005 H.B. 596, A.L. 2006 S.B. 567 & 792) 8/28/2006

- 290.152. Employer response to request for information about current or former employee, contents, requirements, civil immunity, when. 1. As used in this section, the following terms shall mean:
- (1) "Employer", any individual, organization, partnership, political subdivision, corporation or other legal entity which has or had in the entity's employ one or more individuals performing services for the entity within this state;
- (2) "Prospective employer", any employer, as defined in this subsection, to which an individual has made application for employment, either oral or written, or forwarded a resume or other correspondence expressing an interest in employment.
  - 2. An employer may:
- (1) Respond in writing to a written request concerning a current or former employee from an entity or person which the employer reasonably believes to be a prospective employer of such employee; and
- (2) Disclose the nature and character of service rendered by such employee to such employer and the duration thereof; and
- (3) Truly state for what cause, if any, such employee was discharged or voluntarily quit such service. The provisions of this section shall apply regardless of whether the employee becomes employed by the prospective employer prior to receipt of the former employer's written response. The information provided pursuant to this section shall be consistent with the content of any service letter provided pursuant to section 290.140 for the same employee.
- 3. The employer shall send a copy of any letter provided pursuant to subsection 2 of this section to the current employee or former employee at the employee's last known address. The current or former employee may request from the employer a copy of the letter provided pursuant to subsection 2 of this section for up to one year following the date of such letter.
- 4. For purposes of this section, an employer shall be immune from civil liability for any response made pursuant to this section or for any consequences of such response,

unless such response was false and made with knowledge that it was false or with reckless disregard for whether such response was true or false.

- 5. Any employer who violates the provisions of subsection 2 of this section shall be liable for compensatory damages but not punitive damages.
- 6. Any letter issued pursuant to this section shall not be admitted as evidence in an unemployment compensation claim.

(L. 1999 S.B. 32) 8/28/1999

- **290.210. Definitions.** As used in sections 290.210 to 290.340, unless the context indicates otherwise, the following terms shall mean:
- (1) "Collective bargaining agreement", any written agreement or understanding between an employer or employer association and a labor organization or union which is the exclusive bargaining representative of the employer's or employer association's employees pursuant to the terms of the National Labor Relations Act and which agreement or understanding or predecessor agreement or understanding has been used to determine an occupational title wage rate;
- (2) "Construction", construction, reconstruction, improvement, enlargement, alteration, painting and decorating, or major repair;
  - (3) "Department", the department of labor and industrial relations;
- (4) "Labor organization" or "union", any entity which has been designated pursuant to the terms of the National Labor Relations Act as the exclusive bargaining representative of employees of employers engaged in the construction industry, which entity or affiliated entity has ever had a collective bargaining agreement which determined an occupational title wage rate;
- (5) "Locality", the county where the physical work upon public works is performed;
- (6) "Maintenance work", the repair, but not the replacement, of existing facilities when the size, type or extent of the existing facilities is not thereby changed or increased;
- (7) "Prevailing hourly rate of wages" or "prevailing wage rate", the wages paid generally, to workers engaged in work of a similar character in the locality in which the public works is being performed, including the basic hourly rate of pay and the amount of the rate of contributions irrevocably made to a fund, plan or program, and the amount of the rate of costs to the contractor or subcontractor which may be

reasonably anticipated in providing benefits to workers and mechanics pursuant to an enforceable commitment to carry out a financially responsible plan or program which was communicated in writing to the workmen affected, for medical or hospital care, pensions on retirement or death, compensation for injuries or illness resulting from occupational activity, or insurance to provide any of the foregoing, for unemployment benefits, life insurance, disability and sickness insurance, accident insurance, for vacation and holiday pay, for defraying costs of apprenticeship or other similar programs, or for other bona fide fringe benefits, but only where the contractor or subcontractor is not required by other federal or state law to provide any of the benefits; provided, that the obligation of a contractor or subcontractor to make payment in accordance with the prevailing wage determinations of the department, insofar as sections 290.210 to 290.340 are concerned, may be discharged by the making of payments in cash, by the making of irrevocable contributions by the assumption of an enforceable commitment to bear the costs of a plan or program as provided herein, or any combination thereof, where the aggregate of such payments, contributions and costs is not less than the rate of pay plus the other amounts as provided herein;

- (8) "Public body", the state of Missouri or any officer, official, authority, board or commission of the state, or other political subdivision thereof, or any institution supported in whole or in part by public funds;
- (9) "Public works", all fixed works constructed for public use or benefit or paid for wholly or in part out of public funds. It also includes any work done directly by any public utility company when performed by it pursuant to the order of the public service commission or other public authority whether or not it be done under public supervision or direction or paid for wholly or in part out of public funds when let to contract by said utility. It does not include any work done for or by any drainage or levee district;
- (10) "Public works contracting minimum wage", the wage rate determined by the department pursuant to section 290.257;
  - (11) "Workers", laborers and mechanics.

(L. 1957 p. 574 § 1, A.L. 1965 p. 438, A.L. 1969 S.B. 142, A.L. 2013 H.B. 34, A.L. 2018 H.B. 1729, et al.)

(1981) Industrial development projects are not subject to the Prevailing Wage Act unless the projects constitute "public works" and involve workmen employed by or on behalf of a public body engaged in public works. State ex rel. Ashcroft v. City of Sedalia (Mo. App. W.D.), 629 S.W.2d 578.

8/28/2018

**290.220. Policy declared.** — It is hereby declared to be the policy of the state of Missouri that a wage of no less than the prevailing hourly rate of wages for work of a similar character in the locality in which the work is performed or the public works contracting minimum wage, whichever is applicable, shall be paid to all workers employed by or on behalf of any public body engaged in public works, exclusive of maintenance work.

(L. 1957 p. 574 § 2, A.L. 2018 H.B. 1729, et al.) 8/28/2018

- 290.230. Prevailing wage rates required on construction of public works who is deemed employed upon public works inapplicability of prevailing wage, when.
- -1. (1) Except as otherwise provided in this section, not less than the prevailing hourly rate of wages for work of a similar character in the locality in which the work is performed or the public works contracting minimum wage, whichever is applicable, shall be paid to all workers employed by or on behalf of any public body engaged in the construction of public works, exclusive of maintenance work.
- (2) For all work performed on a Sunday or a holiday, not less than twice the prevailing hourly rate of wages for work of a similar character in the locality in which the work is performed or the public works contracting minimum wage, whichever is applicable, shall be paid to all workers employed by or on behalf of any public body engaged in the construction of public works, exclusive of maintenance work. For purposes of this subdivision, "holiday" shall include each of the following:
  - (a) January first;
  - (b) The last Monday in May;
  - (c) July fourth;
  - (d) The first Monday in September;
  - (e) November eleventh;
  - (f) The fourth Thursday in November; and
  - (g) December twenty-fifth;

If any holiday falls on a Sunday, the following Monday shall be considered a holiday.

(3) For all overtime work performed, not less than one and one-half the prevailing hourly rate of wages for work of a similar character in the locality in which the work is

performed or the public works contracting minimum wage, whichever is applicable, shall be paid to all workers employed by or on behalf of any public body engaged in the construction of public works, exclusive of maintenance work or contractual obligation. For purposes of this subdivision, "overtime work" shall include work that exceeds ten hours in one day and work in excess of forty hours in one calendar week; and

- (4) A thirty-minute lunch period on each calendar day shall be allowed for each worker on a public works project, provided that such time shall not be considered as time worked.
- 2. Only workers that are directly employed by contractors or subcontractors in actual construction work on the site of the building or construction job shall be deemed to be employed upon public works.
- 3. Any worker who agrees in writing to volunteer his or her labor without pay shall not be deemed to be employed upon public works, and shall not be entitled to the wage rates required pursuant to sections 290.210 to 290.340. For the purposes of this section, the term "worker who agrees in writing to volunteer his or her labor without pay" shall mean a worker who volunteers his or her labor without any promise of benefit or remuneration for such voluntary activity, and who is not a prisoner in any jail or prison facility and who is not performing community service pursuant to disposition of a criminal case against him or her, and is not otherwise employed for compensation at any time in the construction or maintenance work on the same public works for which the worker is a volunteer. Under no circumstances may an employer or a public body force, compel or otherwise intimidate a worker into performing work otherwise paid at a prevailing wage rate or at a public works contracting minimum wage rate as a volunteer.
- 4. When the hauling of materials or equipment includes some phase of construction other than the mere transportation to the site of the construction, workers engaged in this dual capacity shall be deemed employed directly on public works.
- 5. (1) The provisions of sections 290.210 to 290.340 shall not apply to the construction of public works for which either the engineer's estimate or the bid accepted by the public body for the total project cost is in the amount of seventy-five thousand dollars or less.
- (2) The total project cost shall be based upon the entire project and not individual projects within a larger project.

- (3) The total project cost shall include the value of work performed on the project by every person paid by a contractor or subcontractor for that person's work on the project. The total project cost shall additionally include all materials and supplies purchased for the project.
- 6. A public body shall not divide a project into multiple contracts for the purpose of lowering the total project cost below the threshold described in subsection 5 of this section.
- 7. For any public works project for which either the engineer's estimate or the bid accepted by the public body for the total project cost is in the amount of seventy-five thousand dollars or less that becomes subject to a change order that increases the total project cost in excess of seventy-five thousand dollars, the provisions of sections 290.210 to 290.340 shall apply only to that portion of the project that was in excess of seventy-five thousand dollars.
- 8. Notwithstanding any provision of law to the contrary, for the purposes of construction of public works for which either the engineer's estimate or the bid accepted by the public body for the total project cost is in the amount of ten thousand dollars or less for all occupational titles, public bodies shall be exempt from any law requiring the use of competitive bids.

(L. 1957 p. 574 § 3, A.L. 2014 H.B. 1594, A.L. 2018 H.B. 1729, et al.) 8/28/2018

- 290.235. On-the-job training periods, use of entry-level workers and apprentices wages aggregate limit. 1. Employers may use entry-level workers and federally registered apprentices for on-the-job training periods. The wage rate for on-the-job training workers shall be equal to fifty percent of the applicable wage rate for a journeyman worker under the appropriate occupational title for a specific locality.
- 2. The combined total of entry-level workers and federally registered apprentices shall not exceed a one-to-one ratio with the number of journeyman workers in any occupational title on a public works project subject to sections 290.210 to 290.340.

(L. 2018 H.B. 1729, et al.) 8/28/2018

**290.240. Department inquiry into complaints** — **rulemaking authority.** — 1. The department shall inquire diligently into complaints regarding any violation of sections 290.210 to 290.340, shall institute actions for penalties herein prescribed, and shall enforce generally the provisions of sections 290.210 to 290.340. Complaints regarding any violation of sections 290.210 to 290.340 shall be filed with the department. The

following interested parties are the only parties allowed to file such complaints with the department:

- (1) Any decision-making public servant for a public body for which a public works project is being performed, if the complaint is against the contractor or subcontractor for the project;
- (2) Any contractor, if the complaint is against his or her subcontractor for work performed on behalf of a public body;
- (3) Any subcontractor, if the complaint is against his or her contractor for work performed on behalf of a public body; and
- (4) Any worker who alleges a violation of his or her rights under sections 290.210 to 290.340.
- 2. The department may establish rules and regulations for the purpose of carrying out the provisions of sections 290.210 to 290.340.

(L. 1957 p. 574 § 6, A.L. 1969 S.B. 142, A.L. 2018 H.B. 1729, et al.) 8/28/2018

290.250. Applicable wage rates, incorporation into contracts — failure to pay, penalty - complaints of violation, public body or prime contractor to withhold payment — determination of a violation, investigation required — employer's right to dispute — enforcement proceeding permitted, when. — 1. Every public body authorized to contract for or construct public works before advertising for bids or undertaking such construction shall request the department to determine the applicable wage rates in the locality where the work is to be performed. The department shall determine the applicable wage rates in the locality in which the work is to be performed as provided in section 290.257. Such determination or schedule of the wage rates shall be attached to and made a part of the specifications for the work. The public body shall then specify in the resolution or ordinance and in the call for bids for the contract the wage rates in the locality needed to execute the contract. The contractor to whom the contract is awarded and any subcontractor under the contractor shall pay not less than the specified wage rates to all workers employed by them in the execution of the contract. The public body awarding the contract shall cause to be inserted in the contract a stipulation to the effect that not less than the specified wage rates shall be paid to all workers performing work under the contract. The contractor shall forfeit as a penalty to the public body on whose behalf the contract is made or awarded one hundred dollars for each worker employed, for each calendar day, or portion thereof, such worker is paid less than the specified wage

rates for any work done under the contract, by the contractor or by any subcontractor under the contractor, and the public body awarding the contract shall cause to be inserted in the contract a stipulation to this effect. The public body awarding the contract, and its agents and officers, shall take cognizance of all complaints of all violations of the provisions of sections 290.210 to 290.340 committed in the course of the execution of the contract, and, when making payments to the contractor becoming due under the contract, shall withhold and retain therefrom all sums and amounts due and owing as a result of any violation of sections 290.210 to 290.340. Any contractor may withhold from any subcontractor sufficient sums to cover any penalties withheld by the awarding public body on account of the subcontractor's failure to comply with the terms of sections 290.210 to 290.340, and if payment has already been made, the contractor may recover from the subcontractor the amount of the penalty in a suit at law.

- 2. In determining whether a violation of sections 290.210 to 290.340 has occurred, and whether a penalty shall be imposed pursuant to subsection 1 of this section, the department shall investigate any complaint made by an interested party listed under section 290.240. Upon completing such investigation, the department shall notify the employer of its findings. If the department concludes that a violation of sections 290.210 to 290.340 has occurred and a penalty may be due, the department shall notify the employer of such finding by providing a notice of penalty to the employer. Such penalty shall not be due until forty-five days after the date of the notice of the penalty.
- 3. The employer shall have the right to dispute such notice of penalty in writing to the department within forty-five days of the date of the notice. Upon receipt of this written notice of dispute, the department shall notify the employer of the right to resolve such dispute through arbitration. The state and the employer shall submit to an arbitration process to be established by the department by rule, and in conformance with the guidelines and rules of the American Arbitration Association or other arbitration process mutually agreed upon by the employer and the state. If at any time prior to the department pursuing an enforcement action to enforce the monetary penalty provisions of subsection 1 of this section against the employer, the employer pays the back wages as determined by either the department or the arbitrator, the department shall be precluded from initiating any enforcement action to impose the monetary penalty provisions of subsection 1 of this section.
- 4. If the employer fails to pay all wages due as determined by the arbitrator within forty-five days following the conclusion of the arbitration process, or if the employer fails to exercise the right to seek arbitration, the department may then pursue an

enforcement action to enforce the monetary penalty provisions of subsection 1 of this section against the employer. If the court orders payment of the penalties as prescribed in subsection 1 of this section, the department shall be entitled to recover its actual cost of enforcement from such penalty amount.

- 5. Nothing in this section shall be interpreted as precluding an action for enforcement filed by an aggrieved employee as otherwise provided in law.
- (L. 1957 p. 574 § 4, A.L. 1969 S.B. 142, A.L. 2007 S.B. 339, A.L. 2018 H.B. 1729, et al.) 8/28/2018
- 290.257. Determination of prevailing wage annual calculation final determination, when occupational titles, applicability. 1. (1) In determining the prevailing wage rate, the department shall accept and consider information submitted in either paper or electronic format regarding local wage rates for construction projects that occurred during the year preceding the annual wage order to be issued, provided that information regarding local wage rates for entry-level workers and federally registered apprentices shall not be considered.
- (2) (a) The prevailing wage rate for each occupational title shall be equal to the weighted average wage for that occupational title.
  - (b) For purposes of this subdivision, the following terms shall mean:
- a. "Reported wage sum", for each occupational title, the sum of every product of each reported wage rate, which shall include fringe benefits, multiplied by the total number of reportable hours at such wage rate; and
- b. "Weighted average wage", the reported wage sum for each occupational title divided by the total number of reportable hours for that occupational title.
- 2. The department shall annually calculate the public works contracting minimum wage in each locality. The public works contracting minimum wage shall be equal to one hundred twenty percent of the average hourly wage in a particular locality, as determined by the Missouri economic research and information center within the department of economic development, or any successor agency.
- 3. A final determination of the prevailing hourly rate of wages and the public works contracting minimum wage applicable to every locality to be contained in an annual wage order shall be made annually on or before July 1, 2019, and July first of each year thereafter. The wage order shall remain in effect until superseded by a new annual wage order. The department shall, by March 10, 2019, and March tenth of each year thereafter, make an initial determination of the prevailing wage rate for each

occupational title within the locality as well as an initial determination as to the public works contracting minimum wage. Objections may be filed as to any initial determination as provided in section 290.262.

- 4. (1) If the total number of reportable hours that are paid pursuant to a collective bargaining agreement and the total number of reportable hours that are not paid pursuant to a collective bargaining agreement equal or exceed, in the aggregate, one thousand hours for any particular occupational title within a locality, workers engaged in that occupational title in such locality shall be paid the prevailing wage rate determined by the department pursuant to this section.
- (2) If the total number of reportable hours that are paid pursuant to a collective bargaining agreement and the total number of reportable hours that are not paid pursuant to a collective bargaining agreement do not equal or exceed, in the aggregate, one thousand hours for any particular occupational title within a locality, workers engaged in that occupational title in such locality shall be paid the public works contracting minimum wage.
- 5. For purposes of this section, the term "reportable hours" shall mean hours reported by a contractor for work performed under such contractor in a particular occupational title within a particular locality.
- 6. (1) The different types of occupational titles to which sections 290.210 to 290.340 shall apply shall be limited to, and shall include, all of the following:
  - (a) Asbestos worker;
  - (b) Boilermaker;
  - (c) Bricklayer;
- (d) Carpenter, which shall include pile driver, millwright, lather, and linoleum layer;
  - (e) Cement mason, which shall include plasterer;
  - (f) Communications technician;
  - (g) Electrician;
  - (h) Elevator constructor;
  - (i) Glazier;
  - (j) Ironworker;
- (k) General laborer, including first semi-skilled laborer and second semi-skilled laborer;

- (l) Mason, which shall include marble mason, marble finisher, terrazzo worker, terrazzo finisher, tile setter, and tile finisher;
- (m) Operating engineer, which shall include operating engineer group one, operating engineer group two, operating engineer group three, operating engineer group four, and operating engineer group five;
- (n) Outside lineman, lineman operator, groundman, lineman tree trimmer, groundman tree trimmer, and any combination thereof;
  - (o) Painter;
  - (p) Plumber, which shall include pipefitter;
  - (q) Roofer;
  - (r) Sheet metal worker;
  - (s) Sprinkler fitter; and
- (t) Truck driver, which shall include truck control service driver, truck driver group one, truck driver group two, truck driver group three, and truck driver group four.
- (2) Each occupational title listed in subdivision (1) of this subsection shall have the same meaning and description as given to such occupational title in 8 CSR 30-3.060.

(L. 2018 H.B. 1729, et al.) 8/28/2018

290.260. Determination of hourly rate for heavy and highway construction work, when made, where filed, objections, hearing, determination. — 1. The department, as it deems necessary, shall from time to time investigate and determine the prevailing hourly rate of wages for heavy and highway construction work in the localities. In doing so, the department shall accept and consider information regarding local wage rates that is submitted in either paper or electronic formats. A determination applicable to every locality to be contained in a general wage order shall be made annually on or before July first of each year for the Missouri state highways and transportation commission and shall remain in effect until superseded by a new general wage order. In determining prevailing rates, the department shall ascertain and consider the applicable wage rates established by collective bargaining agreements, if any, and the rates that are paid generally within the locality.

2. A certified copy of the determination so made shall be filed immediately with the secretary of state and with the department in Jefferson City. Copies shall be supplied by the department to all persons requesting them within ten days after the filing.

- 3. At any time within thirty days after the certified copies of the determinations have been filed with the secretary of state and the department, any person who is affected thereby may object in writing to the determination or the part thereof that he deems objectionable by filing a written notice with the department, stating the specific grounds of the objection.
- 4. Within thirty days of the receipt of the objection, the department shall set a date for a hearing on the objection. The date for the hearing shall be within sixty days of the receipt of the objection. Written notice of the time and place of the hearing shall be given to the objectors at least ten days prior to the date set for the hearing.
- 5. The department at its discretion may hear each written objection separately or consolidate for hearing any two or more written objections. At the hearing the department shall first introduce in evidence the investigation it instituted and the other facts which were considered at the time of the original determination which formed the basis for its determination. The department, or the objector, or any interested party, thereafter may introduce any evidence that is material to the issues.
- 6. Within twenty days of the conclusion of the hearing, the department must rule on the written objection and make the final determination that it believes the evidence warrants. Immediately, the department shall file a certified copy of its final determination with the secretary of state and with the department and shall serve a copy of the final determination on all parties to the proceedings by personal service or by registered mail.
- 7. This final decision of the department of the prevailing wages in the locality is subject to review in accordance with the provisions of chapter 536. Any person affected, whether or not the person participated in the proceedings resulting in the final determination, may have the decision of the department reviewed. The filing of the final determination with the secretary of state shall be considered a service of the final determination on persons not participating in the administrative proceedings resulting in the final determination.
- 8. At any time before trial any person affected by the final determination of the department may intervene in the proceedings to review under chapter 536 and be made a party to the proceedings.
- 9. All proceedings in any court affecting a determination of the department under the provisions of sections 290.210 to 290.340 shall have priority in hearing and determination over all other civil proceedings pending in the court, except election contests.

(L. 1957 p. 574 § 8, A.L. 1965 p. 95, A.L. 1969 S.B. 142, A.L. 2013 H.B. 34)

(1962) The function of the court in reviewing decision of industrial commission fixing hourly wage rate is to decide if the determination was authorized by law and supported by competent and substantial evidence upon the whole record. United Bro. of Carpenters, etc. v. Industrial Commission (A.), 363 S.W.2d 82.

- **290.262.** Determination of hourly rate, certification objections, hearings final determination notice to department by public body, when. 1. A certified copy of any initial wage determinations made pursuant to section 290.257 shall be filed immediately with the secretary of state and with the department in Jefferson City. Copies shall be supplied by the department to all persons requesting them within ten days after the filing.
- 2. At any time within thirty days after the certified copies of the determinations have been filed with the secretary of state and the department, any person who is affected thereby may object in writing to a determination or a part thereof that he or she deems objectionable by filing a written notice with the department, stating the specific grounds of the objection. If no objection is filed, the determination is final after thirty days.
- 3. After the receipt of the objection, the department shall set a date for a hearing on the objection. The date for the hearing shall be within sixty days of the receipt of the objection. Written notice of the time and place of the hearing shall be given to the objectors at least ten days prior to the date set for the hearing.
- 4. The department at its discretion may hear each written objection separately or consolidate for hearing any two or more written objections. At the hearing the department shall first introduce in evidence the investigation it instituted and the other facts which were considered at the time of the original determination which formed the basis for its determination. The department, or the objector, or any interested party, thereafter may introduce any evidence that is material to the issues.
- 5. Within twenty days of the conclusion of the hearing, the department shall rule on the written objection and make the final determination that it believes the evidence warrants. Immediately, the department shall file a certified copy of its final determination with the secretary of state and with the department and shall serve a copy of the final determination on all parties to the proceedings by personal service or by registered mail.

- 6. This final decision of the department of the prevailing wages in the locality for each occupational title is subject to review in accordance with the provisions of chapter 536. Any person affected, whether or not the person participated in the proceedings resulting in the final determination, may have the decision of the department reviewed. The filing of the final determination with the secretary of state shall be considered a service of the final determination on persons not participating in the administrative proceedings resulting in the final determination.
- 7. At any time before trial any person affected by the final determination of the department may intervene in the proceedings to review under chapter 536 and be made a party to the proceedings.
- 8. Any annual wage order made for a particular occupational title in a locality, that is based on the number of hours worked under a collective bargaining agreement, may be altered once each year, as provided in this subsection. The prevailing wage for each such occupational title may be adjusted on the anniversary date of any collective bargaining agreement which covers all persons in that particular occupational title in the locality in accordance with any annual incremental wage increases set in the collective bargaining agreement. If the prevailing wage for an occupational title is adjusted pursuant to this subsection, the employee's representative or employer in regard to such collective bargaining agreement shall notify the department of this adjustment, including the effective date of the adjustment. The adjusted prevailing wage shall be in effect until the next final annual wage order is issued pursuant to this section. The wage rates for any particular job, contracted and commenced within sixty days of the contract date, which were set as a result of the annual or revised wage order, shall remain in effect for the duration of that particular job.
- 9. In addition to all other reporting requirements of sections 290.210 to 290.340, each public body which is awarding a contract for a public works project shall, prior to beginning of any work on such public works project, notify the department, on a form prescribed by the department, of the scope of the work to be done, the various types of craftsmen who will be needed on the project, and the date work will commence on the project.

(L. 1993 H.B. 638, A.L. 2013 H.B. 34, A.L. 2018 H.B. 1729, et al.) 8/28/2018

**290.263.** Wage rates to equal or exceed federal minimum wage. — The wage rates required to be paid to workers upon public works pursuant to sections 290.210 to 290.340 shall not be less than the minimum wage specified under Section 6(a)(1) of the Fair Labor Standards Act of 1938, as amended.

(L. 1969 S.B. 142, A.L. 2018 H.B. 1729, et al.) 8/28/2018

290.265. Wage rates posted, where. — A clearly legible statement of all wage rates required to be paid to all workers employed in order to execute the contract and employed on the construction of the public works shall be kept posted in a prominent and easily accessible place at the site thereof by each contractor and subcontractor engaged in the public works projects under sections 290.210 to 290.340 and such notice shall remain posted during the full time that any such worker shall be employed on the public works.

(L. 1969 S.B. 142, A.L. 2018 H.B. 1729, et al.) 8/28/2018

290.270. Declaration as to wages final — maximum wages and hours not limited.

— The finding of the department ascertaining and declaring the prevailing hourly rate of wages and the public works contracting minimum wage shall be final for the locality, unless reviewed under the provisions of sections 290.210 to 290.340. Nothing in sections 290.210 to 290.340, however, shall be construed to prohibit the payment to any worker employed on any public work of more than the prevailing hourly rate of wages or the public works contracting minimum wage. Nothing in sections 290.210 to 290.340 shall be construed to limit the hours of work which may be performed by any worker in any particular period of time.

(L. 1957 p. 574 § 7, A.L. 1969 S.B. 142, A.L. 2018 H.B. 1729, et al.) 8/28/2018

290.280. Administration of oaths — subpoenas — enforcement of subpoenas. — The authorized representative of the department may administer oaths, take or cause to be taken the depositions of witnesses, and require by subpoena the attendance and testimony of witnesses and the production of all books, records, and other evidence relative to any matter under investigation or hearing. The subpoena shall be signed and issued by the department's authorized representative. In case of failure of any person to comply with any subpoena lawfully issued under this section, or on the refusal of any witness to produce evidence or to testify to any matter regarding which he may be lawfully interrogated, the authorized representative of the department may proceed to enforce obedience to the subpoenas in the manner provided by section 536.077 for administrative agencies. The authorized representative of the department shall have the power to certify to official acts.

(L. 1957 p. 574 § 9, A.L. 1961 p. 438)

8/28/1961

- 290.290. Contractor's payroll records, contents affidavit of compliance required signs on motor vehicles and equipment, requirements temporary stationary sign, when exception. 1. The contractor and each subcontractor engaged in any construction of public works shall keep full and accurate records clearly indicating the names, occupations and crafts of every worker employed by them in connection with the public work together with an accurate record of the number of hours worked by each worker and the actual wages paid therefor. The payroll records required to be so kept shall be open to inspection by any authorized representative of the contracting public body or of the department at any reasonable time and as often as may be necessary and such records shall not be destroyed or removed from the state for the period of one year following the completion of the public work in connection with which the records are made.
- 2. Each contractor and subcontractor shall file with the contracting public body upon completion of the public work and prior to final payment therefor an affidavit stating that he or she had fully complied with the provisions and requirements of sections 290.210 to 290.340, and no public body shall be authorized to make final payment until such affidavit is filed therewith in proper form and order.
- 3. Each contractor and subcontractor engaged in any construction of public works shall have its name, acceptable abbreviation or recognizable logo and the name of the city and state of the mailing address of the principal office of the company, on each motor vehicle and motorized self-propelled piece of equipment which is used in connection with such public works project during the time the contractor or subcontractor is engaged on such project. The sign shall be legible from a distance of twenty feet but the size of the lettering need not be larger than two inches. In cases where equipment is leased or where affixing a legible sign to the equipment is impractical, the contractor may place a temporary stationary sign, with the information required pursuant to this subsection, at the main entrance of the construction project in place of affixing the required information on the equipment so long as such sign is not in violation of any state or federal statute, rule or regulation. Motor vehicles which are required to have similar information affixed thereto pursuant to requirements of a regulatory agency of the state or federal government are exempt from the provisions of this subsection.
- 4. The provisions of subsection 3 of this section shall not apply to construction of public works for which the contract awarded is in the amount of two hundred fifty thousand dollars or less.

8/28/2018

(L. 1957 p. 574 § 5, A.L. 1969 S.B. 142, A.L. 1993 H.B. 416 & 417, A.L. 2018 H.B. 1729, et al.)

290.300. Actions for wages by worker authorized. — Any worker employed by the contractor or by any subcontractor under the contractor who shall be paid for his or her services in a sum less than the stipulated rates for work done under the contract, shall have a right of action for double whatever difference there may be between the amount so paid and the rates provided by the contract together with a reasonable attorney's fee to be determined by the court, and an action brought to recover same shall be deemed to be a suit for wages, and any and all judgments entered therein shall have the same force and effect as other judgments for wages.

(L. 1957 p. 574 § 10, A.L. 1969 S.B. 142, A.L. 2018 H.B. 1729, et al.) 8/28/2018

290.305. Rebates by workers prohibited, exception. — No person, firm or corporation shall violate the wage provisions of any contract contemplated in sections 290.210 to 290.340 or suffer or require any employee to work for less than the rate of wages so fixed, or violate any of the provisions contained in sections 290.210 to 290.340. Where workers are employed and their rate of wages has been determined as provided in sections 290.210 to 290.340, no person, either on his or her behalf or for any other person, shall request, demand or receive, either before or after such worker is engaged, that such worker pay back, return, donate, contribute, or give any part or all of said worker's wages, salary, or thing of value, to any person, upon the statement, representation, or understanding that failure to comply with such request or demand will prevent such worker from procuring or retaining employment, and no person shall, directly or indirectly, pay, request or authorize any other person to violate this section. This section shall not apply to any agent or representative of a duly constituted labor organization acting in the collection of dues or assessments of such organization.

(L. 1969 S.B. 142, A.L. 2018 H.B. 1729, et al.) 8/28/2018

290.315. Deductions from wages, agreement to be written, approval of public body required. — All contractors and subcontractors subject to sections 290.210 to 290.340 shall make full payment of the required wages in legal tender, without any deduction for food, sleeping accommodations, transportation, use of small tools, or any other thing of any kind or description. This section shall not apply where the employer and employee enter into an agreement in writing at the beginning of said

term of employment covering deductions for food, sleeping accommodations, or other similar items, provided such agreement is submitted by the employer to the public body awarding the contract and the same is approved by such public body as fair and reasonable.

(L. 1969 S.B. 142, A.L. 2018 H.B. 1729, et al.) 8/28/2018

**290.320.** Advertising for bids before wage rates are determined prohibited. — No public body, officer, official, member, agent or representative authorized to contract for public works shall fail, before advertising for bids or contracting for such construction, to have the department determine the wage rates in the locality where the work is to be performed as provided in sections 290.210 to 290.340.

(L. 1969 S.B. 142, A.L. 2018 H.B. 1729, et al.) 8/28/2018

290.325. Awarding contract or payment without wage rate determination prohibited. — No public body, officer, official, member, agent or representative thereof authorized to contract for public works shall award a contract for the construction of such improvement or disburse any funds on account of the construction of such public improvement, unless such public body has first had the department determine the rates of wages required to be paid in the locality where the work is to be performed and such determination has been made a part of the specifications and contract for such public works.

(L. 1969 S.B. 142, A.L. 2018 H.B. 1729, et al.) 8/28/2018

290.330. Convicted violators of sections 290.210 to 290.340 listed, effect of. — The department after investigation, upon complaint made by an interested party listed under section 290.240 or upon its own initiative, shall file with the secretary of state a list of the contractors and subcontractors who it finds have been prosecuted and convicted for violations of sections 290.210 to 290.340 and such contractor or subcontractor, or simulations thereof, shall be prohibited from contracting directly or indirectly with any public body for the construction of any public works or from performing any work on the same as a contractor or subcontractor for a period of one year from the date of the first conviction for such violation and for a period of three years from the date of each subsequent violation and conviction thereof. No public body shall award a contract for a public works to any contractor or subcontractor, or simulation thereof, during the time that its name appears on said list. The filing of the

notice of conviction with the secretary of state shall be notice to all public bodies and their officers, officials, members, agents and representatives.

(L. 1969 S.B. 142, A.L. 2018 H.B. 1729, et al.) 8/28/2018

290.335. Notice of violation, failure to comply, attorney general shall sue, **injunctive relief authorized.** — If it is found that a public body, contractor or subcontractor has not complied with any of the terms of sections 290.210 to 290.340, the department shall give notice of the precise violation in writing to such public body, contractor or subcontractor. Sufficient time may be allowed for compliance therewith as the department deems necessary. After the expiration of the time prescribed in said notice, the department may in writing inform the attorney general of the fact that such notice has been given and that the public body, contractor or subcontractor or the authorized representative or agent thereof to whom it was directed has not complied with such notice. Upon receipt thereof, the attorney general shall at the earliest possible time bring suit in the name of the state in the circuit court of the county in which such public body is located or where any such contractor or subcontractor is engaged in any public works to enjoin the award of such contract for a public works, or any further work or payments thereunder if the contract has been awarded, until the requirements of such notice are fully complied with. The court may issue a temporary restraining order with due notice to the defendant in such action. The plaintiff shall in any such injunctive action post an adequate bond to be set by the circuit judge. Upon final hearing thereof, if the court is satisfied that the requirements of the notice by the department to the defendant were not unreasonable or arbitrary, it shall issue an order enjoining the awarding of such contract for a public works, or any further work or payments thereunder if the contract has been awarded, until the notice is fully complied with. Such injunction shall continue operative until the court is satisfied that the requirements of such notice have been complied with and the court shall have and exercise with respect to the enforcement of such injunctions all the power in it in other similar cases. Both the plaintiff and defendant in such action have the same rights of appeal as are provided by law in other injunction proceedings.

(L. 1969 S.B. 142) 8/28/1969

**290.340. Penalty for violation.** — Any officer, official, member, agent or representative of any public body, contractor or subcontractor who willfully violates and omits to comply with any of the provisions and requirements of sections 290.210 to 290.340 shall be punished for each violation thereof by a fine not exceeding five

hundred dollars, or by imprisonment not exceeding six months, or by both such fine and imprisonment. Each day such violation or omission continues shall constitute a separate offense as contemplated by this section.

(L. 1969 S.B. 142) 8/28/1969

|T|

290.350. Request for arbitration, when, how made — board to be appointed. — Whenever a dispute exists concerning wages, hours of labor, or conditions of employment of members of a paid fire department of any county, city, town, fire district, or other governmental unit having a population in excess of twenty thousand or located in a county of the first class, and a request for arbitration is made by either party to the dispute, a firemen's arbitration board shall be appointed as provided in sections 290.350 to 290.380. Request for arbitration may be made by written petition signed by at least fifty-one percent of the employees of the fire department or by resolution of the county commission, council, board, or other governing body having direction and control over the fire department.

(L. 1963 p. 415 § 1)

(1968) As applied to constitutional charter cities, §§ 290.350 and 290.360 are unconstitutional and void as imposing duties upon a municipal officer. State ex rel. Burke v. Cervantes, 423 S.W.2d 791 (Mo.). 8/28/1963

290.360. Board members — selected, how — officers. — The board shall consist of five members, four of whom shall be appointed by the chief executive officer of the county, city, town, fire district, or other governmental unit involved, and shall be qualified voters of the county, city, town, fire district, or other governmental unit involved. Two of these appointments shall be made from a list of four or more, submitted by the employees. If the request for arbitration is initiated by petition of the employees, the petition shall be accompanied by a list of four or more persons. If the request for arbitration is initiated by the county commission, council, board or other governing body having direction and control over the fire department, the chief executive officer of the county, city, town, fire district, or other governmental unit shall mail a copy of the resolution, together with a request for the submission of a list of four or more prospective members of the firemen's arbitration board to representatives of the employees of the fire department. The four members appointed by the chief executive officer shall select the fifth member of the board, who may or may not be a registered voter of the county, city, town, fire district, or other governmental unit

involved. The board shall meet and organize as soon as possible after its appointment. The board shall select from its membership a chairman and any other officers it considers necessary, and make rules of procedure governing its hearings.

(L. 1963 p. 415 § 2)

(1968) As applied to constitutional charter cities, §§ 290.350 and 290.360, RSMo, are unconstitutional and void as imposing duties upon a municipal officer. State ex rel. Burke v. Cervantes, 423 S.W.2d 791 (Mo.).

290.370. Hearing and recommendations of board. — The board shall conduct hearings, with dispatch, for the purpose of hearing evidence relevant to the subject of the dispute, and shall, as soon as practicable, report its findings and recommendations in writing to the chief executive officer of the county, city, town, fire district, or other governmental unit involved, and to any organization of firemen involved. The report shall be concurred in by at least three members of the board. The recommendation shall be advisory only and shall not be binding upon the county, city, town, fire district, or other governmental unit, or upon the members of the fire department involved.

(L. 1963 p. 415 § 3)

8/28/1963

**290.380.** Expenses of board members to be paid. — Members of the board shall serve without compensation. All necessary expenses of any hearing conducted by the board members, certified to by all the members of the board, shall be paid by the county, city, town, fire district, or other governmental unit involved.

(L. 1963 p. 415 § 4) 8/28/1963

**290.400. Definitions.** — As used in sections 290.400 to 290.450 the following words have the meanings indicated unless the context clearly requires otherwise:

- (1) "Commission", the labor and industrial relations commission of Missouri;
- (2) "Employee", every woman or man in receipt of or entitled to compensation for labor performed for any employer;
- (3) "Employer", every person, firm, corporation, agent, manager, representative, contractor, subcontractor, principal or other person having control or direction of any woman or man employed at any labor, or responsible directly or indirectly for the wages of another;

- (4) "Female", a woman of eighteen years or over;
- (5) "Wage rates" or "wages", any compensation for labor measured by time, piece, or otherwise.

(L. 1963 p. 416 § 1) 8/28/1963

**290.410.** Employer not to pay female lower wage. — Notwithstanding any other provisions of the law, no employer shall pay any female in his employ at wage rates less than the wage rates paid to male employees in the same establishment for the same quantity and quality of the same classification of work, provided that nothing herein shall prohibit a variation of rates of pay for male and female employees engaged in the same classification of work based upon a difference in seniority, length of service, ability, skill, difference in duties or services performed, difference in the shift or time of day worked, hours of work, or restrictions or prohibitions on lifting or moving objects in excess of specified weight, or other reasonable differentiation, or factors other than sex, when exercised in good faith.

(L. 1963 p. 416 § 2) 8/28/1963

**290.420. Female may register complaint.** — Any affected female employee may register with the commission a complaint that the wages paid to her are less than the wages to which she is entitled under sections 290.400 to 290.450.

(L. 1963 p. 416 § 4) 8/28/1963

290.430. Labor and industrial relations commission to mediate wage disputes. — The commission shall take all proceedings necessary to mediate the dispute concerning the payment of any sums alleged to be due and unpaid to the female employees. The commission shall have the power to issue such regulations not inconsistent with the purpose and provisions of sections 290.400 to 290.450, as it deems necessary or appropriate for the administration thereof.

(L. 1963 p. 416 § 5, A.L. 1965 p. 95) 8/28/1965

**290.440.** Female may recover wages, when — burden of proof. — 1. Any employer who violates section 290.410 is liable to the female employee affected in the amount of the wages of which the female employee is deprived by reason of the violation.

- 2. Any female employee receiving less than the wage to which she is entitled under sections 290.400 to 290.450 may recover in a civil action the balance of the wages, together with the costs of suit, notwithstanding any agreement to work for a lesser wage.
- 3. The burden of proof shall be upon the person bringing the claim to establish that the differentiation in rate of pay is based upon the factor of sex and not upon other differences or factors.

(L. 1963 p. 416 §§ 3, 6, 8) 8/28/1963

**290.450.** Actions to be instituted in circuit court — limitations. — Any action based upon or arising under sections 290.400 to 290.450 shall be instituted in the circuit court within six months after the date of the alleged violation, but in no event shall any employer be liable for any pay due under sections 290.400 to 290.450 for more than thirty days prior to receipt by the employer of written notice of claim thereof from the female employee.

(L. 1963 p. 416 § 7) 8/28/1963

- **290.460. Powers and duties of commission.** The commission shall carry on a continuing program of education, information, study, and community organization concerning the problems of female employees in seeking, obtaining and holding employment without discrimination on account of sex. The commission's power and duties shall include but not be limited to the following:
- (1) Promote in cooperation with the federal government, state, local and private agencies and organizations, programs to eliminate discrimination in employment based solely on sex;
- (2) Promote research with the view to reducing barriers based solely on sex in the hire, employment and retention of female employees;
- (3) Sponsor and correlate in communities of the state, information and educational programs intended to reduce or abolish discrimination in employment based solely on sex;
- (4) Recommend to the governor, from time to time, any specific proposals for legislation as may be deemed necessary and proper for the elimination in employment of discrimination based solely on sex.

(L. 1965 p. 439)

8/28/1965

- **290.500. Definitions.** As used in sections 290.500 to 290.530, the following words and phrases mean:
- (1) "Agriculture", farming and all its branches including, but not limited to, the cultivation and tillage of the soil, dairying, the production, cultivation, growing and harvesting of any agricultural commodities, the raising of livestock, fish and other marine life, bees, fur-bearing animals or poultry and any practices performed by a farmer or on a farm as an incident to or in conjunction with farming operations, including preparation for market, delivery to storage or to market or to carriers for transportation to market;
- (2) "Director", the director of the department of labor and industrial relations or his authorized representative;
- (3) "Employee", any individual employed by an employer, except that the term "employee" shall not include:
- (a) Any individual employed in a bona fide executive, administrative, or professional capacity;
- (b) Any individual engaged in the activities of an educational, charitable, religious, or nonprofit organization where the employer-employee relationship does not, in fact, exist or where the services rendered to the organization are on a voluntary basis;
  - (c) Any individual standing in loco parentis to foster children in their care;
- (d) Any individual employed for less than four months in any year in a resident or day camp for children or youth, or any individual employed by an educational conference center operated by an educational, charitable or not-for-profit organization;
- (e) Any individual engaged in the activities of an educational organization where employment by the organization is in lieu of the requirement that the individual pay the cost of tuition, housing or other educational fees of the organization or where earnings of the individual employed by the organization are credited toward the payment of the cost of tuition, housing or other educational fees of the organization;
- (f) Any individual employed on or about a private residence on an occasional basis for six hours or less on each occasion;
- (g) Any handicapped person employed in a sheltered workshop, certified by the department of elementary and secondary education;
  - (h) Any person employed on a casual basis to provide baby-sitting services;

- (i) Any individual employed by an employer subject to the provisions of part A of subtitle IV of title 49, United States Code, 49 U.S.C. §§ 10101 et seq.;
- (j) Any individual employed on a casual or intermittent basis as a golf caddy, newsboy, or in a similar occupation;
- (k) Any individual whose earnings are derived in whole or in part from sales commissions and whose hours and places of employment are not substantially controlled by the employer;
- (l) Any individual who is employed in any government position defined in 29 U.S.C. §§ 203(e)(2)(C)(i)-(ii);
- (m) Any individual employed by a retail or service business whose annual gross volume sales made or business done is less than five hundred thousand dollars;
- (n) Any individual who is an offender, as defined in section 217.010, who is incarcerated in any correctional facility operated by the department of corrections, including offenders who provide labor or services on the grounds of such correctional facility pursuant to section 217.550;
  - (o) Any individual described by the provisions of section 29 U.S.C. 213(a) (8);
- (4) "Employer", any person acting directly or indirectly in the interest of an employer in relation to an employee;
- (5) "Learner and apprentice", any individual under 20 years of age who has not completed the required training for a particular job. In no event shall the individual be deemed a learner or apprentice in the occupation after three months of training except where the director finds, after investigation, that for the particular occupation a minimum of proficiency cannot be acquired in three months. In no case shall a person be declared to be a learner or apprentice after six months of training for a particular employer or job. Employees of an amusement or recreation business that meets the criteria set out in 29 U.S.C. § 213(a) (3) may be deemed a learner or apprentice for ninety working days. No individual shall be deemed a learner or apprentice solely for the purpose of evading the provisions of sections 290.500 to 290.530;
- (6) "Occupation", any occupation, service, trade, business, industry, or branch or group of industries or employment or class of employment in which individuals are gainfully employed;
- (7) "Wage", compensation due to an employee by reason of his employment, payable in legal tender of the United States or checks on banks convertible into cash on demand at full face value;

- (8) "Person", any individual, partnership, association, corporation, business, business trust, legal representative, or any organized group of persons;
- (9) "Man-day", any day during which an employee performs any agricultural labor for not less than one hour.
- (L. 1990 H.B. 1881 § 1, A.L. 2006 Adopted by Initiative, Proposition B, November 7, 2006)

12/7/2006

- **290.502. Minimum wage rate increase or decrease, when.** 1. Except as may be otherwise provided pursuant to sections 290.500 to 290.530, effective January 1, 2007, every employer shall pay to each employee wages at the rate of \$6.50 per hour, or wages at the same rate or rates set under the provisions of federal law as the prevailing federal minimum wage applicable to those covered jobs in interstate commerce, whichever rate per hour is higher.
- 2. The minimum wage shall be increased or decreased on January 1, 2008, and on January 1 of successive years, by the increase or decrease in the cost of living. On September 30, 2007, and on each September 30 of each successive year, the director shall measure the increase or decrease in the cost of living by the percentage increase or decrease as of the preceding July over the level as of July of the immediately preceding year of the Consumer Price Index for Urban Wage Earners and Clerical Workers (CPI-W) or successor index as published by the U.S. Department of Labor or its successor agency, with the amount of the minimum wage increase or decrease rounded to the nearest five cents.
- 3. Except as may be otherwise provided pursuant to sections 290.500 to 290.530, and notwithstanding subsection 1\* of this section, effective January 1, 2019, every employer shall pay to each employee wages at the rate of not less than \$8.60 per hour, or wages at the same rate or rates set under the provisions of federal law as the prevailing federal minimum wage applicable to those covered jobs in interstate commerce, whichever rate per hour is higher. Thereafter, the minimum wage established by this subsection shall be increased each year by \$.85 per hour, effective January 1 of each of the next four years, until it reaches \$12.00 per hour, effective January 1, 2023. Thereafter, the minimum wage established by this subsection shall be increased or decreased on January 1, 2024, and on January 1 of successive years, per the method set forth in subsection 2\*\* of this section. If at any time the federal minimum wage rate is above or is thereafter increased above the minimum wage then in effect under this subsection, the minimum wage required by this subsection shall continue to be increased pursuant to this subsection \*\*\*, but the higher federal rate

shall immediately become the minimum wage required by this subsection and shall be increased or decreased per the method set forth in subsection 2\*\* for so long as it remains higher than the state minimum wage required and increased pursuant to this subsection.

4. For purposes of this section, the term "public employer" means an employer that is the state or a political subdivision of the state, including a department, agency, officer, bureau, division, board, commission, or instrumentality of the state, or a city, county, town, village, school district, or other political subdivision of the state. Subsection 3\*\*\*\* of this section shall not apply to a public employer with respect to its employees. Any public employer that is subject to subsections 1\* and 2\*\* of this section shall continue to be subject to those subsections.

(L. 1990 H.B. 1881 § 2, A.L. 2006 Adopted by Initiative, Proposition B, November 7, 2006, A.L. 2018 Adopted by Initiative, Proposition B, November 6, 2018)

Effective 11-06-18

\*Words "subsection (1)" appear in original rolls.

\*\*Words "subsection (2)" appear in original rolls.

\*\*\*Number "(3)" appears here in original rolls.

\*\*\*\*Words "subsection (3)" appear in original rolls.
11/6/2018

## 290.505. Overtime compensation, applicable number of hours, exceptions. —

- 1. No employer shall employ any of his employees for a workweek longer than forty hours unless such employee receives compensation for his employment in excess of the hours above specified at a rate not less than one and one-half times the regular rate at which he is employed.
- 2. Employees of an amusement or recreation business that meets the criteria set out in 29 U.S.C. 213(a)(3) must be paid one and one-half times their regular compensation for any hours worked in excess of fifty-two hours in any one-week period.
- 3. With the exception of employees described in subsection (2), the overtime requirements of subsection (1) shall not apply to employees who are exempt from federal minimum wage or overtime requirements including, but not limited to, the exemptions or hour calculation formulas specified in 29 U.S.C. Sections 207 and 213, and any regulations promulgated thereunder.
- 4. Except as may be otherwise provided under sections 290.500 to 290.530, this section shall be interpreted in accordance with the Fair Labor Standards Act, 29 U.S.C.

Section 201, et seq., as amended, and the Portal to Portal Act, 29 U.S.C. Section 251, et seq., as amended, and any regulations promulgated thereunder.

(L. 1990 H.B. 1881 § 3, A.L. 2006 Adopted by Initiative, Proposition B, November 7, 2006, A.L. 2008 H.B. 1883 merged with H.B. 2041)

Effective 6-25-08 (H.B. 2041); 8-28-08 (H.B. 1883) 8/28/2008

290.507. Agriculture, law not applicable. — Sections 290.500 to 290.530 shall not apply to any employee or employer engaged in agriculture, as defined in section 290.500 (A) if such employee is employed by an employer who did not, during any calendar quarter during the preceding calendar year, use more than five hundred mandays of agriculture labor, (B) if such employee is the parent, spouse, child, or other member of his employer's immediate family, (C) if such employee (i) is employed as a hand harvest laborer and is paid on a piece rate basis in an operation which has been, and is customarily and generally recognized as having been, paid on a piece rate basis in the region of employment, (ii) commutes daily from his permanent residence to the farm on which he is so employed, and (iii) has been employed in agriculture less than thirteen weeks during the preceding calendar year, (D) if such employee (other than an employee described in clause (C) of this subsection) (i) is sixteen years of age or under and is employed as a hand harvest laborer, is paid on a piece rate basis in an operation which has been, and is customarily and generally recognized as having been, paid on a piece rate basis in the region of employment, (ii) is employed on the same farm as his parent or person standing in the place of his parent, and (iii) is paid at the same piece rate as employees over age sixteen are paid on the same farm, or (E) if such employee is principally engaged in the range production of livestock.

(L. 1990 H.B. 1881 § 4, A.L. 2006 Adopted by Initiative, Proposition B, November 7, 2006)

12/7/2006

I

**290.510. Director may investigate to prove compliance.** — The director shall have authority to investigate and ascertain the wages of persons employed in any occupation included within the meaning of sections 290.500 to 290.530.

(L. 1990 H.B. 1881 § 5, A.L. 2006 Adopted by Initiative, Proposition B, November 7, 2006)

12/7/2006

- **290.512. Gratuities, goods or services as part of wages, effect on minimum wage requirements.** 1. No employer of any employee who receives and retains compensation in the form of gratuities in addition to wages is required to pay wages in excess of fifty percent of the minimum wage rate specified in sections 290.500 to 290.530, however, total compensation for such employee shall total at least the minimum wage specified in sections 290.500 to 290.530, the difference being made up by the employer.
- 2. If an employee receives and retains compensation in the form of goods or services as an incident of his employment and if he is not required to exercise any discretion in order to receive the goods or services, the employer is required to pay only the difference between the fair market value of the goods and services and the minimum wage otherwise required to be paid by sections 290.500 to 290.530. The fair market value of the goods and services shall be computed on a weekly basis. The director shall provide by regulation a method of valuing the goods and services received by any employee in lieu of the wages otherwise required to be paid under the provisions of sections 290.500 to 290.530. He shall also provide by regulation a method of determining those types of goods and services that are an incident of employment the receipt of which does not require any discretion on the part of the employee.

(L. 1990 H.B. 1881 § 6, A.L. 2006 Adopted by Initiative, Proposition B, November 7, 2006)

12/7/2006

**290.515.** Physical or mental deficiency of employee, wage rate, determined by director, how. — After a public hearing at which any person may be heard, the director shall provide by regulation for the employment in any occupation of individuals whose earning capacity is impaired by physical or mental deficiency at wages lower than the wage rate applicable under sections 290.500 to 290.530. The individuals shall be employed as the director finds appropriate to prevent curtailment of opportunities for employment, to avoid undue hardship, and to safeguard the wage rate applicable under sections 290.500 to 290.530, except that no individual who maintains a production level within the limits required of other employees shall be paid less than the wage rate applicable under sections 290.500 to 290.530. Employees affected or their guardians shall be given reasonable notice of this hearing.

(L. 1990 H.B. 1881 § 7, A.L. 2006 Adopted by Initiative, Proposition B, November 7, 2006)

12/7/2006

After a public hearing of which individual employees affected must be given reasonable notice, the director shall provide by regulation for the employment in any occupation, at wages lower than the wage rate applicable under sections 290.500 to 290.530, of such learners and apprentices as he finds appropriate to prevent curtailment of opportunities for employment. Such wage rate for learners and apprentices shall be not less than 90 cents less than the minimum wage established by sections 290.500 to 290.530. At no time may this provision be used for the purpose of evading the spirit and meaning of sections 290.500 to 290.530.

(L. 1990 H.B. 1881 § 8, A.L. 2006 Adopted by Initiative, Proposition B, November 7, 2006)

290.520. Employer to keep records — director may inspect, records to be confidential. — Every employer subject to any provision of sections 290.500 to 290.530 or any regulation issued under sections 290.500 to 290.530 shall make and keep for a period of not less than three years on or about the premises wherein any employee is employed or at some other premises which is suitable to the employer, a record of the name, address and occupation of each of his employees, the rate of pay, the amount paid each pay period to each employee, the hours worked each day and each workweek by the employee and any goods or services provided by the employer to the employee as provided in section 290.512. The records shall be open for inspection by the director by appointment. Where the records required under this section are kept outside the state, the records shall be made available to the director upon demand. Every such employer shall furnish to the director on demand a sworn statement of time records and information upon forms prescribed or approved by the director. All the records and information obtained by the department of labor and industrial relations are confidential and shall be disclosed only on order of a court of competent jurisdiction.

(L. 1990 H.B. 1881 § 9, A.L. 2006 Adopted by Initiative, Proposition B, November 7, 2006)

**290.522.** Summary of law and wage rate, employer to post, how. — Every employer subject to any provision of sections 290.500 to 290.530 or of any regulations issued under sections 290.500 to 290.530 shall keep a summary of sections 290.500 to 290.530, approved by the director, and copies of any applicable wage regulations

issued under sections 290.500 to 290.530, or a summary of the wage regulations posted in a conspicuous and accessible place in or about the premises wherein any person subject thereto is employed. Employers shall be furnished copies of the summaries and regulations by the state on request without charge.

(L. 1990 H.B. 1881 § 10, A.L. 2006 Adopted by Initiative, Proposition B, November 7, 2006)

290.523. Rulemaking authority. — The department may, in accordance with chapter 536, promulgate such rules and regulations as are necessary for the enforcement and administration of sections 290.500 to 290.530. Any rule or portion of a rule, as that term is defined in section 536.010, that is created under the authority delegated in this section shall become effective only if it complies with and is subject to all of the provisions of chapter 536 and, if applicable, section 536.028. This section and chapter 536 are nonseverable and if any of the powers vested with the general assembly pursuant to chapter 536 to review, to delay the effective date, or to disapprove and annul\* a rule are subsequently held unconstitutional, then the grant of rulemaking authority and any rule proposed or adopted after August 28, 2008, shall be invalid and void.

(L. 2008 H.B. 1883 merged with H.B. 2041)

\*Word "annual" appears in original rolls of H.B. 1883, 2008. 8/28/2008

**290.525. Violations** — **penalty.** — Any employer who hinders the director in the performance of his duties in the enforcement of sections 290.500 to 290.530 by any of the following acts is guilty of a class C misdemeanor:

- (1) Refusing to admit the director to any place of employment;
- (2) Failing to make, keep and preserve any records as required under the provisions of sections 290.500 to 290.530;
- (3) Falsifying any record required under the provisions of sections 290.500 to 290.530;
- (4) Refusing to make any record required under the provisions of sections 290.500 to 290.530 accessible to the director;
- (5) Refusing to furnish a sworn statement of any record required under the provisions of sections 290.500 to 290.530 or any other information required for the proper enforcement of sections 290.500 to 290.530 to the director upon demand;

- (6) Failing to post a summary of sections 290.500 to 290.530 or a copy of any applicable regulation as required;
- (7) Discharging or in any other manner discriminating against any employee who has notified the director that he has not been paid wages in accordance with the provisions of sections 290.500 to 290.530, or who has caused to be instituted any proceeding under or related to sections 290.500 to 290.530, or who has testified or is about to testify in any such proceeding;
- (8) Paying or agreeing to pay wages at a rate less than the rate applicable under sections 290.500 to 290.530. Payment at such rate for any week or portion of a week constitutes a separate offense as to each employee;
  - (9) Otherwise violating any provisions of sections 290.500 to 290.530.

Each day of violation constitutes a separate offense.

(L. 1990 H.B. 1881  $\S$  11, A.L. 2006 Adopted by Initiative, Proposition B, November 7, 2006)

290.527. Action for underpayment of wages, employee may bring — limitation. — Any employer who pays any employee less wages than the wages to which the employee is entitled under or by virtue of sections 290.500 to 290.530 shall be liable to the employee affected for the full amount of the wage rate and an additional amount equal to twice the unpaid wages as liquidated damages, less any amount actually paid to the employee by the employer and for costs and such reasonable attorney fees as may be allowed by the court or jury. The employee may bring any legal action necessary to collect the claim. Any agreement between the employee and the employer to work for less than the wage rate shall be no defense to the action. All actions for the collection of any deficiency in wages shall be commenced within three years of the accrual of the cause of action.

(L. 1990 H.B. 1881 § 12, A.L. 2006 Adopted by Initiative, Proposition B, November 7, 2006, A.L. 2018 Adopted by Initiative, Proposition B, November 6, 2018)

Effective 11-06-18

11/6/2018

12/7/2006

**290.528. Minimum wage and employment benefits, limitations on political subdivisions.** — 1. As used in this section, the following terms shall mean:

(1) "Employee", an individual employed in this state by an employer;

- (2) "Employer", any individual, sole proprietorship, partnership, limited liability company, corporation, or any other entity that is legally doing business in this state; except that, the term "employer" shall not include any public employer, as defined in section 285.525;
- (3) "Employment benefits", anything of value that an employee may receive from an employer in addition to wages and salary. The term includes, but is not limited to, health, disability, retirement, profit-sharing, and death benefits; group accidental death and dismemberment benefits; paid or unpaid days off from work for holidays, sick leave, vacation, and personal necessity; and terms of employment, attendance, or leave policies;
- (4) "Political subdivision", any municipality, special district, local governmental body, county, city, town, or village.
- 2. Notwithstanding any other provisions of law to the contrary, no political subdivision shall establish, mandate, or otherwise require an employer to provide to an employee:
  - (1) A minimum or living wage rate; or
  - (2) Employment benefits;

that exceed state laws, rules, or regulations. Sections 290.500 to 290.530 shall preempt and nullify all political subdivision ordinances, rules, and regulations currently in effect or later enacted relating to the establishment or enforcement of a minimum or living wage or the provision of employment benefits that exceed state laws, rules, or regulations.

(L. 1990 H.B. 1881 § 13, A.L. 2006 Adopted by Initiative, Proposition B, November 7, 2006, A.L. 2017 H.B. 1194 & 1193)
8/28/2017

1

**290.529. Severability clause.** — Except in the circumstances set forth in section 290.523, all the provisions of sections 290.500 to 290.530 are severable. If any provision, including any section, subsection, subdivision, paragraph, sentence, or clause, of sections 290.500 to 290.530, or the application thereof to any person or circumstance, is found by a court of competent jurisdiction to be invalid, unconstitutional, or unconstitutionally enacted, such decision shall not affect other provisions or applications of sections 290.500 to 290.530 that can be given effect without the invalid, unconstitutional, or unconstitutionally enacted provision or application.

(L. 2018 Adopted by Initiative, Proposition B, November 6, 2018)

**Effective 11-06-18** 

11/6/2018

**290.530.** Law not to interfere with collective bargaining rights. — Nothing in sections 290.500 to 290.530 shall be deemed to interfere with, impede, or in any way diminish the right of employees to bargain collectively with their employers through representatives of their own choosing in order to establish wages or other conditions of work in excess of the applicable minimum under the provisions of sections 290.500 to 290.530.

(L. 1990 H.B. 1881 § 14, A.L. 2006 Adopted by Initiative, Proposition B, November 7, 2006)

12/7/2006

**290.550. Definitions.** — As used in sections 290.550 to 290.580, the following terms mean:

- (1) "Laborers from nonrestrictive states", persons who are residents of a state which has not enacted state laws restricting Missouri laborers from working on public works projects in that state, as determined by the labor and industrial relations commission;
- (2) "Missouri laborer", any person who has resided in Missouri for at least thirty days and intends to become or remain a Missouri resident;
- (3) "A period of excessive unemployment", any month immediately following two consecutive calendar months during which the level of unemployment in the state has exceeded five percent as measured by the United States Bureau of Labor Statistics in its monthly publication of employment and unemployment figures;
  - (4) "Public works", projects defined as public works pursuant to section 290.210.

(L. 1993 H.B. 416 & 417 § 1)

8/28/1993

**290.555.** Law to apply to certain projects. — Sections 290.550 to 290.580 apply to all labor on public works projects or improvements, whether skilled, semiskilled or unskilled, and whether manual or nonmanual except work done directly by any public utility company and not let to contract.

(L. 1993 H.B. 416 & 417 § 2)

8/28/1993

290.560. Certain laborers to be used on public works projects, when — contract provisions — exceptions. — Whenever there is a period of excessive unemployment in this state, every person who is charged with the duty, either by law or contract, of constructing or building any public works project or improvement for the state or any political subdivision, municipal corporation or other governmental unit thereof shall employ only Missouri laborers and laborers from nonrestrictive states on such project or improvement, and every contract let by any such person shall contain a provision requiring that such labor be used, except that other laborers may be used when Missouri laborers or laborers from nonrestrictive states are not available, or are incapable of performing the particular type of work involved, if so certified by the contractor and approved by the contracting officer.

(L. 1993 H.B. 416 & 417 § 3) 8/28/1993

**290.565.** Law not to apply to certain personnel. — The provisions of sections 290.550 to 290.580 shall not apply to regularly employed nonresident executive, supervisory or technical personnel.

(L. 1993 H.B. 416 & 417 § 4) 8/28/1993

**290.570. Federal projects, statutes not enforced, when.** — In all contracts involving the expenditure of federal aid funds, sections 290.550 to 290.580 shall not be enforced in such manner as to conflict with any federal statutes or rules and regulations.

(L. 1993 H.B. 416 & 417 § 5) 8/28/1993

**290.575. Penalties for failure to use certain laborers, when.** — Any person who knowingly fails to use Missouri laborers or laborers from nonrestrictive states as required in section 290.560 shall be guilty of an infraction. Each separate case of failure to use Missouri laborers or laborers from nonrestrictive states on such public works projects or improvements shall constitute a separate offense.

(L. 1993 H.B. 416 & 417 § 6) 8/28/1993

**290.580.** Department to enforce law — injunctive relief, when. — Sections 290.550 to 290.580 shall be enforced by the department of labor and industrial relations, which, as represented by the attorney general, is empowered to sue for injunctive relief against the awarding of any contract or the continuation of any work under any

contract for public works or improvements at a time when the provisions of sections 290.550 to 290.580 are not being met.

(L. 1993 H.B. 416 & 417 § 7) 8/28/1993

\*290.590. Labor organization membership, dues, and fees not required as condition of employment — definitions — violations, penalty — investigation of complaints — inapplicability, when. — 1. As used in this section, the following terms shall mean:

- (1) "Employer", any individual, organization, partnership, state agency, political subdivision, corporation, or other legal entity which employs or has employed one or more individuals performing services for the entity within this state; and
- (2) "Labor organization", any organization of any kind or agency, or employee representation committee or union which exists for the purpose in whole or in part of dealing with employers concerning wages, rates of pay, hours of work, other conditions of employment, or other forms of compensation.
  - 2. No person shall be required as a condition or continuation of employment to:
  - (1) Become, remain, or refrain from becoming a member of a labor organization;
- (2) Pay any dues, fees, assessments, or other similar charges however denominated of any kind or amount to a labor organization; or
- (3) In lieu of the payments listed under subdivision (2) of this subsection, pay to any charity or other third party any amount equivalent to, or on a pro rata basis, any dues, fees, assessments, or other charges required of members of a labor organization.
- 3. Any agreement, understanding, or practice, written or oral, implied or expressed, between any labor organization and employer that violates the rights of employees as guaranteed under this section is unlawful, null and void, and of no legal effect.
- 4. Any person who violates or directs another to violate any provision of this section shall be guilty of a class C misdemeanor.
- 5. (1) Any person injured as a result of any violation or threatened violation of this section shall be entitled to injunctive relief against any and all violators or persons threatening violations.
- (2) Any person injured as a result of any violation or threatened violation of this section may recover any and all damages of any character resulting from such violation or threatened violation including costs and reasonable attorney fees. Such

remedies shall be independent of and in addition to the other penalties and remedies prescribed under this section.

- 6. The prosecuting attorney or circuit attorney with jurisdiction over the location where a violation or threatened violation of this section occurs or the attorney general of this state shall investigate complaints of violation or threatened violation of this section, prosecute any person violating this section, and use all means at their command to ensure the effective enforcement of this section.
  - 7. This section shall not apply:
  - (1) To employers and employees covered by the federal Railway Labor Act;
  - (2) To federal employers and employees;
  - (3) To employers and employees on exclusive federal enclaves;
  - (4) Where this section conflicts with or is preempted by federal law; or
- (5) To any agreement between an employer and a labor organization entered into before August 28, 2017, but shall apply to any such agreement upon its renewal, extension, amendment, or modification in any respect after August 28, 2017.

(L. 2017 S.B. 19, Rejected by Referendum, Proposition A, August 7, 2018)

\*Revisor's Note: On February 21, 2017, a petition for referendum (Chapter 116, RSMo) on Senate Substitute No. 2 for Senate Bill No. 19 was received by the Secretary of State's Office. On March 28, 2017, the official ballot title was certified by the Secretary of State (Section 116.180, RSMo) and approved for circulation in accordance with Article III, Section 52(a). On August 18, 2017, the Secretary of State's Office received 163 boxes of referendum petitions for Senate Substitute No. 2 for Senate Bill No. 19. On November 22, 2017, the Secretary of State issued a certificate of sufficiency certifying the referendum petition. The referendum petition was to be placed on the November 6, 2018, ballot unless a different date was designated by the General Assembly. The General Assembly, in SCR 49 enacted on May 24, 2018, designated the referendum vote to be held on August 7, 2018. The measure was rejected by referendum, Proposition A, on August 7, 2018.

In accordance with Section **3.090**, the language of statutory sections enacted during a legislative session are updated and available on this website **on the effective date** of such enacted statutory section.

Contact

1







© Missouri Legislature, all rights reserved.

 $Site\ errors\ /\ suggestions\ -\ webmaster@LR.mo.gov$ 

Over 26,857,000 page views.

02:46:34



253



## MISSOURI DEPARTMENT OF LABOR AND INDUSTRIAL RELATIONS

# PREVAILING WAGE PROJECT NOTIFICATION – CONTRACTOR INFORMATION

Update

The information below is requested pursuant to Sections 290.210 through 290.340, RSMo.

l. Date of Notification			2. Annual Wage Order Number	er Included in Bid Specifications
B. Popular or Descriptive N	ame of Project	*	18	
4. Estimated Project Cost o	f Completion (total construction con	itracts to be a	varded) \$	
Exact Location of Projec	t County		City	
5. Official Name of Public	Body or Agency		· · · · · · · · · · · · · · · · · · ·	
Name of Contact Person			8. Pho	ne Number (include area code)
9. Address			2.	
0. Email Address			Website	
11. Contract Award Date	12. Estimated Date of Project Co	mpletion	13. Will There Be Any Federa Yes No	l Funds Used in this Contract?
4. Contractor Information l	Notification			
General Contractor:	Name			
	Address			15 - 2
	City	City State ZIP		
	Phone Number	1975	ail Address	
	Type of Craftsmen Needed by Pro	oject		
	Scope of Work			
ist all Subcontractors:	l. Name			
	Address		3 2	
	City		State	ZIP
	Phone Number	Em	ail Address	
	Type of Craftsmen Needed by Pro	oject		
	Scope of Work			
	2. Name			
	Address			2. 2.
	City		State	ZIP
	Phone Number	Em	ail Address	
	Type of Craftsmen Needed by Pro	oject		
	Scope of Work			
	3. Name			
7.5	Address			
	City		State	ZIP
	Phone Number	Em	ail Address	
	Type of Craftsmen Needed by Pro			
	Scope of Work			

Name			
Address			
City		State	ZIP
Phone Number	Email Address		
Type of Craftsmen Needed by Project	8		
Scope of Work			
Name			
Address			
City		State	ZIP
Phone Number	Email Address	Jule	100000
Type of Craftsmen Needed by Project			
Scope of Work			
. Name			
Address		C	770
City		State	ZIP
Phone Number	Email Address		
Type of Craftsmen Needed by Project			
Scope of Work			
Scope of Work			
Scope of Work			
Scope of Work Name		State	ZIP
Scope of Work  Name Address City Phone Number	Email Address	State	ZIP
Scope of Work  Name Address City Phone Number Type of Craftsmen Needed by Project	Email Address	State	ZIP
Scope of Work  Name Address City Phone Number	Email Address	State	ZIP
Scope of Work  Name Address City Phone Number Type of Craftsmen Needed by Project Scope of Work	Email Address	State	ZIP
Scope of Work  Name Address City Phone Number Type of Craftsmen Needed by Project Scope of Work	Email Address	State	ZIP
Scope of Work  Name Address City Phone Number Type of Craftsmen Needed by Project Scope of Work  Name	Email Address	State State	ZIP
Scope of Work  Name Address City Phone Number Type of Craftsmen Needed by Project Scope of Work  Name Address	Email Address		
Scope of Work  Name Address City Phone Number Type of Craftsmen Needed by Project Scope of Work  Name Address City Phone Number			
Scope of Work  Name Address City Phone Number Type of Craftsmen Needed by Project Scope of Work  Name Address City			
Scope of Work  Name Address City Phone Number Type of Craftsmen Needed by Project Scope of Work  Name Address City Phone Number Type of Craftsmen Needed by Project Scope of Work			
Scope of Work  Name Address City Phone Number Type of Craftsmen Needed by Project Scope of Work  Name Address City Phone Number Type of Craftsmen Needed by Project Scope of Work  Name Number Type of Craftsmen Needed by Project Scope of Work  Name			
Scope of Work  Name Address City Phone Number Type of Craftsmen Needed by Project Scope of Work  Name Address City Phone Number Type of Craftsmen Needed by Project Scope of Work  Name Address City Phone Number Type of Craftsmen Needed by Project Scope of Work  Name Address		State	ZIP
Scope of Work  Name Address City Phone Number Type of Craftsmen Needed by Project Scope of Work  Name Address City Phone Number Type of Craftsmen Needed by Project Scope of Work  Name Number Type of Craftsmen Needed by Project Scope of Work  Name			

The state of Missouri requires workers on public works projects be paid the prevailing wage. Public bodies have duties as required under Section 290.210 - 290.340, RSMo.

Mail, Fax, or Email completed form to: DIVISION OF LABOR STANDARDS

Attn: Prevailing Wage Section

P.O. Box 449, Jefferson City, MO 65102-0449 Phone: 573-751-3403 Fax: 573-751-3721

Email: prevailingwage@labor.mo.gov Website: www.labor.mo.gov/DLS SUBMIT



# DIVISION OF MISSOURI DEPARTMENT OF LABOR AND INDUSTRIAL RELATIONS AFFIDAVIT COMPLIANCE WITH THE PREVAILING WAGE LAW

I,	, upon being duly sworn upo	on my oath state that: (1) I am the
(Name)		
(Title)	(Name of Company)	; (2) all requirements o
§§ 290.210 to 290.340, RSMo, pertaining to t		nnloved on public works project
		iployed on paone works project
have been fully satisfied with regard to this con	mpany s work on	Name of Project)
(3) I have reviewed and am familiar with the pr	Name of the Section o	
upon my knowledge of these rules, including th	ne occupational titles set out in 8 CS	R 30-3.060, I have completed fu
and accurate records clearly indicating (a) the	e names, occupations, and crafts of	f every worker employed by thi
company in connection with this project toget		
worker and the actual wages paid for each class		and the same of th
made for each worker, and (c) the amounts par		
paid to provide fringe benefits, if any, were in		water to delice when the control of
(6) these payroll records are kept and have b		
contracting public body and will be available		•
Department of Labor and Industrial Relations;	*	ACCOUNT OF THE SECOND OF MANAGEMENT AND A PARTICULAR OF THE SECOND OF TH
one year following the completion of this comp		
full and complete compliance with the provi		
issued by the Missouri Division		
	completed on the day of	iote to and project rocates i
The matters stated herein are true to th		re and balief. I solmowledge the
the falsification of any information set out ab		
		osecution pursuant to 99290.540
570.090, 575.040, 575.050, or 575.060, RSMo.		
	Signature	
Subscribed and sworn to me this day of _	*	
My commission expires		
Notary Public	ī.	
SSOURCE BY CONTROL		
	Receipt by Authorized Public Re	presentative



# ADDENDUM NUMBER \_\_\_\_

Project /Contract Number 81000978/1628

P:	roject Title City Wide Sewer Main Rehabilitation Fiscal Year 2022
KANSAS CITY M I S S O U R I	
[NOTE: Add Month/Date/Y note before final document in	ear for which this Addendum is officially posted by City. Be certain to remove this is printed.]
ISSUE DATE:	
previous addenda prior to op documents Table of Content change is to be made follow accompanying attachments, added. (e.g., Delete Section (	to clarify, revise, add to, or delete information in the original bidding documents or in pening of bids. Items should be organized in the same order as the original bidding ts. Cite the specific bidding document and the specific location within it where each ted by the detailed change. If entire pages or documents are replaced or added as state the title of the document and the specific page number(s) removed and/or 01011 - Summary pages 1-6 and add the attached Section 01011 - Summary pages 1-his note before final document is printed.]
[NOTE: Add Month/Date/Y	ear. Be certain to remove this note before final document is printed.]
	ried that the Bidding and Contract Documents for the above project, for seived on, are amended as follows:
[NOTE: If the bid date is be this note before final docum	eing changed add Month/Day/Year; if not, delete this sentence. Be certain to remove tent is printed.]
The Bid date for this Pro 2:00 PM, on	oject stated in Document 00130 - Invitation to Bid shall be changed to:
Information to Bidders 7	The following is provided to Bidders for information only:
should <u>not</u> be contractual, b	er this heading such as Pre-bid meeting attendance list, soils report, etc.; items that ut are useful information to Bidders. Delete this heading and introduction if not m. Be certain to remove this note before final document is printed.]
1.	
2.	
contractual change, reference	oposer questions and answers to those questions. If questions are resolved by a ce the contract section and make the appropriate change in one of the sections below. le if not applicable for this Addendum. Be certain to remove this note before final
Q1.	
A1.	
02	
Q2. <b>A2.</b>	
<b>A4.</b>	

Q3.	
A3.	
found in provided	Under the following sections, include changes to those documents under the heading with this same title Document 00010 - Table of Contents, (including changes to previous addenda). Format for revisions below. Delete sections if not applicable to this addendum. Be certain to remove this note before final t is printed.]
Bidding	Requirements
	dd the following section(s):  a. Document, Sec, Subparagraph, Page  b. Document, Sec, Subparagraph, Page
[OR]	
2.	Delete the following section(s): a. Document, Sec, Subparagraph, Page
	b. Document, Sec, Subparagraph, Page
[OR	
	elete and replace the following section(s):
	a. Delete Document, Sec, Subparagraph, Page and replace with the
	following Document, Sec, Subparagraph, Page:
	b. Delete Document, Sec, Subparagraph, Page and replace with the
	following Document, Sec, Subparagraph, Page:
Contrac	ting Requirements
1.	
2.	
2.	
Specific	ations ations
1	
1.	
2.	
<u>Drawing</u>	<u>28</u> :
1.	
1.	
2.	

NOTE: Bidders must acknowledge receipt of this Addendum by listing the number and date, where provided, on the Bid Form - Document 00410.



# REQUEST FOR INTERPRETATION

Project /Contract Number 82000267/409 Project Title City Wide Sewer Main Rehabilitation Fiscal Year 2022 Contractor \_\_\_\_\_ RFI Number \_\_\_ Date \_ From: To: Re: Spec. Sec. Ref: Drawing Ref: Paragraph: Detail: Signed: Response: ■ Attachments Date Transmitted:\_\_\_\_\_ Date Rec'd:\_\_\_\_ Response From: To: Signed:\_\_\_\_\_ Signed:\_\_ Design Professional Owner's Representative □ Contractor ☐ Construction Manager ☐ Design Professional Consultant Other \_\_\_\_



# **REQUEST FOR INTERPRETATION LOG**

Project/Contract Number 81000978/1628
Project Title City Wide Sewer Main Rehabilitation Fiscal Year 2022
r Toject Title City Wide Sewer Main Nerlabilitation Fiscal Teal 2022
CONTRACTOR
OWNER

RFI	Issue	Brief Description of issue and response	Respond Date
No.	Date		Date
Ţ			
-			



# SUPPLEMENTAL DESIGN INSTRUCTION

I <sup>r</sup>	Project /Contract Number <u>81000978/1628</u>					
- (III)		Project Title City Wide Sewer Main Rehabilitation Fiscal Year 2022				
KANSAS C M I S S O U		To Contractor				
		From:		SDI No	Issue Date:	
accordance with the W	e with the Con ork in accorda	tract Documents w	vithout change in tructions indicate	Contract Price of	mental instructions issued in Contract Times. Proceeding edgement that there will be not	
Description						
☐ Attachm	ents (List)					
Signature	Design Profe	essional			Date	
Distribution:	☐ Owner					
	<ul><li>□ Contractor</li><li>□ Construction</li></ul>					
	☐ Design Profe☐ Consultant _	essional				
	Other					



REQUEST FOR PROPOSAL Project /Contract Number: 82000267/409 Project Title City Wide Main Rehabilitation Fiscal Year 2022 To Contractor \_\_\_\_\_ From: \_\_\_\_\_ RFP No \_\_\_\_ Issue Date: \_\_\_\_\_ Please submit an itemized proposal for changes in the Contract Price and Contract Times for proposed modifications to the Contract Documents described herein. Submit proposal within \_ days, or notify the Owner in writing of the date on which you anticipate submitting your proposal. This is NOT a Change Order, a Work Change Directive or a direction to proceed with the work described in the proposed modifications. Description: ☐ Attachments Prepared by Design Professional Prepared by Construction Manager REQUESTED by OWNER'S Representative ☐ Contractor ☐ Construction Manager Design Professional ☐ Consultant \_\_\_\_\_ Other \_\_\_\_



# **REQUEST FOR PROPOSAL LOG**

Project Number <u>81000978/1628</u>
Project Title City Wide Sewer Main Rehabilitation Fiscal Year 22
CONTRACTOR
OWNER

No.	Issue Date	Brief Description of Request	Respond Date	Amount	CO No.
					+
					-
					+
					+
					+
					<b>T</b>
					+
					+
					_
					+
					+
					_
					+
					+
					_
					T
+			+		+
			+		+
					1
					<b>T</b>
					+
-					



# **CHANGE ORDER**

# Project/Contract Number 81000978/1628

	Project Title	City Wide Sewer Main Rehabilitation	n Fiscal Year 2022
'( )'	Change Order No:	Date of Issuance:	
KANSAS CITY M I S S O U R I	Ordinance No:	Ordinance Effective Date: Contract Notice To Proceed Date:	
To CONTRACTOR:			
The Contract is chang	ged as follows:		
and suppliers for all cos directly and indirectly at and for performance of interruption, extended g  [Note: Identify the specific att  See Attached Docum	ts, including impact costs a tributable to the Work chan the changes within the time eneral conditions, impact a achments; example:"Attachment nent(s).	and extended general conditions, and manges ordered herein, for all delays relate estated. Contractor hereby releases all and cumulative impact claims for this War. A, Additional Scope of Services." Delete all note ector" instead of "Director of Finance"]	narkups ed thereto claims for delay, ork.
	by the Director of Financ		
The original Contract Price Net change by previously The Contract Price prior to The Contract Price will be The new Contract Price in [Note: If revised, establish and the contract Price in the contr	e was authorized Change Orders this Change Order was (□ increased by) (□ decreased by) this Change Order will denter new dates. If unchanged, winal Completion date, add the fol	ed by) (□ unchanged) Il be , enter current contract dates.	\$0.00 \$0.00 \$0.00 \$0.00
The Contract Time will be The date of Substantial Co	(□ increased by) (□ decreased by) (□ de	s Change Order therefore is	( ) calendar days Enter Date Enter Date

Project No. & Title Change Order No.

[Note: Include any required additional signatures.]

DESIGN PROFESSIONAL:	Ву:		Date:			
	Title:					
CONTRACTOR:	Ву:		Date:			
	Tialo					
OLTY	Title:		5.4			
CITY:	Ву		Date:			
	Title:					
Approved as to form:						
Assistant City Attorney						
[Note: If this CO does not change the	Contract Price, delete the cert. of funds b	y Finance Director but send sig	gned copy to Finance.]			
	rwise unencumbered to the credit					
<u> </u>	nce otherwise unencumbered in t	-	or the rund from			
which payment is to be made,	each sufficient to meet the above	obligation.				
	By:					
Director of Fina	•		Date			
Distribution: CITY						
□ CONTR						
☐ DESIGN PROFESSIONAL						

**REMINDER:** CONTRACTOR is responsible for considering the effect this Change Order may have on its ability to meet or exceed the D/M/WBE participation amounts in its Contractor Utilization Plan (CUP) as amended by any previously approved Request for Modification/Substitution. If CONTRACTOR will not be able to achieve the approved participation amounts in performing the work included within this Change Order, or if CONTRACTOR needs to retain the services of additional D/M/WBEs not previously listed in its CUP, CONTRACTOR is advised to submit a Request for Modification/Substitution.



# **WORK CHANGE DIRECTIVE**

Project /Contract Number 81000978/1628

Project Title City Wide Sewer Main Rehabilitation Fiscal Year 2022

MISSOURI		Data of languages		
No.:		Date of Issuance:		
TO: (CONTRACTOR)				
You are directed to proceed promptly with th	e following wor	k:		
Description:				
Purpose of Work Change Directive:				
Attachments: (List documents supporting cha	ange)			
If the above work results on a change in the thereon will involve one or more of the follow				der based
Method of determining change in Contract Price:	in	Meth	od of determining change in Contract Times:	
☐ Unit Prices		☐ CONTRACTOR's Records		
□ Lump Sum		☐ DESIGN PROFESSIONAL's Records		
☐ As Stipulated in General Conditions		☐ City's Records		
□ Other		☐ Other		
Estimated increase (decrease) in Contract P	rice:	Estimated incre	ase (decrease) in Contract Time	es:
\$		Substantial Con	npletion:	days;
If the change involves an increase, the estimated		Final Completio	n:	days.
Amount is not to be exceeded without further		If the change involves an increase, the estimated times		
authorization.		are not to be exceeded without further authorization.		
Recommended:	Recomm	nended:	Recommended:	
DESIGN PROFESSIONAL	Constructio	n Manager	City	
BEGIGINT INC. EGGIGIWAE		n managor	O.l.y	
By (Authorized Signature)	By (Authorize	ed Signature)	By (Authorized Signature)	
Distribution:	□ De	esign Professiona onsultant		



# WORK CHANGE DIRECTIVE ("WCD") INSTRUCTIONS

[Note: Do not attach these instructions to the WCD Form]

#### A. GENERAL INFORMATION

This document was developed for use in situations involving changes in the Work which, if not processed expeditiously, might delay the Project. These changes are often initiated in the field and may affect the Contract Price or the Contract Times. This is not a Change Order, but only a directive to proceed with Work that may be included in a subsequent Change Order. If the WCD may result in an increase in the Contract Price, a contract impact cost analysis must be performed prior to issuing the WCD. Availability of funds and authorization to expend funds must be part of the analysis.

For supplemental instructions and minor changes not involving a possible change in the Contract Price or the Contract Times a Supplemental Design Instruction may be used.

#### **B. COMPLETING THE WORK CHANGE DIRECTIVE FORM**

Based on conversations between Design Professional, City's Representative and CONTRACTOR, Design Professional must complete the following:

DESCRIPTION: shall include a summary of the Work included in the WCD. Additional information may be attached to the WCD to further define the scope.

PURPOSE OF WORK CHANGE DIRECTIVE: will identify clearly if the Work included in the WCD is an addition, deletion, revision, or some combination.

ATTACHMENTS: shall identify all attachments included in and made a part of the WCD. Be certain that attachments are clearly labeled.

METHOD OF DETERMINING CHANGE, IF ANY, IN CONTRACT PRICE: Mark the method to be used in determining the final cost of Work involved and the estimated net effect on the Contract Price. If the change involves an increase in the Contract Price and the estimated amount is approached before the additional or changed Work is completed, another WCD must be issued to change the estimated price. Do not leave blank spaces or write "To be determined" (or "TBD"). An estimated dollar figure must be assigned to the Work. If the WCD is not likely to change the Contract Price, the space for estimated increase (decrease) should be marked "No Change in Price".

METHOD OF DETERMINING CHANGE, IF ANY, IN CONTRACT TIMES: Mark the method to be used in determining the change in Contract Times and the estimated increase or decrease in Contract Times. If the change involves an increase in the Contract Times and the estimated times are approached before the additional or changed Work is completed, another WCD must be issued to change the times or CONTRACTOR may stop the changed Work when the estimated times are reached. Do not leave blank spaces or write "To be determined" (or "TBD"). If the WCD is not likely to change the Contract Times, the space for estimated increase (decrease) should be marked "No Change in Times".

Once Design Professional has completed and signed the form, all copies should be sent to CITY for authorization because Design Professional does not have authority to authorize changes in Price or Times. Once authorized by CITY, a copy must be sent by Design Professional to CONTRACTOR. Price and Times may only be changed by Change Order signed by CITY, Design Professional, and CONTRACTOR. If the value of the work included in the WCD exceeds the contingency or budget available for the contract, staff must obtain written approval from the Director or his or her designee before the WCD is issued. A Director or his or her designee may not approve a WCD that will exceed City Council authorization. If the work included in the WCD is needed as a result of an emergency, staff may proceed with the issuance of the WCD without prior written approval even if the value of the work added is expected to exceed the contract contingency balance.

Once the Work covered by this directive is completed or final cost and times are determined. CONTRACTOR must submit proper documentation for inclusion in a Change Order.

IF THIS IS A DIRECTIVE TO PROCEED WITH A CHANGE THAT MAY AFFECT THE CONTRACT PRICE OR THE CONTRACT TIMES A CHANGE ORDER, IF ANY, MUST BE PROCESSED PROMPTLY.

# SECTION 01000 – GENERAL PROJECT REQUIREMENTS

#### PART 1 - GENERAL

#### 1.01 SUMMARY

A. This section covers the general project requirements for all projects.

#### 1.02 RELATED SECTIONS

- A. Section 00700 General Conditions.
- B. Section 00800 Supplementary Conditions.
- C. Section 01015 Specific Project Requirements.
- D. Section 01020 Record Documents.
- E. Section 01300 Submittals.
- F. Section 01566 Cleanup Operations.
- G. Section 01570 Temporary Erosion Control.
- H. Section 01580 Project Signs.
- I. Section 01581 Public Communications.
- J. Section 02180 Clearing and Grubbing.
- K. Section 02190 Demolition and Disposal of Debris.
- L. Section 02200 Earthwork.
- M. Section 02949 Tree Protection, Removal and Replacement.

#### 1.03 CODES AND STANDARDS

A. By reference, as applicable for the Work being performed.

#### 1.04 SUBMITTALS

- A. Submit as specified in Section 01300 Submittals.
- B. Project Communications:
  - 1. Progress Meeting Minutes.
- C. Other:
  - 1. Description and location of offsite storage arrangements.
  - 2. Construction Site Plan.
  - 3. Safety Representative.

# 1.05 QUALITY ASSURANCE

A. The Contractor is responsible for the quality assurance and quality control of the Work.

# 1.06 PRODUCT DELIVERY, STORAGE AND HANDLING

- A. Storage of materials and equipment shall conform to manufacturer's recommendations.
- B. Storage of equipment and material shall not interfere with public access and/or safety.
- C. All material shall be protected from weather. Gaskets shall be protected from exposure to sunlight.
- D. Offsite Storage:
  - 1. Offsite storage arrangements shall be approved by the City for all materials and equipment.

- 2. It is the Contractor's sole responsibility to provide adequate and satisfactory security and protection.
- 3. Offsite storage facilities shall be bonded and accessible to City.

# E. Preparation for Shipment:

- 1. All materials and equipment incorporated into the project shall be suitably packaged to facilitate handling and protect against damage during transit and storage.
- 2. Painted surfaces shall be protected against impact, abrasion, discoloration, and other damage. All painted surfaces, which are damaged prior to acceptance of materials and equipment, shall be repainted to the satisfaction of the City.
- 3. Pipe and fitting linings shall be protected against damage.
- 4. Each item, package, bundle of material, or piece of equipment shall be tagged or marked as identified in the delivery schedule or on the Shop Drawings. Complete packing lists and bills of material shall be included with each shipment.

# 1.07 MATERIALS SELECTION AND ACQUISITION

- A. The Contractor shall not use materials or equipment removed from existing premises, except as specifically permitted by the Contract Documents. All products shall be new, never used before, unless otherwise specified.
- B. Provide interchangeable components of the same manufacturer, for similar removable components, such as: T-bolts, glands, gaskets, manhole rings and covers, etc.

#### 1.08 CONSTRUCTION SITE PLAN

- A. Unless otherwise specified in Section 01015 Specific Project Requirements, prior to the start of work, the Contractor shall submit a site plan showing the locations and dimensions of temporary facilities which include, but are not limited to, the following layouts and details:
  - 1. Equipment and material storage area (on-site and off-site).
  - 2. Access and haul routes.
  - 3. Avenues of ingress/egress in fenced areas.
  - 4. Details of the fence installation.
  - 5. Any areas which may have to be protected to prevent the tracking of mud.
  - 6. Indicate if a supplemental or other staging area is being utilized.
  - 7. Show locations of safety and construction fencing, job site trailer, construction entrances, trash dumpsters, temporary sanitary facilities and parking areas for project personnel.
  - 8. Indicate locations of concrete washout facilities.

#### 1.09 EASEMENTS AND RIGHTS-OF-WAY

A. The City will furnish the Site in accordance with Section 00700 - General Conditions. The Contractor shall confine construction operations to the immediate vicinity of the Site shown in the Contract Documents and shall use due care in placing construction tools, equipment, excavated materials, construction materials and supplies to cause the least possible damage to property and least possible interference with public traffic.

# B. On Private Property:

- 1. The permanent easements are as noted in the Contract Documents. No additional temporary construction easements have been obtained, unless otherwise indicated in the Contract Documents. The Contractor shall set stakes to mark the boundaries of construction easements across each private property. The stakes shall be protected and maintained until completion of the Work. After cleanup has been completed in accordance with Section 01566 Cleanup Operations, the Contractor shall remove all construction stakes.
- 2. The Contractor shall not enter any private property outside the designated construction easement boundaries without written permission from the owner of the property.
- 3. Should it become necessary to use or occupy the land beyond the limits of the Site (as defined by Section 00700 General Conditions), the Contractor shall obtain a written agreement with each affected property owner and tenant. Each agreement shall clearly outline the terms for which the Contractor may utilize the property and shall be fully executed by the Contractor, the property owner and the tenant (when applicable).
- 4. Whenever the easement is occupied by crops which will be damaged by construction operations, the Contractor shall notify the property owner sufficiently in advance so that the crops may be removed before the Work is started. The Contractor is responsible for all damage to crops outside the easement and shall make satisfactory settlement for the damage directly with the property owner.
- 5. Where the Work impacts fields that are leveled for irrigation or terraced, the Contractor shall relevel irrigated fields and replace all terraces to their original or better condition and to the satisfaction of the property owner.

# C. Crossing State Highways:

1. The City has obtained permission from the Missouri Department of Transportation (MoDOT) for the construction of the Work. The Contractor shall secure all necessary MoDOT permits and post bond as required for construction within the limits of the MoDOT right-of-way. All work within MoDOT right-of-way shall be in conformance with MoDOT regulations. The permit must be secured before any construction is started within MoDOT right-of-way.

#### 1.10 MAIL BOXES

- A. The U.S. Post Office Department's regulations prohibit the delivery of mail to addresses where there are no mailboxes or where the mailboxes are not readily accessible because of construction excavation.
- B. The Contractor's execution of the Work shall not impede delivery of the mail. The Contractor shall ensure that all mail delivery to all mail boxes is uninterrupted. All excavated material, equipment, supplies shall be kept clear of mail boxes to allow normal access for mail delivery personnel and vehicles.
- C. When removal of a mail box is necessary to facilitate the Work, it shall be removed, stored and re-set to its original position and elevation. From the time a mail box is removed, it shall be re-set and the surrounding area stabilized and restored within 24 hours.

#### 1.11 LINES AND GRADES

- A. All Work shall be done to the lines, grades and elevations indicated in the Contract Documents.
- B. Basic horizontal and vertical control points are provided in the Contract Documents. All additional survey, layout and measurement work shall be performed by the Contractor as a part of the Work.
- C. The Contractor shall provide an experienced instrument person, competent assistants and all instruments, tools, stakes and other materials required to complete the survey, layout and measurement work.
- D. The Contractor shall provide qualified personnel, materials and equipment (tools, stakes and other materials) as may be required for the following tasks needed in the Work:
  - 1. Establish or designate control points.
  - 2. Establish construction easement boundaries.
  - 3. Verify survey.
  - 4. Verify layout shown on the Contract Documents.
  - 5. Verify and document work performed by the Contractor.

These efforts shall be included in the Contractor's bid price and performed at no additional cost to the City.

- E. The Contractor shall remove and reconstruct, at no additional cost to the City, any Work that was improperly installed or improperly located.
- F. See Section 01020 Record Documents, paragraph SURVEY REQUIREMENTS for additional requirements.

#### 1.12 CONNECTIONS TO EXISTING FACILITIES

- A. Unless otherwise specified or indicated, the Contractor shall make all necessary connections to existing facilities. This includes, but is not limited to, structures, drain lines, water utilities, sewer utilities, gas utilities, communications utilities and electric utilities. In each case, the Contractor shall receive permission from the City or the owning utility prior to undertaking a connection. The Contractor shall protect facilities against deleterious substances and damage.
- B. Connections to existing facilities that are in service shall be thoroughly planned in advance. All required equipment, material and labor shall be on hand at the time of undertaking the connections. Work shall proceed continuously (around the clock) to complete connections in the minimum time possible. Operation of valves or other appurtenances on existing utilities, when required, shall be by or under the direct supervision of the owning utility.

#### 1.13 UNFAVORABLE CONSTRUCTION CONDITIONS.

- A. During unfavorable weather, wet ground, or other unsuitable construction conditions, the Contractor shall confine operations to Work that will not be adversely affected by such conditions.
- B. No portion of the Work shall be constructed under conditions that would adversely affect the quality or efficiency thereof, unless special means or precautions are taken by the Contractor to perform the Work in a manner acceptable to the City.

# 1.14 UNDERGROUND FACILITIES AND ASSOCIATED RESTORATION

- A. As provided in Section 00700, paragraph 4.04 of the General Conditions, the Contractor shall perform all cutting and patching required for the Work and as may be necessary in connection with locating all underground facilities, installation of Work, uncovering Work for inspection or for the correction of defective Work.
- B. The Contractor shall perform all cutting and patching required for and in connection with the Work, including but not limited to the following:
  - 1. Removal of improperly timed Work.
  - 2. Removal of samples of installed materials for testing.
  - 3. Alteration of existing facilities.
  - 4. Installation of new Work.
- C. The Contractor shall provide all shoring, bracing, supports and protective devices necessary to safeguard all Work and existing facilities during cutting and patching operations. The Contractor shall not undertake any cutting or demolition that may affect the structural stability of the Work or existing facilities without City's approval.
- D. Materials shall be cut and removed as required to complete the Work. Materials shall be removed in a careful manner, with no damage to adjacent facilities or materials. The Contractor shall remove all excavated materials from the site that cannot be incorporated in the Work.
- E. All Work and existing facilities affected by cutting operations shall be restored with new materials, or with salvaged materials acceptable to City, to obtain a finished installation with strength, appearance and functional capacity required to match the existing area. If necessary, entire surfaces shall be patched and refinished.
- F. The Contractor, at no extra cost to the City, shall replace all surface features damaged, removed or so designated to be replaced.

## 1.15 ENVIRONMENTAL PROTECTION

- A. Laws and Regulations:
  - 1. The Contractor shall conform to all laws and regulations as required by Section 00700 General Conditions, Article 6 Contractor's Responsibilities.
- B. Storm Water Runoff:
  - 1. Storm Water Pollution Prevention Plan (SWPPP): As required by Section 00700 General Conditions, Article 6 Contractor's Responsibilities.
  - 2. Erosion Sediment Control: See Paragraph 1.25.
  - 3. The Contractor shall prevent the pollution of drains and watercourses by sanitary wastes, sediment, debris and other substances resulting from construction activities. See paragraph 1.38.
  - 4. Dewatering: As required by Section 02200 Earthwork.
  - 5. Concrete Washout Facilities: As required by Section 01566 Cleanup Operations.
- C. Air Pollution:
  - 1. Burning: No open burning will be permitted.
  - 2. Dust Control: See paragraph 1.37.
- D. Other Construction Activities:
  - 1. Disposal of Demolition Material: As required by Section 02190 Demolition.
  - 2. Disposal of Debris: Section 02180 Clearing and Grubbing and Section 02200 Earthwork.

- 3. Protection of Wetlands: As shown on the Drawings or as specified in Section 01015 Specific Project Requirements.
- 4. Floodplains: As shown on the Drawings or as specified in Section 01015 Specific Project Requirements.
- 5. Cleanup and Site Maintenance: As required by Section 01566 Cleanup and Site Maintenance.

## 1.16 LICENSES, PERMITS, AND CERTIFICATES

- A. Requirements for licenses, permits and certificates are provided in Section 00700 General Conditions, paragraph 6.09.
- B. Permitting exceptions (if any) are noted in Section 00800 Supplementary Conditions.

#### 1.17 APPLICABLE CODES

A. Standard specifications of the Kansas City, Missouri Department of Public Works are, by reference, hereby made a part of this contract specifications. See Section 01015 – Specific Project Requirements for additional information.

#### 1.18 REFERENCE STANDARDS

A. See Section 00700 – General Conditions, paragraph 3.02 for references to standards and specifications of technical societies.

#### 1.19 PRECONSTRUCTION CONFERENCE

- A. A Preconstruction Conference will be held in accordance with Article 2 of the General Conditions. The conference will be held at a mutually agreed time and location. The conference shall be attended by:
  - 1. Contractor and the project superintendent.
  - 2. Design Professional.
  - 3. Resident Project Representative.
  - 4. Representatives of City.
- B. Other participants as requested by the Contractor, City, or Design Professional; such as the following:
  - 1. Principal Subcontractors.
  - 2. Representative of principal suppliers and manufacturers as appropriate.
  - 3. Utility Company representatives.
  - 4. Governmental representatives as appropriate.
  - 5. The Contractor shall bring to the conference the Preliminary Schedules described in Article 2 of the General Conditions (Preliminary Project Schedule, Preliminary Schedule of Values, Preliminary Schedule of Shop Drawings and Samples) and other pertinent information.
- C. The purpose of the conference is to designate responsible personnel and to establish a working relationship. Matters requiring coordination will be discussed and procedures for handling such matters established. The agenda shall include, but not limited to, the following:
  - 1. Contractor's Preliminary Schedules.
  - 2. Document Management.
  - 3. Processing Applications for Payment.
  - 4. Maintaining record documents and electronic data requirements.
  - 5. Critical Work sequencing.
  - 6. Field decisions and Change Orders.

- 7. Use of premises, field office, material storage areas, security, housekeeping, and City's needs.
- 8. Major equipment deliveries and priorities.
- 9. Contractor's assignment for Safety Representative.
- 10. Expectations and the Contractor's plan for Environmental Protection.
- D. City or Design Professional will preside at the conference, will arrange for keeping the minutes and will distribute the minutes to all persons in attendance.

#### 1.20 PROGRESS MEETINGS

- A. The Contractor shall schedule and hold progress meetings at least monthly, at other times as requested by the City or as needed by the progress of the Work. The Contractor, City, Design Professional, and all Subcontractors active on the Site shall be represented at each meeting. The Contractor may, at their discretion, request attendance of their suppliers, manufacturers or other utilities.
- B. The Contractor shall preside at the meeting. Meeting minutes shall be prepared and distributed by the Contractor after review by the City or Design Professional. The purpose of the meetings will be to review the progress of the Work, maintain coordination of efforts, discuss changes in scheduling and resolve problems which may have developed on the project.

## 1.21 SAFETY REPRESENTIVE

- A. In accordance with Section 00700 General Conditions, Article 6 Contractor's Responsibilities, the Contractor shall submit the name and complete contact information for the person designated as the Safety Representative for the Project.
- B. In accordance with Section 01300 Submittals, This information shall be submitted prior to the Preconstruction Conference.
- C. If the Safety Representative changes during the Project, the Contractor shall designate a new person to fulfill the role and submit their name and complete contact information.

#### 1.22 SITE ADMINISTRATION

A. The Contractor is responsible for all areas of the site used by their personnel and all Subcontractors in the performance of the Work. The Contractor will exert full control over the actions of all employees and other persons with respect to the use and preservation of property and existing facilities, except such controls as may be specifically reserved to Owner or others. The Contractor has the right to exclude from the site all persons who have no purpose related to the Work or its inspection and may require all persons on the site to observe the same regulations as their personnel.

#### 1.23 CLEAN-UP

A. The Contractor shall conduct cleanup operations in accordance with Section 01566 – Project Cleanup.

#### 1.24 FINAL ACCEPTANCE

A. Final Acceptance of the Work shall be in accordance with Section 00700 – General Conditions, Article 14.

#### 1.25 EROSION AND SEDIMENT CONTROL

A. Work associated with erosion and sedimentation control shall be done in accordance with Section 01570 – Temporary Erosion and Sediment Control.

#### 1.26 STREET LIGHTS

A. Relocation or restoration of streetlights due to construction interference shall be included in the Contractor's Bid Price. No separate measurement and payment will be made. The Contractor shall notify and coordinate street light relocations with the Public Works Department:

Street Lights Division Phone: (816) 513-9500.

## 1.27 PROJECT SIGNS

A. Work associated with Project signs shall be done in accordance with Section 01580 – Project Signs.

## 1.28 RESTORATION

A. The Contractor shall replace all surface material and shall restore all paving, curbs, gutters, sidewalks, driveways, shrubbery, fences, sod and all other features disturbed to a condition of equal to or better than before the work began, furnishing all material, labor and equipment incidental thereto.

#### 1.29 WATER

- A. The City will furnish, without charge, all water necessary for the Work (i.e., filling, flushing, testing and disinfecting completed water lines). The Contractor shall make arrangements with the City for all water used.
- B. Use of the City's water facilities shall be at the direction of the Water Services Department so that water is not wasted and service to customers is not impaired.
- C. Any water furnished by the City must be obtained from an existing City main.
- D. The Contractor shall use a Reduced Pressure Zone (R.P.Z.) Backflow Preventer and meter when connected to the City's water system. The Contractor shall contact the Kansas City Fire Department (KCFD) at (816) 513-4645 to purchase a hydrant meter permit. After securing a hydrant meter permit from KCFD, the Contractor shall present the permit to the Consumer Services desk located at Water Services Department headquarters, 4800 E. 63<sup>rd</sup> Street, KCMO. The Contractor shall apply for and pay Consumer Services the refundable security deposit. If approved, the Contractor shall contact the Water Services Backflow Department at (816) 513-4797 to schedule the installation of the R.P.Z./Meter (hydrant meter). The Contractor shall provide the location of the hydrant where the R.P.Z./Meter is to be installed. The Contractor shall contact the Backflow Department to have the R.P.Z./Meter moved or returned to Water Services. Jetting and Vacuum trucks with approved backflow prevention devices or air gap separation are not required to utilize a R.P.Z. backflow preventer; however, a meter to track water usage shall be used at all the times. The Jetter/Vac Contractor shall contact the Water Services Backflow Department for issuance of the meter and pay the associated refundable security deposit. In all cases, the Contractor is solely responsible for any and all damage to the equipment issued by the Water Services Backflow Department. The cost to repair the damage or the cost of complete replacement of the unit shall be deducted from the security deposit.

E. All costs for labor, material, equipment and services needed to obtain water for construction purposes shall be included in the Bid. No separate measurement or payment will be made to make connections.

#### 1.30 OPERATION OF EXISTING VALVES

- A. The Contractor shall not operate any valves on the City's system without direct supervision from a Water Services Department representative.
- B. If the Contractor needs valves operated, the request shall be made at least forty-eight (48) hours in advance to Water Services for such operation, also giving notice to any affected customers/properties in accordance with the notification requirements outlined in Section 01581 Public Communications.
- C. The hydrant branch valves may be operated in the presence of a Water Services Department representative with no official advance notification.
- D. All fire hydrants and water valves shall be kept free from obstruction and available for use at all times.

#### 1.31 BARRICADES AND LIGHTS

- A. All streets, roads, highways and other public thoroughfares which are closed to traffic shall be protected by effective barricades and acceptable warning signs. Barricades shall be located per the approved traffic control plan and associated permit.
- B. All trenches and other excavations shall be covered and shall have suitable barricades, signs and lights to provide adequate protection to the public.
   Obstructions such as material piles and equipment shall be provided with similar warning signs and lights.
- C. All barricades and obstructions shall be illuminated with warning lights from sunset to sunrise. Material storage and execution of the Work on or alongside public streets and highways shall cause the minimum obstruction and inconvenience to the traveling public.
- D. All barricades, signs, lights and other protective devices shall be installed and maintained in conformity with applicable statutory requirements and as required by the authority having jurisdiction; such as, Work within railroad right-of-way, highway right-of-way, etc.

#### 1.32 EXISTING FENCING

- A. All existing fences affected by the Work shall be maintained by the Contractor until completion of the Work. Fences which interfere with construction operations shall not be relocated or dismantled until written permission is obtained from the owner of the fence and the period the fence may be left relocated or dismantled has been agreed upon.
- B. Where fences must be maintained across the construction easement, adequate gates shall be installed. Gates shall be kept closed and locked at all times when not in use.
- C. On completion of the Work across any tract of land, the Contractor shall restore all fences to their original location and to their original or better condition.

#### 1.33 SAFETY FENCING

A. Provide fencing along the construction site at all open excavations and tunnels to control access by unauthorized people.

- B. The safety fencing must be a high visibility orange colored, high density polyethylene grid or approved equal, a minimum of 48 inches high and maximum mesh size of 2 inches, supported and tightly secured to steel posts located on maximum 10-foot centers, constructed at the approved location.
- C. Remove the fence from the work site upon completion of the Work.

#### 1.34 PROTECTION OF PUBLIC AND PRIVATE PROPERTY

- A. The Contractor shall protect, shore, brace, support, and maintain all underground pipes, conduits, drains and other underground construction uncovered or otherwise affected by the construction operations.
- B. All pavement, surfacing, driveways, curbs, gutters, sidewalks, buildings, utility poles, guy wires, fences, and all other features and structures affected by construction operations, together with all sod and shrubs in yards, parkways, medians and green spaces, shall be restored to their original condition, whether within or outside the right-of-way or easement. All replacements shall be made with new materials.
- C. Work associated with tree protection, removal and replacement shall be done in accordance with Section 02949 Tree Protection, Removal and Replacement.

#### 1.35 DAMAGE TO EXISTING PROPERTY

- A. The Contractor is solely responsible for any damage to existing features, structures, Work, materials, or equipment because of their operations and shall repair or replace any damaged features, structures, Work, materials, or equipment to the satisfaction of the City and at no additional cost to the City.
- B. The Contractor shall protect all existing structures and property from damage and shall provide bracing, shoring, or other work necessary for such protection.
- C. The Contractor is responsible for all damage to streets, roads, curbs, sidewalks, highways, shoulders, ditches, embankments, culverts, bridges, or other public or private property, which may be caused by transporting equipment, materials, or personnel to or from the Work. The Contractor shall make satisfactory and acceptable arrangements with the agency having jurisdiction over the damaged property concerning its repair or replacement.

#### 1.36 NOISE CONTROL

- A. The Contractor shall conduct construction operations as described herein and in compliance with the City of Kansas City, Missouri Code of Ordinances, Chapter 46 NOISE CONTROL.
- B. The Contractor shall take all reasonable measures to avoid unnecessary noise. Such measures shall be appropriate for the normal ambient sound levels in the area during working hours. All construction machinery and vehicles shall be equipped with practical sound-muffling devices and operated in a manner to cause the least noise, consistent with the efficient performance of the Work.
- C. During construction activities on or adjacent to occupied buildings and when appropriate, the Contractor shall erect screens or barriers effective in reducing noise in the building and shall conduct their operations to avoid unnecessary noise which might interfere with the activities of the building occupants.

D. All work including, but not limited to, excavation, demolition, alteration, or repair being performed in or adjacent to a residential area other than between the hours of 7:00 a.m. and 6:00 p.m. on weekdays, except in the case of urgent necessity in the interest of public safety, shall require a letter of permission from the Water Services Department of the City of Kansas City, Missouri.

#### 1.37 DUST CONTROL

- A. The Contractor shall control dust in accordance with Section 01566 Cleanup Operations, paragraph DUST CONTROL. The Contractor shall take all reasonable measures to prevent unnecessary dust. Earth surfaces subject to dusting shall be kept moist with water or by the approved application of an approved chemical suppressant. When practicable, dusty materials in piles or in transit shall be covered to prevent blowing.
- B. Buildings or operating facilities which may be affected adversely by dust shall be adequately protected from dust. Existing or new machinery, motors, instrument panels, or similar equipment shall be protected by suitable dust screens. Proper ventilation shall be included with dust screens.

#### 1.38 POLLUTION CONTROL

A. The Contractor shall prevent the pollution of drains and watercourses by sanitary wastes, sediment, debris or other substances resulting from the construction activities. No sanitary wastes will be permitted to enter any drain or watercourse other than sanitary sewers. No sediment, debris, or other substance will be permitted to enter sanitary sewers and all reasonable measures will be taken to prevent such materials from entering any drain or watercourse.

#### 1.39 SECURITY

- A. The Contractor is solely responsible for security and protection of the site. This includes protecting all Work, materials, equipment, existing facilities and all temporary facilities against theft, vandals and access by unauthorized persons.
- B. No claim shall be made against the City by reason of an act of an employee or trespasser. The Contractor shall make good on all damage and theft of property resulting from the Contractor's failure to provide adequate security measures.

#### 1.40 PARKING

A. The Contractor shall provide and maintain suitable parking areas for the use of all City personnel, construction workers and others performing work or furnishing services in connection with the Project. Suitable parking is required to avoid the need for parking personal vehicles where they may interfere with traffic, City's operations, or construction activities.

PART 2 - PRODUCTS

Not used.

PART 3 - EXECUTION

Not used.

END OF SECTION

# SECTION 01015 - SPECIFIC PROJECT REQUIREMENTS

#### PART 1 - GENERAL

#### 1.01 SUMMARY

A. This section covers the modification of specifications for this Project. Any specification that is modified for this Project is listed in Part 3 of this Section by Division. If the Division or specification is not included in this Section, then the Project specification in the Division remains intact.

#### 1.02 SPECIFICATION MODIFICATIONS

A. In the event Section 01015 – Specific Project Requirements conflicts with other project specifications of Divisions 01 through 06; the requirements of this Section shall govern.

## 1.03 RELATED SECTIONS

- A. Section 01000 General Project Requirements.
- B. Section 01300 Submittals.
- C. Section 01320 Construction Progress Documentation.
- D. Section 01581 Public Communications.
- E. Section 02505 Private Building Sewers.
- F. Section 06010 Sanitary Sewer Manhole Castings.

## 1.04 QUALITY ASSURANCE

A. The Contractor is responsible for the quality assurance and quality control of the Work.

# 1.05 INFORMATION PROVIDED BY THE CITY

A. As provided in the Contract Documents.

# 1.06 DESCRIPTION OF PROJECT

- A. The work to be performed under these Contract Documents shall be consistent with Section 00700 General Conditions in the construction, installation, and completion of all work required in connection with the City Wide Sewer Main Rehabilitation Fiscal Year 2022 in Kansas City, Missouri.
- B. The work to be performed under these Construction Contract Documents is generally described as follows:

Installation of all materials necessary for removal, replacement, and rehabilitation of existing sewer mains and the structures in the wastewater collection system and all other miscellaneous work as directed by the Water Services Department. No guarantee is made as to the value of the work that will be assigned. Work will be assigned by means of Work Orders on an as

needed basis. In the event that the unit price cost does not exist for the work assigned, the cost shall be determined in accordance with Article 11 of the General Conditions. All work will be in Kansas City, Cass, Clay, Jackson and Platte Counties, Missouri. At its sole discretion, the City deserves the right to renew this contract up to a maximum of two (2) renewals.

The construction and removal of pipelines and conduits will be done by the following method:

Open-Cut AND/OR Cured-In-Place-Pipe (CIPP), or other trenchless reconstruction proven technologies.

- The process shall be a custom designed pipe that will provide structural repair to the host pipe.
- The process must be the most effective in reducing infiltration.
- There must be independent third-party verification of long-term physical properties and the enhancement factor in pipe design.
- The end pipe product shall not reduce sewer flow after installed in the host pipe. An ISO 9001:2000 quality control and assurance program, or equal, must be in place for engineering applications, manufacturing and installation. Independent verification of this program is required.
- A vertically integrated company is an advantage.
- A 24-hour emergency response time is mandatory. The contractor shall respond to City's inquiries within 24 hours.

# 1.07 CONTRACT DRAWINGS

A. The Drawings on which the Form 00412 Adjustment Unit Prices and Contract are to be based are entitled "City Wide Sewer Main Rehabilitation". The Drawings are to be supplemented by additional shop and dimension drawings of materials and equipment and other drawings where specified. The following drawings are included in the Drawings:

Drawing	Sheet Numbe	
Number	r	Title
N/A	N/A	N/A

# 1.08 MATERIALS FURNISHED BY THE CITY

A. The City will provide the following equipment or materials to be used for the Project. All materials required to complete the Work in accordance with the Contract Documents shall be furnished, installed, and paid for by the Contractor.

1. No equipment or materials will be provided by the City

# 1.09 SEQUENCE OF WORK

- A. Contractor shall proceed with the work in the following general sequence for each segment of sewer.
  - 1. Where excavation is required, call 1-800-DIGRITE or 811 to confirm location of underground utilities in accordance with Missouri One Call System requirements.
  - 2. Take Preconstruction Photographs.
  - 3. Contractor shall set up bypass pumping operations as necessary.
  - 4. Contractor shall remove and dispose of waste materials.
  - 5. Contractor shall perform the pre-construction television inspection of the sewer if needed.
  - 6. Contractor shall locate all active service connections.
  - 7. Contractor shall replace/rehabilitate all pipe specified.
  - 8. Contractor shall reconnect all active service connections.
  - 9. Contractor shall perform Post CIPP Open Cut Lateral Replacement or Later Connection Full Wrap CIPP Short Liner, if mainline sewer is located in the Separate Sewer System or directed by the City.
  - 10. Contractor shall perform site restoration.
  - 11. Contractor shall perform the post-construction television inspection of the sewer.
  - 12. Contractor shall rehabilitate/replace manholes

# 1.10 CONSTRUCTION SCHEDULE

The Contractor is obligated to complete the rehabilitation/replacement of a minimum 28 miles of the sewer distribution system 400 calendar days from the Notice to Proceed. After the first 100 days for site analysis, cleaning, and preparation of sewer lines, Contractor shall have the following CIPP quantity goals to complete within 100 day periods:

Days from Notice to Proceed	CIPP Quantity (miles)
0 - 100	0 - 3
101 - 200	9
201 - 300	10
301 - 400	9

CIPP quantity goals in the 100 day periods are flexible depending on any quantities of large diameter pipes rehabilitated. However the Contractor must rehabilitate a minimum

of 5 miles of CIPP each 100 days after the first 100 days from Notice to Proceed. The overall contract minimum obligation is 28 miles of rehabilitation/replacement within 400 calendar days from the Notice to Proceed

# PART 2 - PRODUCTS

Not Used.

# PART 3 – EXECUTION

- 3.01 DIVISION 1 GENERAL REQUIREMENTS, SPECIFICATION MODIFICATIONS
  - A. Division 1 General Requirements is modified as follows:
  - B. Section 01000 General Project Requirements is modified as follows:
    - 1. In accordance with paragraph SUBMITTALS, the Contractor is not required to provide a Construction Site Plan.
    - 2. PERMITS and DEGRADATION FEES. Contractor shall be responsible for all costs of permits and degradation fees pertaining to the scope of work in this contract. Public Works Department will require an excavation permit for each individual manhole excavation and a degradation fee for each area of pavement disturbed within the street right-of-way.
  - C. Section 01300 Submittals
    - 1. Schedule of Values.
    - 2. As provided in the General Conditions, and after review of the preliminary progress schedule at the preconstruction conference and before submission of the first Application for Payment, Contractor shall prepare and submit to City for review a Schedule of Values for the construction phases of the project. The Schedule of Values, showing the estimated quantity and value of each kind of work must be approved by City before any Application for Payment is prepared.
    - D. Preconstruction Conference.
      - a. Preliminary Project Schedule, submit one (1) copy.
      - b. Project Baseline Schedule, submit one (1) copy.
      - c. Documents that are to be submitted in hard copy format are to be delivered to the following:

Water Services Department 4800 East 63<sup>rd</sup> Trafficway Kansas City MO 64130-4626 United States of America Attn: Paul South

Project Manager

# E. Section 01320 – Construction Progress Documentation

- 1. In accordance with Section 01320, paragraph 1.06, Contractor shall provide a Schedule Level that meets the minimum requirements of a Level 2 Detail Schedule.
- 2. In accordance with Section 01320, paragraph 1.08, a Cost Correlation is not a requirement of the Project.
- 3. The Contractor shall prepare all schedules using Microsoft Project.
- G. Section 01581 Public Communications
  - 1. There is no public meeting required for this contract.

## 3.02 DIVISION 2 – SITEWORK, SPECIFICATION MODIFICATIONS

- A. Division 2 is modified as follows:
- B. Section 2505 Private Building Sewers VERIFICATION OF SERVICE CONNECTIONS. For each service connection encountered, the Contractor shall verify the type (sanitary or storm) and status (live or inactive) by dye testing, television inspection, or combination thereof.
- 3.03 DIVISION 3 CONCRETE, SPECIFICATION MODIFICATIONS
  - A. Division 3 is modified as follows: No Modifications.
- 3.04 DIVISION 5 METALS, SPECIFICATION MODIFICATIONS
  - A. Division 5 is modified as follows: No Modifications.
- 3.05 DIVISION 6 WOODS AND PLASTICS, SPECIFICATION MODIFICATIONS
  - A. Division 6 is modified as follows:
  - B. Section 06010 CIPP

- 1. ODOR CONTROL. Contractor shall use an odor neutralizer if during or after the lining operations the odors are present near or inside a residence or business. Contractor shall use Ecosorb by OMI Industries or approved equal.
- 2. OPERATION OF EXISTING SEWER. The capacity of the existing sewer must be maintained. Contractor shall provide temporary bypass facilities to maintain the capacity of the sewer. When pumping and bypassing is required, the Contractor shall supply all equipment necessary to divert the flow of wastewater around the main sewer section being televised, cleaned or rehabilitated. No sewage shall be discharged into surrounding waterways. The Contractor will be held responsible for any wastewater backups caused by his operations and any damage to public or private property as a result of wastewater backing up.
- 3. SERVICE CONNECTIONS. Contractor is to install Full Wrap CIPP Short Liners of 18-inches for all service laterals that are reestablished within the separated sewer area of Kansas City, Missouri or as directed by the City. For service laterals in the separated sewer area that are unable to be lined with CIPP Short Liners, contractor shall open cut and replace the lateral up to 5 linear feet from the connection to the main line. Open cut lateral repair should be performed post mainline CIPP in accordance with detail 06010-1 CIPP LINED PIPE SADDLE CONNECTION.

END OF SECTION

#### SECTION 01270 – UNIT PRICE AND MEASUREMENT PROCEDURES

#### PART 1 – GENERAL

#### 1.01 MOBILIZATION

- **A.** Mobilization of equipment costs associated with these items shall be included in the unit cost items in the proposal.
- **B.** Delivery of materials, small tools and various items of equipment required for the construction will not be paid at a direct unit cost. All costs associated with these items shall be included in the unit cost items in the proposal.

#### 1.02 BONDS AND INSURANCE

**A.** Bonds and insurance shall be included in the unit cost items in the proposal.

#### 1.03 OFFICE EXPENSES

**A.** Project accounting and administration costs for all office related activities associated with the project shall be included in the unit cost items in the proposal.

#### **PART 2 – UNIT PRICE ITEMS**

#### 2.01 <u>INSTALL CURED IN PLACE PIPE (CIPP) (TABLE A and I)</u>

#### CIPP (Items 1 through 24)

- A. CIPP sewer pipe will be measured per linear foot installed. All costs associated with the installation of the CIPP, any cleaning of the sewer required to install the CIPP, and restoration (seeding/sodding) are to be included in the unit price cost item in the proposal for the size and thickness of CIPP required.
- **B.** In the event that a cost does not exist for the size and/or thickness of CIPP required the cost shall be determined in accordance with Article 11 of the General Conditions.
- C. Include as part of this unit price item, miscellaneous devices, accessory objects, and similar items incidental to or required for a complete installation whether or not indicated as part of this unit price item.

#### 2.02 <u>CIPP SERVICE LATERALS (TABLE B and I)</u>

#### CIPP Service Laterals (Items 25 and 26)

- A. CIPP Service Lateral Repair will be measured per linear foot installed. All costs associated with the installation of the CIPP Service Lateral Repair will include any cleaning of the sewer/lateral required to install the CIPP Service Lateral Repair, and are to be included in the unit price cost item in the proposal for the size and of the CIPP Service Lateral Repair required.
- **B.** In the event that a cost does not exist for the CIPP Service Lateral Repair required the cost shall be determined in accordance with Article 11 of the General Conditions.
- C. Include as part of this unit price item, miscellaneous devices, accessory objects, and similar items incidental to or required for a complete installation whether or not indicated as part of this unit price item.

# 2.03 <u>CEMENTITIOUS LINER (SEWER MANHOLE REHABILITATION)</u> (TABLE C, D and E)

- A. Cementitious liner for sewer manhole rehabilitation will be measured per vertical foot of manhole lined. All costs associated with the installation of the cementitious liner are to be included in the unit price cost item in the proposal for the thickness required.
- **B.** In the event that a cost does not exist for the thickness of cementitious liner required, the cost shall be determined in accordance with Article 11 of the General Conditions.
- C. Include as part of this unit price item, miscellaneous devices, accessory objects, and similar items incidental to or required for a complete installation whether or not indicated as part of this unit price item.

### 2.04 POINT REPAIR PIPE INSTALLATION (TABLE F and I)

#### Point Repair (Items 27 through 31)

- A. Point Repair Pipe Installation will be measured per linear foot of pipe installed. All costs associated with the installation of the point repair are to be included in the unit price cost item in the proposal for the diameter required.
- **B.** For the cost of the point repair, only one unit price will be used based on the total length of the point repair as stipulated in Table F. Multiple unit

- prices will not be applied to a single point repair.
- C. In the event that a cost does not exist for the diameter of pipe required the cost shall be determined in accordance with Article 11 of the General Conditions.
- **D.** Include as part of this unit price item, miscellaneous devices, accessory objects, and similar items incidental to or required for a complete installation whether or not indicated as part of this unit price item.

#### 2.05 INSTALL NEW SEWER MANHOLE (TABLE G and I)

New Manhole Construction (Items 32 and 33)

- A. Installation of a new sewer manhole will be measured as outline in Table G. All costs associated with the installation of a 48-inch, 60-inch, and 72-inch diameter manhole at a depth of 8 feet, including ring and cover and restoration (seeding/sodding) are to be included in the unit price cost item in the proposal.
- **B.** In the event that a cost does not exist for the manhole size or site conditions, the cost shall be determined in accordance with Article 11 of the General Conditions.
- C. Include as part of this unit price item, miscellaneous devices, accessory objects, and similar items incidental to or required for a complete installation whether or not indicated as part of this unit price item.

# 2.06 <u>SERVICE LATERALS IN SEPARATED SEWER AREAS (TABLE H and I)</u>

#### Open Cut Lateral Replacement (Items 34 and 35)

- A. The Adjustment Unit Cost for the Open Cut Lateral Replacement shall include the saddle for connection to the CIPP liner and a lateral length up to 10 linear feet or the trench limits, whichever is greater, as required to connect back to sound pipe and shall be measured per unit (Each) and shall be installed in the separated sewer areas of Kansas City, MO or when directed by the City.
- **B.** All work associated with the installation of Open Cut Lateral Replacement shall include, but limited to, pre-rehabilitation CCTV inspection, post-rehabilitation CCTV inspection, locating and verifying the lateral and lateral size to be reconstructed, excavation, installation of the saddle connection to the CIPP liner, installation of the lateral PVC SDR 26 pipe, connecting to the existing sewer system, restoring wye service connections,

fittings, backfill, surface restoration including fencing, landscaping, seed or sod, street restoration, curb replacement, sidewalk replacement, driveway restoration, ADA ramps, and traffic control are to be included in the unit price cost.

C. The contractor shall contact the City inspector prior to backfilling the excavation.

### CIPP Short Liner Repair (Item 36)

- A. The Adjustment Unit Costs for CIPP Short Liner Repair are to be based on a lateral length of 18 inches and measured on a per unit (Each) installed and shall be installed in the separated sewer areas of Kansas City, MO or when directed by the City.
- **B.** All work associated with CIPP Short Liner Repair shall include, but not limited to, locating and verifying the lateral and lateral size to be rehabilitated, bypass pumping, pre-rehabilitation CCTV inspection, post-rehabilitation CCTV inspection, cleaning of the sewer/lateral as required to install the lateral connection liner, installation and curing of the lateral liner, and traffic control shall be included in the unit price cost.
- C. Pre-rehabilitation cleaning shall include light cleaning and heavy cleaning necessary to install the liner. Heavy cleaning with root cutters and mechanical chains are inclusive to the cost of each item. Contractor shall submit supporting documentation, CCTV, and written explanation to Owner if lining cannot be completed.
- **D.** The cost to extend the service lateral liner beyond 18 inches and to the easement or right-of-way shall be paid by the unit price line items in Table B.
- E. For locations where the full wrap lateral liner cannot be installed, the CIPP lateral to main connection liner repair system shall be "Top Hat" Lateral Sealing and Repair. The Contractor shall get approval from Owner prior to the installation of the "Top Hat" Lateral Sealing and Repair.
- **F.** Include as part of these Adjustment Unit Price Items, miscellaneous devices, accessory objects, and all necessary appurtenances required to complete installation.

End of Section



## **APPLICATION FOR PAYMENT**

## **Project/Contract NO. 81000978/1628**

## **Project Title:** City Wide Sewer Main Rehabilitation Fiscval Year 2022

KANSAS CITY MISSOURI	2		Final Payment	. П
CONTRACTOR	Application Number <sup>2</sup> : Date:			
	Ordinance/Resolution Number:			
Address	Effective:			
	PO Number			
	Vendor Number			
Application for Work Accomplished from		to		_
Original Contract Price [1]		[0]	\$ -	
Net by Change Ordersthrough		[2]	\$ -	
Current Contract Price (1+2)		[3]	\$ -	
Completed Work [4]	\$ -			
Disputed Amounts <sup>3</sup> [-] [4a				
Stored Material <sup>4</sup> [5]	\$ -			
Disputed Amounts <sup>3</sup> [-] [5a]				
Total Completed and Stored to Date (4+5)		[6]	\$ -	
Previous Payments [7]	<u>-</u>			
Previous Retainage [8]	\$ -		_	
Total Previous Applications (7+8)		[9]	-	
Amount This Application (6-9)		[10]		
Less Retainage This Application (5%)		[11]		
Release of Retainage		[12]		
Total Due This Application (10-11+12)		[13]	\$ -	_
Liquidated Damages Completion of Work [14	ı ¢	r 1	¢.	
Completion of Work [14] Prevailing Wage <sup>7</sup> [15]		[-]	\$ - \$ -	
_		[-]	\$ -	
		[-]	-	
Workforce Program <sup>7</sup> [17] <b>Total Amount Due Contractor (13 - 14 throu</b>		[-] [18]	\$ - \$ -	
Accompanying Documentation: 1, 2, 3, 4, 5, & 6 and any other		[10]	Ψ	—
NOTE: Initial all figures on this Application and on the Sc	•	act ar	rors or conform to the amount	
recommended. Attach explanation of changes that have		COL CI	to the amount	
CONTRACTOR's Certification:				—
The undersigned CONTRACTOR certifies that (a) all prev	ious progress payments received from OV	VNEF	R on account of Work done	
under this Contract have been applied on account to disc				
Work covered by all prior Applications for Payment; (b) at				
said Work or otherwise listed in or covered by this Applica	tion for Payment will pass to OWNER free	e and	clear of all Liens, security	
interests and encumbrances (except such as are covered	•			
Lien, security interest or encumbrance); and (c) all Work of				
Contract Documents and not defective; and (d) all manufa	actured goods or commodities used or sup	plied	for this Project are in	
compliance with Kansas City's Buy America ordinance.				
Ву				
Contractor	Authorized Representative (Print	)	Signature	
Date				
State of )				
)SS				
County of )				
Subscribed and Sworn to before me this	day of		_, ·	
My commission expires:				
Notary Public:				

#### DESIGN PROFESSIONAL's Recommendation of Payment:

In accordance with the Contract Documents, based on on-Site observations and the data comprising this application, the DESIGN PROFESSIONAL recommends to the OWNER that to the best of the DESIGN PROFESSIONAL's knowledge, information and belief the Work has progressed as indicated, the quality of the Work is in accordance with the Contract Documents, and the CONTRACTOR is entitled to payment of the Amount above listed in this application. Name of firm (Print) **DESIGN PROFESSIONAL (Print)** (Signature) Date: Construction/Program Manager's Recommendation of Payment: (if applicable) In accordance with the Contract Documents, based on on-Site observations and the data comprising this application, the Construction/Program Manager recommends to the OWNER that to the best of the Construction/Program Manager's knowledge, information and belief the Work has progressed as indicated, the quality of the Work is in accordance with the Contract Documents, and the CONTRACTOR is entitled to payment of the Amount above listed in this application. Construction/Program Manager firm (Print) Authorized Representative (Print) (Signature) Date: City's Representative's Agreement with Recommendation of Payment City's Representative(print) (Signature) (Date) City's Approval The amount previously recommended is approved for payment. Director or Designee (Print) (Date) (Signature) <sup>1</sup>See General Conditions Article 14.02 A and B <sup>2</sup>Proof of tax compliance if 1st payment and if Contract amount exceeds \$150,000.00 <sup>3</sup>Schedule of Values–Denote any amounts currently disputed in this application. Attach additional dispute documentation if required. <sup>4</sup>If requesting payment for stored materials, see General Conditions Article 14.02 A.1 <sup>5</sup>If final payment, current proof of tax compliance if Contract is longer than 1 year and amount exceeds \$150,000.00. <sup>6</sup> Per General Conditions Sec. 14.02 attach a copy of the most recent 00485.01 M/WBE Monthly Utilization Report, 00485.02 Project Workforce Monthly Report and 00485.03 Company-Wide Workforce Monthly Report CONTRACTOR has submitted to the City's Human Relations Department <sup>7</sup>Applicable only if final payment REMINDER: CONTRACTOR is responsible for meeting or exceeding the the D/M/WBE participation amounts in its Contractor Utilization Plan (CUP) as amended by any previously approved Request for Modification/Substitution. Any Change Orders or amendements modifying the amount CONTRACTOR is to be compensated will have correspondingly impacted the amount of compensation due D/M/WBEs for purposes of meeting or exceeding the Bidder/Proposer participation. CONTRACTOR is again reminded to consider the effect of any Change Order or amendment, and to submit a Request for Modification/Substitution if appropriate. Distribution: Owner Project Manager Contractor **Design Professional** Construction Manager



### **SCHEDULE OF VALUES**

			HR	D APPROVED	CUP
Project Number	81000978/1628		MBE	WBE	DBE
		_	\$0.00	\$0.00	\$0.00
Project Title		City Wide Sewer Main Rehabilitation Fiscal Year 2022	%	%	%

				Project Title		City Wide Sewer Main Renabilitation Fiscal fear 2022							76 76 76					
A	В	С	D	E	I F	G	Н	1	J	K	L	М	N	0	Р	Q	R	S
_ A	•				Г	G	П	-	J	N.	\$ TOTAL COMPLETI	ED AND	IN	U	P	Q	К	
SPEC	<b>—</b>	UNIT PRICE CONTRACTS  DESCRIPTION OF WORK		\$ UNIT PRICE	NO. OF	\$ TOTAL OR LUMP	UNITS	\$ COMPLETED	\$ STORED	STORED TO DA	ATE.		TOTALS TO DATE		% AT	\$ TOTAL PREVIOUS	\$ AMOUNT THIS	
SECTION	UNIT ITEM NO.	UNIT	ESTIMATED QUANTITY	UNIT ITEM DESCRIPTION	\$ UNIT PRICE	UNITS	\$ TOTAL OR LUMP SUM	COMPL ETE	WORK	MATERIAL	\$ J+K	% J/H	\$ MBE	\$ WBE	\$ DBE	BOTTO M	\$ TOTAL PREVIOUS APPLICATIONS	\$ AMOUNT THIS APPLICATION L-R
																P/L		
																O/L		<b> </b>
																N/L		1
-	l																	
<b> </b>																		<b>!</b>
-																		<b> </b>
-	<b> </b>																	
	i i																	
																		1
																		ĺ
	i i																	
																		<b>!</b>
-																		
-					1						<del> </del>							
1																		
																		ļ
																		ļ
-																		1
1																		
1																		
1																		
•																	L. Carlotte and Car	-

01290.02 Schedule of Values 050113 1 Contract Central



## **City Of Kansas City, Missouri**

## **Certified Payroll Report Instructions**

#### **GENERAL INSTRUCTIONS:**

Each space on the attached Certified Payroll Report requiring information is numbered. The numbers below correspond to those spaces. When completing the Certified Payroll Report, insert the required information in each space. The Certified Payroll Report **must be complete**, **clear and legible** and be accompanied by a completed Payroll Certification including **original signature**. All payrolls are to be submitted within two (2) weeks after the ending date of the payroll week.

The payroll form is available on line.

#### INSTRUCTION FOR PAYROLL SHEETS

- 1. **PAYROLL NUMBER**: Insert the number of the payroll. Payrolls start with number 1 (one) for the first week of work by each contractor or subcontractor. The numbers are then continuous until the last payroll. During weeks when no work takes place a payroll for that week showing no work is to be turned in. Revised payrolls must be designated with a letter "R" following the number. Check (<) the box by the word "FINAL" after the number to indicate that no further work will be done by the contractor or subcontractor.
- 2. **WEEK ENDING**: On each sheet, insert the date of the last day of this payroll.
- 3. **SHEET OF**: On each sheet, insert the number of each sheet and the total number of sheets submitted.
- 4. **GRANT AGENCY PROJECT NO:** Insert the Grant Agency Project Grant Number if this is a grant funded project.
- 5. **CONTRACTOR**: Insert the contractor's company name and address.
- 6. **SUBCONTRACTOR**: If this is a payroll for a subcontractor, insert subcontractor's name and address. For the remainder of these instructions, the word "contractor" shall apply to both contractor and subcontractor.
- 7. **DEPARTMENT PROJECT or CONTRACT NO**: Insert Department's Project or Contract Number.
- 8. **LOCATION**: Insert location of work, including address, and county.
- 9. **DESCRIPTION**: Insert name of the project or contract from the Agreement.
- FEDERAL I.D. NUMBER: Insert the contractor (10a) and subcontractor's (10b) Federal I.D. Number.
- 11. **EMPLOYEE NAME**: Insert employee's full legal name and complete home address. Make sure to include Apartment #'s and zip code.

- 12. **SOCIAL SECURITY NO.**: Insert employee's social security number (xxx-xx-xxxx).
- 13. **DATE**: Insert date for each day of the payroll week for each employee (mm/dd/yyyy).
- 14. **REGULAR HOURS\***: Insert the regular hours worked each day.
- 15. **OVERTIME HOURS\***: Insert the overtime hours worked each day.
- 16. **DOUBLE OVERTIME HOURS\*:** Insert the double overtime hours worked each day.
  - \*Note: Numbers 14, 15, and 16: Make sure these hours are equal to or greater than the hours turned in on the "Daily Labor Force Report" form. Refer to the wage order for applicable overtime schedule.

If allowed by occupational title's applicable overtime rate, Contractor may make a permanent schedule transfer to an eight (8) or ten (10) hour day work week. **Advance written notification to and approval** from the Owner's Representative **is required**.

If allowed by the occupational title's applicable overtime rate, any change in the work week schedule due to inclement weather **must** be documented on the certified payroll.

- 17. **TOTAL HOURS**: Insert total of *regular hours* worked for the week on this project. (The total hours will calculate automatically if you are using the electronic form.)
- 18. **TOTAL HOURS**: Insert total of *overtime hours* worked for the week on this project. (The total hours will calculate automatically if you are using the electronic form.)
- 19. **TOTAL HOURS:** Insert total of *double overtime* hours worked for the week on this project. (The total hours will calculate automatically if you are using the electronic form.)
- 20. **TOTAL FRINGE HOURS**: Insert total Fringe Hours (by adding the amounts in 17, 18, and 19). (The total hours will calculate automatically if you are using the electronic form.)
- 21. **BASE RATE\***: Insert basic hourly rate of pay. Check the contract's "Annual Wage Order" or the "Federal General Wage Decision" section for basic hourly rate.
- 22. **OVERTIME RATE\***: Insert overtime rate of pay. Check the contract's "Annual Wage Order" or the "Federal General Wage Decision" section for the overtime rate.
- 23. **DOUBLE OVERTIME RATE\***: Insert double overtime rate of pay. Check the contract's "Annual Wage Order" or the "Federal General Wage Decision" section for the double overtime rate.
- 24. **FRINGE RATE\***: Insert fringe benefit rate for this project. Check the contract's "Annual Wage Order" or the "Federal General Wage Decision" section for the fringe benefit rate.
  - \*Note: The total of the basic hourly rate plus the fringe benefit rate must be equal to or greater than the total of the basic hourly rate plus the fringe benefit rate found in the contract's "Annual Wage Order" or the "Federal General Wage Decision" section. If the contract contains both of the above, the higher rate will prevail.
- 25. **TOTAL**: Multiply the amounts in 17 by 21 and insert here. (The total hours will calculate automatically if you are using the electronic form.)

- 26. **TOTAL**: Multiply the amounts in 18 by 22 and insert here. (The total hours will calculate automatically if you are using the electronic form.)
- 27. **TOTAL**: Multiple the amounts in 19 by 23 and insert here. (The total hours will calculate automatically if you are using the electronic form.)
- 28. **TOTAL**: Multiply the amounts in 20 by 24 and insert here. (The total hours will calculate automatically if you are using the electronic form.)
- 29. Check (✓) the box (□) for the "APPROVED PLAN", "EMPLOYEE", or both indicating the Plan or manner in which the fringe benefit is paid. If fringe benefit is paid to both a Plan and the employee, then insert each amount that is paid to the Plan and/or the employee. If paid to a Plan, list the name(s) of Plan Programs on Payroll Certification page.

\*Note: 29a plus 29b must equal 28.

- 30. **OCCUPATIONAL TITLE/CLASSIFICATION**: Insert occupational title/classification of worker for each employee. Examples: Carpenter, laborer, electrician.
- 31. **GROUP**: Insert the group if, applicable for the occupational title/classification. Example: Operating Engineers Group I, II, III, IV or V.
- 32. **SKILL GROUP**: Insert skill group, if applicable. Example: general laborer, skilled laborer, first semi-skilled, second semi-skilled etc. or any of the listings under the federal classification such as painters.
- 33. **HOURS**: Insert total hours worked for all jobs for each employee during each payroll period.
- 34. **GROSS EARNINGS**: Insert employee's gross earnings for each payroll period.
- 35. **FEDERAL**: Insert the amount of the deduction from each employee's check stub.
- 36. **FICA**: Insert the amount of the deduction from each employee's check stub.
- 37. **STATE**: Insert the amount of the deduction from each employee's check stub.
- 38. **LOCAL E-TAX**: Insert the amount of the deduction from each employee's check stub.
- 39. **MISCELLANEOUS**: Insert the amount of the deduction from each employee's check stub.
- 40. **NET PAY**: Insert the employee's net pay for each week.
- 41. **EARNINGS FOR THIS JOB**: Add the amounts in 25, 26, 27, and 29b and insert here.

\*Note: If fringe benefit is paid to Approved Plan, do not add the amount in 29a to this total.

42. **KANSAS CITY EARNINGS TAX THIS JOB**: Insert Kansas City Earnings tax deducted from employee's check for this job.

Steps 11 through 42 are to be repeated for each employee working on the project site, or for the same employee working any additional Occupational Title/Classification.

	CERTIFIED PAYROLL REPORT  CERTIFIED PAYROLL REPORT														
			Proje	ct Nu	mber:										
"	''		Р	roject	Title:										
'	W'		Payre	oll Nu	mber:	1						□ Final			
	AS CITY		WEE	K ENDING:	$\Gamma(2)$			SHEET	(3)	of		GRANT AGENCYP	ROJECT NO.:	(4)	
CONTRACTOR:	5				SUBCONTI	RACTOR:	(6)						R CONTRACT NO.:	7	
ADDRESS: CITY, STATE ZIP:					ADDRESS: CITY, STAT	E ZIP:						LOCATION: DESCRIPTION:			
FEDERAL I.D. NUMBER				(12)	FEDERAL I.	D. NUMBER	(10b)	1	1		T		9		•
=	First Name	Last Name	DATE:	(13)						0					
EMPLOYEE NAME: ADDRESS:	(11)		REG. HRS.	14)	TUES	WED	THUR	FRI	SAT	SUN	17) HRS.	<b>—</b>	O.T. RATE	FRINGE RATE	TOTAL
CITY, STATE ZIP:	_		O.T. HRS.	(15	<del></del>						18 0.00	\$ (21) -	§ (22) <sub>-</sub>	1	\$ (25) -
SOCIAL SECURITYNO.:	(12)		D.O.T. HRS.	16							19 0.00		\$ (23)-		\$ (27)
	IONAL TITLE / CLAS	SSIFICATION:		10			1	TOTA	L FRINGE	HOURS(2	0.00		23/	\$ (24) -	\$ (28)
	(30)												FRINGE PAID TO	☐ APPROVED PLAN	(29a) -
			GROUP:	(31)	SKILL	GROUP:	(32)						(29	☐ EMPLOYEE	\$ (29b)
WEEK ALL JOBS:	HOURS:	GROSS EARNINGS:	FEDERAL:	$\overline{}$	FICA:		STATE:		LOCAL E-	$\overline{}$	MISC:	NET PAY:	EARNINGS FOR THI		\$(41)
	(33)	\$ (34) -	\$ (3	<u>5) - </u>	\$ (3	36) -	\$ (3	7 <u>) -</u>	\$ (3	38 <u>)</u> -	\$ (39)	\$ (40) -	KANSAS CITYEARNI	NGS TAX THIS JOB	\$ (42)-
	First Name	Last Name	DATE:												
EMPLOYEE NAME:				MON	TUES	WED	THUR	FRI	SAT	SUN	TOTAL HRS.	BASE RATE	O.T. RATE	FRINGE RATE	TOTAL
ADDRESS:			REG. HRS.								0.00	\$ -			\$ -
CITY, STATE ZIP:			O.T. HRS.								0.00		\$ - \$ -		\$ -
SOCIAL SECURITYNO.:	:   IONAL TITLE / CLAS	SSIEICATION:	D.O.T. HRS.					TOTA	L FRINGE I	HOLIBS	0.00		<b>5</b> -	\$ -	\$ -
OCCOI AI	IONAL III EL / OLAC	DOII IOAI ION.	-					1017	LIKINOLI	100110	0.00	j.	FRINGE PAID TO:	☐ APPROVED PLAN	\$ -
			GROUP:		SKILL	GROUP:					7			☐ EMPLOYEE	\$ -
WEEK ALL JOBS:	HOURS:	GROSS EARNINGS:	FEDERAL:	ı	FICA:		STATE:		LOCAL E-	ΓΑΧ.	MISC:	NET PAY:	EARNINGS FOR THI	S.IOB:	\$ -
WEEK, EE GODO.	1100110.	\$ -	\$	_	\$	_	\$		\$	-	\$ -	\$ -	KANSAS CITYEARNI		\$ -
	First Name	Last Name	DATE:												
EMPLOYEE NAME:	Tilstivalle	Lastivanie	DATE.	MON	TUES	WED	THUR	FRI	SAT	SUN	TOTAL HRS.	BASE RATE	O.T. RATE	FRINGE RATE	TOTAL
ADDRESS:			REG. HRS.				1				0.00				\$ -
CITY, STATE ZIP:			O.T. HRS.								0.00		\$ -	]	\$ -
SOCIAL SECURITYNO.:	:		D.O.T. HRS.								0.00	]	\$ -		\$ -
OCCUPAT	IONAL TITLE / CLAS	SSIFICATION:						TOTA	L FRINGE	HOURS	0.00	J		\$ -	\$ -
											7		FRINGE PAID TO:	APPROVED PLAN	\$ -
	lucus	Innan	GROUP:			GROUP:	0=1==		l		11100	luez aw		☐ EMPLOYEE	\$ -
WEEK ALL JOBS:	HOURS:	GROSS EARNINGS:	FEDERAL:		FICA:		STATE:		LOCAL E-	ΓAX:	MISC:	NET PAY:	EARNINGS FOR THI		\$ -
	\$ - \\$ - \\$ - \\$ - \\$ - \\$ - \\$ - KANSAS CITY EARNINGS TAX THIS JOB \\$						2 -								
	First Name	Last Name	DATE:						0:-			B.05 - :			<b>-</b> 0
EMPLOYEE NAME:			DEC UDO	MON	TUES	WED	THUR	FRI	SAT	SUN	TOTAL HRS		O.T. RATE	FRINGE RATE	TOTAL
ADDRESS: CITY, STATE ZIP:			REG. HRS. O.T. HRS.		-					-	0.00		¢	1	\$ - \$ -
SOCIAL SECURITYNO.:			D.O.T. HRS.		1						0.00		\$ - \$ -		\$ - \$ -
	IONAL TITLE / CLAS	SSIFICATION:		I	l		ı	TOTA	L FRINGE	HOURS	0.00		*	\$ -	\$ -
												1	FRINGE PAID TO:	☐ APPROVED PLAN	\$ -
			GROUP:		SKILL	GROUP:								□ EMPLOYEE	\$ -
WEEK ALL JOBS:	HOURS:	GROSS EARNINGS:	FEDERAL:		FICA:		STATE:		LOCAL E-	ΓAX:	MISC:	NET PAY:	EARNINGS FOR THI	S JOB:	\$ -
		\$ -	\$	-	\$	-	\$	-	\$	-	\$ -	\$ -	KANSAS CITYEARNI	NGS TAX THIS JOB	\$ -
													-		

CITY OF FOUNTAINS HEART OF THE NATION					C	ERTIF	IED PA	YROL	L REF	ORT						
			Ī		Number: ect Title:							-			_	
ųp,			I	Payroll I	Number:						_	Final				
KANSAS CITY			WE	EK ENDING:	:			SHEET	ī	of		GRANT AGENCY PR	ROJECT NO.:			
CONTRACTOR:					SUBCONTR	ACTOR:			1	ı		DEPT PROJECT OR	CONTRACT NO.:			
ADDRESS:					ADDRESS:							LOCATION:				
CITY, STATE ZIP:					CITY, STAT	E ZIP:						DESCRIPTION:				
FEDERAL I.D. NUMBER:	:				FEDERAL I.	D. NUMBER:										
EMDLOVEE NAME.	First Name	Last Name	DATE:	MON	TUES	WED	THUR	FRI	CAT	CHN	TOTAL LIDE	DACE DATE	O.T. DATE	EDINGE DATE		TOTAL
EMPLOYEE NAME: ADDRESS:			DEC LIDE	IVION	TUES	WED	THUR	FKI	SAT	SUN	TOTAL HRS.	BASE RATE	O.T. RATE	FRINGE RATE	· •	TOTAL
CITY, STATE ZIP:			REG. HRS. O.T. HRS.				+				0.00			-	\$	-
SOCIAL SECURITY NO.:			D.O.T. HRS.								0.00		\$ -	-	2	-
	· I Pational Title / Clas	SSIEICATION:	D.O.1. HK3.					TOT	AL FRINGE H	IUIDS	0.00			•	4	-
OCCUI	ATIONAL TITLE / CLA.	JOIL ICATION.	_					101	ALTRINGLI	IOUKS	0.00	4	FRINGE PAID TO:	APPROVED PLAN	φ	
			GROUP:		SKILL	GROUP:							FRINGE FAID TO.	EMPLOYEE	4	-
WEEK ALL JOBS:	HOURS:	GROSS EARNINGS:	FEDERAL:	L	FICA:	GROOF.	STATE:		LOCAL E-T	.V.A.	MISC:	NET PAY:	EARNINGS FOR THIS		\$	
WEEK ALL JOBS.	HOUKS.	\$ -	\$		\$		\$		\$	-	\$ -	\$ -	KANSAS CITY EARNII		\$	
					, v		1 *	T	*		Ψ		TO IN SOLO STATE OF THE STATE O	VGS IVIX IIIIS SGB	_	
	First Name	Last Name	DATE:													
EMPLOYEE NAME:				MON	TUES	WED	THUR	FRI	SAT	SUN	TOTAL HRS.	BASE RATE	O.T. RATE	FRINGE RATE		TOTAL
ADDRESS:			REG. HRS.								0.00			4	\$	-
CITY, STATE ZIP:			O.T. HRS.								0.00		\$ -	4	\$	-
SOCIAL SECURITY NO.:		CCIFICATION	D.O.T. HRS.					TOT	AL EDINGE I	IOLIDO	0.00		-		\$	-
OCCUP	PATIONAL TITLE / CLAS	SSIFICATION:	_					101.	AL FRINGE H	100KS	0.00	9	EDINGE DAID TO	\$ -	\$	-
			CDOUD		CVIII	CDOUD.					_		FRINGE PAID TO:	APPROVED PLAN	\$	-
WEEK ALL JOBS:	HOURS:	GROSS EARNINGS:	GROUP: FEDERAL:		FICA:	GROUP:	STATE:		LOCAL E-T	'A V.	MISC:	NET PAY:	EARNINGS FOR THIS	EMPLOYEE	\$	-
WEEK ALL JUDS.	HOUKS.	¢	\$		\$		\$		\$	ΑΛ.	\$ -	\$ -	KANSAS CITY EARNII		\$	
		<b>*</b>			4		ų.		4		Ψ -	Ψ	KANSAS CITT EAKIN	VGS TAX THIS JOB	Ψ	
	First Name	Last Name	DATE:													
EMPLOYEE NAME:				MON	TUES	WED	THUR	FRI	SAT	SUN	TOTAL HRS.	BASE RATE	O.T. RATE	FRINGE RATE		TOTAL
ADDRESS:			REG. HRS.								0.00			4	\$	-
CITY, STATE ZIP:			O.T. HRS.								0.00		\$ -	-	\$	-
SOCIAL SECURITY NO.:		CCIFICATION:	D.O.T. HRS.					TOT	AL EDINCE I	IOLIDC	0.00		2 -		\$	-
UCCUP	PATIONAL TITLE / CLAS	SSIFICATION:	_					101.	AL FRINGE H	100KS	0.00	<u>'</u>	FRINGE PAID TO:	APPROVED PLAN	\$	-
			CDOUD		CKILL	CDOUD.					-		FRINGE PAID TO:		\$	-
WEEK ALL JORG	LIGUIDO	CDOCC FADAUNICC	GROUP: FEDERAL:	L		GROUP:	CTATE		LOCALET		MICO	INST DAY	EADMINIOS FOR THIS	EMPLOYEE	\$	-
WEEK ALL JOBS:	HOURS:	GROSS EARNINGS:	\$		FICA:		STATE:		LOCAL E-T		MISC:	NET PAY:	EARNINGS FOR THIS KANSAS CITY EARNI		\$	-
					3	-	\$	-	\$	-	\$ -	<b>5</b> -	KANSAS CITT EARINI	NGS TAX THIS JUB	)	-
	First Name	Last Name	DATE:													
EMPLOYEE NAME:				MON	TUES	WED	THUR	FRI	SAT	SUN	TOTAL HRS.	BASE RATE	O.T. RATE	FRINGE RATE		TOTAL
ADDRESS:			REG. HRS.								0.00			4	\$	-
CITY, STATE ZIP:			O.T. HRS.								0.00		\$ -	_	\$	-
SOCIAL SECURITY NO.:			D.O.T. HRS.								0.00		-		\$	-
OCCUP	PATIONAL TITLE / CLAS	SSIFICATION:						TOT	AL FRINGE H	IOURS	0.00	)		\$ -	\$	-
											-		FRINGE PAID TO:	APPROVED PLAN	\$	-
	I		GROUP:			GROUP:			I · · ·			T		EMPLOYEE	\$	-
WEEK ALL JOBS:	HOURS:	GROSS EARNINGS:	FEDERAL:		FICA:		STATE:		LOCAL E-T	AX:	MISC:	NET PAY:	EARNINGS FOR THIS		\$	-
			\$	-	\$	-	\$	-	\$	-	\$ -	\$ -	KANSAS CITY EARNII	NG2 TAX THIS JOB	\$	-

01290.05 Certified Payroll Report Form 082614

Kansas City Contract Guidebook

Date	made to appropriate programs for noted in 4 (c) below.	the benefit of such employees, exceptions
I,, (Name of Signatory Party) (Title) do hereby state:	(b) WHERE BENEFITS ARE PAIL	) IN CASH
(1) That I pay or supervise the payment of the persons employed by (Contractor or subcontractor)	consisting of pages, has be amount not less than the sum of t	listed in the above referenced payroll, een paid, as indicated on the payroll, in an he basic hourly wage rate plus the amount listed in the contract, except as noted in
subcontractor)from the full weekly wages earned by any person and that no deductions have	EXCEPTION (CRAFT)	EXPLANATION
been made either directly or indirectly from the full wages earned by any person, other than permissible deductions as defined in Regulations, Part 3 (29 CFR Subtitle A), issued by the Secretary of Labor under the Copeland Act, as amended (48 Stat. 948.63 Stat. 108, 72 Stat. 967; 76 Stat. 357; 40 U.S.C. 276c), and described below:		
(2) That any payrolls otherwise required under this contract to be submitted for the above period are correct and complete; that the wage rates for laborers or mechanics contained herein are not less than the applicable wage rates contained in any wage determination incorporated into this contract; that the classifications set forth herein for each laborer or mechanic conform to the work he performed.		
·	REMARKS	
(3) That any apprentices employed in the above period are duly registered in a bona fide apprenticeship program registered with a State apprenticeship agency recognized by the Bureau of Apprenticeship and Training, United States Department of Labor, or if no such recognized agency exists in a State, are registered with the Bureau of Apprenticeship and Training, United States Department of Labor.		
·	NAME AND TITLE	SIGNATURE
(4) That: (a) WHERE BENEFITS ARE PAID TO APPROVED PLANS, FUNDS, OR PROGRAMS		e above statements may subject the or criminal prosecution. See Section 1001
☐ In addition to the basic hourly wage rates paid to each laborer or mechanic listed in the above referenced payroll, consisting of pages, payments of fringe benefits as listed in the contract have been or will be	of Title 18 Section 231 of Title 31	

01290.07 Payroll Certification 050113 Contract Central



## SUBCONTRACTORS AND MAJOR MATERIAL SUPPLIERS LIST

· IIII	Projec	ct/Co	ntract No. <u>81000978/1628</u> Project Title City Wide S	Sewer Main Rehabilitation Fiscal	<u>Year 2022</u>
Ψ	From	Con	ractorTo		ate
KANSAS MISSO					
Spec. No.	Section Title	4	Firm, Address (Check box if Supplier)	Phone, FAX and e-mail	Contact
□ Attach					
Signed b	y:			D	ate
Distribut	ion: 🛚 Owner 🗖	Con	ractor  Construction Manager  Design Profess	ional □ Consultant □ Other	



## **DAILY LABOR FORCE REPORT**

'\\\\\\'	Project /Contract Number <u>81000978/1628</u> Day Date Project Title <u>City Wide Sewer Main Rehabilitation Fiscal Year 2022</u>										
KANSAS CITY M I S S O U R I	Contract Subcon	ctor tractor									
Weather: (Indicate if w	eather prev	vented work and why)									
Shift: (circle) 5–8 hr	Days 4	I–10 hr Days Other									
* This report MUST be	e complete	d and turned in for EACH DAY	until FINAL COMPLETI	ON.							
Worker's Full Legal N	lame	Occupational Title or Classification Group & Skill	Hours Worked & Time (i.e. 10AM – 4PM)	Race & Gender							
I CERTIFY THAT ALL Contractor/Subcontrac		IFORMATION PROVIDED ABout the contactive:	OVE IS TRUE AND CC	MPLETE.							
Complete Name: (print	ː)	Ti	tle: (print)								
Signature:				Page of							
		□ Contractor □ Subcontrac	tor 🗖 Other								



## **CERTIFICATE OF SUBSTANTIAL COMPLETION**

Project/Contract Number 81000978/1628

Project Title City Wide Sewer Main Rehabilitation Fiscal Year 2022

CONTRACT F	FOR:		
CONTRACTO	DR:		
DATE OF ISS	SUANCE:		
PROJECT OF	R DESIGNATED PORT	ION SHALL INCLUDE:	
and/or Consti Substantial C thereof is suff utilize the Wo designated ab	ruction Manager's bestompletion is the state in accidently complete in according to the form its intended use to the stablishing is the stablishing the stablishing in the stablishing is the stablishing in the stablishing in the stablishing is the stablishing in the stablishing in the stablishing is the stablishing in the stablishing in the stablishing is the stablishing in the stablishing in the state of	at knowledge, information in the progress of the V cordance with the Contra e. The date of Substanti med as	ed and found, to the Design Professional's n and belief, to be substantially complete. Vork when the Work or designated portion act Documents so the Owner can occupy or al Completion of Project or portion thereof which is also the date entract Documents, except as stated below:
			. The failure to include any items on such list e all Work in accordance with the Contract
CONSTRUCTION	N MANAGER	ВУ	DATE
DESIGN PROFE	SSIONAL	BY	DATE
	or will complete or corre above date of Substan		items attached hereto within
CONSTRUCTION	N MANAGER	ВУ	DATE
DESIGN PROFE	SSIONAL	BY	DATE
			s substantially complete and will assume full(date).
OWNER'S REPR	RESENTATIVE	BY	DATE
Distribution:  Owner  Contractor  Construction Manager  Design Professional  Consultant			



**PUNCH LIST** Project /Contract NO. 81000978/1628 Project Title City Wide Sewer Main Rehabilitation Fiscal Year 2022 CONTRACTOR MISSOURI  ${\sf From}$ Site Visit Date The following items require the attention of the CONTRACTOR for completion or correction. This list may not be all-inclusive, and the failure to include any items on this list does not alter the responsibility of the CONTRACTOR to complete all Work in accordance with the Contract Documents. Description Verification Item Location Correction/ No. (Area) Completion Check Date ■ Attachments Date: Signed by:

DESIGN PROFESSIONAL (Firm/In House) □ OWNER Distribution: □ CONTRACTOR ☐ DESIGN PROFESSIONAL Consultant \_\_\_ Other

01290.13 Punch List 050113 Contract Central



## **CONTRACTOR AFFIDAVIT FOR FINAL PAYMENT**

Project /Contract Number 81000978/1628

Project Title City Wide Sewer Main Rehabilitation Fiscal Year 2022

ST	ATE OF	)					
CO	UNTY OF _	)SS )					
The	e Undersigne	d, of lawful					
		(Name)					
age	, being first o	duly sworn, states under oath as follows:					
1.	I am the	of who is the general (Title) (CONTRACTOR)					
	CONTRAC	TOR for the CITY on Project No and Project Title					
2.		s, material bills, use of equipment and other indebtedness connected with the Work for this Project paid and all Claims of whatever nature have been satisfied, as required by the Contract.					
3	(✓)Prevailing wage does not apply; or						
	290.340, M projects hav provisions a and Work. the Contract	Il provisions and requirements set forth in Chapter 290, Section 290.210 through and including dissouri Revised Statutes, pertaining to the payment of wages to workmen employed on public works we been fully satisfied and there has been no exception to the full and complete compliance with these and requirements and the Annual Wage Order contained in the Contract in carrying out the Contract CONTRACTOR has fully complied with the requirements of the prevailing wage law as required in cet and has attached affidavits from all Subcontractors on this Project, regardless of tier, affirming with the prevailing wage law as stipulated in the Contract.					
4.	achieved ( Enterprise	rtify that (a) at project completion and pursuant to contractor's final request for payment, contractor					
	1.	Name of MBE/WBE FirmAddress					
	2.	Telephone Number () IRS Number Area/Scope*of Work Subcontract Final Amount  Name of MBE/WBE Firm Address  Telephone Number ()					
		IRS NumberArea/Scope*of Work					
		Subcontract Final Amount					

Lis	st additional subcontractors, if any, on a similar form and attach to the bid.
Su	pplier** Final Amount:
*R	eference to specification sections or bid item number.
	<ul> <li>(✓) Met or exceeded the Contract utilization goals; or</li> <li>(✓) Failed to meet the Contract utilization goals (attach waiver, substitution or modification); or</li> <li>(✓) No goals applied to this Project.</li> </ul>
5.	CONTRACTOR certifies that each Subcontractor has received full payment for its respective work in connection with the Contract.
6.	If applicable, I hereby certify that (a) at project completion and pursuant to contractor's final request for payment, contractor achieved, company-wide, at least ten percent (10%) minority workforce participation and two percent (2%) women workforce participation and (2) a true and accurate copy of my final project workforce monthly report (HRD Form 00485.02 and final company-wide workforce monthly report (HRD Form 00485.03) are attached. NOTE: This paragraph is only applicable if you completed a construction contract that was estimated by the City, prior to solicitation, as requiring more than 800 construction labor hours and costing in excess of \$324,000.01. If applicable you MUST attach copies of your final monthly workforce reports.
	This affidavit is made in behalf of the CONTRACTOR for the purpose of securing from Kansas City, Missouri, certification of completion of the Project and receiving payment therefore.
ord Sul the has	If the Contract amount exceeded \$150,000, CONTRACTOR has submitted proof of compliance with the City tax linances administered by the City's Commissioner of Revenue and has on file proof of tax compliance from all becontractors. If the Contract term exceeded one (1) year, CONTRACTOR has provided proof of compliance with City tax ordinances administered by the City's Commissioner of Revenue prior to receiving final payment and son file proof of tax compliance from all Subcontractors prior to the Subcontractor receiving final payment from ONTRACTOR.
	CONTRACTOR
	By(Authorized Signature)
	Title
On	this,, before me
	peared, to me personally known to be the
	of the
anc	d who executed the foregoing instrument and acknowledged that (s)he executed the same on behalf of
	as its free act and deed.
	WITNESS WHEREOF, I have hereunto set my hand and affixed my official seal on the day and year first above itten.
Му	commission expires:

Notary Public



## SUBCONTRACTOR AFFIDAVIT FOR FINAL PAYMENT

	'	Project /Contract Number	81000978/1628
l II	Į!	Project Title City Wide Se	ewer Main Rehabilitation Fiscal Year 2022
KANSA			
	E OF MISSOURI	)	
		) ss:	
COUN	TY OF	)	
		<del></del> ,	ignature appears below hereby states under penalty of perjury that:
1. affidav	I am the duly au it on behalf of Su	thorized officer of the busines becontractor in accordance with	ss indicated below (hereinafter Subcontractor) and I make this the requirements set forth in Section 290.290, RSMo. I under the terms and conditions of a subcontract as follows:
	Subcontract with	n:	, Contractor
	Work Dorform	1.	
	work Performed	1:	
	Total Dollar Am	ount of Subcontract and all C	Change Orders: \$
		□MBE □ WBE □ DB	E 🗆 NA
2. in Section		ally complied with the provisi Mo through 290.340, RSMo.	ions and requirements of the Missouri Prevailing Wage Law set fort
Busines	ss Entity Type: Missouri Corpor Foreign Corpora		Subcontractor's Legal Name and Address
	Fictitious Name		
()	Sole Proprietor Limited Liability	y Company	Phone No
	Partnership	Company	Fax:
()	Joint Venture		E:mail:
()	Other (Specify)		Federal ID No
	I hereby certify	that I have the authority to ex	ecute this affidavit on behalf of Subcontractor.
	Dyn		
	(Signatu	ure)	(Print Name)
NOTA	(Title)		(Date)
Subscri	ibed and sworn to	before me this day of	, 20
My Co	mmission Expires	s:	By
	Print Name		Title

#### SECTION 01300 – SUBMITTALS

#### PART 1 - GENERAL

#### 1.01 SUMMARY

- A. This section provides for the submittals required by the City prior to the start of work and, as required, for the duration of the Work.
- B. All submittals shall be clearly identified by reference to a specification section and/or detail drawing. Submittals shall be clear and legible and shall include sufficient presentation of the data
- C. No portion of the work requiring a shop drawing, product data or sample shall be started nor shall any materials be fabricated or installed prior to the completion of the submittal process described herein. Fabrication performed, materials purchased or on-site construction accomplished prior to completing the submittal process as defined herein shall be at the Contractor's sole risk. The City shall not be liable for any expense or delay to complete the submittal process.

#### 1.02 RELATED SECTIONS

- A. Section 00700 General Requirements:
  - 1. Article 2, paragraph 2.07.B.1 Preliminary Project Schedule.
  - 2. Article 2, paragraph 2.07.B.2 Preliminary Schedule of Shop Drawings.
  - 3. Article 2, paragraph 2.07.B.3 Preliminary Schedule of Values.
  - 4. Article 6, paragraph 6.04 Progress Schedule.
  - 5. Article 6, paragraph 6.05 Recovery Schedule.
  - 6. Article 6, paragraph 6.06 Substitute and "Or-Equal" Items.
  - 7. Article 6, paragraph 6.15 Safety Representative.
  - 8. Article 6, paragraph 6.18 Shop Drawings and Samples.
- B. Section 01015 Specific Project Requirements.
- C. Section 01335 Document Management.

#### 1.03 GENERAL INFORMATION

#### A. Definitions:

- Shop Drawings, product data and Samples are technical Submittals prepared by the Contractor, Subcontractor, manufacturer or Supplier and submitted by Contractor to the City/Design Professional for review and comment as a basis of the use of Equipment and Materials proposed for incorporation in the Work or needed to describe installation, operation, maintenance or technical properties, as specified in each Division of the Specifications:
  - (a) Shop Drawings include custom-prepared data of all types including drawings, diagrams, performance curves, material schedules, templates, instructions and similar information.
  - (b) Product data includes standard printed information on materials, products and systems; not custom-prepared for this Project, other than the designation of selections from available choices.
  - (c) Samples include both fabricated and physical examples of materials, products and Work; both as complete units and as smaller portions of units of Work; either for limited visual inspection or (where indicated) for more detailed testing and analysis. Mock-ups are a special form of Samples which are too large to be handled in the specified manner for transmittal of Sample Submittals.

- 2. Informational Submittals are those technical reports, administrative Submittals, certificates and guarantees not defined as Shop Drawings, product data or Samples:
  - (a) Technical reports include laboratory reports, tests, technical procedures, technical records and Contractor's design analysis.
  - (b) Administrative Submittals are those nontechnical Submittals required by the Contract Documents or deemed necessary for administrative records. These Submittals include maintenance agreements, bonds, project photographs, physical work records, statements of applicability, copies of industry standards, project record data, schedules, security/protection/safety data and similar type Submittals.
  - (c) Certificates and guarantees are those Submittals on Equipment and Materials where a written certificate or guarantee from the manufacturer or Supplier is required in the Contract Documents.

#### B. Quality Requirements:

- 1. The Contractor shall submit Shop Drawings and Samples in accordance with Section 00700, paragraph 6.18.C Submittal Procedures.
- 2. Submittals such as Shop Drawings and product data shall be of suitable quality for legibility and reproduction purposes. Every line, character and letter shall be clearly legible. Drawings shall be useable for further reproduction to yield legible hard copies.
- 3. Documents submitted to the City/Design Professional that do not meet "NO EXCEPTIONS NOTED" to the specified requirements shall be subject to rejection by the City/Design Professional and upon request by the City/Design Professional, the Contractor shall resubmit documents. Submittals shall be corrected, retraced, redrawn or replaced, as may be necessary, to meet the "NO EXCEPTIONS NOTED" requirements. Contractor's failure to initially satisfy Submittal requirements will not relieve the Contractor from meeting the required schedule for Submittals.
- 4. All submittals by subcontractors shall be sent directly to the Contractor for checking. The Contractor shall be responsible for their submission at the proper time to prevent delays.
- 5. The Contractor shall check all subcontractors' submittals regarding measurements, sizes, materials and details to determine and verify that they meet the requirements of the Contract Documents. Submittals found to be inaccurate or otherwise in error shall be returned to the subcontractors for correction before submission thereof.
- 6. Certificates of Compliance Where indicated in these specifications, each submittal shall include a certificate of compliance prepared by the manufacturer or Supplier of the submitted data, certifying that the item covered complies with Contract Documents. The certificate of compliance shall be a separate document and shall include identification of all deviations, if any, from the Contract Documents.

#### C. Submittal Completeness:

- 1. The Contractor shall accept full responsibility for the completeness of each submission. When an item consists of components from several sources, the Contractor's initial submittal on the item shall include all components.
- 2. Submittals shall be complete with respect to dimensions, design criteria, materials of construction and other information specified to enable the City/Design Professional to review the information effectively.
- 3. Where standard drawings are furnished which cover several variations of the general class of Equipment, each drawing shall be annotated to indicate exactly which parts of the drawing apply to the Equipment being furnished. Use hatch marks to indicate variations that do not apply to the Submittal. The use of "highlighting markers" will not be an acceptable means of annotating Submittals. Annotation shall also include proper identification of the Submittal permanently attached to the drawing.

4. Reproductions or copies of Contract Drawings or portions thereof will not be accepted as complete fabrication or erection drawings. The Contractor may use a reproduction of Contract Drawings for erection drawings to indicate information on erection or to identify detail drawing references. Whenever the Drawings are revised to show this additional Contractor information, the Design Professional's title block shall be replaced with Contractor's title block and the Design Professional's professional seal shall be removed from the drawing. The Contractor shall revise these erection drawings, as needed, for subsequent Design Professional revisions to the Contract Drawings.

#### D. Form of Submittals:

- 1. Submittals and other Project documents shall be transmitted in electronic format and non-electronic format as specified.
- 2. Electronic Format:
  - (a) Transmit Submittals and Project documents utilizing:
    - (i) Adobe ".pdf" files created directly from native electronic format or City-approved equal file type and format.
    - (ii) Electronic submittal ".pdf" files are not to be combined files or collections of files/drawings. Each drawing document must stand alone.
    - (iii) Each file will be right reading and oriented the same for all consecutive resubmissions.
    - (iv) For any given Submittal, the filename and format shall be consistent for initial submission and subsequent revisions of the same. Use consistent naming convention throughout. Reference to revision or dates shall not be included in a filename.
    - (v) Submittals not meeting the above criteria are subject to rejection.
  - (b) Provide Project Record Documents, equipment instruction books and operating and maintenance manuals and any other documents, as required, in a file type and format approved by City.
- 3. Non-electronic Format:
  - (a) Selected Submittals may be provided in paper (hard copy), as well, only with advance approval of the City and using procedures specified herein.
  - (b) Equipment instruction books and operating manuals shall be provided in hardcopies in addition to the specified electronic format.
  - (c) See also Section 01015 Specific Project Requirements for a list of Submittals that are to be submitted in hard copy format.

#### E. Transmittal of Submittals:

1. All submittals, regardless of origin, shall be stamped with the approval of the Contractor and identified with the name and number of this Contract, Contractor's name, references to applicable specification paragraphs and Contract Drawings and version of the submittal. Each submittal shall indicate the intended use of the item in the Work. When catalog pages are submitted, applicable items shall be clearly identified and inapplicable data crossed out. The current revision, issue number and date shall be indicated on all drawings and other descriptive data. The Contractor's stamp of approval is a representation to the City and Design Professional that the Contractor accepts full responsibility for determining and verifying all quantities, dimensions, field construction criteria, materials, catalog numbers and similar data, and the Contractor has reviewed and coordinated each submittal with the requirements of the Work and the Contract Documents.

- 2. Electronic Submittals The Contractor shall utilize the City's document management system as specified in Section 01335- Document Management for managing, tracking and storing documents associated with the Project. If an internet-based document management system is to be used, additional requirements are provided in Section 01335-Document Management and Section 01015 Specific Project Requirements. The Contractor shall comply with the file protocols and procedures for the document management system.
- 3. Non-electronic Submittals Paper (hard copy) submittals shall be delivered in accordance with Section 01015 Specific Project Requirements and as specified herein.
- F. Submittals Required for the Preconstruction Conference:
  - 1. Following are the minimum required submittals to be provided by the Contractor at the pre-construction conference:
    - (a) General Requirements:
      - (i) Preliminary Project Schedule.
      - (ii) Preliminary Schedule of Shop Drawings.
      - (iii) Preliminary Schedule of Values.
      - (iv) Listing of Subcontractors.
      - (v) Project Sign Request.
      - (vi) Project letters to be used during the Work.
      - (vii) Safety Representative.
    - (b) Project Specific Requirements can be found in Section 01015 Specific Project Requirements.
    - (c) Document Management can be found in Section 01335 Document Management.

#### 1.04 SHOP DRAWINGS AND SAMPLES

#### A. Shop Drawings:

- 1. Shop Drawings and engineering data covering all equipment and fabricated and building materials which will become a permanent part of the Work under this Contract shall be submitted to the City/Design Professional for review as specified herein. The data shall include drawings, descriptive information, sufficient detail to show the kind, size, arrangement and operation of component materials and devices; the external connections, anchorages and supports required; performance characteristics; and dimensions needed for installation and correlation with other materials and equipment.
- 2. All deviations from the Contract Documents shall be identified on each submittal and shall be tabulated in the Contractor's letter of transmittal. Such submittals shall, as pertinent to the deviation, indicate essential details of all changes proposed by the Contractor (including modifications to other facilities that may be a result of the deviation) and all required piping and wiring diagrams.

#### B. Product Data:

1. Product data as specified in individual Sections, include, but are not necessarily limited to, standard prepared data for manufactured products (sometimes referred to as catalog data), such as the manufacturer's product specification and installation instructions, availability of colors and patterns, manufacturer's printed statements of compliances and applicability, roughing-in diagrams and templates, catalog cuts, product photographs, standard wiring diagrams, printed performance curves and operational-range diagrams, production or quality control inspection and test reports and certifications, mill reports, product operating and maintenance instructions and recommended spare-parts listing and printed product warranties, as applicable to the Work.

- 2. If applicable, submittals for equipment shall include a listing of all installations where identical or similar equipment has been installed and been in operations for a period of at least one year.
- 3. Certificates are statements printed on the manufacturer's or supplier's letterhead and signed by responsible officials of manufacturer of product, system or material. Certifications shall provide a clear statement that the product, system or material meets the specified requirements of Contract Documents. All certificates shall be dated after the Effective Date of the contract and shall clearly indicate the project name and project number.

#### C. Samples:

- 1. Samples specified in individual Sections, include, but are not necessarily limited to, physical examples of the work such as sections of manufactured or fabricated work, small cuts or containers of materials, complete units of repetitively-used products, color/texture/pattern swatches and range sets, specimens for coordination of visual effect, graphic symbols and units of work to be used by the City/Design Professional for independent inspection and testing, as applicable to the Work.
- D. Instruction Books and Operating and Manuals:
  - 1. Contractor shall submit all Operation and Maintenance Data and Manuals as required by the Operation and Maintenance Data Specification in electronic and non-electronic form.
  - 2. The Requirements of this specification also applies to the submittal and review of the Operation and Maintenance Data and Manuals.
  - 3. In addition to electronic Submittals specified, non-electronic (hard copy) Equipment instruction books and operating manuals prepared by the manufacturer shall include the following:
    - (a) Index and tabs.
    - (b) Instructions for installation, start-up, operation, inspection, maintenance, parts lists and recommended spare parts and data sheets showing model numbers.
    - (c) Applicable drawings.
    - (d) Warranties and guarantees.
    - (e) Address of nearest manufacturer-authorized service facility.
    - (f) All additional data specified.
  - 4. Information listed above shall be bound into hard-back binders of three-ring type. Sheet size shall be 8-1/2 x 11. Binder color shall be black. Capacity shall be a minimum of 1-1/2 inches, but sufficient to contain and use sheets with ease. Provide the following accessories:
    - (a) Label holder.
    - (b) Business card holder.
    - (c) Sheet lifters.
    - (d) Horizontal pockets.
  - 5. The following information shall be imprinted, inserted or affixed by label on the binder front cover:
    - (a) City's Name and Department name.
    - (b) City's facility or plant name.
    - (c) Equipment item name.
    - (d) Volume number (if applicable).
    - (e) Contract number.
    - (f) Manufacturer's name and address.
  - 6. The following information shall be imprinted, inserted or affixed by label on the binder spine:
    - (a) Equipment item name.

- (b) City's Name and Department.
- (c) City's facility or plant name.
- (d) Manufacturer's name.
- (e) Contract number.
- (f) Volume number (if applicable).
- 7. Submit mockup of cover and spine for the City/Design Professional's review.

#### E. Survey Data:

- 1. All field books, notes, videotapes and other data developed by Contractor in performing surveys required as part of the Work shall be available to City/Design Professional for examination throughout the construction period.
- 2. All such data shall be submitted to the City/Design Professional with the other documentation required for final acceptance of the Work.

#### 1.05 CITY/DESIGN PROFESSIONAL'S REVIEW OF DRAWINGS AND DATA

- A. The City/Design Professional's review of drawings and data submitted by Contractor will cover only general compliance with the Construction Contract Documents. The City/Design Professional's review does not indicate a thorough review of all dimensions, quantities and details of the material, equipment, device or item shown. The City/Design Professional's review shall not relieve Contractor of Contractor's responsibility for errors, omissions or deviations in the drawings and data, nor of sole responsibility for compliance with the Construction Contract Documents.
- B. The City/Design Professional's submittal review period shall be 21 consecutive calendar days in length and shall commence on the first calendar day immediately following the date of arrival of the submittal or resubmittal in the City/Design Professional's office. The time required to mail the submittal or resubmittal back to Contractor shall not be considered a part of the submittal review period. Submittals shall be returned to the Contractor under one of the following assignments:
  - 1. "NO EXCEPTIONS NOTED" is assigned when there are no notations or comments on the submittal. When returned, the Contractor may release the equipment and/or material for manufacture.
  - 2. "EXCEPTIONS NOTED" is assigned when a confirmation of the notations and comments is not required by the Contractor. The Contractor may release the equipment or material for manufacture; however, all notations and comments must be incorporated into the final product.
  - 3. "RETURNED FOR CORRECTION" is assigned when the submittal does not meet the intent of the Construction Contract Documents. The Contractor must resubmit the document revised to bring the submittal into compliance with Contract Documents. "RETURNED FOR CORRECTION" is also assigned when notations and comments are extensive enough to require a resubmittal of the package.
  - 4. "NOT ACCEPTABLE" is assigned when the submittal does not meet the intent of the Construction Contract Documents. The Contractor must resubmit the entire package revised to bring the submittal into compliance with Contract Documents. It may be necessary to resubmit using a different manufacturer/vendor to meet the Construction Contract Documents. "NOT ACCEPTABLE" is also assigned when the notations and comments are extensive enough to require a resubmittal of the package.
- C. If the Contractor considers any correction indicated on the shop drawings to constitute a change to the Contract Documents, the Contractor shall give written notice thereof to the City/Design Professional at least seven working days prior to release for manufacture.

#### D. Resubmittal of Drawings and Data:

- 1. The Contractor shall accept full responsibility for the completeness of each resubmittal. The Contractor shall verify that all corrected data and additional information previously requested by the City/Design Professional are provided on the resubmittal. When corrected copies are resubmitted, the Contractor shall in writing direct specific attention to all revisions and shall list separately any revisions made other than those called for by the City/Design Professional on previous submissions.
- 2. Requirements specified for initial submittals shall also apply to resubmittals. Resubmittals shall bear the number of the first submittal followed by a letter (A, B, etc.) to indicate the sequence of the resubmittal.
- 3. Resubmittals shall be made within thirty (30) days of the date of the letter returning the submittal to be modified or corrected; unless, within 14 days, the Contractor submits an acceptable request for an extension of the stipulated period, listing the reasons the resubmittal cannot be completed within the specified time.
- 4. Any need for more than one resubmission or any other delay in obtaining the City/Design Professional's review of submittals, will not entitle the Contractor to an extension of the Contract Times, unless: the delay of the Work is directly caused by a change in the Work authorized by a Change Order or by failure of the City/Design Professional to review the submittals within the submittal review period specified herein.

PART 2 - PRODUCTS Not used.

PART 3 - EXECUTION Not used

END OF SECTION

#### SECTION 01320 – CONSTRUCTION PROGRESS DOCUMENTATION

#### PART 1 - GENERAL

#### 1.01 SUMMARY

- A. This Section includes administrative and procedural requirements for documenting the construction process beginning with the Notice of Intent to Contract and continuing through completion of the Work performed and Construction Contract close out.
- B. The Contractor shall furnish all labor, materials, equipment and incidentals as necessary to comply with these requirements including but not limited to the following and as required herein:
  - 1. Preliminary Project Schedule.
  - 2. Project Baseline Schedule.
  - 3. Progress Schedule.
  - 4. Recovery Schedules.
  - 5. Submittals Schedule.
  - 6. Daily Labor Force reports.
  - 7. Material location reports.
  - 8. Field condition reports.
  - 9. Special reports.
  - 10. Photographic Documentation.

#### 1.02 SPECIFICATION MODIFICATIONS

A. It is understood this specification may be modified by appropriate items in Section 01015 – Specific Project Requirements.

#### 1.03 RELATED SECTIONS

- A. Drawings and general provisions of the Contract; including General and Supplementary Conditions, all applicable Division 01 Sections, and all applicable Division Sections; apply to this Section.
- B. Section 00700 General Requirements:
  - 1. Article 2, paragraph 2.07.B.1 Preliminary Project Schedule.
  - 2. Article 2, paragraph 2.07.B.2 Preliminary Schedule of Shop Drawings.
  - 3. Article 2, paragraph 2.08.A Acceptable Schedule.
  - 4. Article 2, paragraph 2.08.B Project Baseline Schedule.
  - 5. Article 6, paragraph 6.04 Progress Schedule.
  - 6. Article 6, paragraph 6.05 Recovery Schedule.
- C. Section 01000 General Project Requirements.
- D. Section 01015 Specific Project Requirements.
- E. Section 01322 Photographic Documentation.

#### 1.04 CODES AND STANDARDS

- A. The publications listed below form a part of this specification to the extent referenced. The publications are referred to within the text by the basic designation only.
- B. American Association of Cost Engineers (AACE):
  - 1. Comply with recommended practices.

#### 1.05 SUBMITTALS

- A. Scheduler Qualifications For firms and persons preparing schedules, submit qualifications as required by Table 1 to demonstrate their capabilities and experience. Include lists of completed projects with the following information:
  - 1. Project name.
  - 2. Project location.
  - 3. Name and address of engineer, architect or contractor for which schedules were prepared.
  - 4. Name and address of client.
  - 5. Other information and pertinent.
- B. Preliminary Schedule of Shop Drawings Arrange the following information in a tabular format:
  - 1. Scheduled date for each first submittal.
  - 2. Specification Section number and title.
  - 3. Submittal category (action or informational).
  - 4. Name of subcontractor.
  - 5. Description of the Work covered.
  - 6. Scheduled date for City's final approval.
- C. Standard Schedule Format Layout for all schedules and reports shall follow the standard format in the following order, activity ID, activity name, original duration, remaining duration, percent complete, start, finish, late start, late finish, total float, baseline variance, predecessor, successor, and resource ID.
- D. Preliminary Project Schedule Submit in native electronic format and \*PDF format. PDF sheet size shall sufficiently large enough to legibly show entire schedule for entire construction period.
- E. Baseline Project Schedule Submit in native electronic format and \*PDF format. PDF sheet size shall sufficiently large enough to legibly show entire schedule for entire construction period.
- F. Progress Schedules Submit in native electronic format and \*PDF format. PDF sheet size shall sufficiently large enough to legibly show entire schedule for entire construction period.
- G. CPM Reports Submit concurrent with Preliminary, Baseline, and Progress Schedules.
- H. Activity Report Submit concurrent with each Progress Schedule a list of all activities sorted by activity number and early start date, or actual start date, if known.
- I. Logic Report Submit concurrent with each Progress Schedule a list of preceding and succeeding activities for all activities, sorted in ascending order by activity number and then early start date, or actual start date if known.
- J. Total Float Report Submit concurrent with each Progress Schedule a list of all activities sorted in ascending order of total float.
- K. Daily Labor Force Reports Submit concurrent with each Progress Schedule.
- L. Material Location Reports Submit concurrent with each Progress Schedule.
- M. Field Conditions Reports Submit concurrent with each Progress Schedule.
- N. Special Reports Submit special reports within one day of an occurrence.
- O. Daily Construction Reports Submit at weekly intervals.

#### 1.06 DEFINITIONS

#### A. Activity:

- 1. A discrete part of a project that can be identified for planning, scheduling, monitoring, and controlling the construction project. Activities included in a construction schedule consume time and resources.
- 2. Critical activities are activities on the critical path. They must start and finish on the planned start and finish times.
- 3. Predecessor activity is an activity that must start or complete before a given activity can be started. No negative lag is allowed.
- 4. Successor activity is an activity that can not start until the predecessor activity allows it. No negative lag is allowed.
- B. CPM (Critical Path Method) A schedule network analysis technique used to determine the amount of scheduling flexibility (the amount of float) on various logical network paths in the project schedule network, and to determine the minimum total project duration. Start and finish dates are calculated by means of a forward pass, using a specified start date. Late start and finish dates are calculated by means of a backward pass, starting from a specified completion date, which sometimes is the project early finish date determined during the forward pass.
- C. Critical Path Generally, but not always, the sequence of schedule activities determining the duration of the project. Generally, it is the longest path through the project. However, a critical path can end, as an example, on a schedule milestone that is in the middle of the schedule model and that has a finish-on-or-before imposed date schedule constraint.
- D. Event The starting or ending point of an activity.
- E. Float The measure of leeway in starting and completing an activity. Float time is not for the exclusive use or benefit of either City or Contractor, but is a jointly owned, expiring Project resource available to both parties as needed to meet schedule milestones and Contract completion date. Free float is the amount of time an activity can be delayed without adversely affecting the early start of the following activity. Total float is the measure of leeway in starting or completing an activity without adversely affecting the planned Project completion date.
- F. Fragnet A partial or fragmentary network that breaks down activities into smaller activities for greater detail.
- G. Gantt Chart A graphic display of schedule-related information. In the typical Gantt chart, schedule activities or work breakdown structure components are listed down the left side of the chart, dates are shown across the top and activity durations are shown as date-placed horizontal bars. Also known as a Bar chart.
- H. Lag An offset or delay from an activity to its successor. It is based on the calendar of the successor activity.
- I. Major Area A significant construction element.
- J. Major Procurement As discussed in Section 00700, paragraph 2.07.B.1, Major Procurement shall further defined as any materials that fall within the critical path and/or have a lead time of 30 days or greater.
- K. Milestone A key or critical point in time for reference or measurement.
- L. Network Diagram A graphic diagram of a network schedule, showing activities and activity relationships.
- M. Schedule Level A project team specified rule for the relative granularity of schedule activities in an overall schedule model. Following are the descriptions and levels of detail for each schedule level:

- 1. Level 1 Project Summary Schedule This is a summary level schedule that highlights major project activities, milestones and key deliverables.
- 2. Level 2 Project Phase Summary Schedule This is a more extensive summary level schedule that includes all information from the Level 1 schedule and breaks down the project into major components by area or phase.
- 3. Level 3 Detail Schedule This level will show detail plans to accomplish. Procurement, Construction, Testing and Start-up. Such schedules will have logical relationships integrated between the activities and organized in such a manner to create a Critical Path and facilitate critical path analysis. It will include all milestones and major elements and will be used to support monthly progress reporting.
- 4. Level 4 Detailed Schedule by Work Package This level will include detailed information by each work package and display all activities to be accomplished by the workforce with durations of 7 or more calendar days.
- 5. Level 5 Detailed Schedule by Task This level of detail will support the short-term planning for the field, normally for those activities of less than 1-week duration. It is used for workforce supervisors to plan and coordinate work at the detail level.
- N. WBS (Work Breakdown Structure) A deliverable-oriented hierarchical decomposition of the work to be executed by the project team to accomplish the project objectives and create the required deliverables. It organizes and defines the total scope of the project. Each descending level represents an increasingly detailed definition of the project work. The WBS is decomposed into work packages. The deliverable orientation of the hierarchy includes both internal and external deliverables. See also Schedule Levels.
- O. Work Package A deliverable or project work component at the lowest level of each branch of the WBS. The work package includes the schedule activities and schedule milestones required to complete the work package deliverable or project work component.
- P. Schedule of Monthly Payments Estimated monthly progress payments based on Baseline Schedule and Schedule of Values for each Month for the duration of the project.

#### 1.07 COORDINATION

- A. Coordinate preparation and processing of schedules and reports with performance of construction activities including the scheduling and reporting of separate Contractors performing construction activities related to project.
- B. Coordinate Progress Schedules with the Schedule of Values, to estimate a Schedule of Monthly Payments, list of subcontractors, Preliminary Schedule of Shop Drawings and Samples, progress reports, Application for Payment, and other required schedules and reports.
- C. Secure time commitments for performing critical elements of the Work from parties involved. Time commitments should be captured within the schedule.

#### 1.08 SCHEDULE LEVEL

A. The Schedule Level (see paragraph 1.06M4.L) to be used for this project shall be as specified in Section 01015 – Specific Project Requirements.

B. If a Recovery Schedule is deemed necessary by the City in accordance with Section 00700 – General Conditions, it shall be developed as a Schedule Level 5 regardless of the requirements listed in Section 01015 – Specific Project Requirements.

#### 1.09 SCHEDULING SOFTWARE

A. Prepare schedules using the latest version of Primavera version P6 or higher or Microsoft Project. See Section 01015 – Specific Project for additional or specific software requirements.

#### 1.10 PRELIMINARY SCHEDULE OF SHOP DRAWINGS AND SAMPLES

- A. Preparation Provide a schedule of submittals arranged in chronological order by date required by the construction schedule. Include time required for review, resubmittal, ordering, manufacturing, fabrication, and delivery as set forth in the Contract Documents, when establishing dates.
- B. Coordinate Submittals Schedule with list of subcontracts, the Schedule of Values, the estimated Schedule of Monthly Payments, and Progress Schedules.
- C. Include Shop Drawing and Sample Submittals required during the first 60 days of construction. List those required to maintain orderly progress of the Work and those required early because of long lead time for manufacture or fabrication.
- D. At Contractor's option, show submittals on the Preliminary Progress Schedule, instead of tabulating them separately.

#### 1.11 SCHEDULE REQUIREMENTS

A. Requirements According to Schedule Level – Contractor shall provide the following information based in the Schedule Level defined in Section 01015 – Specific Project Requirements. An "X" indicates that the requirement is applicable to the Schedule Level.

**Table 1. Schedule Requirements** 

				Schedule Level						
Item	Requirement	1	2	3	4	5				
Procedures	Comply with procedures contained the American Association of Cost Engineers (AACE) recommended practices.	X	X	X	X	X				
Time Frame	Extend project schedule from date established for the Notice to Proceed to the date of Final Completion.	X	X	X	X	X				
Contract Times	Contract Times shall not be changed unless specifically authorized by Change Order.	X	X	X	X	X				
Activities	Treat separate major areas as a separate numbered activity for each principal element of the Work. (WBS)	X	X	X	X	X				
Activity Duration	Define activities so none is longer than 20 days, unless specifically allowed by City	X	X	X	X	X				
Milestones	Include milestones indicated in the Contract Documents in schedule, including, but not limited to, the Notice to Proceed, Substantial Completion, and Final Completion.	X	X	X	X	X				

**Table 1. Schedule Requirements** 

Item	Requirement	Schedule Level						
		1	2	3	4	5		
Computer Software	Prepare schedules using the latest version of Primavera version P6 or higher or Microsoft Project. Refer to Section 01015 for project specific requirements.		X	X	X	X		
Scheduler's Qualifications	Submit scheduler's qualifications for review and approval			X	X	X		
Submittal Review Time	Include review and re-submittal times for review of Shop Drawings and Samples. Each item listed in the Preliminary Schedule of Shop Drawings and Samples shall be included in the schedule.			X	X	X		
Procurement Activities	Include separate activities for the procurement process of long-lead and major items that require a cycle of more than 30 days or fall within the critical path. Procurement cycle activities include, but are not limited to, submittals, approvals, purchasing, fabrication, and delivery.			X	X	X		
Startup and Testing Time	Include not less than two days for startup and testing.			X	X	X		
Constraints	Include constraints and work restrictions indicated in the Contract Documents and as follows in schedule, and show how the sequence of the Work is affected.		X	X	X	X		
Phasing	Arrange list of activities on schedule by phase.		X	X	X	X		
Work by City	Include a separate activity for each area of the Work performed by City.		X	X	X	X		
Products Ordered in Advance	Include a separate activity for each product. Delivery dates indicated stipulate the earliest possible delivery date.		X	X	X	X		
City-Furnished Products	Include a separate activity for each product. Delivery dates indicated stipulate the earliest possible delivery date.		X	X	X	X		
Work Restrictions	Show the effect of the following items on the schedule:  Coordination with existing construction.  Limitations of continued occupancies.  Uninterruptible services.  Partial utilization before Substantial Completion.  Use of premises restrictions.  Provisions for future construction.  Seasonal variations.  Environmental control.			X	X	X		
Work Stages	Indicate important stages of construction for each major portion of the Work, including, but not limited to, the following:  • Subcontract awards.  • Submittals.  • Purchases.  • Fabrication.  • Sample testing.  • Deliveries.  • Installation.  • Tests and inspections.			X	X	X		

**Table 1. Schedule Requirements** 

Item	Requirement	Schedule Level						
		1	2	3	4	5		
	<ul> <li>Adjusting.</li> <li>Curing.</li> <li>Startup and placement into final use.</li> </ul>							
Area Separations	Identify each major area of construction for each major portion of the Work. Indicate where each construction activity within a major area must be sequenced or integrated with other construction activities:			X	X	X		
Contract Modifications	For each proposed contract modification and concurrent with its submission, prepare a time-impact analysis using fragments to demonstrate the effect of the proposed change on the overall project schedule.		X	X	X	X		
Work under More than One Contract or Subcontract.	Include a separate activity for each contract or subcontract.			X	X	X		
Detailed by Work Package	Include detailed information by each work package and display all activities to be accomplished by the workforce with durations of 7 or more calendar days				X	X		
Detail by Task	Include detail by task to support the short-term planning for the field, normally for those activities of less than 1-week duration.					X		

#### B. Cost Correlation:

- Requirement to provide a Cost Correlation shall be as indicated in Section 01015
   Specific Project Requirements.
- 2. At the head of schedule, provide a cost correlation line, indicating planned and actual costs. On the line, show dollar volume of the Work performed as of dates used for preparation of payment requests.

#### 1.12 PRELIMINARY AND BASELINE PROJECT SCHEDULES

- A. Indicate each significant construction activity separately. Identify each Monday of each week with a continuous vertical line. Outline significant construction activities for the first 60 days of construction. Include skeleton diagram for the remainder of the Work.
- B. Preliminary Network Diagram Outline significant construction activities for the project. To be submitted with the Preliminary Progress Schedule.

#### 1.13 PROGRESS SCHEDULES

- A. General Prepare Progress Schedules using a CPM network analysis diagram.
- B. CPM Schedule Preparation Prepare a list of all activities required to complete the Work. Using the preliminary network diagram, prepare a skeleton network to identify probable critical paths:
  - 1. Activities Indicate the estimated time duration, sequence requirements, and relationship of each activity in relation to other activities. Include estimated time frames for the following activities:
    - (a) Preparation and processing of submittals.
    - (b) Purchase of materials.
    - (c) Delivery of materials and equipment.
    - (d) Fabrication.
    - (e) Installation.
  - 2. Processing Process data to produce output data or a computer-drawn, time scaled network. Revise data, reorganize activity sequences, and reproduce as often as necessary to produce the CPM schedule within the limitations of the Contract Time.
  - 3. Format Mark the critical path. Locate the critical path near center of network; locate paths with most float near the edges:
    - (a) Sub-networks on separate sheets are permissible for activities clearly off the critical path. Develop network diagram in sufficient time to submit CPM schedule so it can be accepted for use no later than 30 days after date established for the Notice to Proceed.
    - (b) Establish procedures for monitoring and updating CPM schedule and for reporting progress monthly. Coordinate procedures with progress meeting and payment request dates.
    - (c) Use "one calendar day" as the unit of time.
  - 4. Initial Issue of Schedule Prepare initial network diagram from a list of straight "early start-total float" sort. Identify critical activities. Prepare tabulated reports showing the following:
    - (a) Contractor or subcontractor and the Work or activity.
    - (b) Description of activity.
    - (c) Principle events of activity.
    - (d) Immediate preceding and succeeding activities.
    - (e) Early and late start dates.
    - (f) Early and late 'finish dates.
    - (g) Activity duration in days.
    - (h) Total float or slack time.
    - (i) Average size of workforce.
  - 5. Schedule Updating Concurrent with making revisions to schedule, prepare tabulated reports showing the following:
    - (a) Identification of activities that have changed added or deleted.
    - (b) Changes in logic ties.
    - (c) Changes in early and late start dates.
    - (d) Changes in early and late finish dates.
    - (e) Changes in activity durations in days.
    - (f) Changes in the critical path.
    - (g) Changes in total float or slack time.
    - (h) Changes in the Contract Time.

- 6. Value Summaries Prepare two cumulative value lists, sorted by finish dates:
  - (a) In first list, tabulate activity number, early finish date, dollar value, and cumulative dollar value.
  - (b) In second list, tabulate activity number, late finish date, dollar value, and cumulative dollar value.
  - (c) In subsequent issues of both lists, substitute actual finish dates for activities completed as of last date.
  - (d) Prepare list for ease of comparison with payment requests; coordinate timing with progress meetings.
  - (e) In both value summary lists, tabulate "actual percent complete" and "cumulative value completed" with total at bottom.
  - (f) Submit value summary printouts one week before each regularly scheduled progress meeting.

#### C. Reports:

- 1. Daily Labor Force Reports Prepare a daily labor force report recording the following information concerning events at Project site:
  - (a) List of subcontractors at Project site.
  - (b) List of separate contractors at Project site.
  - (c) List of all the Contractor's and subcontractor's personnel showing hours worked in labor class at Project site.
- 2. Material Location Reports At monthly intervals, prepare a comprehensive list of materials delivered to and stored at Project site. List shall be cumulative, showing materials previously reported plus items recently delivered. Include with list a statement of progress on and delivery dates for materials or items of equipment fabricated or stored away from Project site.
- 3. Field Condition Reports Immediately on discovery of a difference between field conditions and the Contract Documents, prepare a detailed report. Submit electronically and directly to City with a request for information. Include a detailed description of the differing conditions, together with recommendations for changing the Contract Documents.

#### D. Special Reports:

- 1. General Submit special reports within one day of an occurrence.
- 2. Reporting Unusual Events When an event of an unusual and significant nature occurs at Project site, whether or not related directly to the Work, prepare and submit a special report. List chain of events; persons participating; response by Contractor's personnel; evaluation of results or effects; and similar pertinent information. Advise City in advance when these events are known or predictable.

#### PART 2 - PRODUCTS

Not used.

#### PART 3 - EXECUTION

# 3.01 PROGRESS SCHEDULES

- A. Updates At monthly intervals, update schedule to reflect actual construction progress and activities. Progress Schedule should be provided for review and approval prior to monthly pay request. Progress Schedules will be reviewed and discussed at regularly schedule progress meetings. Contractor shall bring printed copies of CPM Schedule:
  - 1. Revise schedule immediately after an activity revision has been recognized or made at the direction by the City. Issue updated schedule concurrently with the report of each such progress meeting.
  - 2. Include a report with updated schedule that indicates every change, including, but not limited to, changes in logic, durations, actual starts and finishes, and activity durations.
  - 3. As the Work progresses, indicate actual completion percentage for each activity.
  - 4. Post copies in Project meeting rooms and temporary field offices.

END OF SECTION



# **DAILY FIELD OBSERVATION REPORT**

' IIIII '	Project /Contract Nun	nber <u>81000978/1628                                    </u>							
<b>    </b>	Project Title <u>City Wi</u>	Project Title City Wide Sewer Main Rehabilitation Fiscal Year 2022							
KANSAS CITY M I S S O U R I	Contractor								
	Report Number	Date	Tir	ne					
<u>Weather</u> □ Clear □ Snow □ Overcast □ Fogg □ Rain □ Cold	y □ Warm □ C y □ Hot □ M	<u>Conditions</u> lear □ Dusty luddy □ ge	<u>Day</u> □ Monday □ Tuesday □ Wednesday	☐ Friday					
Persons Contacted:									
Work Observed:									
Items Discussed:									
Materials Delivered:									
Requested Revisions	or Interpretations:								
Nonconforming Work	Reported This Date To	Contractor:							
Remarks:									
□ Attachments									
Signed by:			Date:						
Design	tor ction Manager Professional ant								



# PERIODIC FIELD OBSERVATION REPORT

'       '	Project/Contract Number 81000978/1628						
(III)	Project Title City Wide Sewer Main Rehabilitation Fiscal Year 2022						
KANSAS CITY M I S S O U R I	Contractor						
	Report Number _		Date	Tir	ne		
Weather □ Clear □ Snow □ Overcast □ Foggy □ Rain □ Cold	☐ Warm ☐	Site Conditi ⊒ Clear ⊒ Muddy Range		_ □ Tuesday	☐ Thursday ☐ Friday ☐		
Persons Contacted:							
Work Observed:							
Items Discussed:							
Remarks:							
□ Attachments							
Signed by:				Date:			
Distribution:							
☐ Contractor☐ Construction	on Manager						
Design Pro	fessional						
☐ Consultant☐ Other							



# **WEEKLY REPORT OF WORKING DAYS**

` III	'	Project /Contract Number 81000978/1628					
l).	ין	Project Title City	Wide Sewer Main F	Rehabilitation Fiscal	/ear 2022		
KANSA: MISS		Ending:					
DATE	L WORKING T	•					
DATE:	WORKING DAY		KEM	ARKS			
TOTAL	THIS WEEK	PREVIOUSLY	TOTAL TO DATE	WORKING DAYS IN CONTRACT	REMAINING OR OVERTIME		
Signed by	OWNER'S REP	RESENTATIVE		Date:			
Signed by	CONTRACTOR			Date:			
Distributio	on: 🗖 OWNER	□ CONTRACTOR □ Co	onstruction Manager 📮 De	esign Professional 🚨 Consul	tant 🗖 Other		



# TRANSMITTAL LETTER

Project/Contract Number 81000978/1628

Project Title City Wide Sewer Main Rehabilitation Fiscal Year 2022

TO:			DateRe:			
ATTN:						
We are sending y ☐ Shop Drawings ☐ Copy of Letter	s ☐ Prints		Drawings		rer via Samples	the following items:
Copies	Date	No.			Description	
These are transm	itted as checked					
☐ For Approval ☐ For Your Use ☐ As Requested ☐ For Review an	d Comment	☐ App	proved as Submit proved as Noted curned for Correct	ions	Submit	Copies for Approval Copies for Distribution Corrected Prints
Remarks:						
Ву:						
Distribution:	□ Owner □ Contractor □ Construction □ Design Profe □ Consultant □ Other		г			

## SECTION 01322 – PHOTOGRAPHIC AND VIDEO DOCUMENTATION

## PART 1 - GENERAL

#### 1.01 SUMMARY

- A. This Section outlines the requirements for photographic and video documentation. The Contractor is solely responsible for the development of an overall plan to fully document Site conditions and the progress of the Work.
- B. The Contractor shall hire a professional photographer to provide the services and deliverables described herein.
- C. This section does not include work associated with internal closed-circuit television (CCTV) inspections of sewer gravity pipes. See Section 02686 CCTV Inspection of Sewer Mains.

## 1.02 SPECIFICATION MODIFICATIONS

A. It is understood that throughout this section these Specifications may be modified by appropriate items in Section 01015 – Specific Project Requirements or as otherwise indicated in the contract documents.

#### 1.03 RELATED SECTIONS

- A. Section 00700 General Conditions.
- B. Section 01015 Specific Project Requirements.
- C. Section 01300 Submittals.
- D. Section 01320 Construction Progress Documentation.
- E. Section 01335 Document Management.
- F. Section 02686 CCTV Inspection of Sewer Mains.

#### 1.04 DEFINITIONS

- A. Pre-Construction Video: A video taken to document Site conditions prior to the start of construction.
- B. Pre-Construction Photographs: Photographs taken to document Site conditions prior to the start of construction. All Pre-Construction Photographs shall be digital, indexed on an interactive map and shown on a View Location Map.
- C. Construction Progress Photographs: Digital photographs taken to document the progress of construction.
- D. Construction Activity Photographs: Digital photographs taken to document specific construction activities.
- E. Post-Construction Photographs: Digital photographs taken after final restoration to document the finished condition of the Site.
- F. Affidavit of Authenticity: The photographer's signed and notarized affidavit, attesting to the production of the original photographs, videos and their authenticity.

# 1.05 SUBMITTALS

- A. Submit as specified in Section 01300 Submittals.
- B. Other required Submittals:
  - 1. Photographer's Qualifications: Submit for review and approval the qualification information demonstrating the photographer meets the requirements of paragraph 1.06 of this Section.
  - 2. Phasing Plan: If applicable, submit for review and approval a phasing plan for Pre-Construction Photographs and Videos.

- 3. Pre-Construction Photographs: Submit for review and approval digital pre-construction photographs with an interactive index map, Photograph Navigation System (see paragraph 2.05 of this Section) and affidavit of authenticity.
- 4. Pre-Construction Video: Submit for review and approval a pre-construction video with a Video Navigation System (see paragraph 2.05 of this Section) and affidavit of authenticity (see paragraph 1.04 of this Section).
- 5. Construction Progress Photographs: On a monthly basis, submit digital construction photographs, interactive index map and affidavit of authenticity.
- 6. Construction Activity Photographs: On a monthly basis, submit digital activity photographs (if different than progress photographs), interactive index map and affidavit of authenticity.
- 7. Post-Construction Photographs/Video: Submit for review and approval digital post-construction photographs or video, interactive index map and affidavit of authenticity.

## 1.06 QUALITY ASSURANCE

- A. The Contractor is responsible for the quality assurance and quality control of the Work.
- B. General Quality: Photographs and video shall be clear and of sufficient quality to show relevant detail. They shall not be blurred, taken in shadow or too far away to provide conclusive information. The City may require that the photographs or video be retaken should the quality be insufficient. Costs for such re-takes are the Contractor's sole responsibility and shall be done at no extra cost to the City.
- C. Qualifications of Photographer: The Contractor shall engage the services of a professional photographer with a minimum of 3 years of experience in construction photography to document the conditions of the project site. Upon request, samples of the photographer's prior work and/or references shall be submitted.
- D. Affidavit of Authenticity: The Contractor shall provide the photographer's signed and notarized affidavit, attesting to the production of the original photographs, videos and their authenticity. An affidavit of authenticity shall be provided with each submittal/deliverable.

# 1.07 MINIMUM REQUIREMENTS

A. The section specifies several different sets of photographic and video documentation requirements. The extent of documentation will depend upon the size and type of the project. The following table summarizes the basic documentation requirements.

**Table 1. Summary of Requirements** 

Set of Documentation	Mandatory	As Required by Section 01015
Pre-Construction Video		✓
Haul Route Video		✓
Pre-Construction Photographs	✓	
Interactive Index Map		✓
Construction Progress/Activity Photographs		✓
Post-Construction Photographs/Video		✓

#### 1.08 OWNERSHIP

A. The photographs and videos shall become the sole property of the City.

#### 1.09 SCHEDULES

- A. Schedule of Values: Photographic/Video documentation shall be listed as one line item in the Schedule of Values.
- B. Construction Progress Documentation: Each set of photographs or videos shall be listed in the Preliminary Project Schedule as a discrete activity. See Section 01320 Construction Progress Documentation.

#### 1.10 PHASING

- A. Based on the nature and scope of the Work, the Contractor may phase the Pre-Construction Photographs and Video. If phasing is to be implemented, the following shall apply:
  - 1. The Contractor shall submit a Phasing Plan that identifies each area of the Work.
  - 2. For each phase, Pre-Construction Photographs and Videos shall be taken within 21 days of the start of construction activities unless otherwise approved in writing by the City/Design Professional.
- B. Under no circumstances shall construction begin in any area until the Pre-Construction Photographs and/or Video have been submitted and approved by the City/Design Professional.

## PART 2 - PRODUCTS

## 2.01 PHOTOGRAPH QUALITY

- A. Photographic images shall be captured in digital format, with a minimum of 10-megapixel resolution and taken without JPG compression.
- B. Each photograph shall include a date/time stamp in the image, showing when the image was taken.

#### 2.02 VIDEO QUALITY

- A. All video recordings shall be captured in full 1080-dpi Hi-Definition digital format, without compression or file-reduction whether applied in-camera or after capture during editing.
- B. The original video segments shall be retained in the format captured in camera (such as MP4 or MTS for Canon HD Video) without compression or modification that would reduce resolution or quality. The video shall include a date/time stamp in the image, showing when the image was taken. Video shall include verbal description and narrative of what is being captured.

#### 2.03 METADATA

- A. Digital files for photographs and videos shall, at a minimum, contain the following metadata:
  - 1. Project Name.
  - 2. Date and Time Taken.
  - 3. All other metadata inherently provided by the camera/video equipment.

# 2.04 MEDIA LOG

- A. The Contractor shall maintain a media log (photographs and videos) for the project. The log shall include, but is not limited to, the following information for each photograph and/or video:
  - 1. Project Name.
  - 2. Project Number.
  - 3. Contract Number.
  - 4. Name of City and Department.

- 5. Name of Contractor.
- 6. Name of Design Professional.
- 7. Photograph file name (the specific format should be tied to the project name). Photograph file name shall be unique to each digital file and shall be embedded in the digital image in a manner that is permanent and clearly legible when the file is opened.
- 8. Include a date designator in file names.
- 9. Date the photograph was taken.
- 10. The name of the photographer who took the photograph.

## 2.05 PHOTOGRAPH AND VIDEO NAVIGATION SYSTEM

- A. If specified in Section 01015 Specific Project Requirements, the Contractor shall provide an electronic photographic and video navigation system (navigation system) for searching and viewing recorded imagery.
- B. Interactive Index Map: The navigation system shall indicate the general location of each area photographed or video recorded using icons and other suitable mark-ups on the actual construction drawings in PDF-format.
- C. The navigation system shall utilize standard PDF-reader software (such as Adobe Reader, Acrobat, or Bluebeam Vu) or other software that shall be included with the deliverables. Icons shall be individually hyperlinked to the respective photograph, video, affidavit of authenticity and media log file for immediate playback in Windows Media Player, VLC or other players.
- D. The navigation system shall include the following:
  - 1. Project Name.
  - 2. Project Number.
  - 3. Contract Number.
  - 4. Name of City.
  - 5. Name of Contractor.
  - 6. Name of Design Professional.
  - 7. Ranges of dates for which the photographs or videos were taken.
  - 8. The name of the photographer.
  - 9. Affidavit of Authenticity.
  - 10. Media Log.
  - 11. Photographs.
  - 12. Videos.
- E. A navigation system shall be provided for each set of photographs and videos taken.

## PART 3 - EXECUTION

## 3.01 PRIOR TO PHOTOGRAPHIC AND VIDEO DOCUMENTATION

- A. Construction Limits: Prior to the Pre-Construction Photographs and Video, the Contractor shall flag or mark the construction limits and excavation areas for identification, and project centerlines shall be physically marked with survey stakes and/or high visibility paint (including station numbers).
- B. Mark Utilities: Prior to the Pre-Construction Photographs or Video, the Contractor shall notify utilities and have them marked so that utility locations are documented.
- C. Coordinate with City: For any work that requires a representative of the City to be present, the Contractor shall provide the City a minimum of 2 days' notice.

#### 3.02 PRE-CONSTRUCTION VIDEO

- A. If specified in Section 01015 Specific Project Requirements, the Contractor shall provide a pre-construction video.
- B. Scope: Prior to the start of construction, the Contractor shall prepare a color video recording with audio of all the areas to be affected by construction. All pre-construction video recordings shall have sufficient detail to reveal the condition (including defects and damage) of all existing features, such as pavement, driveways, culverts, inlets, sidewalks, landscaping, vegetation, creek banks, trees, structures, foundations and other such items along the construction route and in the immediate adjacent areas, which might be affected by the construction operations. In addition, the videographer shall move beyond the construction zone as needed to ensure documentation of features and areas that may not be adequately recorded from the centerline rotations. Videos shall be taken on both sides of the street when construction is in or along a roadway (use this approach along drainage channels and in other similar situations).
- C. Schedule: Taken after utilities have been marked and prior to the placement of materials or equipment on the Site. Videos shall be submitted to the City for review and approval. Under no circumstances shall construction begin until the pre-construction video has been submitted and approved.
- D. The pre-construction video recording shall be done in the presence of a representative of the City.
- E. The Contractor shall document all pre-existing site conditions/elements of the Site, the same as listed for the Pre-construction Photographs.
- F. The video documentation shall provide a clear and continuous view of the project showing all visible utilities and features within the limits of construction.
- G. To preclude the possibility of tampering or editing in any manner, all video recordings shall, by electronic means, generate and display continuously and simultaneously on the screen or in the video file metadata properties digital information to include the date and time of recording. The time information shall consist of hours, minutes and seconds, separated by colons (i.e., 10:35:18).
- H. The audio/video recording shall consist of one video and one audio track which shall be recorded simultaneously. All tracks shall consist of the original live recordings and thus shall not be copies of other audio or video recordings.
- I. The audio track shall contain the narrative commentary. Ample descriptive narrative shall be recorded simultaneously during all recordings. Narration shall include clearly audible comments that will deliver station number and/or street address, locations, direction of view and rotation.
- J. Typical video segments should not exceed 10 minutes in length.
- K. Rotations of 360-degrees shall be at the beginning and end of each video segment and at each 100 foot increment throughout the video.
- L. The rate of speed in the general direction of travel of the conveyance used during recording shall be controlled to provide a usable image. On average, the rate of forward travel during videotaping shall not be less than fifteen minutes for every 1000 linear feet of pipeline route or street centerline; slower rates shall be utilized in residential/commercial areas.
- M. Panning rate, zoom-in rate and zoom-out rate shall be controlled sufficiently such that playback will provide clarity of the object viewed.
- N. All recording shall be done during times of good visibility. No recording shall be done during periods of precipitation unless authorized by the City.

## 3.03 HAUL ROUTE VIDEO

- A. If specified in Section 01015 Specific Project Requirements, the Contractor shall provide pre-construction video documentation of all haul routes associated with the Project.
- B. Haul route videos shall be made at the time of the Pre-Construction Photographs.
- C. Haul Route Videos shall meet the requirements of the paragraph PRE-CONSTRUCTION VIDEO as well as the following:
  - 1. Haul routes shall be recorded during daylight hours and during good weather conditions.
  - 2. Video equipment may be mounted on a vehicle. The speed of the vehicle while recording shall not be more than 5 miles per hour (mph). If traffic or safety concerns prohibit driving 5 mph then the video shall be taken while walking the route.
  - 3. No audio/narrative commentary is required for the haul route video.

## 3.04 PRE-CONSTRUCTION PHOTOGRAPHS

- A. The Contractor shall provide pre-construction photographs as specified in this Section and as specified in Section 01015 Specific Project Requirements.
- B. Scope: The purpose for pre-construction photo documentation is to record existing conditions, damage and features on or adjacent to the project site. The principal reason for obtaining photographs is so that items such as cracked curbs, broken pavement, sidewalks, plugged culverts, driveway conditions, lawn conditions and other existing conditions located in the Project Site may be clearly shown and documented. This will to some degree mitigate the possibility of post-construction restoration issues with property owners in the Project area.
- C. Schedule: Take photographs after utilities have been marked, prior to placement of materials or equipment on the Site and prior to the start of construction activities in an area. Photographs shall be submitted to the City for review and approval. Under no circumstances shall construction begin until the pre-construction photographs have been submitted and approved.
- D. Pre-construction photographs shall be taken at sufficient intervals to be able to carefully document the pre-construction conditions of the Site and in no case more than 50-foot intervals along the street, right-of-way, drainage easement and water/wastewater line route before commencement of the Work.
- E. In addition, select photographs shall be taken as needed along the construction limits, and of adjacent properties, to ensure documentation of features and areas that may not be adequately recorded in the centerline rotations. Photographs shall be taken along both sides of the street when construction is in or along a roadway.
- F. Overlapping composition techniques shall be employed to ensure maximum photographic coverage.
- G. Pre-construction photographs shall be taken after the utility locations have been marked.
- H. Pre-construction photographs shall be taken with a representative of the City present unless otherwise authorized by the City.
- I. All Pre-Construction Photographs shall have sufficient detail to reveal the condition (including defects and damage) of all existing features, such as pavement, driveways, culverts, inlets, sidewalks, landscaping, vegetation, creek banks, trees, structures, foundations and other such items along the construction route, and adjacent areas which might be affected by the construction operations. An identifier such as house or business address/signs, property numbers, mail boxes, landscaping, etc... shall be included when practical in each view for ease of identification.
- J. At a minimum, pre-construction photographs must be taken of the following views:
  - 1. The entire street right of way and limits of construction; whichever is greater.
  - 2. The entire easement width and length (both permanent and temporary).

- 3. All curb lines (both sides of street) all pre-existing curb damage not called for replacement within the Work and shall include major cracks.
- 4. All driveways, steps, and curbs and curb ramps (both sides of street).
- 5. Fence and gate conditions.
- 6. Trees, ornamental shrubs, plantings/planter boxes and evidence of irrigation features.
- 7. Other privately or publicly owned features or facilities that might be disturbed by the construction.
- 8. Views of structures, both inside and adjacent to the project site and easements in areas where the Contractor will be working within five (5) feet of said structure.
- 9. Prominent utility features, such as: guy wires, poles, signs, valves, fire hydrants, meters, pull boxes, etc.
- 10. Streams and stream banks within the limits of construction.
- 11. At the discretion of the Contractor, photograph offsite roadways that will be subjected to heavy usage such as for haul routes or delivery of heavy components or equipment. Refer to Paragraph HAUL ROAD VIDEO for additional requirements.
- 12. Other significant or prominent features to protect the City and the Contractor following construction (e.g. close-up photographs of pre-existing broken curbs, cracked/failed pavement, damaged adjacent retaining walls, etc.).
- 13. Views of structures, both inside and adjacent to the ROW/easement in areas where the Contractor will be working within five (5) feet of said structure.
- 14. Other views as requested by the City.

#### 3.05 CONSTRUCTION PROGRESS PHOTOGRAPHS

- A. If specified in Section 01015 Specific Project Requirements, the Contractor shall provide Construction Progress Photographs.
- B. Scope: The Contractor shall provide construction progress photographs to depict the progress of the work. The Contractor shall be responsible for photographs of the Site to show the existing and general progress of the Work. The City will advise as to which views are of interest.
- C. Schedule: Photographs shall be taken at the time of the Pre-construction Photographs, a minimum of once per month throughout the duration of the Project, and at the time of the Post Construction Photographs. Construction Progress Photographs are to be submitted each month with the Contractor's Application for Payment. Applications for Payment was not be considered acceptable until the photographs are provided.
- D. This set of photographs will be taken as close as possible to the same locations and views of the pre-construction photography.

#### 3.06 CONSTRUCTION ACTIVITY PHOTOGRAPHS

- A. If specified in Section 01015 Specific Project Requirements, the Contractor shall provide Construction Activity Photographs.
- B. Scope: The Contractor shall provide photographs taken to document Site conditions and specific construction activities throughout the duration of the Project.
- C. Schedule: Photographs shall be taken two times per month (every two weeks) for the duration of the Project.
- D. Construction Activity Photographs are to be submitted each month with the Contractor's Application for Payment.
- E. Photographs shall be taken to depict the work accomplished during the month. These photographs are to include, but are not limited to, the following:
  - 1. Work not yet covered up.
  - 2. When mechanical, electrical, plumbing or building inspections are scheduled.

- 3. The beginning of installation of major items of equipment.
- 4. After installation of major items of equipment.
- 5. Other significant construction activities.
- 6. As directed by the City.

## 3.07 POST-CONSTRUCTION PHOTOGRAPHS

- A. If specified in Section 01015 Specific Project Requirements, the Contractor shall provide Post-Construction Photographs.
- B. Scope: The Contractor shall provide Post-Construction Photographs of the project area that documents the final restoration and construction improvements. Post-Construction photographs shall show the general condition of the construction zone (recording finished landscape and other restoration, plus construction improvements), and other areas that may have been affected by construction activities.

#### C. Schedule

- 1. Photographs shall be taken after completion of the Substantial Completion punch list when the project is complete, the Site is restored to the satisfaction of the City, and before submission of the Application for Final Payment.
- 2. Post-construction photographs shall be taken after all items have been address from the Substantial Completion inspection, after cleanup and site restoration, and before application for final payment.
- D. Post-Construction Photographs are to be submitted with the Contractor's Application for Final Payment.
- E. The Contractor shall coordinate the schedule of the post-construction photographs with the City's Project Manager and shall provide at least 5 days written notice to allow the City's Representative to be present when the photographs are taken.

## 3.08 POST-CONSTRUCTION VIDEO

- A. If specified in Section 01015 Specific Project Requirements, the Contractor shall provide a Post-Construction Video.
- B. Scope: The Contractor shall prepare a color video recording with audio of all the areas affected by construction. All Post-Construction video recordings shall have sufficient detail to reveal the final, restored condition of all existing features, such as pavement, driveways, culverts, inlets, sidewalks, landscaping, vegetation, creek banks, trees, structures, foundations, and other such items along the construction route, and in the immediate adjacent areas, which might have been affected by the construction operations. In addition, videographer shall move beyond the construction zone as needed to insure documentation of features and areas that may not be adequately recorded from the centerline rotations. Videos shall be taken on both sides of the street when construction is in or along a roadway (use this approach along drainage channels and in other similar situations).
- C. Schedule: The post-construction video shall be taken in conjunction with the post-construction photographs.
- D. Post-construction videos are to be submitted with the Contractor's Application for Final Payment.
- E. Unless otherwise authorized by the City, the post-construction video recording shall be done with a representative of the City present.
- F. The Contractor shall document all post-construction site conditions/elements of the Site as listed for the post-construction Photographs.
- G. The video documentation shall provide a clear and continuous view of the project alignment showing all visible utilities and features within the limits of construction.

- H. To preclude the possibility of tampering or editing in any manner, all video recordings shall, by electronic means, generate and display continuously and simultaneously on the screen digital information to include the date and time of recording. The time information shall consist of hours, minutes and seconds, separated by colons (i.e., 10:35:18).
- I. The audio video recording shall consist of one video and one audio track which shall be recorded simultaneously. All tracks shall consist of original live recordings and thus shall not be copies of other audio and video recordings.
- J. The audio track shall contain the narrative commentary. Ample descriptive narrative shall be recorded simultaneously during all recordings. Narration shall include clearly audible comments that will deliver station number and/or street address locations, direction of view and rotation.
- K. Typical video segments should not exceed 10 minutes in length.

## 3.09 DELIVERABLES

- A. Refer to Section 01015 Specific Project Requirements for additional deliverables required for the Project.
- B. Delivery of the documentation record shall be made as soon as is practical after the images are recorded. Deliverables include original photographs in JPG format, photographs converted to pdf format, interactive map index and navigation system.
- C. Electronic Storage Devices: Submit the navigation system on a non-returnable USB compatible flash drive. Submittals shall conform to the following:
  - 1. Submit with the monthly invoice two sets of digital photographs and/or videos. Each set shall be contained on a separate electronic storage device.
  - 2. Each set shall be cumulative of all photographs and/or videos taken to date.
  - 3. Affidavit(s) of Authenticity shall be included in a digital format.
- D. Document Management System: Unless otherwise noted in Section 01015 Specific Project Requirements, all deliverables shall be provided in an electronic format using the specified document management system and in accordance with paragraph 1.05 of this Section.

END OF SECTION



# TRANSMITTAL LETTER

Project/Contract Number 81000978/1628

Project Title City Wide Sewer Main Rehabilitation Fiscal Year 2022

TO:			DateRe:			
ATTN:						
We are sending y ☐ Shop Drawings ☐ Copy of Letter	s ☐ Prints		Drawings		rer via Samples	the following items:
Copies	Date	No.			Description	
These are transm	itted as checked					
☐ For Approval ☐ For Your Use ☐ As Requested ☐ For Review an	d Comment	☐ App	proved as Submit proved as Noted curned for Correct	ions	Submit	Copies for Approval Copies for Distribution Corrected Prints
Remarks:						
Ву:						
Distribution:	□ Owner □ Contractor □ Construction □ Design Profe □ Consultant □ Other		г			

#### SECTION 01335 – DOCUMENT MANAGEMENT

## PART 1 - GENERAL

#### 1.01 SUMMARY

- A. An internet-based coordination and document management system (DMS) will be used for the Project. This system will be used to manage project documentation among the City, Contractor and Design Professional. The Contractor shall utilize the document management system for all project related correspondence and documentation.
- B. The DMS will be utilized to create, track and organize all project documentation, including, but not limited to, the following:
  - 1. Schedules.
  - 2. Applications for Payment.
  - 3. Meeting minutes with action items.
  - 4. Project correspondence.
  - 5. Shop Drawing and Sample(s) Submittals.
  - 6. Transmittals.
  - 7. Change Management:
    - (a) Requests for Interpretation.
    - (b) Requests for Proposal.
    - (c) Work Change Directives.
    - (d) Change Orders.

## 8. Reporting:

- (a) Certified Payroll Report.
- (b) Subcontractors and Major Material Suppliers List.
- (c) Daily Labor Force Reports.
- (d) Daily Inspection Reports.
- (e) Photographs and Video.
- (f) Certificate of Achievement of Full Operation.
- (g) Contractor Affidavit for Final Payment.
- (h) Subcontractor Affidavit for Final Payment.
- (i) Punch Lists.
- 9. Notifications:
  - (a) Correction of Defective Work.
  - (b) Notification of Non-Compliance.

#### 1.02 RELATED SECTIONS

- A. Section 00700 General Conditions.
- B. Section 01015 Specific Project Requirements.
- C. Section 01300 Submittals.

## 1.03 COORDINATION MEETING

A. Prior to the pre-construction conference, the City will facilitate a meeting with the Contractor to review requirements for project coordination, document control and use of the DMS. The meeting should be scheduled to allow the Contractor time to submit the initial project correspondence and preliminary schedules in accordance with Section 00700-General Conditions. B. At this meeting, the City will present the procedures to be used for document management for the Project.

PART 2 - PRODUCTS

Not used.

PART 3 - EXECUTION

Not used.

**END OF SECTION** 

#### SECTION 01500 – TEMPORARY FACILITIES

## PART 1 - GENERAL

#### 1.01 SUMMARY

A. This specification covers the requirements for temporary construction facilities required on all projects.

## 1.02 SPECIFICATION MODIFICATIONS

A. It is understood that throughout this section these Specifications may be modified by appropriate items in Section 01015 – Specific Project Requirements or as otherwise indicated on the Contract Drawings.

#### 1.03 RELATED SECTIONS

- A. Section 01000 General Project Requirements.
- B. Section 01015 Specific Project Requirements.
- C. Section 01300 Submittals.

# 1.04 CODES AND STANDARDS

- A. The publications listed below form a part of this specification to the extent referenced. The publications are referred to within the text by the basic designation only.
- B. National Fire Protection Association:
  - 1. NFPA 10 Standard for Portable Fire Extinguishers.
  - 2. NFPA 70 National Electric Code.
  - 3. NFPA 241 Standard for Safeguarding Construction, Alternation and Demolition Operations.

## 1.05 INFORMATION PROVIDED BY THE CITY

A. As provided in the Contract Documents.

#### 1.06 SUBMITTALS

A. Submit as specified in Section 01300 – Submittals.

## 1.07 QUALITY ASSURANCE

- A. The Contractor is responsible for the quality assurance and quality control of the Work.
- B. Regulations Comply with industry standards and applicable laws and regulations of authorities having jurisdiction, including but not limited to:
  - 1. Building Code requirements.
  - 2. Health and safety regulations.
  - 3. Utility company regulations.
  - 4. Police, Fire Department and rescue squad rules.

#### C. Standards:

- 1. Comply with NFPA 10 and 241 and ANSI A10 Series standards "Temporary Electrical Facilities."
- 2. Comply with NEMA, NECA and UL standards and regulations for temporary electric service. Install service in compliance with NFPA 70.

D. Inspections – Arrange for authorities having jurisdiction to inspect and test each temporary utility before use. Obtain required certifications and permits.

#### PART 2 - PRODUCTS

Not used.

#### PART 3 - EXECUTION

#### 3.01 OFFICE

- A. Stationary Office If required in Section 01015 Specific Project Requirements, Contractor shall maintain a suitable stationary office at or near the Site during the performance of the Work.
- B. Assigned Vehicle For projects of a certain scale and duration, the City will allow the Contractor to use an assigned vehicle to serve as a mobile office at the site of the Work. See Section 01015 Specific Project Requirements regarding the use of a vehicle in lieu of a stationary office.
- C. The office shall serve as the headquarters of the Contractor's representative authorized to receive Contract Documents, instructions, other communication or articles associated with the Work.
- D. Any communication given to the Contractor's representative or delivered to Contractor's office at the site of the Work shall be deemed to have been delivered to Contractor.
- E. Copies of the Contract Documents shall be kept at the office and shall be available for use at all times.

## 3.02 FIELD OFFICE FOR RESIDENT PROJECT REPRESENTATIVE

A. See Section 01015 – Specific Project Requirements regarding the requirement of the Contractor to provide a field office for the Resident Project Representative.

#### 3.03 TEMPORARY UTILITIES

A. Provide temporary utilities required for construction. Materials may be new or used, must be adequate for the required usage, not create unsafe conditions and not violate applicable codes and standards.

## B. Power:

- 1. All power for lighting, operations of the Contractor's plant/equipment or for any other use which may be required for proper completion of the Work shall be provided by the Contractor.
- 2. Temporary heat and lighting shall be maintained until the Work is accepted.

#### C. Telephone/internet service:

1. Contractor shall make all necessary arrangements and pay all installation and monthly charges for telephone/internet service for the temporary office at the site and shall provide all required devices for such service.

## D. Sanitary Facilities:

- 1. Contractor shall furnish temporary sanitary facilities at the site, as provided herein, for the needs of all construction workers and others performing work or furnishing services on the Project.
- 2. Sanitary facilities shall be of reasonable capacity, properly maintained throughout the construction period and obscured from public view to the greatest

- practical extent. If toilets of the chemically treated type are used, at least one toilet will be furnished for each 20 persons. Contractor shall enforce the use of such sanitary facilities by all personnel at the site.
- 3. Ventilate the units to control odors and fumes and empty and clean them at least once a week or more often if required by the City. The doors shall be self-closing. Locate the facility behind the construction fence or out of the public view.

## 3.04 SECURITY

A. See Section 01000 – General Project Requirements – SECURITY regarding the requirements for security.

## 3.05 PARKING

A. See Section 01000 – General Project Requirements – PARKING regarding the requirements for parking.

END OF SECTION

#### **SECTION 01566 – CLEANUP OPERATIONS**

## PART 1 - GENERAL

#### 1.01 SUMMARY

A. The Contractor shall provide all material, labor and equipment necessary for cleanup operations. The Contractor shall maintain a neat and clean job site at all times.

## 1.02 SPECIFICATION MODIFICATIONS

A. It is understood that throughout this section these Specifications may be modified by appropriate items in Section 01015 – Specific Project Requirements or as otherwise indicated on the Contract Drawings.

#### 1.03 RELATED SECTIONS

- A. Section 00700 General Conditions.
- B. Section 01000 General Project Requirements.
- C. Section 01015 Specific Project Requirements.
- D. Section 02510 PCC Sidewalks, Driveways, Ramps.
- E. Section 02930 Seeding.
- F. Section 02931 Sodding.
- G. Section 03000 Miscellaneous Concrete.

#### 1.04 CODES AND STANDARDS

A. Not used.

# 1.05 DEFINITIONS

A. Not used.

## 1.06 INFORMATION PROVIDED BY THE CITY

A. As provided in the Contract Documents.

#### 1.07 SUBMITTALS

A. The Contractor shall submit as specified in Section 01300 – Submittals, if proposing alternate methods and facilities for concrete washout facilities. See paragraph 3.03.E. 3 in this Section.

#### PART 2 - PRODUCTS (NOT USED)

#### PART 3 - EXECUTION

## 3.01 SITE MAINTENANCE

- A. Cleanup operations shall be conducted in accordance with Section 00700 General Conditions, Article 6 Contractor's Responsibilities.
- B. Adequate cleanup shall be a condition for the processing of the Contractor's monthly progress payment applications.
- C. The Contractor shall, at all times, keep the premises from accumulations of excavated materials, waste materials and other debris resulting from the Work. Site maintenance shall include, but is not limited to, the following:

- 1. The Contractor shall sweep streets daily to maintain the Site in a neat and clean condition.
- 2. Provide adequate trash receptacles on the Site and promptly empty when filled.
- 3. Conduct periodic cleanup of the Site to avoid hazards, interference with traffic or operations at the Site.
- 4. Keep construction materials such as pipe, forms and scaffolding neatly stacked.
- 5. Conduct immediate cleanup to protect the Work by removing splattered concrete, asphalt, oil, paint, corrosive liquids and cleaning solutions from all surfaces (linear construction) including walls, floors and metal surfaces (vertical construction) before the surfaces are marred.
- 6. Volatile wastes shall be properly stored in covered metal containers and removed from the Site daily.
- 7. Wastes shall not be buried on the site or disposed of into storm drains, sanitary sewers, streams or waterways. All wastes shall be removed from the site and disposed of in a manner complying with all local permits, ordinances and antipollution laws.
- 8. Overloading of trucks is prohibited to prevent spillages on all access and haul routes. The Contractor shall provide periodic inspection of traffic areas to enforce the requirements of this Section.
- 9. The Contractor shall prevent all excess material from washing into stream beds, storm water facilities, streets, culverts, etc.
- D. All excavated material not incorporated into the Work shall be removed and disposed of by the Contractor so that the site will be left in equal or better condition than its original state.
- E. Any deficiency in the quantity of material for filling depressions caused by settlement shall be supplied by the Contractor.
- F. The Contractor shall remove all mobilized equipment, surplus materials, debris and temporary facilities from the site. The construction site shall be left in its original condition or better condition than before the Work commenced.
- G. In addition, as directed by the City, the Contractor may be required to obtain a City approved release form, signed by the property owners affected by the Work.

## 3.02 DUST CONTROL

- A. The Contractor shall take all reasonable measures to prevent unnecessary dust. Earth surfaces subject to dusting shall be kept moist with water or by the approved application of an approved chemical suppressant. When practical, dusty materials in piles or in transit shall be covered to prevent blowing.
- B. The Contractor shall make provisions so that buildings or operating facilities that may be adversely affected by dust shall be adequately protected from dust. Existing or new machinery, motors, instrument panels or similar equipment shall be protected by suitable dust screens. Proper ventilation shall be included with dust screens.
- C. Contractor shall maintain and keep all streets clean throughout the Work period. The Contractor shall perform street sweeping on a daily basis to remove dust and debris from paved areas within the Work site as well as on all access and haul routes.

# 3.03 CONCRETE WORK

- A. See Section 02510 PCC Sidewalks, Driveways and Handicap Access Ramps for additional requirements.
- B. See Section 03000 Miscellaneous Concrete for additional requirements.

- C. Three (3) working days after all subsurface work has been completed, the contractor shall initiate the following restoration work: seed and/or sod (depending on contract requirements and/or written agreements with property owners), replacing concrete sidewalks, curbs, gutters, driveways and other surfaces impacted by the Work.
- D. Three (3) working days after the placement of concrete, the Contractor shall conduct cleanup operations related to the completed concrete work as follows:
  - 1. Removal of forms, backfilling of the form excavation and debris removal from streets, sidewalks and parkway areas shall be accomplished within three (3) working days after the concrete placement. The backfilled areas within one foot of new concrete shall not be compacted until the concrete has cured a minimum of five (5) days.
  - 2. Five (5) working days after the concrete is placed, the Contractor shall complete all joint caulking, pavement restoration, seeding and sodding. If construction is being performed during periods other than designated seeding and sodding seasons, all locations without turf cover shall be completed within ten (10) working days after the beginning of the next seeding and sodding season. Refer to Section 02930 Seeding and Section 02931 Sodding for additional requirements.
  - 3. If cleanup, backfilling, sodding, joint caulking or pavement restoration is not accomplished within the above limits, all tear-out and installation operations shall cease until these items are finished. Proceeding without these items being completed is at the sole discretion of the City.
  - 4. All excavated material shall be removed and disposed of by the Contractor so that the grounds will be left in equal or better condition than its original state. Any deficiency in the quantity of material for filling depressions caused by settlement shall be supplied by the Contractor.
  - 5. Surplus materials, equipment, tools, temporary facilities and structures shall be removed by the Contractor; all debris shall be hauled away by the Contractor and the construction site shall be left in equal or better condition than its original state. Payment of completed items on the Schedule of Values shall be subject to the completion of the cleanup operations.
  - 6. Tear-out and installation shall not begin if unfavorable conditions for concrete placement are forecast for the next day.
  - 7. All cleanup operations, as stated above, shall be completed five (5) working days after concrete placement.

## E. Concrete Washout Facilities:

- 1. The Contractor shall provide facilities for concrete washout to collect and retain all the concrete washout water and solids in leak proof containers.
- 2. Lined wash pits or washout boxes are acceptable.
- 3. Alternate methods for washout facilities may be considered by the City. The Contractor shall submit for review and approval, per Section 01300 Submittals, the alternate methods and facilities to be used.
- 4. The location of washout facilities shall be indicated on the Construction Site Plan (See Section 01000 General Project Requirements, paragraph CONSTRUCTION SITE PLAN).
- 5. Concrete washout facilities shall be inspected daily and after heavy rains to check for leaks, identify any plastic linings or sidewalls that have been damaged by construction activities and determine whether they have been filled to over 75 percent capacity.

- 6. When the washout container is filled to over 75 percent of its capacity, the washwater shall be vacuumed out or allowed to evaporate to avoid overflows.

  When the remaining cementitious solids have hardened, they shall be removed from the Site.
- 7. Damages to the washout container shall be repaired promptly.
- 8. Before heavy rains, the washout container's liquid level shall be lowered or the container shall be covered to avoid an overflow during the rain storm.
- 9. Washout facilities shall be removed from the Site upon completion of the Work and the area restored as specified herein.

**END OF SECTION** 

## SECTION 01570 - TEMPORARY EROSION AND SEDIMENT CONTROL

## PART 1 – GENERAL

## 1.01 SUMMARY

- A. The Contractor shall provide erosion and sediment control measures for all areas within and adjacent to the Project site. The Contractor shall assume that the work is to be done under the City's General Operating Permit (Permit No: MOR100006). The Contractor does not need to make separate application to the Missouri Department of Natural Resources (MDNR).
- B. Specific erosion and sediment control measures are specified in APWA 5100 and Standard Erosion and Sediment Control (ESC) Drawings. These measures shall be implemented in order to control erosion and water pollution.
- C. No separate payment shall be made for Erosion and Sediment Control. The Contractor shall include in the lump sum total bid price: all labor, material and equipment necessary to comply with this Section and all other Work indicated in the Contract Documents.

# 1.02 DESCRIPTION

- A. The Contractor shall install and maintain temporary erosion and sediment control devices prior to commencing construction operations and continue through the construction period until such time as seeding and sodding has been completed and turf is established on all graded areas.
- B. The Contractor shall prepare and implement a Stormwater Pollution Prevention Plan (SWPPP) utilizing the latest version of the City's SWPPP template to develop the plan. The plan must include a narrative of the types and appropriate uses of Best Management Practices (BMPs) for erosion and sediment control and stormwater management. The requirements of the SWPPP must be as stringent as those described in the City's General Operating Permit (No: MOR100006) and 10 CSR 20-6.200. Additionally, the SWPPP must comply with the City of Kansas City's MS4 permit.
- C. Failure to control erosion and water pollution will result in the Contractor being noncompliant. Any noncompliance constitutes grounds for the following enforcement actions. The Contractor shall have 24 hours after receiving a notice of noncompliance from the City's representative (i.e. Project Manager, Design Professional, Inspector/ Representative of the City) to correct the problem. If weather conditions prevent the correction of BMPs within 7 calendar days, the reasons for the delay must be documented (including pictures) and there must be a narrative explaining why the work cannot be accomplished within the 7 day time period. The documentation must be filed with the regular inspection reports. The Contractor shall correct the problem as soon as weather conditions allow. If the Contractor fails to correct the problem after the time prescribed, the City will hire a remediation expert to fix the problem. In such an event, the Contractor shall be liable to the City for the remediation costs plus a 10 percent mark-up of the total contract price. If the Contractor continues to be noncompliant, the Director (or an authorized agent thereof) may issue a stop work order and delay any payment until control measures are properly functioning and any damage has been mitigated. In such an event, any delay to the Project schedule will result in liquidated damages assessed against the Contractor.

# 1.03 SPECIFICATION MODIFICATIONS

A. It is understood that throughout this section, these Specifications may be modified by appropriate items in Section 01015 – Specific Project Requirements or as otherwise indicated on the Contract Drawings.

#### 1.04 RELATED SECTIONS

- A. Section 01000 General Project Requirements.
- B. Section 01015 Specific Project Requirements.
- C. Section 01300 Submittals.
- D. Section 02200 Earthwork.
- E. Section 02575 Surface Restoration.
- F. Section 02930 Seeding.
- G. Section 02931 Sodding.

## 1.05 OUALITY ASSURANCE

A. The Contractor is responsible for the quality assurance and quality control of the Work. The Work shall be performed by a contractor with a proven record of performance for similar erosion and sedimentation control work.

## 1.06 INFORMATION PROVIDED BY THE CITY

A. As provided in the Contract Documents.

## 1.07 CONTRACTOR SUBMITTALS

- A. The Contractor shall submit to the City/Design Professional for review and approval, in accordance with Section 01300 Submittals, all specifications and data covering the proposed materials to be used for erosion and sedimentation control work.
- B. The Contractor shall submit the following to the City/Design Professional for review and approval prior to the preconstruction conference:
  - 1. The Contractor shall prepare a Stormwater Pollution Prevention Plan (SWPPP) for Projects that disturb one or more acres of land or disturb less than one acre when part of a larger Project which will disturb one or more acres over the life of the Project.
  - 2. The SWPPP shall meet the requirements of this Section, applicable references on the plans, the City's adopted <u>Erosion and Sediment Control Specifications</u> (ESCS), and all sections of the APWA-KCMO specifications that reference erosion control requirements. The Contractor shall develop, implement, and adhere to the erosion control and stormwater pollution prevention plan based upon the City's guidelines and requirements.
  - 3. No work can begin until the SWPPP is approved by the City/Design Professional.
  - 4. The Contractor shall update and maintain the SWPPP as necessary to develop ongoing site-specific control measures until final acceptance of the Project.

## PART 2 – PRODUCTS

- B. Unless otherwise specified in Section 01015 Specific Project Requirements, acceptable products for Inlet Protection include the following:
  - 1. Gutter Buddy, Dandy Curb® or approved equal.

# PART 3 – EXECUTION

#### 3.01 SAFETY

A. Perform all work in accordance with applicable Occupational Safety and Health Administration (OSHA) standards.

#### 3.02 PERFORMANCE

- A. City Projects are covered by a general NPDES permit maintained by the Water Services Department's Storm Water Division. The Permit imposes a number of obligations including, but not limited to, the following:
  - 1. New Projects must be reported to the MDNR 90 days before the Project starts.
  - 2. Each site must have and follow a written Storm Water Pollution Prevention Plan (SWPPP). Each site must be inspected weekly and following each rain event, for compliance with the SWPPP. Written inspection reports must be kept.
  - 3. All personnel on site must be briefed on the requirements of the SWPPP.
  - 4. A copy of the SWPPP must be on site at all times.
  - 5. All deficient items shall be promptly corrected. In no case shall the correction period exceed two calendar days.
  - 6. Quarterly reports must be filed by the City with MDNR identifying and giving the status and percent complete of each Project.
  - 7. MDNR must be notified if hazardous substances or contaminated soil are discovered on site
- B. The Contractor shall follow the approved SWPPP, as well as all erosion control measures included in the Contract Documents and implement other BMP measures as directed by the City/Design Professional.
- C. The Contractor shall prevent erosion during his operations until vegetation is re-established. The Contractor shall prepare erosion control plans and submit in writing to the City/Design Professional any proposed modifications to the plans. The proposed modifications shall describe materials that will be used and the tasks that will be performed to control runoff on the site.
- D. Erosion control devices shall be in place before land is disturbed.
- E. All earthen structures shall be seeded or sodded. See Section 02930 Seeding or Section 02931 Sodding for additional requirements.
- F. Vegetation shall be established to provide adequate protection or develop other suitable means.
- G. Sediment trapping devices shall been installed in the proper location prior to grading.
- H. The Contractor shall establish perimeter sediment trapping measures that function properly.
- I. The Contractor shall prevent sediment from leaving the site and/or from damaging adjacent property.
- J. The Contractor shall prevent and or remove mud on public roads or at intersections with public roads that is related to the Project work being completed.
- K. The Contractor shall provide a temporary construction entrance to reduce/eliminate the transport of mud from the construction site onto public right of ways.
- L. The Contractor shall provide dust control measures for any graveled areas or exposed soil areas. See Section 01000 General Project Requirements, paragraph DUST CONTROL for additional requirements.
- M. The Contractor shall temporarily or permanently stabilize all areas with exposed soil. See Section 02930 Seeding or Section 02931 Sodding for additional requirements.
- N. The Contractor shall adequately stabilize all finished cut and fill slopes.
- O. All on-site drainage channels and outlets shall be adequately stabilized.
- P. Route stream around work areas.
- Q. Repair stream channel damages per the Contract Documents.
- R. Provide stabilization or a temporary stream channel crossing where needed.

#### 3.03 INSTALLATION

- A. Methods, materials and maintenance shall be the sole responsibility of the Contractor. The Contractor and the City/Design Professional shall conduct weekly onsite inspections using the "Erosion and Sediment Control Checklist" provided by the Water Services Department. Remove any onsite pollutant sources (debris piles with petroleum cans, chemical containers, fueling trucks/tanks or other possible sources of pollution). Upon notification of a weather forecast with a reasonable likelihood of rain, or at the direction of the City/Design Professional, the Contractor shall construct temporary berms and install erosion control fencing as necessary to control the potential eroded sediment and prevent it from leaving the construction area. If the Contractor's construction operations are complete to the point where seeding or sodding is the major item at hand before final acceptance can be made, and seeding or sodding is out-of-season or disallowed by the City/Design Professional, the Contractor shall construct one of the following erosion control measures:
  - 1. Incorporate the use of erosion control fencing immediately downstream of vulnerable areas that are susceptible to the formation of small streams. Maintain the erosion control devices until seeding or sodding season returns. Upon return of the sodding season, the area shall be re-graded to the lines and grades established in the Contract Drawings and sodded at the direction of the City/Design Professional. See Section 02930 Seeding and Section 02931 Sodding for additional requirements.
  - Terrace the ground with graded berms and incorporate the use of both temporary slope drains (See ESCS Section 10.03.4.3 and Section 02200 Earthwork for additional requirements) and erosion control fencing (as specified in this Section). Maintain the erosion control devices until seeding or sodding season returns. Upon return of the seeding or sodding season, the area shall be re-graded to the lines and grades established in the Contract Drawings and seeded/sodded at the direction of the City/Design Professional. See Section 02930 Seeding and Section 02931 Sodding for additional requirements.
  - 3. Fertilize, place seed or sod, and irrigate as directed by APWA-KCMO 2400. Maintain the erosion control devices until seeding or sodding season returns. Upon return of the seeding or sodding season the Contractor shall re-establish the grade and replace all dead seed or sod at the direction of the City/Design Professional. See Section 02930 Seeding and Section 02931 Sodding for additional requirements.
- B. Silt fence shall be installed, inspected and maintained in accordance with APWA ESC-10.
- C. Berms shall be constructed in accordance to APWA ESC-29:
  - 1. Berms are required if the silt fence is not installed or properly maintained.
  - 2. Inspection shall be frequent and repair or replacement shall be made promptly as needed.
  - 3. Remove sediment deposits as necessary to provide adequate storage volume for the next rain.
  - 4. The Contractor shall remove berms when they have served their usefulness.
  - 5. Sediment trapped by this practice shall be uniformly distributed on the source area prior to seeding or sodding.
- D. The Rock Check Dam shall be constructed, inspected and maintained in accordance to APWA ESC-15.

- E. Inlet Protection. Work covered under this item consists of installing a Gutter Buddy, Dandy Curb® or equal inlet protection system for inlets and median barrier inlets without grates. The purpose is to keep silt, sediment and construction debris out of the storm system:
  - 1. The inlet protection system shall be a sewn fabric unit enclosing a porous structure in the form of a cylindrical tube placed in front of and extending beyond the inlet opening on both sides.
  - 2. Place inlet protection unit on the street with aggregate pouch near the inlet it will be installed to protect.
  - 3. For oil and sediment, place absorbent in the sock tube.
  - 4. Center the unit against curb or median inlet opening so that the curb side of the unit creates a seal with the curb or median barrier and inlet structure. There will be approximately twelve (12) inches of the inlet protection unit overhanging on each side of the opening. If the unit is not installed in this manner, it will not function properly.
  - 5. The Contractor shall remove all accumulated sediment and debris from in front of the unit and from the street surface in the vicinity of every installed unit after each rain event or as directed by the City/Design Professional. Dispose of the unit at an appropriate recycling or solid waste facility when the unit is no longer being used.
  - 6. Oil and sediment. Remove and replace absorbent when near saturation.

#### 3.04 MAINTENANCE AND REPAIR

- A. The Contractor is responsible for maintaining all erosion and sediment control measures until acceptance of the Project by the City.
- B. Erosion control measures showing evidence of overtopping, breaks or erosion shall be repaired or replaced with suitable materials.
- C. All storm sewer inlets shall be regularly maintained so that sediment will not enter the system.
- D. Repair and clean-out all control measures that are not functioning properly.
- E. Remove temporary measures that are no longer needed.
- F. Seeded or sodded areas requiring maintenance (fertilizer, re-sodding, re-seeding or additional mulch and watering) shall be promptly addressed. See Section 02930 Seeding and Section 02931 Sodding for additional requirements.

### 3.05 WARRANTY

A. Seeding and sodding work shall have taken root and established satisfactory coverage before acceptance by the City. The Contractor shall maintain as described in paragraph 3.04 above and shall guarantee seeding and sodding for one (1) year after acceptance. The Contractor shall scarify, re-seed or re-sod, fertilize and mulch (seeded areas) any barren area greater than 1 square foot. See Section 02575 – Surface Restoration for requirements on early acceptance.

## **END OF SECTION**

#### SECTION 01581 – PUBLIC COMMUNICATIONS

## PART 1 - GENERAL

#### 1.01 SUMMARY

- A. This section covers communication procedures between the contractor and the public affected by construction activities.
- B. Any time the contractor is acting on behalf of the City to perform work, the communications material between the contractor and the public shall adhere to these technical standards and is subject to review and approval by the City.

# 1.02 RELATED SECTIONS

- A. Section 00700 General Conditions:
  - 1. Article 6, paragraph 6.14 Safety and Protection.
- B. Section 01015 Specific Project Requirements.
- C. Section 01300 Submittals.

## 1.03 DEFINITIONS

A. Affected Properties – homeowners, businesses, tenants or other entities whose everyday activities could be affected by the work.

### 1.04 INFORMATION PROVIDED BY THE CITY

- A. The City will provide the contractor with an electronic file for mailing communications to affected property owners for the purpose of Project communications.
- B. The City will provide the contractor with an electronic copy of approved communications templates to be distributed to affected properties.

## 1.05 SUBMITTALS

- A. Submit as specified in Section 01300 Submittals.
- B. Notifications Submit for review and approval all notification materials developed by the Contractor that are to be distributed to affected properties.

## 1.06 PUBLIC MEETINGS

- A. Description The contractor shall attend and participate in public meetings held for the project. The contractor's project manager shall attend and present project details. These details include, but are not limited to, the following:
  - 1. Project schedule.
  - 2. Project phasing.
  - 3. Disruptions to the neighborhood.
  - 4. Work hours.
  - 5. Temporary restoration efforts.
  - 6. Final restoration efforts.
  - 7. Field contact information.
- B. The City will provide a location, date and time of the meeting and will facilitate the meeting.
- C. See Section 01015 Specific Project Requirements for additional meeting requirements.

#### 1.07 DOOR HANGERS AND OTHER PRINTED COMMUNICATIONS

- A. Description Door hangers and other printed communications (fact sheets, post cards, signs, etc.) used throughout construction shall be distributed to inform homes and businesses of disruptions.
- B. Templates The City will provide templates for door hangers and other printed communications in an electronic format. See Figures 1 through 5 for an example door hanger.
- C. Template Modification The contractor may need to annotate the printed door hangers with project specific information. This effort may include describing the work and adding applicable date and time information for the benefit of the resident.
- D. Review communications material Review and approval of the communication materials by the City is required prior to the contractor's distribution of materials.
- E. Printing and Reproduction The contractor shall print door hangers, mailers and all other communication materials needed for the project.
- F. Distribution List The list of affected property owners will be provided by the City.
- G. Mailing and Distribution The contractor shall distribute the door hangers and other printed communications to the affected property owners. Door hangers are to be hand-delivered and not placed in the mailbox. All other printed communications will be delivered in a manner acceptable to the City.
- H. Costs All costs to develop, reproduce, deliver or mail notifications shall be included in the contractor's lump sum bid price.

# 1.08 NOTIFICATION OF UTILITIES

A. Notify utilities in accordance with Section 00700 – General Conditions, Article 6.

## 1.09 NOTICES TO PROPERTY OWNERS AND AUTHORITIES

- A. As provided in Section 00700 General Conditions, Article 6, the Contractor shall notify adjacent property owners and utilities when execution of the work may affect them.
- B. Work Notice:
  - 1. General notice to affected property owners in advance of the work. Notice is required for any work within an easement. Notice shall be given for work within the City's right-of-way, outside of the street.
  - 2. Type of notification shall be a door hanger.
- C. Denial of Access:
  - 1. Notice for when it is necessary to temporarily deny access to property, driveway, sidewalk or other facility.
  - 2. Type of notification shall be a door hanger.
- D. Smoke Testing:
  - 1. Notice for when the Project involves smoke testing.
  - 2. Type of notification shall be a door hanger.
- E. Utility Service Interruption:
  - 1. Notice for when any utility service connection must be interrupted.
  - 2. Type of notification shall be a door hanger.
- F. Street Closures and Changes to Traffic Patterns:
  - 1. Notices to utilities and other concerned agencies prior to cutting or closing streets or other traffic areas or excavating near underground utilities or pole lines.
  - 2. Provide any additional notifications required by the traffic control permit.
  - 3. Type of notification will be written communication prepared and distributed by the Contractor.

G. Schedule – Notices shall be received by the affected properties no less than two (2) and no more than seven (7) calendar days prior to the work, denial of access, smoke testing, utility service interruption, street closures and changes to traffic patterns or other work that may require notification.

# 1.10 OTHER COMMUNICATIONS

A. See Section 01015 – Specific Project Requirements for additional communication requirements not specifically included herein or otherwise required by the Contract Documents.

PART 2 - PRODUCTS

Not used.

PART 3 - EXECUTION

Not used.

See example templates on pages 4-9.

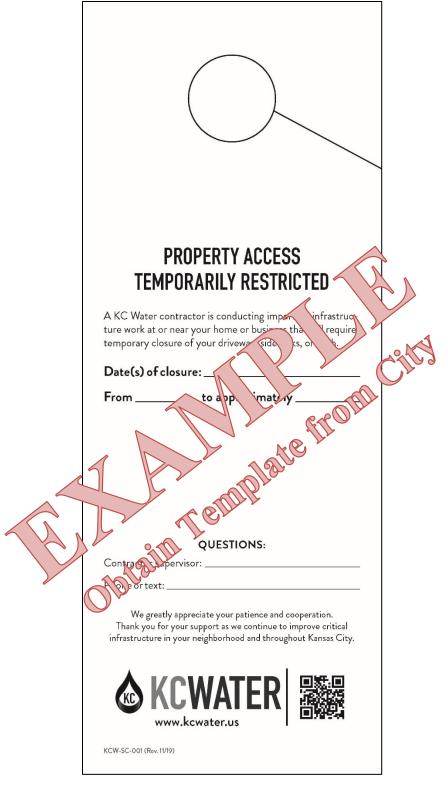


Figure 1 – Restricted Access Door Hanger

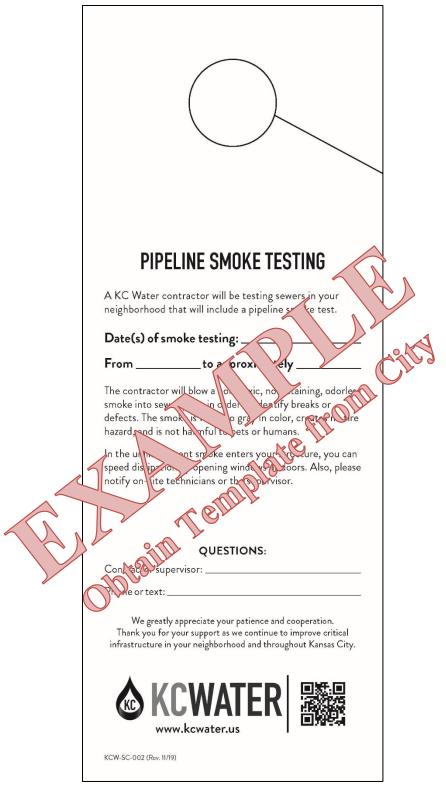


Figure 2 – Smoke Testing Door Hanger

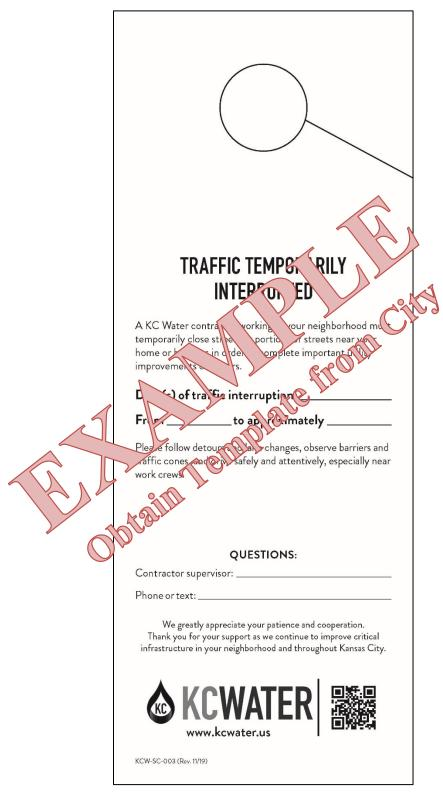


Figure 3 -Traffic Interruption Door Hanger

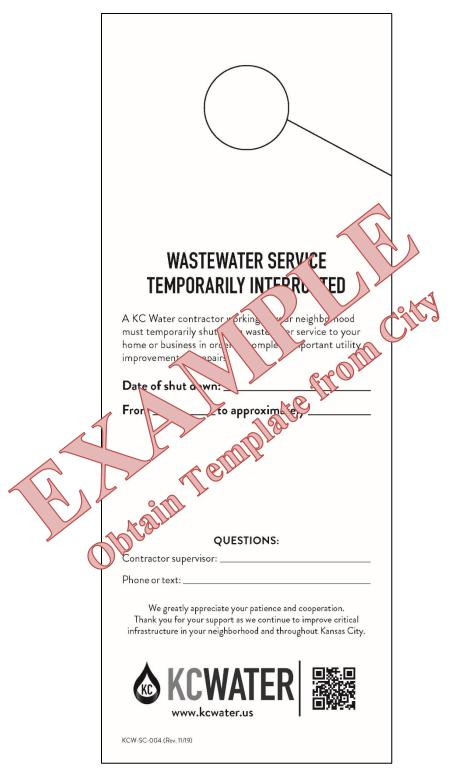


Figure 4 – Wastewater Service Interruption Door Hanger

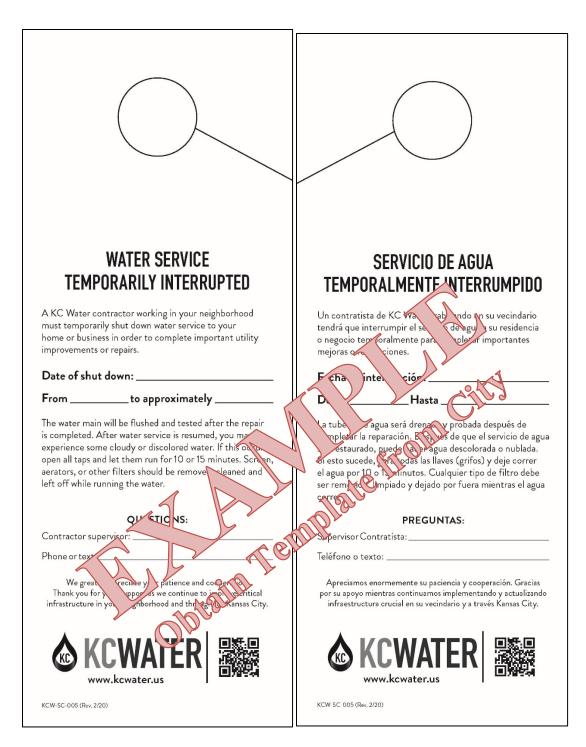


Figure 5 – Water Service Interruption Door Hanger

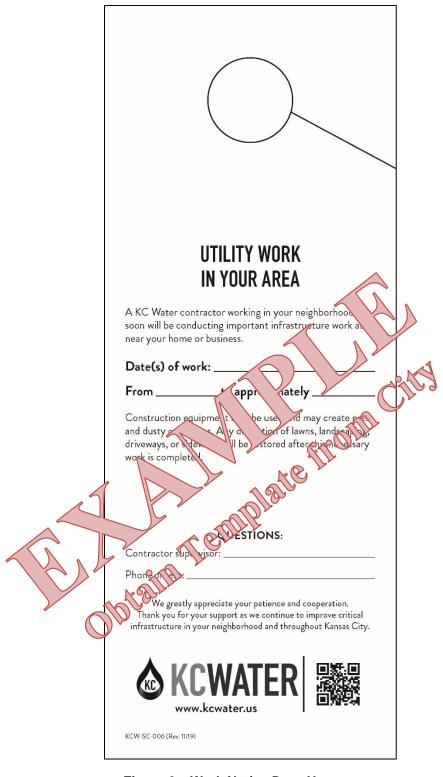


Figure 6 - Work Notice Door Hanger

**END OF SECTION** 



# **SUBSTITUTION REQUEST**

Project /Contract Number 81000978/1628

Project Title City Wide Sewer Main Rehabilitation Fiscal Year 2022

M I 5 5 O U R I		
To:	Authorization Number:	
Re:	From: Date:	
	Contract For:	
Specification Title:		
Section: Page:	Article/Paragraph:	
Proposed Substitution:		
Manufacturer: Address:	Phone No	
Trade Name:	Model No	
Installer: Address:	Phone No  0 years old  More than 10 years old	
Differences between proposed substitution and spec	cified product:	
<ul><li>Point-by-point comparative data attached – REQ</li></ul>	UIRED	
<ul> <li>respects to specified product.</li> <li>Same warranty will be furnished for proposed substitution will not affect or delay Procure as a stated above is complete. Claims which may subsequently become apparent are to Proposed substitution does not affect dimension.</li> <li>Payment will be made for changes to building detailing, licenses, royalties, and construction construction construction.</li> </ul>	eplacement parts, as applicable, are available. ogress Schedule, except as stated below. s for additional costs related to accepted substitution to be waived. s and functional clearances, except as stated below. design, including architectural or engineering design,	
Reason for not providing specified item:		
Similar Installation:	Design Drafessianal	
Project:	Design Professional:	
Address:	Owner: Date Installed:	
	2 3.3	

Proposed substitution affects other parts of Work: 

No 
Yes; explain

days.

Supporting Da  Product Da		orts 🛘 Samples 🗘	
Submitted by:			
Signature:			
Firm:			
Address:			
Telephone:	Fax:	E-Mail:	
Additional Cor	mments: ☐ Contractor ☐ Subco	ntractor 🛘 Supplier 🗘 Manufacturer 🗘 DP 🕻	<u></u> د
<ul><li>□ Substitu</li><li>□ Substitu</li><li>□ Substitu</li></ul>		in accordance with Specification Section 01300. ubmittals in accordance with Specification Section erials.	n 01300.
Signed by:		Date:	
· -			
Distribution:	□ Owner     □ Design Professional     □ Contractor     □ Consultant     □ Construction Manager     □ Other		

#### SECTION 01700 - TRAFFIC CONTROL

### PART 1 - GENERAL

#### 1.01 SUMMARY

A. The Contractor shall provide all materials, labor and equipment (including permits, barricades, cones, drums, construction warning signs, flagmen incidental devices) to protect, warn and guide: vehicular traffic, pedestrian traffic and to protect his personnel and equipment on the site. This specification applies to work being done in conjunction with capital projects and not emergencies or other maintenance related activities.

#### 1.02 SPECIFICATION MODIFICATIONS

A. It is understood that throughout this section these specifications may be modified by appropriate items in Section 01015 – Specific Project Requirements, or as otherwise indicated on the Contract Drawings.

### 1.03 RELATED SECTIONS

- A. Section 01000 General Project Requirements.
- B. Section 01015 Specific Project Requirements.
- C. Section 01300 Submittals.
- D. Section 01581 Public Communications.

#### 1.04 CODES AND STANDARDS

- A. The publications listed below form a part of this specification to the extent referenced. The publications referred to within the specification are by the basic designation only.
- B. American Traffic Safety Services Association (ATSSA).
- C. "City of Kansas City, Missouri Public Works Department Construction and Material Specifications" (<a href="http://kcmo.gov/">http://kcmo.gov/</a>) (KCMO PW 2305 Traffic Control Pedestrian Traffic Control and Sidewalk Closure.)
- D. Manual on Uniform Traffic Control Devices (MUTCD).
- E. MODOT traffic control and regulations and permits.

### 1.05 DEFINITIONS

- A. City Block A segment of a street or roadway between two intersections.
- B. Working Hours The Contractor must conduct construction operations in compliance with the City of Kansas City, Missouri Code of Ordinances, Chapter 46 NOISE CONTROL which generally defines normal working hours as 7:00 am to 6:00 pm on weekdays. Working hours also include any time period approved in writing by the City (see Section 01000 General Project Requirements, paragraph TEMPORARY ENVIRONMENTAL PROTECTION).
- C. Non-Working Hours Any period of time not defined as Working Hours.
- D. Public Works Department The City of Kansas City, Missouri Public Works Department.
- E. Traffic Control Supervisor The qualified employee of the Contractor designated to have overall responsibility of the implementation of the Traffic Control Plan, conformance to the Traffic Control Permit and maintenance of traffic control devices.

- F. Work Zone An area of active construction activity along a single street that causes temporary disruption to pedestrian traffic, vehicular traffic, access to properties, or on-street parking.
- G. Extended Work Zone Any work that encompasses more than one city block or street.

### 1.06 SUBMITTALS

- A. Submit as specified in Section 01300 Submittals.
- B. Shop Drawings:
  - 1. Not applicable.
- C. Product Data:
  - 1. Not applicable.
- D. Samples:
  - 1. Not applicable.
- E. Other Submittals:
  - 1. Traffic Control Plan(s):
    - (a) Submit plan(s) directly to the Public Works Department for review and approval as required for permitting. Approval of the traffic control plan is required prior to submitting permit applications.
    - (b) Submit the final, approved plan(s) in accordance with Section 01300 Submittals for informational purposes only.
    - (c) Submit changes or revisions to the plans(s) as required by the City's Traffic Control Permit.
    - (d) Submit changes or revisions to the Traffic Control Plan necessary for construction phasing.
  - 2. Traffic Control Permit submit a copy of the traffic control permit upon approval from the Public Works Department.
  - 3. Traffic Control Supervisor:
    - (a) Submit name, qualifications and contact information in accordance with Section 01300 Submittals.
    - (b) Submit name, qualifications and contact information directly to the Public Works Department.
  - 4. Public Works Department standard specifications.
  - 5. Public Works Department standard details.
  - 6. Maintenance records of traffic control devices.

# 1.07 GENERAL

- A. When the requirements of this section conflict with the requirements of the approved Traffic Control Permit, then the requirements of the Traffic Control Permit shall govern. In all instances, the Contractor shall comply with all KCMO ordinances.
- B. The Contractor shall maintain access for pedestrians, vehicles and all properties served by the streets and sidewalks within the site.
- C. All work shall be coordinated through the City of Kansas City, Missouri Public Works Department.
- D. Coordination of the traffic control permit shall be conducted during normal business hours (8:00 am through 5:00 pm).

### 1.08 SPECIFIC PROJECT REQUIREMENTS

A. Specific traffic control requirements are provided in Section 01015 - Specific Project Requirements.

#### 1.09 RESPONSIBILITY

- A. The Contractor shall designate a Traffic Control Supervisor having the responsibilities defined in paragraph DEFINTIONS.
- B. The Traffic Control Supervisor's name, contact information and qualifications shall be submitted to the City prior to the preconstruction conference.
- C. The Traffic Control Supervisor's name and contact information shall be submitted to the Public Works Department as required by the Traffic Control Permit. The contact information provided shall allow the City (Public Works Department) to contact the Traffic Control Supervisor during both working and non-working hours. This information shall be submitted with the application for the Traffic Control Permit and in accordance with paragraph SUBMITTALS.

# 1.10 SUBMITTAL OF STANDARD DETAILS AND SPECIFICATIONS

A. The Contractor shall obtain a copy of all Public Works Department's standard specifications and details to be used as part of the project. Copies shall be submitted in accordance with paragraph SUBMITTALS.

### 1.11 ACCESS REQUIREMENTS

- A. Unless otherwise stated in Section 01015 Specific Project Requirements, the Contractor shall maintain access for pedestrians and vehicles to all properties served by streets and sidewalks affected by the Work.
- B. Special Restrictions for Extended Work Zones:
  - 1. A maximum of two (2) consecutive city blocks shall be under construction at any one time.
  - 2. Where construction activities cause disruption (i.e. sidewalk closures and/or temporary restriction of on-street parking) to two (2) consecutive city blocks, the following restrictions shall apply:
    - (a) At a minimum, pedestrian access shall be maintained on one side of the street only if work can be completed in less than 15 days. Sidewalk closures shall be limited and temporary facilities shall be provided as necessary to allow pedestrian access to all occupied properties affected by construction activities.
    - (b) If more than one (1) city block is affected by construction, then construction activities shall be conducted so that on-street parking is maintained on at least one side of the street, on one of the city blocks affected. That is, if on-street parking is eliminated within a city block, the adjacent city block (along the same street) must provide at least on-street parking on one side.
    - (c) If a sidewalk will need to be closed more than 15 days, advance approval of the Bike Pedestrian Advisory Committee is required. If a sidewalk closure is planned for more than 15 days in the Greater Downtown Area Plan region, advance approval is required from the Parking and Transportation Commission.
- C. Access to adjacent properties served by the street(s) within the project shall be maintained at all times.
- D. Traffic shall move through the construction site in accordance with the Traffic Control Permit.
- E. When required, flaggers shall coordinate the movement of traffic through the construction site.

- F. Temporary Restoration of Access during Non-Working Hours:
  - 1. All roadways shall be re-opened to traffic in accordance with the Traffic Control Permit or to normal operating conditions (whichever applies) at the end of each work day.
  - 2. No construction related equipment or material shall be on the roadway outside of normal working hours unless approved by the City (see Section 01000 General Project Requirements, paragraph CONSTRUCTION SITE PLAN).

### 1.12 TRAFFIC CONTROL PLAN(S)

- A. Unless otherwise indicated on the Drawings or in Section 01015 Specific Project Conditions, the Contractor shall be responsible for the development and implementation of the Traffic Control Plan necessary to obtain a Traffic Control Permit(s).
- B. All costs associated with development, revision or finalization of Traffic Control Plan(s) shall be included in the Contractor's Bid.
- C. General Traffic Control requirements shall include but are not limited to the following:
  - 1. MUTCD requirements shall be maintained on all traffic control plan submittals.
  - 2. Plans shall clearly identify all traffic control devices to be placed including the location, spacing and other pertinent data required for the traffic control plan reviews.
  - 3. Plan reviews and resubmittal reviews should be scheduled to be completed with at least two (2) weeks for City staff review on standard traffic control plan submittals. This time may be extended if the plan is complex or of a large volume.
  - 4. All street typologies listed on the Major Street Plan (<a href="https://www.kcmo.gov/city-hall/departments/city-planning-development/other-city-plans">hall/departments/city-planning-development/other-city-plans</a>) will be required to maintain a minimum of one twelve foot (12') lane in each direction for traffic at all times.
  - 5. Limited closures on street typologies listed on the Major Street Plan may be allowed but will likely be limited to weeknights and/or weekend work depending on the location of the proposed closure. Full closures may not be possible in some areas of the City.
  - 6. Electronic Message Boards will be required as part of the communication plan for all lane closures or restrictions on street typologies listed on the Major Street Plan. These signs will need to be in place at least one (1) week prior to the lane closure or restriction and will need to be maintained throughout the closure duration.
  - 7. Closures in and adjacent to the Streetcar Corridor will be required to have a Track Access Permit.
  - 8. Residential street traffic control plans will be developed in a way to allow safe travel and maintain access to all properties adjacent to and in the area of the traffic control area.
  - 9. The Contractor is required to maintain the road surface condition on the haul route to the condition that existed at the time of permit issuance. All damage to the pavement on the haul route caused by the contractor shall be repaired by the contractor at no additional cost to the City.

### 1.13 TRAFFIC CONTROL PERMIT(S)

- A. The Contractor shall not submit Traffic Control Permit applications until the traffic control plan has been approved by the Public Works Department.
- B. The Contractor shall obtain a Traffic Control Permit before any construction activity occurs on any City street. Permits shall be obtained and submitted in accordance with Section 01300 Submittals shall be made no less than two (2) weeks in advance of the construction activity.
- C. Specific requirements and the application for Traffic Control Permit can be downloaded from the City's web site at <a href="http://kcmo.gov/">http://kcmo.gov/</a>.
- D. The associated permit fees, which may be time and street-type-dependent, are to be obtained from the Public Works Department.
- E. All residential, arterial and collector streets require a separate permit and are subject to peak hour restrictions.
- F. All costs associated with the Traffic Control Permit(s) shall be included in the Contractor's Bid.

### 1.14 NOTIFICATIONS

- A. Advance notification of affected property owners shall be done in accordance with Section 01581 Public Communications.
- B. Electronic Message Boards are required at least one (1) week in advance of any arterial street closure(s).

#### PART 2 - PRODUCTS

#### 2.01 TRAFFIC CONTROL DEVICES

- A. All traffic control devices shall conform to Part 6 of the "Manual on Uniform Traffic Control Devices" (MUTCD).
- B. No substitutions for the devices required by MUTCD or changes in the methods of traffic control as outlined herein will be allowed without written approval of the Director of Public Works or their designee.

#### PART 3 - EXECUTION

#### 3.01 SAFETY PRECAUTIONS

- A. Contractor shall take any and all precautions to guard against injury to persons or damage to property until final acceptance of the work by the City or their representative.
- B. Precautions shall include, but not limited to, protection of vehicular and pedestrian traffic from injury or damage due to open excavations, operation of construction equipment, materials storage, etc. by the proper placement of appropriate safety devices.
- C. The Contractor shall maintain the safety devices and maintain their proper placement throughout the required period.
- D. Construction practices shall be followed that will eliminate all safety hazards.
- E. The roadway shall be kept clean and free of construction related debris at all time.

### 3.02 DEVICE INSTALLATION AND MAINTENANCE

- A. Traffic control devices shall be installed and maintained in accordance with KCMO Specification 2305 with the exception that the paragraphs for Method of Measurement and Basis for Payment do not apply.
- B. The Contractor shall maintain records of any maintenance required and the date on which it was completed. These records shall be maintained for the duration of the project and submitted in accordance with paragraph SUBMITTALS on a monthly basis.
- C. The contractor's designated Traffic Control Supervisor shall make regular workday inspections of the traffic control devices installed as part of Work.
- D. It shall be the Contractor's responsibility to maintain all traffic control devices in proper working condition and placement at all times.
- E. The Contractor shall immediately correct any deficiencies in traffic control.
- F. Any traffic control device not in use shall be covered, removed, or turned away from the view of oncoming traffic.

### 3.03 CHANGES TO THE TRAFFIC CONTROL PLAN

- A. Whenever the work area changes, all construction warning signs and traffic channelization devices shall be made current.
- B. The Public Works Department reserves the right to adjust or revise the traffic handling requirements as necessary after construction on the project has started. These changes will be determined based on periodic inspections throughout the duration of the project by both the Water Services and Public Works inspection staff.
- C. Notice of such change will be transmitted to the Contractor and it shall be the Contractor's responsibility to make the necessary changes as soon as practicable, but no more than one (1) calendar day, after receipt of the notification. Immediate changes to the traffic control shall be required in situations that are deemed as a public safety matter by the City representatives.
- D. If the Contractor encounters conditions that would require a change in method of traffic control, the Contractor shall immediately notify the City's representative. At least 48 hours before the start of the proposed change, the City's representative will request approval of the change in method of maintaining traffic from the Public Works Department. The Contractor shall not proceed with the change without the approval of the Public Works Department.

# 3.04 PEDESTRIAN TRAFFIC CONTROL

A. Pedestrian traffic control shall conform to KCMO Specification 2305, paragraph-Pedestrian Traffic Control.

#### 3.05 VEHICLE PARKING

A. Parking of construction vehicles, equipment, vehicles of contractor's personnel shall not interfere with public traffic, parking, access by emergency vehicles, or City operations.

### 3.06 HAUL ROUTES

- A. The Contractor shall consult with the City (Water Services Department and Public Works Department) to establish public thoroughfares to be used for haul routes and site access.
- B. Residential streets shall not be used as part of the proposed haul routes.

#### 3.07 EMERGENCY CONDITIONS

- A. Damage to existing utilities during construction of the Project which requires immediate repair may be considered as an emergency and as such may not be subject to all the restrictions contained herein. These shall be reported to Water Services and Public Works immediately. All subsequent emergency traffic control measures or adjustments shall be coordinated with the City representatives.
- B. The Contractor shall immediately contact the utility company whose facilities are involved that may require immediate repair.
- C. Such repair work, once declared an emergency by the utility company, shall be pursued on a continuous (24 hours per day) basis until complete or advanced to such a point that use of the roadway can be returned to normal operation and any subsequent repairs can be completed during regular working hours.
- D. The City reserves the right to determine which utility work will be considered an emergency. Any costs incurred by the Contractor for such emergency utility repair, including the cost of any additional traffic control that may be required, shall be the Contractor's sole responsibility.

#### 3.08 EMERGENCY NO PARKING SIGNS

- A. When it is necessary to eliminate parking on a part of a street to facilitate construction work, the Contractor shall, subject to the approval of the Public Works Department, post "Emergency No Parking" signs.
- B. Signs shall be fabricated with the following dimensions, text sizes and include the follow text:

EMERGENCY NO PARKING DAY OR NIGHT

or

EMERGENCY NO PARKING 7:00 A.M. to 6:00 P.M.

Placard Height: 24 inches Placard Width: 18 inches

Placard Color: Silver (reflective)

Lettering Height: 3 inches Line Spacing: 1.1 inches Lettering Color: Red

Border Thickness: 0.625 inches

Border Margin from Edge of Placard: 0.375 inches

Border Color: Red

- C. The signs shall be made of aluminum, plastic or plywood panels. Paper or cardboard signs are not allowed.
- D. The signs shall be installed on either steel drive posts or existing utility poles at a height of five (5) feet to the bottom of the sign.
- E. Signs shall be placed on the side of the street where parking is to be eliminated.

- F. The signs are to be installed at the beginning and end of each block and at a maximum of 150-feet intervals in between.
- G. These signs must be installed a minimum of 18 hours and a maximum of 48 hours in advance of the time the Contractor plans to begin work.
- H. The Contractor shall contact the City's representative as soon as the signs are installed. The City's representative will then contact the Public Works Department as soon as the signs are installed, so that a temporary regulation can be written by the Public Works Department and so that the Kansas City, Missouri, Police Department can be notified. The signs cannot be enforced without this notification from the City. The notification to the City must be made by 12 noon for enforcement to be effective the following day.
- I. If there are existing parking signs with a lesser degree of restriction, the Contractor shall install the Emergency No Parking signs as outlined above and shall cover the existing signs with the Emergency No Parking sign or some type of semi-permanent cover (paper and tape will not be accepted).
- J. The Contractor shall immediately remove the Emergency No Parking signs and all semi-permanent sign covers as soon as work on the block has been completed.
- K. If it becomes apparent for any reason that work will cease for more than 72 hours, the same signs and covers shall be removed and must be reinstalled subject to the minimum 18 hours advance-notice before work can proceed.
- L. If work does not begin within 48 hours after the signs are posted, the same procedure must be followed. Failure by the Contractor to abide by all the provisions concerning "Emergency No Parking" signs, shall result in the cancellation of the permit.
- M. The Contractor shall maintain a minimum of one (1) lane of traffic each direction at all times unless otherwise allowed by permit.
- N. The Contractor shall keep residents, schools, businesses, churches and other public entities informed of the work schedule that would interfere with access to their facility. Notification shall be distributed at least 3 weeks in advance of work occurring near a facility.
- O. The Contractor shall coordinate with KCATA, as necessary, on proposed lane closures impacting bus travel routes.

END OF SECTION

### SECTION 02180 - CLEARING AND GRUBBING

### PART 1 - GENERAL

#### 1.01 SUMMARY

A. Clearing and grubbing, within the Site and as indicated in the Contract Documents, shall consist of the removal and disposal of all trees, stumps, roots, logs, shrubs, grass, weeds, fallen timber, trash (surface and buried), buildings, foundations, fences and all other material designated for removal and disposal.

### 1.02 SPECIFICATION MODIFICATIONS

A. It is understood that throughout this section these Specifications may be modified by appropriate items in Section 01015 – Specific Project Requirements and as indicated in the Contract Documents.

### 1.03 RELATED SECTIONS

- A. Section 01015 Specific Project Requirements.
- B. Section 02190 Demolition.
- C. Section 02200 Earthwork.
- D. Section 02575 Restoration.
- E. Section 02949 Tree Protection, Removal and Replacement.

#### 1.04 CODES AND STANDARDS

A. Note used.

#### 1.05 DEFINITIONS

- A. Clearing The removal and disposal of all materials such as trees, brush, fallen timber and other materials found on or above the surface of the site. It shall include, but is not limited to, the removal of the following: buildings (see also Section 02190 Demolition), fences, lumber, trash and other waste. Salvaging and disposing of the materials shall be as specified in this section and in the Contract Documents.
- B. Scalping The removal and disposal of material such as: sod, grass, weeds, agricultural crops, bushes, brush and all decayed vegetative matter from the surface of the ground without disturbing the earth more than is necessary.
- C. Grubbing The removal and disposal of all material such as stumps, roots, buried debris, foundations and trash encountered below the surface of the ground that has not been included in the description of clearing.
- D. Trees Woody growth having a diameter of 2 inches or greater as measured 4.5 feet above the ground.
- E. Brush Dense vegetation consisting of shrubs, bushes and small trees less than 2 inches in diameter as measured 4.5 feet above the ground.

#### 1.06 INFORMATION PROVIDED BY THE CITY

A. As provided in the Contract Documents.

#### 1.07 SUBMITTALS

- A. Submit as specified in Section 01300 Submittals.
- B. Other Submittals:
  - 1. All permits required for the Work specified in this section.

2. Landfill Information. The Contractor shall submit for review and approval all proposed landfill sites to be used for the disposal of debris resulting from clearing and grubbing.

# 1.08 QUALITY ASSURANCE

A. The Contractor is responsible for the quality assurance and quality control of the Work.

### 1.09 PRODUCT DELIVERY, STORAGE AND HANDLING

A. Salvaged materials shall be handled, stored and delivered as specified in Section 01015 – Specific Project Requirements.

#### 1.10 LIMITS OF WORK

- A. The limits of clearing and grubbing shall extend to the construction limits unless otherwise shown on the Drawings. Clearing should only occur in those areas required for construction within a six-month period.
- B. Large projects shall be cleared and grubbed as construction progresses. Mass clearing and grubbing shall be avoided.
- C. An undisturbed strip of not less than 25 feet in width consisting of existing grass or other vegetation shall be kept in place around the perimeter of the construction site and protected from damage. The Contractor shall scalp only those areas necessary for the construction of the project.

### PART 2 - PRODUCTS

Not used.

### PART 3 - EXECUTION

#### 3.01 PERIMETER EROSION AND SEDIMENT CONTROLS

- A. Perimeter erosion and sediment controls shall be installed prior to the start of clearing and grubbing the Site.
- B. When needed for the installation of perimeter controls, limited clearing and grubbing will be allowed to accommodate the Contractor's perimeter installation operation.

### 3.02 PRESERVATION OF TREES

- A. All work associated with trees shall be done in accordance with Section 02949 Tree Protection, Removal and Replacement. No trees shall be removed outside the excavated area or outside filled areas, unless their removal is indicated on the Drawings or as authorized by the City in accordance with Section 02949.
- B. Trees left standing shall be protected from permanent damage by construction operations in accordance with Section 02949 Tree Protection, Removal and Replacement.

### 3.03 NOTIFICATIONS

A. The Contractor shall notify property owners at least one (1) week in advance of removing any special plantings (flowers, ornamental trees, bushes, plants, etc...) so that the property owner has a reasonable opportunity to transplant prior to the Contractor's work activities.

#### 3.04 CLEARING

A. Trees located within the permanent easement and temporary construction easement shall be removed as indicated on the Drawings and in accordance with Section 02949.

- B. Clearing shall consist of removing all materials such as trees, brush, downed timber, trash, waste and other objectionable materials found on or above the surface of the site.
- C. The Contractor shall tag or identify existing trees, shrubs and landscape materials to be removed; and obtain City approval prior to removal in accordance with Section 02949.

#### 3.05 SCALPING

A. Scalping shall include the removal and disposal of material such as: sod, grass, weeds, agricultural crops, bushes, brush and all decayed vegetative matter from the surface of the ground without disturbing the earth more than is necessary.

#### 3.06 GRUBBING

- A. Grubbing shall consist of the removal and disposal of all material such as stumps, roots, buried debris, foundations and trash encountered below the surface of the ground that has not been included in the description of clearing.
- B. The vegetative matter shall be removed to the following depths:
  - 1. A minimum depth of 12 inches below ground line or subgrade, whichever is lower.
  - 2. A minimum depth of 18 inches below ground line or subgrade, whichever is lower, at water containment areas (berms, dams, levees, lagoons, ponds, dikes etc.).
- C. Remove and dispose of all stumps, roots and other vegetative matter larger than 2 inches in diameter.
- D. When materials encountered below grade that are detrimental to the proposed improvement, the material shall be removed to a depth necessary to provide adequate space for installation and support for the proposed improvement.

#### 3.07 EMBANKMENT AREAS

A. Unless otherwise noted on the plans, where undisturbed stumps and roots are encountered and the fill depth will exceed 3 feet, the stumps and roots may be left in place provided they do not extend above final grade.

#### 3.08 BORROW AREAS

A. All stumps, roots and other objectionable matter shall be removed from the borrow material used for embankment or fill. The borrow area shall be left in a well-drained and smooth condition and restored in accordance with Section 02575 – Restoration.

### 3.09 BACKFILL

- A. Backfill all holes, pits and depressions resulting from clearing and grubbing.
- B. Backfill with suitable material placed and compacted in conformance with Section 02200 Earthwork and grade the area to drain.

### 3.10 DISPOSAL OF MATERIAL

- A. Dispose of all materials from the clearing and grubbing operations at a City approved location, as arranged for by Contractor, at no additional cost to City.
- B. Unless otherwise specified in Section 01015 Specific Project Requirements or other portions of the Contract Documents, the Contractor may claim and salvage any material which the Contractor may consider of value but shall not delay any work associated with the Contract by the salvaging operations.
- C. Open burning of brush or debris on the Site is not allowed unless approved by the City. If approved by the City, the Contractor shall obtain all permits required for open burning.

### END OF SECTION

#### SECTION 02200 - EARTHWORK

### PART 1 - GENERAL

#### 1.01 SUMMARY

- A. This section covers earthwork associated with general excavation, backfill and compaction required for the Work.
- B. This section also covers the handling, storage, transportation and disposal of all excavated material; sheeting and shoring, subgrade preparation, dewatering as necessary or required, protection of adjacent property, construction of fills and embankments, surfacing and grading; and other appurtenant work.
- C. Additional requirements for excavation, backfill and compaction for trenching can be found in Section 02250 Trenching, Pipe Embedment and Backfill.

### 1.02 SPECIFICATION MODIFICATIONS

A. It is understood that throughout this section these Specifications may be modified by appropriate items in Section 01015 – Specific Project Requirements or as otherwise indicated on the Contract Drawings.

#### 1.03 RELATED SECTIONS

- A. Section 00700 General Conditions.
- B. Section 01000 General Project Requirements.
- C. Section 01015 Specific Project Requirements.
- D. Section 02180 Clearing and Grubbing.
- E. Section 02190 Demolition.
- F. Section 02250 Trenching, Pipe Embedment and Backfill.
- G. Section 02230 Geotextiles.
- H. Section 02930 Seeding.
- I. Section 02931 Sodding.

### 1.04 CODES AND STANDARDS

- A. The publications listed below form a part of this specification to the extent referenced. The publications are referred to within the text by the basic designation only.
- B. American Society for Testing and Materials (ASTM):

ASTM D698	Standard Test Methods for Laboratory Compaction
	Characteristics of Soils Using Standard Effort (12,400 ft-
	lbf/ft3).
<b>ASTM D1556</b>	Standard Test Method for Density and Unit Weight of Soil
	in Place by Sand-Cone Method.
<b>ASTM D2167</b>	Standard Test Method for Density and Unit Weight of Soil
	in Place by the Rubber Balloon Method.
ASTM D4318	Standard Test Methods for Liquid Limit, Plastic Limit and
	Plasticity Index of Soils.
ASTM D4546	Standard Test Method for One-Dimensional Swell or
	Collapse of Soils.
<b>ASTM D6938</b>	Standard Test Method for In-Place Density and Water
	Content of Soil and Soil-Aggregate by Nuclear Methods
	(Shallow Depth).

- C. City of Kansas City, Missouri Department of Public Works, Construction and Material Specifications (<a href="http://kcmo.gov/publicworks/design-construction-standards/">http://kcmo.gov/publicworks/design-construction-standards/</a>) KCMO PW 2202, Subsection 2202, Untreated Compacted Aggregate.
- D. Kansas Department of Transportation, Standard Specification and Construction Manual, Division 1100, Aggregates.
- E. Missouri Department of Transportation, Missouri Standard Specifications for Highway Construction, Division 1000, Materials Details.

#### 1.05 DEFINITIONS

- A. Paved Areas Areas for which the final surfacing will be street pavement, shoulders, driveways, parking lots, curbs, gutters, sidewalks, gravel roads or other surface features.
- B. Unpaved Areas Areas for which the final surfacing will be in a green space.

### 1.06 INFORMATION PROVIDED BY THE CITY

A. As provided in the Contract Documents.

#### 1.07 SUBMITTALS

- A. Submit as specified in Section 01300 Submittals.
- B. Shop Drawings:
  - 1. Sheeting and Shoring Plan Prior to excavation, the Contractor shall submit a shoring design that is signed and sealed by a registered professional engineer in the State of Missouri for all excavations greater than twenty (20) feet in depth (in accordance with 29 CFR Past 1926 OHSA Subpart P Excavations and Trenches). Submittal will be for informational purposes only.

# C. Testing Reports:

- 1. Laboratory testing results for proposed Borrow Materials.
- 2. Laboratory testing results and quarry control reports for Granular Material.
- 3. Laboratory testing results for and quarry control reports Granular Bedding.
- 4. Moisture-density (Proctor) test results.
- 5. In-Place Density test results.

### D. Other Submittals:

- 1. Commercial Laboratory submit name, contact information and certification of the commercial testing laboratory required by paragraph 1.08.
- 2. Blasting (as applicable):
  - (a) Pre-blast survey.
  - (b) Monitoring Plan.
  - (c) Permit for blasting.
  - (d) Post-blast survey.

#### 1.08 OUALITY ASSURANCE

- A. The Contractor is responsible for the quality assurance and quality control of the Work.
- B. Sampling and Testing:
  - 1. Tests to determine conformance with all requirements of this Specification for quality and properties of all Contractor-secured materials, including borrow materials proposed for use, shall be performed by an independent, state-certified, commercial laboratory retained and compensated by the Contractor and approved by the City/Design Professional.

2. All work associated with QUALITY ASSURANCE shall be included in the Bid Price and will be incidental to the Work. No separate measurement or payment will be made.

### 1.09 PRODUCT DELIVERY, STORAGE AND HANDLING

- A. The City will furnish the Site in accordance with Section 00700 General Conditions.
- B. See Section 01000 General Project Requirements, paragraph EASEMENTS AND RIGHT-OF-WAY for use of private property for delivery, storage and handling.
- C. Perform in a manner to prevent contamination or segregation of materials.

#### 1.10 EXISTING UTILITES

- A. The Contractor shall notify utilities prior to excavation in accordance with Section 00700 General Conditions, Article 6 Contractor's Responsibilities, paragraph NOTIFICATION OF ULTILITIES.
- B. Movement of construction machinery and equipment over pipes and utilities during construction is at the Contractor's sole risk.
- C. For work immediately adjacent to or for excavations exposing a utility or other buried obstruction, excavate by hand, start hand excavation on each side of the indicated obstruction and continue until the obstruction is uncovered or until clearance for the new grade is assured.
- D. Support uncovered lines or other existing work affected by the excavation until approval for backfill is granted by the City.
- E. Report damage to utility lines or subsurface construction immediately to the City.

# PART 2 - PRODUCTS

#### 2.01 MATERIALS ENCOUNTERED

- A. Suitable Materials Materials suitable for use in backfill, fill and embankment include job excavated or borrow material that is free of debris, roots, organic matter, frozen matter and shale particles/rock/stone or gravel with all dimensions less than 2 inches:
  - 1. Cohesion-less materials include gravels, gravel-sand mixtures, sands and gravelly sands; generally exclusive of clayey and silty material with the following properties:
    - (a) Free-draining.
    - (b) Impact compaction will not produce a well-defined moisture-density relationship curve.
    - (c) Maximum density by impact methods will generally be less than by vibratory methods.
    - (d) Generally less than 15% by dry weight of soil particles pass a No. 200 sieve.
  - 2. Cohesive materials include materials made up predominately of silts and clays generally exclusive of sands and gravel with the following properties:
    - (a) Impact compaction will produce a well-defined moisture-density relationship curve.
    - (b) Are not free draining.
- B. Unsuitable Materials Materials unsuitable for use in backfill, fill and embankment include all material that contains debris, roots, organic matter, frozen matter, shale particles/rock/stone or gravel with any dimension greater than 2 inches.

Additionally, as determined by the City/Design Professional, any other materials that are too wet or otherwise unsuitable for providing a stable subgrade or stable foundation for structures or trenches.

- C. Material used for embankment or fill:
  - 1. For soils used below structural elements (such as: footings, slabs, pavements and mats), the portion of material passing the No. 40 sieve shall have a liquid limit not exceeding 40 and a plasticity index not exceeding 25 when tested in accordance with ASTM D4318.

#### 2.02 TOPSOIL

- A. On-Site Topsoil Surface soil stripped and stockpiled on site and modified as necessary to meet the requirements specified herein. When available, topsoil must be existing surface soil stripped and stockpiled on the Site.
- B. Off-Site Topsoil Conform to requirements specified herein. Additional topsoil must be furnished by the Contractor.
- C. Composition Natural, friable soil representative of productive, well-drained soils in the area, free of subsoil, stumps, rocks larger than 1- inch diameter, brush, weeds, toxic substances and other material detrimental to plant growth. Amend topsoil pH range to obtain a pH of 5.5 to 7.
- D. Topsoil shall be of a quality at least equal to the existing topsoil in adjacent areas, free from trash, stones, debris and well suited to support plant growth.

#### 2.03 SOIL CONDITIONS

A. All Materials encountered, regardless of type, character composition and condition shall be considered "unclassified" for the purpose of payment. Determine quantity of various materials to be excavated prior to submitting Bid. Rock encountered shall be handled at no extra cost to City.

#### 2.04 WASTE MATERIALS

- A. Waste materials, as described for purposes of this Section, consist of unsuitable materials such as: rock, surplus excavated material, demolition debris and other materials considered unacceptable for use as fill.
- B. Waste materials shall not include environmental pollutants, hazardous substances, contaminated products, by-products, samples or waste materials of any kind that are regulated under environmental laws.
- C. Dispose of Demolition Debris in accordance with Section 02190 Demolition. Dispose of other waste materials in accordance with Paragraph DISPOSAL OF EXCAVATED MATERIALS.

#### 2.05 BORROW MATERIALS

- A. Suitable fill materials, granular materials and topsoil obtained from locations arranged for by Contractor (off the Site) are required to the extent sufficient suitable materials cannot be obtained from excavation and trenching.
- B. Borrow materials shall not exhibit characteristics of high shrink or swell potential as determined from Atterberg limit tests (ASTM D4318) and/or swell tests (ASTM D4546) unless otherwise specified herein.

#### 2.06 GRANULAR FILL MATERIAL

A. Granular fill material shall consist of crushed stone, sand and gravel or reclaimed asphalt or concrete. The aggregate shall not contain more than 15 percent deleterious

02200 – 4 of 11 Revised 05/15/20

- rock and shale. The fraction passing the No. 40 sieve shall have a plasticity index not to exceed six. Any sand, silt, clay and any deleterious rock and shale shall be uniformly distributed throughout the material.
- B. Reclaimed asphalt or concrete materials meeting the requirements of aggregate must be approved for use by the City.
- C. Granular fill material shall be in accordance with the following gradation requirements defined in Table 1 below:

Table 1. Gradation for Granular Fill Material

	Mass Percent Passing		
Sieve Size	MoDOT Type 5	KDOT Type AB-3	KCMO PW 2202**
2 inch		100	
1 ½ inch		95 to 100	
1 1/4 inch			100
1 inch	100		72 to 100
3/4 inch		70 to 95	60 to 90
½ inch	60 to 90		
3/8 inch			43 to 74
No. 4	35 to 60	40 to 65	28 to 60
No. 8		30 to 55	
No. 10			16 to 40
No. 30	10-35		
No. 40		16 to 40	3 to 22
No. 200	0-15	8 to 20*	0 to 15**

<sup>\*</sup> For Type AB-3, the fraction passing the No. 200 sieve shall not exceed ¾ of the fraction passing the No. 40 sieve.

- 1. MoDOT Type 5 material shall conform to Missouri Department of Transportation, Standard Specifications for Highway Construction, Section 1007, Type 5 Aggregate.
- 2. KDOT Type AB-3 material shall conform to Kansas Department of Transportation, Standard Specification and Construction Manual, Division 1100, Aggregates.

### 2.07 GEOTEXTILE

A. Geotextile shall conform to the requirements of Section 02230 – Geotextiles.

# 2.08 CONTROLLED LOW STRENGTH MATERIAL (CLSM)

A. See Section 02250 – Trenching, Pipe Embedment and Backfill.

<sup>\*\*</sup> For KCMO PW 2200, the difference between Mass Percent Passing of successive sieve sizes shall not exceed 25%. That fraction of material passing the No. 40 sieve shall have a plasticity index not to exceed 8.

#### PART 3 - EXECUTION

### 3.01 DEMOLITION

A. Demolition shall be conducted in accordance with Section 02190 – Demolition.

#### 3.02 CLEARING AND GRUBBING

A. Perform clearing and grubbing, in accordance with Section 02180 – Clearing and Grubbing, as indicated and as required to perform the Work.

### 3.03 STRIPPING

- A. Stripping shall consist of scraping areas clean of all brush, grass, weeds, roots and other materials.
- B. Remove topsoil from areas within limits of excavation, trenching, borrow and areas designated to receive fill.
- C. Strip to a minimum depth of 6 inches, but to a sufficient depth to remove excessive roots in heavy vegetation, unsuitable material or brush areas and as required to remove all soil containing organic material or segregate topsoil.
- D. Stockpile topsoil in areas designated or approved by the City/Design Professional where it will not interfere with construction operations or existing facilities. Stabilize and protect stockpiles from runoff per the SWPPP plan.

# 3.04 GENERAL REQUIREMENTS FOR OPEN EXCAVATIONS

- A. Excavations shall be restored to the level of the adjacent surfaces as soon as practicable.
- B. Unsupervised or unprotected excavations are prohibited. The Contractor shall adhere to the City's no open excavation policy.
- C. Protective Measures in Paved Areas:
  - Excavations within paved areas shall be protected and secured in accordance
    with existing federal, state and local codes and standards. This includes, but not
    limited to, the most current edition of the Manual of Uniform Traffic Control
    Devices.
- D. Protective Measures Unpaved Areas:
  - 1. Supervision As a temporary measure, the Contractor may provide personnel to supervise an open excavation that is not otherwise protected. Supervision shall ensure that the public is protected and shall serve the same function as a protective cover or fencing. A protective cover or fencing shall be installed for all excavations that are not supervised.
  - 2. Protective Cover A protective cover shall be installed over the excavation so that it can sustain the weight of any persons and/or objects placed upon it. The cover shall be of sufficient weight or fixed to the ground so it cannot be moved. Protective covers shall have no opening(s) or protuberance(s) of sufficient size to cause a fall or injury. Advance warning devices shall be installed as required by the City/Design Professional.
  - 3. Fencing Any excavation that is not covered shall be fenced in so that it surrounds the entire excavation area and prevents entry. The fencing shall be a minimum of 42 inches in height. The fence shall be secured and upright at all times.
- E. Inspection and Maintenance Protective measures (coverings and fences) shall be inspected by the Contractor at least daily to assure integrity. Protective measures in heavy traffic areas shall be inspected more often as necessary.

F. Excavation permits shall be secured prior to starting the work.

#### 3.05 EXCAVATION

- A. Excavations shall provide adequate working space and clearances for the work to be performed therein and for installation and removal of concrete forms.
- B. In no case shall excavation faces be undercut for extended footings.
- C. Subgrade surfaces shall be clean and free of loose material of any kind when concrete is placed thereon.
- D. Classification of Excavated Materials No classification of excavated materials will be made. Excavation and trenching work shall include the removal and subsequent handling of all materials excavated or otherwise removed in performance of the work, regardless of the type, character, composition or condition thereof.

### 3.06 BLASTING

- A. Unless otherwise noted in Section 01015 Specific Project Requirements, blasting or other use of explosives for excavation will not be permitted
- B. If allowed, blasting shall conform to all applicable ordinances, rules, regulations, permit requirements including Kansas City, Missouri Ordinance 180591 and the Missouri Blasting and Safety Act.
- C. Contractor shall provide a plan for pre-blast surveys, monitoring during blasting and post blast surveys to City prior to use of explosives.
- D. All existing safety regulations, permits, laws and ordinances regarding the storage, transportation and use of explosives shall be observed.
- E. Blasting will be permitted only when proper precautions are taken for the protection of all persons, the work, private property and public utilities from damage or injury. Any damage done by blasting will be repaired by the Contractor at no additional cost to the City.

#### 3.07 DEWATERING

- A. Dewatering equipment shall be provided to remove and dispose of all surface water and groundwater entering excavations, trenches or other parts of the Work.
- B. To prevent damage from hydrostatic pressure, flotation or other cause, all excavations shall be protected and kept dry during subgrade preparation and continually thereafter until the structure is built or the pipe is installed and the area is backfilled.
- C. All excavations for concrete structures or trenches which extend down to or below groundwater shall be dewatered by lowering and keeping the groundwater level beneath such excavations 12 inches or more below the bottom of the excavation.
- D. Surface water shall be diverted or otherwise prevented from entering excavations or trenches to the greatest extent possible without causing damage to adjacent property.
- E. If the material within the excavation becomes unsuitable or unstable as a result of the Contractor's inability to implement adequate surface diversion or dewatering measures, then the Contractor shall remove unsuitable materials and replace with approved compacted fill material as directed by City and at no additional cost to the City.
- F. Surface water and groundwater that contains silt and soil shall not be disposed of without pre-treatment.
- G. The Contractor is responsible for the condition of any pipe, conduit or drainage way which is utilized for drainage purposes. Any such pipe, conduit or drainage way utilized shall be left clean and free of sediment.

#### 3.08 SHEETING AND SHORING

- A. The Contractor shall provide all shoring, bracing, cribbing, trench boxes, underpinning and sheeting as necessary to support excavations.
- B. The Contractor shall provide a Sheeting and Shoring Plan that includes provisions that will accomplish the following:
  - 1. Prevent undermining of pavements, foundations and slabs.
  - 2. Prevent slippage or movement in banks or slopes adjacent to the excavation.
  - 3. Allow for the abandonment of shoring and sheeting materials in place in critical areas as the Work is completed. In these areas, backfill the excavation to within 3 feet of the finished grade and remove the remaining exposed portion of the shoring before completing the backfill.
  - 4. Except where banks are cut back on a stable slope, excavations for structures shall be supported as necessary to prevent caving or sliding.
  - 5. Excavations shall provide adequate working space and clearances for the Work to be performed.
  - 6. Undercutting of excavation faces is prohibited.

#### 3.09 BACKFILL AND COMPACTION

- A. See Section 02250 Trenching, Pipe Embedment and Backfill for additional requirements.
- B. Fills and embankments shall be constructed to the lines and grades indicated on the Drawings, using suitable material or as specified in Section 01015 Specific Project Requirements.
- C. Weather Limitations Construction of fills and embankments during freezing weather shall not be done except by permission of the City/Design Professional. No fill or embankment materials shall be installed on frozen surfaces, nor shall froze material, snow or ice be placed in the fill or embankment.
- D. To the extent possible, excess suitable material obtained from trench excavation can be used for the construction of fills and embankments. Additional material shall be provided as required.
- E. After preparation of the fill or embankment site, the subgrade shall be leveled and rolled so that surface materials of the subgrade will be compacted and well bonded with the first layer of the fill or embankment and for subsequent layers.
- F. All fill and embankment materials shall be placed in layers not to exceed 8 inches in un-compacted thickness.
- G. Material deposited in piles or rows by excavating and hauling equipment shall be spread and leveled before compacting.
- H. No shale particles, rock, gravel or stone with any dimension greater than 2 inches shall be placed in the upper 18 inches of any fill or embankment. Rocks or stones within the allowable size limit may be incorporated in the remainder of fills and embankments, provided they are distributed so that they do not interfere with proper compaction.
- I. The material in each layer shall be wetted or dried as required and thoroughly mixed to ensure uniform moisture content and adequate compaction. Each layer shall be thoroughly compacted as follows:
  - 1. Unpaved Areas:
    - (a) 90% of maximum dry density at moisture content range from 3% below optimum to 2% above optimum as determined by ASTM D698.
    - (b) If the material fails to meet the density specified, compaction methods shall be altered.

#### 2. Paved Areas:

- (a) All subgrades below paved area and within 1 foot of a paved areas shall be compacted to 95% of maximum dry density at moisture content range from 3% below optimum to 2% above optimum as determined by ASTM D698 for the subgrade 1 foot outside of paved areas.
- (b) If the material fails to meet the density specified, compaction methods shall be altered.
- 3. Project specific requirements for backfill and compaction may be modified in Section 01015 Specific Project Requirements.
- J. Trenches in Embankments Wherever a trench is to pass through a fill or embankment, the fill or embankment material shall be placed and compacted to an elevation not less than 36 inches above the top of pipe elevation before the trench is re-excavated.
- K. Unless otherwise specified in Section 01015 Specific Project Requirements, trenches and pipes that pass through a water-containing embankment shall eliminate the granular embedment material and the trench bottom shall be graded to provide uniform and continuous support for the pipe. The pipe shall be embedded in embankment material containing no rocks, stones or other pervious material. The embedment material shall be compacted as specified for the embankment.

#### 3.10 GRANULAR FILLS

- A. See Section 02250 Trenching, Pipe Embedment and Backfill for additional requirements.
- B. Granular fill material shall be provided where indicated on the drawings.
- C. Granular fill material shall be placed on suitably prepared subgrades and compacted by vibration.
- D. Backfill and Compaction The material in each layer shall be wetted or dried as required and thoroughly mixed to ensure uniform moisture content and adequate compaction. Each layer shall be thoroughly compacted with a vibratory compactor to 95% of maximum dry density at moisture content range from 3% below optimum to 2% above optimum as determined by ASTM D698.
- E. If the material fails to meet the density specified, compaction methods shall be altered.
- F. Where granular fills are to be covered with concrete, the top surface shall be graded to the required subgrade.

# 3.11 FIELD QUALITY CONTROL

- A. See Section 02250 Trenching, Pipe Embedment and Backfill for additional requirements.
- B. Compaction Tests:
  - 1. Two initial gradation tests shall be made for each type of embedment, fill and backfill material used and one additional gradation test shall be made for each additional 500 tons of each material. At the sole expense of the Contractor, moisture-density (Proctor) tests, relative density tests on the materials and all inplace field density tests shall be performed by the Contractor. All tests performed shall be done in accordance with ASTM D698.
  - 2. The method of in-place compaction testing including density and moisture content shall be as follows:

- (a) Density Cohesive materials: ASTM D2167, ASTM D1556 or ASTM D6938.
- (b) Density Cohesion-less materials: ASTM D6938.
- (c) Moisture Content: ASTM D6938.
- 3. The minimum frequency of in-place compaction testing including density and moisture content will be as follows:
  - (a) At least one test for every 2,000 cubic yards of material placed in a mass fill.
  - (b) At least one test when the City suspects the quality of moisture control or effectiveness of compaction.
- 4. Any material/fill failing to meet required densities shall be removed, replaced and compacted as necessary to achieve specified results.
- 5. Removal of in-place material and replacement with approved new material will be required if scarifying and re-compaction do not produce the required densities.

### 3.12 EQUIPMENT

- A. The Contractor shall utilize appropriate equipment to obtain the compaction requirements specified. Acceptable equipment includes, but is not limited to, the following:
  - 1. Tamping Rollers.
  - 2. Pneumatic Rollers.
  - 3. Vibratory Rollers.
  - 4. Other methods that have been tested and have been shown to meet the specified compaction rates.
- B. Power tampers or rammers shall be used for the compaction of material in areas where it is impractical or unsafe to use heavy equipment or as recommended by the City.
- C. Vibratory plate compactors, manual or attached to excavation equipment, may be used for consolidation of embedment and compaction of granular fill in areas where it is impractical or unsafe to use heavy equipment or as recommended by the City.
- D. All compaction equipment is subject to the approval of the City/Design Professional.

#### 3.13 FINAL GRADING AND PLACEMENT OF TOPSOIL

- A. After all trenching, backfilling, compaction and embankments to be constructed have been rough graded, all areas shall be final graded to the indicated elevations, slopes and contours.
- B. All cuts, fills, embankments and other areas which have been disturbed or damaged by construction operations shall be surfaced with at least 6 inches of topsoil to meet final grade.
- C. Use of graders or other power equipment will be permitted for final grading and dressing slopes, provided the result is uniform and equivalent to manual methods.
- D. All surfaces shall be graded to provide effective drainage. Unless otherwise indicated, a slope of at least 1 percent shall be provided.
- E. Final grade shall be smooth, even and free from clods, rocks, stones, weeds, brush and other debris.

### 3.14 DISPOSAL OF EXCESS EXCAVATED MATERIALS

- A. Except as otherwise permitted, all excess excavated materials shall be disposed of off-site.
- B. Demolition Debris, see Section 02190 Demolition.

- C. Rock Excavated rock in excess of the amount permitted to be installed in trench backfill (see Section 02250 Trenching, Pipe Embedment and Backfill) shall be disposed of off-site.
- D. Other Debris Waste material and other debris encountered in during excavation shall be disposed of off-site.
- E. The disposal of waste and surplus excavated materials, including hauling, handling and grading is incidental to Earthwork. No separate measurement or payment shall be made.

### 3.15 SEEDING AND SODDING

A. All areas disturbed by the Contractor's operations shall be seeded or sodded according to the requirements of Section 02930 – Seeding or Section 02931-Sodding.

### 3.16 SETTLEMENT

A. The Contractor is solely responsible for all settlement which may occur within the correction period (as stipulated in the General Conditions and Supplementary Conditions). Within 30 days after notice from the City, the Contractor shall make all settlement repairs and the associated restoration caused by correcting the settlement.

**END OF SECTION** 

### SECTION 02250 – TRENCHING, PIPE EMBEDMENT AND BACKFILL

### PART 1 - GENERAL

### 1.01 SUMMARY

A. This section specifies requirements for trench excavation, pipe embedment, backfill and compaction for the installation of water, sanitary sewer and storm water piping.

### 1.02 SPECIFICATION MODIFICATIONS

A. It is understood that throughout this section these Specifications may be modified by appropriate items in Section 01015 – Specific Project Requirements or as otherwise modified in the Contract Documents.

#### 1.03 RELATED SECTIONS

- A. Section 01000 General Project Requirements.
- B. Section 01015 Specific Project Requirements.
- C. Section 02180 Clearing and Grubbing.
- D. Section 02190 Demolition.
- E. Section 02200 Earthwork.
- F. Section 02230 Geotextiles.
- G. Section 02575 Surface Restoration.
- H. Section 02930 Seeding.
- I. Section 02931 Sodding.

### 1.04 CODES AND STANDARDS

- A. The publications listed below form a part of this specification to the extent referenced. The publications are referred to within the text by the basic designation only.
- B. American Society for Testing and Materials (ASTM):

i milericum Boeretj Tor	resting and materials (ris rivi).
ASTM C33	Standard Specification for Concrete Aggregates.
ASTM C150	Standard Specification for Portland Cement.
ASTM C494	Standard Specification for Chemical Admixtures for
	Concrete.
ASTM C618	Standard Specification for Coal Fly Ash and Raw or
	Calcined Natural Pozzolan for Use in Concrete.
ASTM C940	Method of Determination of Purity by Measurement of
	Freezing Points.
ASTM C1602	Standard Specification for Mixing Water Used in the
	Production of Hydraulic Cement Concrete.
ASTM D698	Standard Test Methods for Laboratory Compaction
	Characteristics of Soils Using Standard Effort (12,400 ft-
	lbf/ft3).
<b>ASTM D4253</b>	Standard Test Methods for Maximum Index Density and
	Unit Weight of Soils Using a Vibratory Table.
<b>ASTM D4254</b>	Standard Test Methods for Minimum Index Density and
	Unit Weight of Soils and Calculation of Relative Density.
<b>ASTM D4318</b>	Standard Test Methods for Liquid Limit, Plastic Limit and
	Plasticity Index of Soils.

ASTM D4832 Standard Test Method for Preparation and Testing of

Controlled Low Strength Material (CLSM) Test Cylinders.

ASTM D6938 Standard Test Method for In-Place Density and Water

Content of Soil and Soil-Aggregate by Nuclear Methods

(Shallow Depth).

# 1.05 DEFINITIONS

- A. Paved Areas Areas for which the final surfacing will be traffic-bearing surface treatments such as street pavement, shoulders, driveways, parking lots, curbs, gutters, gravel roads or other surface treatments for traffic (pavers, etc...). Sidewalks and trails are excluded from the definition.
- B. Unpaved Areas Areas for which the final surfacing will not be a Paved Area.
- C. Downtown Loop The area of the city bounded on the north by Interstate 70, on the east by U.S. 71, on the south by Interstate 670 and on the west by Interstate 35.

### 1.06 INFORMATION PROVIDED BY THE CITY

A. As provided in the Contract Documents.

#### 1.07 SUBMITTALS

- A. Submit as specified in Section 01300 Submittals.
- B. Shop Drawings:
  - 1. Sheeting and Shoring Design Contractor shall submit, in accordance with 29 CFR Past 1926 OHSA Subpart P Excavations and Trenches, a shoring design sealed by a registered professional engineer in the State of Missouri for all excavations greater than twenty (20) feet in depth prior to excavation. Submittal will be for informational purposes only.

### C. Testing Reports:

- 1. Laboratory testing results for proposed Borrow Materials.
- 2. Laboratory testing results and quarry control reports for Granular Material.
- 3. Laboratory testing results for and quarry control reports Granular Bedding.
- 4. Laboratory testing results for compression testing of CLSM.
- 5. Moisture-density (Proctor) test results.
- 6. In-Place Density test results.

# D. Other Submittals:

- Commercial Laboratory submit name, contact information and certification of the commercial testing laboratory required by paragraph QUALITY ASSURANCE.
- 2. Mix Design for CLSM.
- 3. Concrete Plant submit the name and location of the concrete plant which will provide the CLSM.

### 1.08 QUALITY ASSURANCE

- A. The Contractor is responsible for the quality assurance and quality control of the Work.
- B. Sampling and Testing:
  - 1. Tests to determine conformance with all requirements of this Specification and for the quality and properties of all Contractor provided materials, including borrow materials proposed for use. The aforementioned testing shall be performed by an independent, state-certified, commercial laboratory retained and compensated by the Contractor and approved by the City.

2. All work associated with QUALITY ASSURANCE shall be included in the Bid Price and will be incidental to the Work.

# 1.09 PRODUCT DELIVERY, STORAGE AND HANDLING

- A. Stockpile materials in other areas or offsite when adjacent structures, easement limitations or other restrictions prohibit storage adjacent to the Work.
- B. Offsite areas shall be arranged for by the Contractor in accordance with Section 01000 General Project Requirements.
- C. Granular fill and granular bedding material shall be stored so that it is protected from freezing and significant changes in moisture content.

### PART 2 - PRODUCTS

#### 2.01 MATERIALS ENCOUNTERED

- A. Suitable Materials As defined by, Section 02200 Earthwork, paragraph MATERIALS ENCOUNTERED.
- B. Unsuitable Materials As defined by, Section 02200 Earthwork, paragraph MATERIALS ENCOUNTERED.
- C. Topsoil As defined by, Section 02200 Earthwork, paragraph MATERIALS ENCOUNTERED.
- D. Rock Unless otherwise specified in Section 01015 Specific Project Requirements, all Materials encountered, regardless of type, character composition and condition shall be considered "unclassified" for the purpose of payment. Contractor shall determine the quantity of various materials to be excavated prior to submitting their Bid. Rock encountered shall be excavated at no extra cost to City.

### 2.02 WASTE MATERIALS

A. As defined by, Section 02200 – Earthwork, paragraph WASTE MATERIALS.

#### 2.03 BORROW MATERIALS

A. As defined by, Section 02200 – Earthwork, paragraph BORROW MATERIALS.

### 2.04 GRANULAR BEDDING

- A. Granular bedding for pipe bedding or embedment shall be clean crushed rock with not less than 95 percent passing a ½-inch sieve and not more than 5 percent passing a #No. 4 sieve. The gravel mixture shall contain no clay lumps or organic matter. The fraction passing the No. 4 sieve shall have a liquid limit not greater than 25 and a plasticity index not greater than 5 when tested in accordance with ASTM D4318.
- B. Granular bedding material shall contain no cinders, clay lumps or other material which may cause pipe corrosion.

# 2.05 JOB EXCAVATED MATERIAL

- A. Material excavated from the trench.
- B. Meets the requirements of suitable material, except that it may include shale particles gravel or stone with any dimension up to 2 inches.

### 2.06 GRANULAR FILL MATERIAL

A. Granular Fill Material shall be as defined by, Section 02200 – Earthwork, paragraph GRANULAR FILL MATERIAL.

### 2.07 CONTROLLED LOW STRENGTH MATERIAL (CLSM)

#### A. Materials:

- 1. Portland cement Type I or Type II conforming to ASTM C150.
- 2. Fly ash conforming to ASTM C618 for Class C.
- 3. Fine aggregate conforming to ASTM C33.
- 4. Water, clean and potable conforming to ASTM C1602.
- 5. Shrinkage compensation shall be proportioned in accordance with the manufacturer's recommendations and as tested by ASTM C940.
- 6. Admixtures for air entrainment or for other purposes shall conform to ASTM C494 or other appropriate standards referenced by the manufacturer. Admixtures shall only be used when specified in the Contract Documents.

### B. Mixture Design:

- 1. Mix design for CSLM shall meet the requirements of Kansas City Public Works Department Specification Section 2600, except that the maximum compressive strength shall be from 50 to 125 psi and shall be removable without using a breaker and without damaging the utility.
- 2. The unit weight of the CLSM shall be a maximum of 120 pounds per cubic foot.

### C. Quality Control:

- 1. CLSM material shall be provided from a City-approved concrete plant. Contractor shall submit name and location of plant to be used.
- 2. One set of cylinders for compressive strength testing shall be obtained once per day or for every 100 cubic yards of flowable backfill placed.
- 3. Cost for Quality Control shall be included in the Bid Price. No separate measurement or payment shall be made.

### 2.08 TOPSOIL

A. Topsoil shall be as defined by Section 02200 – Earthwork.

### PART 3 - EXECUTION

#### 3.01 DEMOLITION

- A. Demolition shall be conducted in accordance with Section 02190 Demolition.
- B. Waste materials resulting from the cutting of pavement shall be considered demolition debris and disposed in accordance with Section 02190 Demolition.

### 3.02 PAVEMENT REMOVAL AND RESTORATION

- A. See additional requirements in Section 01000 General Requirements, paragraph CUTTING AND PATCHING.
- B. Public Right of Way:
  - 1. Kansas City, Missouri Public Works Department Standard Detail SR-1, Street Cut Restoration is hereby incorporated by reference.
  - 2. See Section 01015 Specific Project Requirements for additional detail.
- C. Other Pavement Cut and Restoration:
  - 1. Removal and replacement on private property shall be done in accordance with paragraph STREET CUT RESTORATION.
  - 2. Pavement removal shall be no larger than necessary to provide adequate working space for the proper installation of pipe and appurtenances.
  - 3. Pavement removal for connections to existing lines or structures shall not exceed the extent necessary for their installation.

4. Where the trench parallels the length of concrete walks and the trench location is all or partially under the walk, the entire walk shall be removed and replaced. Where the trench crosses drives, walks, curbs or other hard surfaces, the hard surfaces shall be removed and subsequently replaced between existing joints or between saw cuts as specified for pavement.

#### D. Driveways:

1. Demolition and restoration of driveways will be as indicated in Section 01015 – Specific Project Requirements or as shown on the Drawings.

### 3.03 CLEARING AND GRUBBING

- A. Perform clearing and grubbing as indicated or as necessary to perform excavation or trenching.
- B. Clearing and grubbing shall conform to Section 02180 Clearing and Grubbing.

### 3.04 STRIPPING

A. Stripping shall conform to the requirements of Section 02200 – Earthwork, paragraph STRIPPING.

### 3.05 GENERAL REQUIREMENTS FOR OPEN EXCAVATIONS

A. See Section 02200 – Earthwork for additional requirements on open excavations.

### 3.06 BLASTING

A. Blasting is prohibited unless approved by the City. If approved, Blasting shall conform to the requirements of Section 02200 – Earthwork, paragraph BLASTING.

#### 3.07 DEWATERING

A. Dewatering of trench excavations shall conform to the requirements of Section 02200 – Earthwork, paragraph DEWATERING.

### 3.08 SHEETING AND SHORING

- A. Sheeting and shoring for trench excavations shall conform to the requirements of Section 02200 Earthwork and as specified herein.
- B. Excavations shall provide adequate working space and clearances for the Work to be performed.
- C. In no case shall excavation faces be undercut for extended footings. Trench sheeting shall be removed only if the pipe strength is sufficient to carry trench loads based on the trench width to the back of sheeting. Trench sheeting shall not be pulled until backfilling is completed.
- D. With the written approval from the City, sheeting may be left permanently in the trench. Where trench sheeting is left in place, such sheeting shall not be braced against the pipe, but shall be supported in a manner which will preclude concentrated loads or horizontal thrusts on the pipe. Cross braces installed above the pipe to support sheeting may be removed after pipe embedment has been completed.

### 3.09 TRENCH EXCAVATION

A. Classification of Excavated Materials – No classification of excavated materials will be made. Excavation and trenching work shall include the removal and subsequent handling of all materials excavated or otherwise removed in performance of the work, regardless of the type, character, composition or condition.

- B. No more trench shall be opened than is necessary to expedite the work. Except where tunneling is indicated on the Drawings, specified or permitted by the City, all trench excavation shall be open cut.
- C. Alignment, Grade and Minimum Cover:
  - 1. The alignment, grade and elevation of each pipeline shall be as indicated on the Drawings.
  - 2. Trenches for waterlines shall be excavated to a depth sufficient to provide a minimum of 42 inches of pipe cover. Sixteen inch and larger diameter water lines shall be installed with a minimum of 60 inches of pipe cover.
  - 3. Greater pipe cover depths may be necessary on vertical curves or to provide necessary clearance for air release vaults, existing pipes, conduits, drains, drainage structures or other obstructions.

# D. Limiting Trench Widths:

1. Trenches shall be excavated to a width which will provide adequate working space and sidewall clearances for proper pipe installation, jointing and embedment. Minimum trench widths shall be as follows:

Table 1. Ductile Iron Pipe (DIP) and Polyvinyl Chloride (PVC)
Pipe and High-Density Polyethylene Pipe (HDPE)

Pipe Size (inches)	Min. Trench Width in Earth (inches)	Max. Trench Width in Earth (inches)	Min. Trench Width in Rock (inches)
4	18	24	18
6	24	30	24
8	26	32	26
12	28	34	28
16	34	40	34
20	38	44	38
24	42	48	42
<u>&gt;</u> 27	O.D. plus 24	O.D. plus 30	O.D. plus 24

O.D. = Outside Diameter

Table 2. Prestressed Concrete Cylinder Pipe (PCCP) and Reinforced Concrete Pipe (RCP)

Pipe Size (inches)	Min. Trench Width in Earth (inches)	Max. Trench Width in Earth (inches)	Min. Trench Width in Rock (inches)
16	36	44	36
20	40	50	40
24	44	56	48
> 27	2 * O.D.	(2 * O.D.) + 12	(2 * O.D.) – 12

O.D. = Outside Diameter

#### E. Mechanical Excavation:

- 1. The use of mechanical equipment will not be permitted in locations where its operation would cause damage to trees, buildings, culverts, adjoining property, utilities or other structures above or below ground. In all such locations, hand excavating methods shall be used.
- 2. Mechanical equipment used for trench excavation shall be of a type, design and construction and operated so that the rough trench excavation bottom elevation can be controlled and that trench alignment is such that pipe, when accurately laid to the specified alignment will be centered in the trench with adequate sidewall clearance. Undercutting the trench sidewall to obtain sidewall clearance is not permitted.
- F. Excavation Below Pipe Subgrade The trench bottom shall be over excavated below the proposed pipe, as indicated in Figure 1 and Figure 2 of this Section, to provide for the installation of granular embedment.

#### G. Foundations in Trenches:

- 1. Whenever unsuitable or unstable soil conditions are encountered, trench subgrades shall be over-excavated until the trench subgrade is suitable as determined by the City/Design Professional.
- 2. Adjustments may be made in the Contract Price in accordance with the provisions of the General Conditions.

#### H. Bell Holes:

- 1. Bell holes shall provide adequate clearance for tools and methods used in installing pipe.
- 2. No part of any bell or coupling shall be in contact with the trench bottom, trench walls or granular embedment when the pipe is jointed. Place embedment around the joint connection after joining the pipe.

### 3.10 TRENCH SUBGRADE

- A. Subgrades for trench bottoms shall be firm, dense and thoroughly compacted and consolidated.
- B. Protect and maintain the trench subgrade when natural suitable materials are encountered.
- C. Remove rock fragments and materials disturbed during excavation and stripped from trench walls.
- D. Subgrades shall be free from mud and muck and shall be sufficiently stable to remain firm and intact.

#### 3.11 FOUNDATION

- A. Description A foundation is necessary when the native soils are unsuitable. For such a condition, the trench shall be over-excavated and a layer of supportive material shall be placed and compacted to provide a firm foundation for the subsequent pipe embedment material.
- B. The Foundation layer is shown on Figure 1 and Figure 2.
- C. Subgrades for trench bottoms which are otherwise solid, but which become mucky on top due to construction operations, shall be reinforced with trench stabilization material.
- D. Material If the trench foundation is an unsuitable foundation for the pipe, the Contractor shall submit a plan, to the City/Design Professional for review and approval, to include the proposed material to be used for the foundation.

E. Layer Thickness – Unsuitable material shall be over-excavated until the trench subgrade is suitable as determined by the City/Design Professional.

### F. Bedding:

- 1. Description A layer of supportive compacted material to provide even support of the pipe at the grade indicated on the Drawings.
- 2. The Bedding layer is shown on Figure 1 and Figure 2.
- 3. Material Granular Bedding.
- 4. Layer Thickness:
  - (a) A minimum of 3 inches below the pipe or pipe bell when the pipe is placed on a foundation or suitable material.
  - (b) A minimum of 6 inches below the pipe or pipe bell when the pipe is placed on rock.

### 3.12 HAUNCHING

- A. Description Extends from the bottom of the pipe to the spring line of the pipe. Haunching provides the most resistance to pipe deflection.
- B. The Haunching layer is shown on Figure 1 and Figure 2.
- C. Material Granular Bedding.
- D. Layer Thickness One half the outside diameter of the pipe or pipe bell.

#### 3.13 INITIAL BACKFILL

- A. Description Extends from the spring line of the pipe to a point above the top of the pipe.
- B. Bedding Material:
  - (a) Class A Bedding Granular Bedding.

### 3.14 FINAL BACKFILL

- A. Description The zone from the top of the Initial Backfill to the bottom of final surfacing.
- B. The Haunching layer is shown on Figure 1 and Figure 2.
- C. Material:
  - 1. Paved Areas within the Downtown Loop For areas where the final surfacing is a paved area, the final backfill shall be Controlled Low Strength Material (CLSM).
  - 2. Paved Areas For areas where the final surfacing is a paved area, the final backfill shall be Granular Fill Material. CLSM may be substituted for Granular Fill Material as approved by the City or as indicated in the Contract Documents.
  - 3. Unpaved Areas:
    - (a) For areas where the final surfacing is an unpaved area, the final backfill material shall be a suitable material.
    - (b) Where the pipe cover is 8 feet or more, job excavated material may be used as backfill if the following requirements are met:
      - (i) The final surfacing is unpaved.
      - (ii) The minimum clearance from the top of the initial backfill is 36 inches or 42 inches from the top of the pipe.
      - (iii) The job excavated material shall not be placed within 18 inches of the finished grade.
- D. Layer Thickness Varies with pipe depth.

#### 3.15 EMBEDMENT

A. Class A Embedment shall be used for all pipes.

#### 3.16 BACKFILL PLACEMENT

- A. Granular Bedding and Granular Fill Material shall be placed in lifts not exceeding 12 inches in loose thickness.
- B. Suitable Material shall be placed in lifts not exceeding 12 inches in loose thickness.
- C. Bedding Bedding Granular bedding material shall be spread and the surface graded to provide a uniform and continuous support beneath the pipe at all points between bell holes or pipe joints. It is permissible to slightly disturb the finished subgrade surface by the withdrawal of the pipe sling or other lifting tackle.

### D. Haunches:

- After each pipe has been graded, aligned and placed in final position on the bedding material and shoved home, sufficient pipe embedment material shall be deposited and compacted by shovel slicing or chalking under the pipe haunches on each side of the pipe and back of the bell or end thereof to hold the pipe in proper position and alignment during subsequent pipe jointing and embedment operations.
- 2. Care shall be taken to protect protective pipe coatings or wraps. If coating or wrapping is damaged, then the Contractor shall repair or replace the coating to the satisfaction of the City at no additional cost to the City.
- 3. Haunching and initial backfill material shall be deposited uniformly and simultaneously on each side of the pipe to prevent lateral displacement.
- E. Weather Limitations Backfilling of trenches during freezing weather shall not be done except by permission of the City. No backfill materials shall be installed on frozen surfaces, nor shall froze materials, snow or ice be placed in the trench.
- F. Pipe Encasements A layer of backfill material not more than 8 inches deep may be placed over concrete arch encasement or concrete reaction blocking after the concrete has reached its initial set, to aid curing. No additional backfill shall be placed over arch encasement or blocking until the concrete has been in place for at least 3 days.
- G. Use of Geotextile Material:
  - 1. Where indicated on the Drawings, migration of soil into the embedment material shall be prevented with geotextile fabric.
  - 2. Geotextile material shall conform to Section 02230 Geotextiles, paragraph GEOTEXTILES on Subsurface Drainage, unless otherwise indicated on the Drawings or in Section 01015 Specific Project Requirements.
  - 3. Geotextile shall be placed on the trench surfaces so that it completely surrounds the embedment material. Joints shall be lapped 12 inches.

#### 3.17 COMPACTION

- A. Granular Bedding Vibratory compactors and shovel slicing under the haunches of the pipe.
- B. Granular Fill Material The material in each layer shall be wetted or dried as required and thoroughly mixed to ensure uniform moisture content. Each layer shall be thoroughly compacted, utilizing a vibratory compactor, to achieve the minimum allowable density of 95% of the maximum dry density (at moisture content range from 3% below optimum to 2% above optimum as determined by ASTM D698). If the granular fill material fails to meet the minimum 95% density specified, the material shall be removed and compacted to achieve 95% or greater.
- C. CLSM Not applicable.

#### D. Suitable Material:

- 1. Cohesive Materials As required to obtain 95% maximum dry density in accordance with ASTM D698 with a moisture content range from 3% below optimum to 2% above optimum.
- 2. Cohesion-less Materials As required to obtain not less than 85% relative density as determined by ASTM D4253 and ASTM D4254.
- E. Job Excavated Material Where job excavated material is used for trench backfill, the Contractor shall use compaction methods to ensure that settlement does not occur within the limits of trench excavation. The Contractor shall repair settlement as directed by the City at any time during the Work or at any time during the warranty period. Repairs shall be made at no additional cost to the City.

### 3.18 FINAL SURFACING

- A. Final surfacing shall be indicated on the Drawings.
- B. For unpaved areas, see Section 02200 Earthwork, paragraph FINAL GRADING AND PLACEMENT OF TOPSOIL.

#### 3.19 DITCH CHECK

- A. Continuity of embedment material shall be interrupted by low permeability groundwater barriers to impede passage of groundwater through the embedment.
- B. Materials:
  - Unpaved Areas Suitable material classified as GC, SC, CL or ML-CL as defined in Section 02200 – Earthwork, paragraph MATERIAL ENCOUNTERED. Barriers shall be compacted to 95% maximum dry density in accordance with ASTM D698 with a moisture content range from 3% below optimum to 2% above optimum.
  - 2. Paved Areas CLSM.
- C. Barriers shall be constructed the full depth of the trench and shall include the foundation, bedding, haunching, initial backfill and final backfill zones of the trench.
- D. Barriers shall be the full width of the trench excavation and 3 to 5 feet in length measured along the pipe.
- E. Barriers shall be placed in the trench at intervals as shown on the Drawings or as directed by City/Design Professional. Unless otherwise specified by the City/Design Professional or specified in Section 01015 Specific Project Requirements, the spacing of the groundwater barriers shall not exceed 250 feet.
- F. The installed location of all groundwater barriers shall be noted on the Field Mark-Up Drawing and Construction Record Drawing.
- G. Construction of the groundwater barriers shall be incidental to trenching and backfilling. No separate measurement or payment will be made.

### 3.20 SPECIAL REQUIREMENTS

- A. For trench excavation within paved areas that required full depth and width pavement replacement, refer to additional instruction in Section 01015 Specific Project Requirements.
- B. Suitable materials shall be approved by the City/Design Professional prior to backfill.
- C. Granular Fill Material may be used for final backfill in unpaved areas to within 18 inches of the final graded surface at the option of the Contractor.

#### 3.21 DRAINAGE MAINTENANCE

- A. To the greatest extent practical, open trench excavations shall be protected from surface water. The Contractor shall conduct the Work in a manner that diverts surface water away from the open excavation.
- B. Trenches across roadways, driveways, walks or other trafficways adjacent to drainage ditches or watercourses shall not be backfilled prior to completion of backfilling the trench on the upstream side of the trafficway to prevent impounding water after the pipe has been laid.
- C. Bridges and other temporary structures required to maintain traffic across such unfilled trenches shall be constructed and maintained by the Contractor.
- D. Backfilling shall be done so that water will not accumulate in unfilled or partially filled trenches.
- E. All material deposited in roadway ditches or other water courses crossed by the line of trench shall be removed immediately after backfilling is completed; and the original cross section, grade and contour of the ditches or watercourses shall be restored.
- F. Surface drainage shall not be obstructed longer than necessary.
- G. If the trench subgrade becomes unsuitable or unstable after the trench is excavated and as a result of the Contractor's inability to meet the requirements for DRAINAGE MAINTENANCE, then the Contractor shall over-excavate the unsuitable material and construct a foundation to the satisfaction of the City/Design Professional and at no additional cost to the City.

## 3.22 FIELD QUALITY CONTROL

- A. Compaction Tests:
  - 1. All tests shall conform to ASTM D6938. All tests required shall be made by an approved independent testing laboratory.
  - 2. Two initial gradation tests shall be made for each type of embedment, fill and backfill material.
  - 3. Storm and Sanitary Sewer Installations:
    - (a) Unless otherwise specified in Section 1015 Specific Project Requirements, the minimum frequency of in-place compaction testing including density and moisture content will be as follows:
      - (i) Compaction testing is required for all trench zones where suitable material or granular fill material is placed.
      - (ii) Compaction testing is not required for granular bedding material or zones of random fill.
      - (iii) One compaction test shall be done every 100 feet of trench length under pavement and for every three vertical feet of backfill lifts placed. A minimum of two sets of tests are required for each trench backfilled regardless of length.
      - (iv) One compaction test will be done for every 300 feet of trench length in unpaved areas and for every three vertical feet of backfill lifts placed. A minimum of two sets of tests are required for each trench backfilled regardless of length.
      - (v) As required when the City/Design Professional suspects the quality of moisture control or effectiveness of compaction.
  - 4. Water Mains and Service Lines:
    - (a) Unless otherwise specified in Section 01015 Specific Project Requirements, the Contractor shall conduct a minimum of ten (10) in-place

- compaction tests at various locations throughout the project area as designated by the City/Design Professional.
- 5. Backfill that fails to meet required densities shall be removed and compacted as necessary to achieve specified results at no additional cost to the City.
- B. Controlled Low-Strength Material (CLSM) Tests:
  - 1. Determine unconfined compressive strength using cylinders of CLSM sampled, handled, cured and tested in accordance with ASTM D4832. All tests required shall be made by an acceptable independent testing laboratory at the expense of the Contractor.
  - 2. The minimum frequency of compressive strength testing will be one set of cylinders obtained once per day or for every 100 cubic yards of flowable backfill placed.
- C. Field Quality Control shall be considered incidental to the Work associated with trenching, backfill and compaction. The Contractor shall include all costs in the Bid Price and no separate measurement or payment shall be made.

## 3.23 DISPOSAL OF EXCESS EXCAVATED MATERIALS

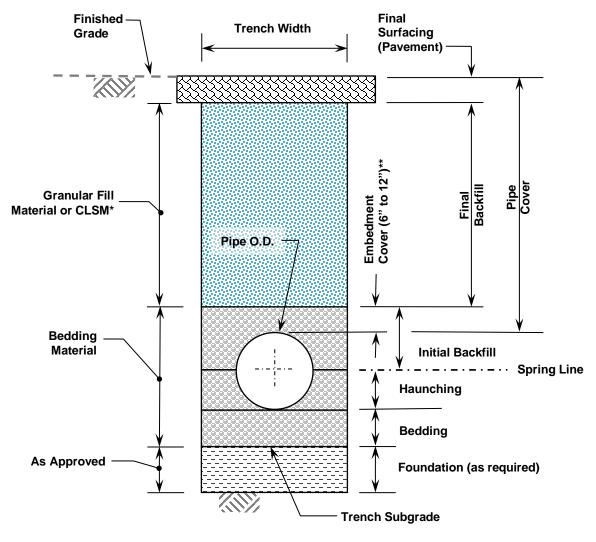
- A. Except as otherwise permitted in Section 01015 Specific Project Requirements, all excess excavated materials shall be hauled off and disposed of off-Site by the Contractor.
- B. The disposal of waste and excess excavated materials, including hauling, handling, grading and surfacing shall be incidental to the work associated with trenching, backfill and compaction. No separate measurement or payment shall be made.

#### 3.24 SEEDING AND SODDING

A. All areas disturbed by the Contractor's operations shall be seeded or sodded according the requirements of Section 02930 – Seeding or Section 02931 – Sodding.

#### 3.25 SETTLEMENT

A. The Contractor is solely responsible for all settlement of backfills, fills and embankments which may occur within the correction period as stipulated in the General Conditions and Supplementary Conditions. The Contractor shall make or cause to be made, all repairs, replacements and restoration associated with settlement within 30 days after receipt of notice from the City.



**BACKFILL MATERIAL** 

**TRENCH ZONE** 

- \* CLSM is required as Final Backfill within the Downtown Loop. All other areas shall be Granular Fill Material unless otherwise noted.
- \*\* Embedment cover shall be 12 inches within the Downtown Loop

Figure 1. Trench Detail, Class A Bedding, Paved Areas

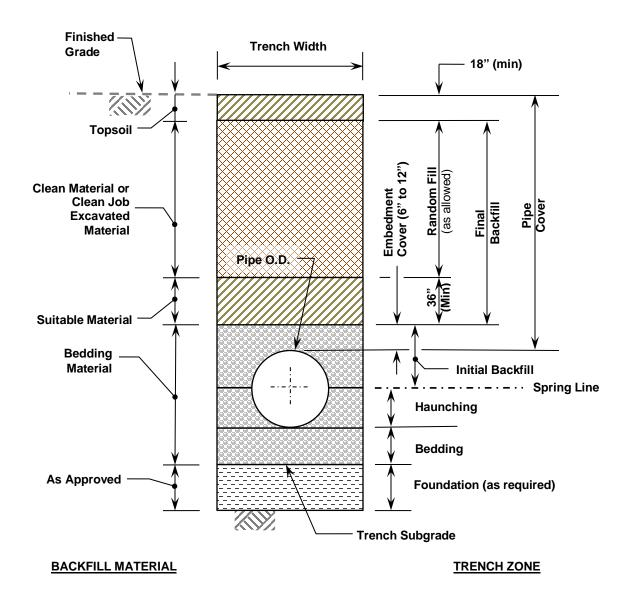


Figure 2. Trench Detail, Class A Bedding, Unpaved Areas

**END OF SECTION** 

# SECTION 02505 - STANDARD SPECIFICATIONS FOR PRIVATE BUILDING SEWERS IN PUBLIC RIGHT-OF-WAY

## PART 1 - GENERAL

## 1.01 SUMMARY

This section shall apply to that part of a private building sewer line which lies in public right-of-way or easement. Building sewer is defined as that part of the horizontal sewer line which begins and extends from the end of the building drain and receives the sewage discharge of the building drain and conveys it to a public sewer, private sewer, individual sewage disposal system or other point of disposal. In case this specification conflicts with other job specifications for a particular project, this specifications shall govern. In case this specification conflict with any standard specifications, this specification shall govern in all instances where private lines in public right-of-way are concerned.

## 1.02 RELATED SECTIONS

- A. SECTION 01300 SUBMITTALS
- B. SECTION 02624 POLYVINYL CHLORIDE (PVC) GRAVITY SEWER PIPE
- C. SECTION 06012 TRENCHLESS REHABILITATION OF SEWER LATERALS AND MAIN LINE TO SEWER LATERAL CONNECTIONS

## 1.03 REFERENCES

- A. American Society for Testing and Materials (ASTM):
  - 1. A746, Standard Specification for Ductile Iron Gravity Sewer Pipe.
  - 2. C76, Standard Specification for Reinforced Concrete Culvert, Storm Drain, and Sewer Pipe.
  - 3. C150, Standard Specification for Portland Cement.
  - 4. C361, Standard Specification for Reinforced Concrete Low Head Pressure Pipe.
  - 5. C425, Standard Specification for Compression Joints for Vitrified Clay Pipe (VCP) and Fittings.
  - 6. C443, Standard Specification for Joints for Circular Concrete Sewer and Culvert Pipe, Using Rubber Gaskets.
  - 7. C596, Test Method for Drying Shrinkage of Mortar Containing Hydraulic Cement.
  - 8. D16, Standard Terminology for Paint, Related Coatings, Materials, and Applications.
  - 9. D1784, Standard Specification for Rigid PolyVinyl Chloride (PVC) Compounds and Chlorinated Poly Vinyl Chloride (CPVC) Compounds.
  - 10. D2241, Standard Specification for Poly Vinyl Chloride (PVC) Pressure Rated Pipe (SDR Series).
  - 11. D2412, Standard Test Method for Determination of External Loading Characteristics of Plastic Pipe by Parallel Plate Loading.

- 12. D3034, Standard Specification for Type PSM Poly Vinyl Chloride (PVC) Solid Wall Sewer Pipe and Fittings.
- 13. D3212, Standard Specification for Joints for Drain and Sewer Plastic Pipes Using Flexible Elastomeric Seals.
- 14. E329, Standard Specification for Agencies Engaged in the Testing and/or Inspection of Materials Used in Construction.
- 15. F477, Standard Specification for Elastomeric Seals (Gaskets) for Joining Plastic Pipe.
- 16. F679, Standard Specification for Poly Vinyl Chloride (PVC) Large Diameter Plastic Gravity Sewer Pipe and Fittings.
- B. Private sewer lines in public right-of-way shall conform to these standard specifications and to the following standard specifications, unless modified by the city job specifications.
  - 1. General Provisions and Covenants, Division I, Official Document No. 89528.
  - 2. Standard Specifications for Sanitary Sewers, Division II, Official Document No. 88738.
  - 3. Street Specifications and Standards, Official Document No. 80597.

## 1.04 SUBMITTALS

- A. Drawings, specifications, and data covering the proposed materials shall be submitted to the Owner. Prior to commencing with construction the Contractor shall submit the following to the Owner for approval:
  - 1. Action Submittals:
    - a. Information on gasket polymer properties.
    - b. Tee fabrication details.
    - c. Application methods, application requirements, and chemical resistance data for coating and lining products.
    - d. Fabrication plans and calculations for reinforced concrete pipe, fittings, and joint details. Include concrete mix design, reinforcement dimensions, concrete cover, spacing, and placement tolerances to be used.
    - e. Quick setting grout design mix.
  - 2. Informational Submittals:
    - a. Manufacturer's Certificate of Compliance, in accordance with SECTION 01300 SUBMITTALS, Manufacturers' Field Services, that products furnished meet requirements of this section.
    - b. Certification of Calibration: Approved testing laboratory certificate if pressure gauge for hydrostatic test has been previously used. If pressure gauge is new, no certificate is required.
    - c. Certified statement from manufacturer of gaskets, setting forth that basic polymer used in gaskets and test results of physical properties of compound are in accordance with ASTM C425 for clay pipe, ASTM F477 for PVC pipe, AWWA C111 for ductile iron pipe, and ASTM C361 for reinforced concrete pipe.

- 3. Manufacturer's Written In Plant Quality Control Program: Quality control procedures and materials testing to be used throughout manufacturing process. Submit prior to manufacture of any pipe for this Project.
- 4. Test or historical performance data to verify that joint design meets requirements of these specifications.
- 5. Provide pipe and pipe joint test results with delivery of pipe. Do not deliver pipe not meeting test requirements to Project Site.
- 6. Manufacturer's written recommendations for pipe handling and installation.
- 7. Field Leakage Testing Plan: Submit at least 15 days in advance of the testing and include at least the following:
  - a. Testing dates.
  - b. Piping systems and sections to be tested.
  - c. Test type.
  - d. Method of isolation.
  - e. Method of conveying water from source to system being tested.
  - f. Calculation of maximum allowable leakage for piping section(s) to be tested.
  - g. Method for disposal of test water, if applicable.
- 8. CCTV Inspection Equipment: Submit minimum 15 days prior to performing inspections:
  - a. Name and qualifications of inspection firm.
  - b. Brand name and model number of video equipment to be used.
- 9. Leakage test results.
- 10. PVC pipe deflection test results.
- 11. CCTV inspection videotapes and inspection logs. Videotapes shall become property of Water Services Department.
- 12. Permits:
  - a. The Contractor shall obtain all necessary permits and licenses whether issued by City, County or State.

## 1.05 DEFINITIONS

- A. ABS: Acrybritrile Butadiene Styrene
- B. ANSI: American National Standards Institute
- C. ASTM: American Society for Testing and Materials
- D. AWWA: American Water Works Association
- E. CCTV: Closed Circuit Television.
- F. CPVC: Chlorinated Poly Vinyl Chloride
- G. DIP: Ductile Iron Pipe
- H. MEK: Methyl-Ethyl-Ketone
- I. PVC: Poly Vinyl Chloride
- J. RCP: Reinforced Concrete Pipe
- K. SDR: Standard Dimension Ratio.
- L. VCP: Vitrified Clay Pipe

## 1.06 QUALITY ASSURANCE

- A. Work shall be performed by a Contractor, with a proven record of performance for similar installations. Contractor shall submit the following:
  - 1. CCTV Inspection Firm: Actively performed such services for minimum of 2 years.
  - 2. Warranty Terms and Period: Manufacturer's warranty shall be three (3) years.

## 1.07 PRODUCT DELIVERY, STORAGE AND HANDLING

- A. Delivery of materials shall be in manufacturer's original unopened and undamaged packages. Materials shall be clearly marked to identify brand name, contents and order number on each package. Packages showing indication of damage that may affect condition of contents are not acceptable.
- B. Storage of material shall provide protective cover from damage and stored at temperatures in accordance with manufacturer's recommendation. Materials shall be staked or stored in accordance with manufacturer's recommendations.

## PART 2 - PRODUCTS

## 2.01 MATERIALS

## A. Pipe:

- 1. Approved pipe materials shall be vitrified clay, cast iron, polyvinyl chloride and Acrylonitrile butadiene styrene.
- 2. Concrete pipe may be used to convey storm water but shall not be used to convey sanitary sewage.
- 3. Pipe materials other than these will not be used unless specified in the job specifications and approved by the Owner.
- 4. Standards:
  - a. No private sewer line shall be constructed in public right-of-way with an inside diameter of less than four (4) inches.
  - b. Clay pipe (VCP) shall conform in every respect with the "specifications for clay sewer pipe" ASTM designation C700 (extra strength).
  - c. Ductile iron pipe (DIP) shall conform in every respect to AWWA C151/A21.51.
  - d. Polyvinyl chloride pipe (PVC) shall conform in every respect to ASTM D-3034, and SDR-26, except as otherwise specified herein.
  - e. Acrylonitrile butadiene styrene (ABS) pipe shall conform in every respect to ASTM D-2661 except as otherwise specified herein.
  - f. Concrete pipe (RCP) shall conform in every respect with the "specifications for concrete sewer pipe" ASTM C-14. RCP shall not be used for sewer service connections.
- 5. Fittings:

a. All fittings shall be factory-produced and shall be designed for installation on the pipe to be used. Fittings shall be of the same quality and material as the pipe used.

# b. Tapping Sewer Main:

- i. VCP sewer main: a clay saddle, a plastic strap on saddle, a plastic (PVC) strap on saddle shall be used.
- ii. PVC sewer main: a plastic (PVC) saddle with a neoprene gasket under the saddle shall be used.
- iii. DIP sewer main: a plastic (PVC) strap on saddle shall be used.
- iv. ABS sewer main: a plastic (PVC) saddle, an acrybritrile styrene (ABS) saddle shall be used.

# c. Couplings for VCP:

- i. All vitrified clay pipe shall have factory-molded and applied polyurethane couplings complying with ASTM C-425, or shall be plain-end pipe with polyvinyl chloride couplings conforming to ASTM D-3034.
- ii. All couplings shall form tight compression joints.
- iii. Repair for which no more than two (2) joints are required, the Contractor may use plain-end pipe with no plastic coupling. If plain-end pipe with no plastic coupling is used, the Contractor shall seal all joints, and use Fernco coupling or approved equal, in accordance with good construction practices; then, the joints shall be encased with a six (6) inch thick concrete collar as shown on Drawing PL-1.

# d. Couplings for DIP:

- i. Ductile iron pipe may have bell-and-spigot or mechanical ioints.
- ii. If bell-and-spigot joints are used, they shall be joined with Rubber-Gasket Joints conforming to AWWA/ANSI C111/A21.11.
- iii. If mechanical joints are used, manufacturer's recommendations for installation and good construction practices shall be adhered to.

## e. Couplings for PVC:

- i. All polyvinyl chloride pipe shall be of bell-and spigot type and have a manufacturer's recommended compression rubber gasket joint conforming to ASTM D-2321 and ASTM F-477.
- ii. If less than two joints of pipe are to be used in a repair, the Contractor may use plain-end pipe.
- iii. If plain-end pipe is used, it shall be connected with a flexible repair coupling, Fernco coupling or approved equal.

# f. Couplings for ABSL

i. All Acrylonitrile butadiene styrene (ABS) pipe shall be of fitting socket-open end and are to be solvent welded by a solvent known as MEK (methyl-ethyl-ketone) or by a

- manufacturer's recommended solvent equal to MEK and conforming to ASTM D-2235.
- ii. If less than two joints of pipe are to be used in a repair, the Contractor may use plain-end pipe if adequate adapters are solvent welded to it and the existing sewer pipe,
- iii. Fernco couplings or approved equal may be used.
- iv. The Contractor will allow the joint to set for a sufficient length of time as determined by manufacturer before backfilling or disturbing the joint.

# g. Couplings for RCP

- i. All concrete pipe shall be of bell-and-spigot type and have a manufacturer's recommended compression rubber gasket joint conforming to ASTM C-443.
- ii. If less than two joints of pipe are to be used in a repair, the Contractor may use plain-end pipe. If plain-end pipe is used, all joints without rubber gaskets shall be encased with a six (6) inch thick concrete collar (see Drawing No. PL-1).

## PART 3 - EXECUTION

#### 3.01 SAFETY

A. Perform all work in accordance with applicable OSHA standards

## 3.02 PREPARATION

A. Contractor shall clear work zone for excavation. It is Contractor's responsibility to provide a photo or video log of the work zone(s) and to protect and restore the zone to a condition as good as it was before the Work was accomplished. All removed fences; shrubbery, sidewalks, planters, and landscaping shall be restored utilizing new materials unless directed otherwise in writing by the Owner/Occupant and by the Water Services Department.

# B. Existing Utilities:

- 1. The Contractor is responsible for protecting all utilities in public right-ofway. All permits and licenses require in the prosecution of any and all parts of work shall be obtained by the Contractor.
- 2. The Contractor shall notify all utilities at least 48 hours in advance before making excavation in accordance with Missouri State Law; Senate Bill No. 583, 78th General Assembly of the State of Missouri.
- 3. When water mains or water service lines exist in the area, the Contractor shall comply with all applicable rules and regulations of Kansas City, Missouri Water Services Department and the Missouri State Board of Health.

## 3.03 INSTALLATION

#### A. Construction Details

1. The maximum deflection permissible at any one fitting shall be forty-five (45) degrees (one-eighth (1/8) bend).

2. Private sewers shall be connected to a tee, wye or a manhole on the public sewer where such is available. Where no tee, wye or manhole is available, the sewers shall be tapped. Paragraph b. of Section 2.1.5., Materials, lists what type of saddles are permissible depending on the material of the sewer to be tapped.

#### B. Excavation:

- 1. General: Excavation for private sewer lines shall be as specified in Standard Specifications for Sanitary Sewers except as amended herein.
- 2. Width of Trench: The width of trench at the top of a pipe shall not exceed the outside diameter of the pipe plus eighteen (18) inches. Where rock is encountered, requiring removal by blasting, this width may be increased by ten (10) inches.

# 3. Tunneling:

- a. Tunneling will be permitted only under existing utilities or upon permission from the Water Services Department.
- b. If tunneling is permitted, the Contractor shall submit to the Water Services Department for approval the method of tunneling, type of bracing and precautions to be used to insure against a collapse.
- 4. Shoring, Sheeting and Bracing:

The Contractor shall do all necessary trench bracing, shoring, or sheeting that will provide assurance against slides or cave-ins. Additional shoring, sheeting, and bracing shall be placed wherever so required for the successful and safe prosecution of the work as determined by the Water Services Department.

## C. Pipe Bedding:

- 1. The sewer trench in earth excavation shall be carried to a point not less than four (4) inches below bottom of the pipe barrel and in rock excavation to a point not less than six (6) inches below bottom of pipe barrel.
- 2. Bedding Aggregate: All materials used for crushed stone pipe bedding shall conform to the requirements of MCIB Bulletin #2 for coarse aggregate and shall meet the graduation specified therein under Column III, Table 2, for three-quarter (¾) inch maximum size aggregate with the following modifications:

<u>Sieve Size</u>	Percentage Passing	
No. 4	0 - 5	
No. 8	0 - 2	

## 3. Installation:

a. The three-fourths (¾) inch crushed stone pipe bedding shall be compacted to bottom of pipe with proper allowance for bell joints. After each joint of pipe has been shoved "home" and placed in proper alignment, crushed stone shall be placed and compacted to a minimum of six (6) inches above the pipe bell. In no case shall brick or other large stones be used as bedding, if such stones are necessary to expedite installation, they shall be removed before backfilling and replaced with crushed stone. (See Drawing No. PL-1)

- b. No more than six (6) inches of crushed stone shall be used for pipe bedding. If excavation is carried deeper than six (6) inches below bottom of pipe, the over-excavated area shall be filled with earth compacted the full width of trench. This compacted earth shall be continued until no more than six (6) inches, no less than four (4) inches, of three-fourths (3/4) inch crushed stone bedding will be required to bring pipe to proper grade.
- D. Line and Grade: Minimum Grade: The minimum grade allowable for private sewers in public right-of-way will be one-fourth (½) inch per linear foot. A grade as little as one-eighth (½) inch per linear foot may be allowed in special cases upon written permission from the Water Services Department. In no case will a private sewer in public right-of-way be constructed having a grade less than one-eighth (½) inch per linear foot.
- E. Cover: Minimum Allowable Cover: A minimum cover of four (4) feet from top of pipe to finish grade of ground surface is required for all private lines in public right-of-way. If less cover is necessary to allow entrance into a public sewer or avoid excessive rock excavation, the private sewer line shall have a concrete encasement no less than six (6) inches thick with a minimum cover over the encasement of one (1) foot. (See Drawing No. PL-3.)

#### F. Backfill:

- 1. General: Backfill of excavations for private sewer lines in public right-ofway shall be as specified in Sanitary Sewer Specifications as amended herein.
- 2. Backfill in Open Excavation:
  - a. The backfill material shall be compacted to a minimum of 90.0 percent of optimum density as determined by the Standard Proctor Test (ASTM D-698) or shall be compacted to a density equivalent to the density of the immediate adjoining soil. The top six (6) inches of backfill in minimum density of 95.0 percent of optimum density as determined by the Standard Proctor Test. Backfill material shall replaced and compacted only when its moisture content is within +/-2.0 percent of optimum moisture content as determined by Standard Proctor Test.
  - b. Acceptable backfill materials shall be earth or rock. Rock used in backfill shall have the following gradation:

Screen Size:	11/2"	1"	1/2"	1/4
% Passing:	100	60-100	30-65	0-5

- c. The area between the top of crushed stone bedding and a horizontal plane one (1) foot above the top of the sewer pipe shall be backfilled with earth or stone. Such material shall be carefully tamped around the pipe with hand or mechanical tampers.
- d. The backfill above a horizontal plane one (1) foot above the top of pipe may be filled with earth or stone, except in street right-of-way where backfill material must be in stone. All backfill must be

- completed with mechanical tampers or other equipment to a density at least equal to the density of adjacent undisturbed soil.
- e. No rocks, boulders, concrete rubble, or other stones with any dimension greater than twelve (12) inches shall be used in the backfill. If stones smaller than twelve (12) inches, but larger than two (2) inches are used, they shall not be placed closer than two (2) feet from the top of pipe and care shall be taken to insure that proper compaction is obtained around such stones.

#### 3. Backfill in Tunnel:

- a. Backfill in a tunnel shall consist of cement grout mixed to a ratio of twelve (12) parts sand to one (1) part cement.
- b. Grout shall be placed in a manner that will completely fill all voids between the tunnel and outside diameter of the pipe. Adequate provisions shall be made to prevent the grout mixture from slumping or running out the ends of the tunnel.
- 4. Boring: Backfill in bored tunnels shall be with cement grout mixed to a ratio of four (4) parts sand to one (1) part cement. The grout shall be placed in such a manner that will completely fill all voids between the bored tunnel and the outside diameter of the pipe.
- G. Tapping City Sewers: All applicable tapping policies and procedures are made part of these specifications by reference and are subject to change by the City without notification. Copies of current policies and procedures as well as fee schedules used in charging for City-made taps can be obtained from the Water Services Department.

## 3.04 COMPLETION OF WORK AND SITE RESTORATION

- A. All applicable inspection policies, procedures, and charges are made part of these specifications by reference and are subject to change by the City without notification. Copies of current policies, procedures, and fee schedules may be obtained from the Water Services Department.
- B. All pavement, surfacing, driveways, sidewalks, curb, wall, buildings, utility poles, guy wires, and other surface structures affected by work in public right-of-way, together with all sod and shrubs, shall be maintained and, if removed or otherwise damaged, shall be restored to their original condition, and in accordance with all applicable permits and regulations.

End of Section.

#### SECTION 02575 – SURFACE RESTORATION

## PART 1 - GENERAL

#### 1.01 SUMMARY

- A. This section covers Work associated with surface restoration within the City's right-of-way, provided easements and other areas disturbed during construction.
- B. The Contractor shall replace all surface material and shall restore paving, curbing, sidewalks, gutters, shrubbery, fences, sod and all other surfaces disturbed or damaged by construction activities to a condition of equal or better than before the start of the Work.
- C. The Contractor shall restore the Site to conditions not less than that which existed prior to starting construction unless otherwise required by: the contract documents, permits and/or licenses.
- D. Coordinate surface restoration work with the affected property owners and the City/Design Professional. Special requests for restoration should be documented in writing and provided to the City/Design Professional.
- E. Private property on which the City has prior rights (i.e. easements, general utility easement, etc.) and/or has obtained easements, rights-of-way, licenses and/or agreements from the property owner shall be restored in conformance with these Contract Documents. Restore public property in accordance with the requirements of the department or public body having jurisdiction. Such entities include, but are not limited to, the following:
  - 1. The City of Kansas City, MO Public Works Department.
  - 2. The City of Kansas City, MO Parks and Recreation Department.
  - 3. Missouri Department of Transportation.

#### 1.02 SPECIFICATION MODIFICATIONS

A. It is understood that throughout this section, these Specifications may be modified by appropriate items in Section 01015 – Specific Project Requirements or as otherwise indicated in the contract documents.

## 1.03 RELATED SECTIONS

- A. Section 00700 General Conditions.
- B. Section 00800 Supplementary Conditions.
- C. Section 01000 General Project Requirements.
- D. Section 01015 Specific Project Requirements.
- E. Section 01320 Construction Progress Documentation
- F. Section 01322 Photographic and Video Documentation.
- G. Section 01566 Cleanup Operations.
- H. Section 02200 Earthwork.
- I. Section 02250 Trenching, Pipe Embedment and Backfill.
- J. Section 02930 Seeding.
- K. Section 02931 Sodding.
- L. Section 02949 Tree Protection, Removal and Replacement.

## 1.04 CODES AND STANDARDS

A. The publications listed below form a part of this specification to the extent referenced. The most recent version of the publications are referred to within the text by the basic designation only.

B. The City of Kansas City, Missouri Department of Public Works Construction and Material Specifications (http://kcmo.gov/publicworks/design-construction-standards/):

TECH TO DITE AGOOD	g .: 2200 P :
KCMO PW 2200*	Section 2200, Paving.
KCMO PW 2202	Subsection 2202, Untreated Compacted Aggregate.
KCMO PW 2204	Subsection 2204, Prime and Tack Coat.
KCMO PW 2209	Subsection 2209, Curbing.
KCMO PW 2211	Subsection 2211, Smoothness.
KCMO PW 2301	Subsection Section 2301, Incidental Construction, Standard.
	Sidewalks, Sidewalk Ramps, Driveways and Bicycle/Pedestrian
	Paths.
KCMO PW 2302	Subsection 2302 Asphalt Sidewalks, Driveways and
	Bicycle/Pedestrian Paths.
KCMO PW 2306	Subsection 2306 Pavement Markings.

C. The City of Kansas City, Missouri Department of Public Works Standard Drawings (http://kcmo.gov/publicworks/standard-drawings/):

KCMO PW C*	Standard Drawing Number C, Curbs.
KCMO PW D-1	Standard Drawing Number D-1, Driveway Entrances.
KCMO PW D-2	Standard Drawing Number D-2, Reconstructed Driveways.
KCMO PW D-US	Standard Drawing Number D-US, Driveway Unimproved
	Streets.
KCMO PW SR-1	Standard Drawing Number SR-1, Street Cut Restoration.

D. The City of Kansas City, Missouri Parks and Recreation Department (https://kcparks.org/services/parks-planning-and-design-services/):

KCMO PR CR*	Standard Detail Number CR, Rollback Curb and Gutter.
KCMO PR DC	Standard Detail Number DC, Commercial Driveway.
KCMO PR DR	Standard Detail Number DR, Residential Driveway.
KCMO PR SC	Standard Detail Number SC, Commercial Sidewalk.
KCMO PR SR	Standard Detail Number SR, Residential Sidewalk.
KCMO PR ARA	Standard Detail Number ARA, ADA Curb Ramp-Type A.
KCMO PR ARB	Standard Detail Number ARB, ADA Curb Ramp-Type B.
KCMO PR C	Standard Detail Number C, Curb.
KCMO PR CG	Standard Detail Number CG, Curb and Gutter.
KCMO PR CJ	Standard Detail Number CJ, Concrete Joint.

<sup>\*</sup>Abbreviation used within this specification section to distinguish between the standards of the Public Works Department (PW) and the Parks and Recreation Department (PR).

E. American Society for Testing and Materials (ASTM):

ASTM D 422	Standard Test Method for Particle-Size Analysis of Soils, grain- size, hydrometer analysis, hygroscopic moisture, particle-size,
	sieve analysis.
ASTM C 309	Standard Specification for Liquid Membrane-Forming
	Compounds for Curing Concrete.
<b>ASTM A 615</b>	Standard Specification for Deformed and Plain Carbon-Steel
	Bars for Concrete Reinforcement.
<b>ASTM D 977</b>	Standard Specification for Emulsified Asphalt.
<b>ASTM D 2397</b>	Standard Specification for Cationic Emulsified Asphalt.

ASTM D 2027 Standard Specification for Cutback Asphalt (Medium-Curing

Type).

ASTM D 2028 Standard Specification for Cutback Asphalt (Rapid Curing

Type).

ASTM E11 Standard Specification for Woven Wire Test Sieve Cloth and

Test Sieves.

ASTM D448 Standard Classification for Sizes of Aggregate for Road and

Bridge Construction.

ASTM C131 Standard Test Method for Resistance to Degradation of Small-

Size Coarse Aggregate by Abrasion and Impact in the Los

Angeles Machine.

F. Missouri Department of Transportation:

MoDOT Missouri Standard Specifications for Highway Construction

(https://www.modot.org/missouri-standard-specifications-

highway-construction).

## 1.05 DEFINITIONS

A. Established Lawn: An Unpaved Area of soil-covered land planted with grasses which are maintained at a height of 5 inches or less. Established lawns include, but are not limited to, grassed areas associated with residential lots, businesses, parks, cemeteries, etc.

- B. Improved Street: A paved, public street, or portion thereof, that incorporates a curb and a gutter.
- C. Paved Areas: Areas for which the final surfacing will be street pavement, shoulders, driveways, parking lots, curbs, gutters, sidewalks, gravel roads, or other surface construction or structures.
- D. Site: Lands or areas indicated in the Contract Documents as being furnished by the City upon which the Work is to be performed, including rights-of-way and easements for access thereto, and such other lands furnished by the City which are designated for the use of the Contractor, or as defined in Section 00700 General Conditions.
- E. Unpaved Areas: Areas for which the final surfacing will not be a Paved Area.
- F. Unimproved Street: A public street, or portion thereof, that does not incorporate a curb and gutter.

#### 1.06 INFORMATION PROVIDED BY THE CITY

A. As provided in the Contract Documents.

## 1.07 SUBMITTALS

- A. Submit as specified in Section 01300 Submittals.
- B. Shop Drawings:
  - 1. Submit as required by the contract documents.
- C. Product Data:
  - 1. Submit as required by the contract documents.
- D. Samples:
  - 1. Submit as required by the contract documents.

## E. Other Submittals:

- 1. The Contractor's Restoration Plan and Schedule adhering to all requirements of the contract documents.
- 2. All applicable Department of Public Works standard specifications used to complete the Work.

- 3. All applicable Department of Public Works standard details used to complete the Work.
- 4. All applicable Parks and Recreation Department standard details used to complete the Work.

## 1.08 QUALITY ASSURANCE

- A. The Contractor is responsible for the quality assurance and quality control of the Work.
- B. All areas disturbed by the Contractor's operations shall be restored in accordance with the contract documents, applicable permits and as directed by the City/Design Professional.
- C. All Work shall be performed by a Contractor, with a proven record of performance for the required restoration work. The Contractor shall submit the following:
  - 1. The materials to be used to restore the surface.

## 1.09 PRODUCT DELIVERY, STORAGE AND HANDLING

- A. Delivery of materials shall be in manufacturer's original unopened and undamaged packages. They shall be clearly marked to identify brand name, contents and order number on each package. Packages showing indication of damage that may affect condition of contents are not acceptable.
- B. Storage of material shall provide protective cover from damage and stored at temperatures in accordance with manufacturer's recommendation. Materials shall be staked or stored in accordance with manufacturer's recommendations.

#### 1.10 RESTORATION SCHEDULE

- A. Project milestones and restoration schedule criteria shall be as specified in the following sections:
  - 1. Section 00800 Supplemental Conditions.
  - 2. Section 01015 Specific Project Requirements.
- B. The specified milestone and/or restoration schedule criteria shall be incorporated in the project schedule as required by Section 01320 Construction Progress Documentation.

## 1.11 PROPERTY-SPECIFIC RESTORATION

A. Easements provided by the City for the construction of the Work may include property-specific restoration requirements. These requirements are noted on the Contract Drawings or included in Section 01015 – Specific Project Requirements.

#### PART 2 - PRODUCTS

#### 2.01 INCIDENTAL CONCRETE CONSTRUCTION

- A. Incidental concrete construction includes curbs, gutters, sidewalks, sidewalk ramps, ADA ramps, driveways, bicycle/pedestrian paths and other Work indicated in the Contract Documents.
- B. Parks and Recreation Department Standards: Incidental concrete surface restoration for Work having jurisdiction of the City of Kansas City, Missouri Parks and Recreation Department shall comply with the standards listed in paragraph CODES AND STANDARDS. All materials and construction standards are noted on the standard details.
- C. Public Works Department Standards: All materials and construction for incidental concrete surface restoration for Work having jurisdiction of the City of Kansas City, Missouri Public shall comply with the standards listed in paragraph CODES AND STANDARDS:
  - 1. Sidewalks: KCMO PW 2301.
  - 2. Sidewalk ramps: KCMO PW 2301.

- 3. Driveways: KCMO PW 2301.
- 4. Bicycle/pedestrian paths: KCMO PW 2301.
- 5. Curbs: KCMO PW 2209.
- 6. Curb and gutters: KCMO PW 2209.

# 2.02 GRANULAR SUBBASE MATERIAL

A. Granular subbase material for incidental concrete construction shall conform to the requirements of Section 02200-Earthwork.

#### 2.03 INCIDENTAL ASPHALT CONSTRUCTION

- A. Incidental asphalt work includes, but is not limited to, the construction of asphaltic concrete sidewalks, driveways, bicycle/pedestrian ramps and other Work indicated in the Contract Documents.
- B. Materials and construction for incidental asphalt surface restoration shall comply with the standards listed in paragraph CODES AND STANDARDS, KCMO PW 2302.

## 2.04 PAVEMENT

- A. Restoration of pavements shall include, but is not limited to, streets, parking lots, alleys, and other areas subject to traffic and other Work indicated in the Contract Documents.
- B. All materials and construction shall comply with the standards listed in paragraph CODES AND STANDARDS, KCMO PW 2200 and KCMO PW SR-1.
- C. Pavement shall be restored with the type of material existing prior to the Work unless otherwise noted in the Contract Documents.

#### 2.05 PAVEMENT MARKINGS

- A. Materials and construction for incidental asphalt surface restoration shall comply with the standards listed in paragraph CODES AND STANDARDS, KCMO PW 2306.
- B. Paragraph Method of Measurement shall not apply.
- C. Paragraph Basis of Payment shall not apply.

## 2.06 AGGREGATE FOR SURFACING

A. Aggregate for surfacing shall meet the requirements of Section 02200-Earthwork, paragraph GRANULAR FILL MATERIAL.

## 2.07 SEEDING SODDING

A. Seeding shall conform to Section 02930 – Seeding.

#### 2.08 SODDING

A. Sodding shall conform to Section 02931 – Sodding.

## PART 3 - EXECUTION

#### 3.01 GENERAL

A. The Contractor shall restore all permanent type pavements, sidewalks, driveways, curbs, gutters, and surface structures, lawns, landscaped areas, and other land covers that are removed or disturbed as a result of construction operations (unless otherwise requested in writing by the property owner).

#### 3.02 FINAL GRADING

- A. Final grading shall conform to Section 02200 Earthwork, paragraph FINAL GRADING AND PLACEMENT OF TOPSOIL.
- B. Finish grade the area to lines and grades which existed prior to the area being disturbed, with special attention directed to proper surface drainage, and the refilling of settled excavations with earth or fill compacted to the appropriate densities required.
- C. Eroded areas and areas having inadequate drainage, as indicated by ponding of water, shall be filled
- D. Ruts, deep tracks, dead furrows, and ridges shall be eliminated.
- E. The area shall be smoothed by raking and/or dragging.
- F. Before placing topsoil, remove and dispose of excess gravel to the satisfaction of the City. Leave no stones larger than 1 inch on the surface.
- G. Flower and vegetable gardens in existence prior to this project shall have the separately stored topsoil restored unless otherwise requested in writing by the property owner.
- H. Cultivated areas shall be left in tillable condition; compacted areas shall be plowed or cultivated to loosen and aerate the soil.

#### 3.03 AGGREGATE SURFACING

A. Unless otherwise indicated on the Drawings, gravel surfaces shall be restored with a minimum 6 inches of compacted aggregate,

#### 3.04 ESTABLISHMENT OF TURF

## A. Sodding

- 1. Sodding shall be conducted in accordance with Section 02931 Sodding.
- 2. Unless otherwise specified in Section 01015 Specific Project Requirements or on the Drawings, all unpaved areas that are established lawns prior to construction that are disturbed by construction shall be sodded (temporary seeding as approved by the City/Design Professional).
- 3. If the Contract Documents do not identify the type of sod to be placed, then the sod type shall be the same as the type removed or damaged as part of the Work, or as directed by the City's representative (unless otherwise requested in writing by the property owner).
- 4. Section 02931 Sodding provides specification for the following sod types
  - (a) Fescue Turf:
    - (i) Type 1 Sod Turf Type Tall Fescue.
    - (ii) Type 2 Sod Kentucky Blue Grass and Turf Type Tall Fescue.
  - (b) Bermuda Turf: Type 3 Sod Bermuda Grass.
  - (c) Zoysia Turf: Type 4 Zoysia Grass.

#### B. Seeding:

1. Seeding shall be conducted in accordance with Section 02930 – Seeding.

#### C. Maintenance:

- 1. The Contractor shall be responsible for maintaining all turfed areas disturbed by construction activities.
- 2. Maintenance Period: The Contractor shall maintain turfed areas until all of the following conditions have been met:
  - (a) The turf, including repairs, has been established as defined herein.
  - (b) The turf meets the requirements of paragraph ACCEPTABLE CONDITIONS to the satisfaction of the City.
  - (c) The minimum establishment period for all new turf, including repairs has passed.
  - (d) The Contractor shall be responsible for maintenance of turfed areas until establishment.

- (e) If specified in Section 01015 Specific Project Requirements, the Contractor has provided notification in accordance with paragraph NOTIFICATION OF PROPERTY OWNERS.
- (f) As approved by the City in accordance with paragraph EARLY RELINQUISHMENT OF MAINTENANCE RESPONSIBILITIES.
- 3. All turfed areas shall be kept in a healthy growing condition by watering, weeding, mowing, trimming, edging, repairs, etc.
- 4. Watering and Water Usage:
  - (a) Promptly after seeding or sodding, wet the area thoroughly. Watering shall continue so as to keep all areas moist as needed to promote healthy growth.
  - (b) Water used in this work shall be furnished by the Contractor and shall be suitable for irrigation and free from ingredients harmful to plant life.
  - (c) All watering equipment required for the work shall be furnished by the Contractor.
  - (d) Water may be taken from adjacent fire hydrants or public water lines only through metered and backflow protected hydrant connections permitted and issued by the City.

## 5. Mowing:

- (a) All turfed areas within the limits of the Site shall be moved with approved moving equipment to a height of 3 inches whenever the average height of vegetation becomes 5 inches.
- (b) Grass clippings shall be bagged with the mowing processes and clippings shall be disposed of off-site.

#### D. Establishment Period:

- 1. The establishment period for turfed areas shall be no less than 30 calendar days from the time of planting or last time of repair.
- 2. The Contractor may not request the Final Inspection (as specified in Section 00700 General Conditions, Article 14) until all turfed areas have completed the minimum establishment period.

## E. Acceptable Conditions:

- 1. Turfed areas will be acceptable when grasses are growing, are in good condition, and no area more than 20 percent of the total areas is bare; of which no single area shall be more than 1-foot square in area. Any bare area larger than this will not be acceptable and shall be re-seeded or re-sodded (as applicable) at no additional cost to the City.
- 2. For sodded areas, the grass shall be sufficiently rooted so that that sod pads cannot be lifted from the sod bed.

## F. Early Relinquishment of Maintenance Responsibilities:

- The Contractor may request in writing the early acceptance of turfed areas and a return of maintenance responsibilities to the property owner prior to the end of the maintenance period.
- 2. Limitations on Acceptance of Turf:
  - (a) Acceptance of this request is at the sole discretion of the City.
  - (b) Acceptance of the turf for the purposes of transferring maintenance responsibilities does not constitute acceptance of the Work as a whole, Substantial Completion, Partial Utilization, or a Final Inspection as define in Section 00700 General Conditions and modified in Section 00800 Supplementary Conditions.
- 3. Before the request is made, the following conditions must be met:
  - (a) The turf, including repairs, has been established.
  - (b) The minimum establishment period has passed for the turf, including repairs.
  - (c) Work has substantially been completed within the area, and no other construction activities are anticipated that will disturb or damage the turf.

- (d) The Contractor has demobilized all labor and equipment from the area.
- (e) All construction materials have been removed from the area.
- 4. The Contractor shall submit a written request to the City indicating the area of the Site for which turf maintenance responsibilities are to be transferred to the property owners.
- 5. The Contractor shall schedule and inspection with the City and /or their representative to determine if the turfed areas are acceptable as specified above.
- 6. If the all turf within the defined area is acceptable, then the City will provide written notification to the Contractor documenting acceptance.
- 7. After acceptance of the request for relinquishment of maintenance, the Contractor shall perform the following:
  - (a) Within 5 working days of acceptance, document the condition of the turfed areas in accordance with Section 01322 – Photographic and Video Documentation. Photographic documentation of conditions shall be conducted at no additional cost to the City.
  - (b) Notify all affected property owners in accordance with paragraph NOTIFICATION OF PROPERTY OWNERS.
  - (c) Provide written notification to the City that all affected property owners have been notified of the relinquishment of maintenance responsibilities.
- 8. After all the requirements listed above have been meet, then the City will consider maintenance responsibility of the identified turfed areas to be transferred to the respective property owners.
- G. Notification of Property Owners: In accordance with Section 01581 Public Communications, the Contractor shall notify all affected property owners that the Work on their property has been completed, that turf has been established and that maintenance of the turfed area is now the property owner's responsibility.

## 3.05 TREES, BUSHES AND PLANTS: PROTECTION AND REPLACEMENT

#### A. Protection:

- 1. The protection of trees, bushes and plants shall be done in accordance with Section 02949 Tree Protection, Removal and Replacement.
- B. Transplanting shall be done in accordance with Section 02949:
  - 1. Existing trees, bushes, and hedges which cannot be tied back or trimmed to prevent damage and require removal because of the proposed construction shall be transplanted with a tree spade or replaced.
  - 2. Tree removal shall include the removal of stump and roots as specified in Section 02949.
  - 3. Transplanting shall be at the location directed by the City/Design Professional or as applicable by the Parks and recreation Department.
  - 4. After digging the plants, properly store them until they can be transplanted.
- C. Pruning or Replacement:
  - 1. Pruning or replacement of trees shall be done in accordance with Section 02949 Tree Protection, Removal and Replacement.
  - 2. Replacement plants shall not be delivered until they can be planted.
- D. Plant during the proper seasons. Do not plant in frozen soil or during unfavorable weather conditions. Dig tree pits of such size as to provide ample space for the entire root system, as the tree comes from the nursery, without crowding or bending the roots. The pits shall be 12 inches wider than the ball diameter, have vertical sides, and be six inches deeper than the thickness of the ball. Thoroughly loosen the soil in the bottom of the pit by spading to a depth of six inches. Dig holes immediately before planting. Dispose of soil earth dug from the tree pits off the project site.

#### 3.06 STREET CUT RESTORATION

- A. All pavement restoration work in streets shall conform to KCMO PW SR-1 with the following exceptions:
  - 1. Pipe bedding material and installation shall conform to Section 02250 Trenching, Pipe Embedment and Backfill.
  - 2. Backfill material and installation shall conform to Section 02250 Trenching, Pipe Embedment and Backfill.
  - 3. With respect to DETAIL 1 ASPHALT PAVEMENT SURFACE (SR-1, page 1 of 3), the Contractor may pour the Portland cement concrete cap to finish grade. If poured to finish grade, the Contractor shall mill the top of the Portland cement concrete cap a uniform 2 inches ensuring a 2" vertical profile at edge prior to installing the 2" Patch (Type-5-01).

## B. Smoothness:

- 1. The finish of the pavement surface shall be substantially free from waves or irregularities and shall be true to the established crown and grade.
- 2. The final surface of pavement will comply with KCMO PW 2211.
- 3. Testing for smoothness shall be conducted as directed by the City/Design Professional.
- 4. Measurements for smoothness shall be pass or fail at the sole discretion of the City or their representative. No pay adjustments will be considered.
- C. Provide a straight joint between the existing and new surface per KCMO PW SR-1. All joints shall be at right angles. Diagonal cutting of pavement is prohibited.
- D. Unless the top 2" will be milled, cure and protect all exposed concrete installed under this contract in accordance with the referenced standard.
- E. Unless additives are used to accelerate curing, concrete shall achieve 70% of maximum strength before allowing traffic or construction equipment on the concrete (as proven by cylinder breaks).

## 3.07 CONCRETE SIDEWALKS, TRAILS, DRIVEWAY APPROACHES, AND RAMPS

- A. Remove concrete to the nearest joint. Removal of partial squares shall not be allowed.
- B. Saw-cut existing sidewalks at construction joints. Patching existing sidewalk squares damaged during construction activities shall not be allowed.
- C. Construct in accordance with all applicable KCMO Public Works and Parks and Recreation Standards.
- D. Minimum concrete thickness for residential sidewalks, trails, driveway approaches, ADA ramps, etc. shall be in accordance with the applicable KCMO Public Works or Parks and Recreation Standard.
- E. All concrete shall be constructed on a minimum of 4 inches of compacted granular sub-base material.
- F. Where sidewalks are constructed across aggregate driveways, increase the thickness to a minimum of six inches across the width of the driveway.
- G. At locations where sidewalks intersect with streets and sidewalk restoration is required, the Contractor shall construct sidewalk ramps in accordance with KCMO PW 2301.

#### 3.08 CONCRETE CURB AND GUTTER

- A. Curb and Gutter dimensions and cross sections shall conform to existing installations. Construct new curbs and gutter in accordance with KCMO PW C.
- B. Expansion joints with dowels shall be placed where the new curb abuts existing curb and as required by KCMO PW C.

#### 3.09 DRIVEWAY ENTRANCE/APPROACH RESTORATION

- A. Driveways shall be restored to a width matching preconstruction conditions, as indicated on the Drawings, or as indicated Section 01015 Specific Project Requirements.
- B. Subgrades for driveway entrance restoration shall be in accordance with Section 02200 Earthwork, paragraph BACKFILL AND COMPACTION.
- C. The Contractor shall provide full driveway flare/approach replacement if any of the following conditions are met:
  - 1. The Work requires removal of a portion of the driveway which includes the driveway flare/approach.
  - 2. The Contractor damages the driveway flare/approach.
  - 3. As indicated on the Drawings.
  - 4. As specified in Section 01015 Specific Project Requirements.
- D. The Contractor may remove the drive approach and driveway pavement within the right-of-way and/or easements necessary to facilitate the Work.
- E. The limits of restorations beyond disturbed areas shall be as follows:
  - 1. To the Nearest Joint: The Contractor shall restore paved driveway surfaces from the street pavement to the nearest existing driveway joint.
    - (a) The Contractor shall saw cut the full depth of pavement to be removed.
    - (b) In no case shall the joint created by saw cutting be less than 3 feet from an existing joint. Adjust the location of the saw cut accordingly.
- F. Driveway Entrance Replacement Standards: Driveways entrances that abut improved streets shall be reconstructed in accordance with the following standards:
  - 1. Public Works Department Standards:
    - (a) KCMO PW D-1.
    - (b) KCMO PW D-2.
    - (c) Construction shall be in accordance with KCMO PW 2301.
  - 2. Parks and Recreation Department Standards:
    - (a) KCMO PR DC.
    - (b) KCMO PR DR.
    - (c) Construction shall be in accordance with KCMO PW 2301.
  - 3. Asphalt Driveway Entrances Abutting Unimproved Streets: Asphalt driveway entrances that abut unimproved streets shall be reconstructed in accordance with the following standards:
    - (a) KCMO PW D-US.
    - (b) Construction shall be in accordance with KCMO PW 2302.
  - 4. Concrete Driveways abutting Unimproved Street: Concrete driveway entrances that abut unimproved streets shall be reconstructed in accordance with the following standards:
    - (a) KCMO PW D-US, except that the material for construction shall be concrete.
    - (b) Construction shall be in accordance with KCMO PW 2301.
    - (c) The concrete thickness shall be a minimum of 6 inches.
    - (d) Expansion and contraction joints shall conform to the details shown on KCMO PW D-1.
    - (e) New joints shall match existing joint patterns (finished the same as existing), but shall be spaced at a maximum distance of 10 feet in both directions (≤ 100 square feet).

## 3.10 DRIVEWAY PATCHING

- A. Driveway patching will be allowed if any of the following conditions are met:
  - 1. The Work does not require the removal of the driveway flare.
  - 2. The Contractor does not damage the driveway flare/approach.

- 3. As indicated on the Drawings.
- 4. As specified in Section 01015 Specific Project Requirements.
- 5. As requested in writing from the City.
- B. The Contractor may remove and replace a portion of the driveway necessary to facilitate the Work and the existing driveway flare may remain. Pavement shall be removed and replaced in accordance with the following:
  - 1. To the Nearest Joint:
    - (a) The Contractor shall remove and replace damaged driveway surfaces from the joint of the driveway flare/approach to the nearest joint of the driveway.
      - i. If the nearest joint is beyond the right-of-way or easement, the Contractor may saw cut the driveway if permitted by the City/Design Professional. In no case shall the joint created by saw cutting be less than 3 feet from an existing joint.
  - 2. The Contractor shall saw cut the full depth of pavement to be removed.
- C. Subgrades for driveway patching shall be in accordance with Section 02200 Earthwork, paragraph BACKFILL AND COMPACTION.
- D. The Contractor shall replace all paved surfaces damaged or removed for the Work.
- E. Concrete Driveways:
  - 1. Construction shall be in accordance with KCMO PW 2301.
  - 2. The thickness of the concrete shall be the same as the pavement removed or 6 inches; whichever is greater.
- F. Asphalt Driveways:
  - 1. Construction shall be in accordance with KCMO PW 2302.
  - 2. The thickness of the concrete shall be the same as the pavement removed or 6 inches; whichever is greater.

## 3.11 ASPHALTIC CONCRETE PAVEMENT

- A. Construction of asphaltic concrete pavement shall conform to KCMO PW 2200.
- B. The limits of asphaltic concrete replacement shall be noted on the Drawings.
- C. Applicable details for asphaltic concrete pavement reconstruction shall be as indicated on the Drawings or Section 01015 Specific Project Requirements.

#### 3.12 PORTLAND CEMENT CONCRETE PAVEMENT

- A. Construction of Portland Cement Concrete pavement shall be in accordance with KCMO PW 2200. The limits of asphalt concrete replacement shall be noted on the Drawings.
- B. The limits of Portland Cement Concrete pavement replacement shall be as indicated on the Drawings.
- C. Applicable details for Portland Cement Concrete pavement reconstruction shall be as indicated on the Drawings or Section 01015 Specific Project Requirements.

## 3.13 SUBSTANTIAL COMPLETION/ACHIEVEMENT OF FULL OPERATION

A. When the Contractor considers the Work ready for its intended use, the Contractor shall notify the City in accordance with Section 00700 – General Conditions, Article 14 – Payments to the Contractor and Completion.

#### 3.14 CLEANUP

A. Cleanup operations shall be conducted in accordance with Section 01566 – Cleanup Operations.

# 3.15 SAFETY SIGNS, BARRICADES, LIGHTS AND PROJECT SIGNS

- A. Maintain adequate safety signs, barricades and lights until final restoration is completed.
- B. The Contractor shall install and maintain all project signs for the duration of the Work.

## 3.16 MAIL BOXES

A. Mail boxes shall be maintained through the duration of the project in accordance with Section 01000 – General Project Requirements, paragraph MAIL BOXES.

**END OF SECTION** 

#### SECTION 02620 – DUCTILE IRON PIPE FOR SEWERS

## PART 1 - GENERAL

#### 1.01 SUMMARY

- A. This section covers materials and installation of pipe, fittings and relevant appurtenances associated with the installation of ductile iron pipe sewers. This section applies to all sewer mains 54 inches in diameter and smaller. This section also applies when diameters larger than 54 inches is specified for the project.
- B. This section also includes Shop Coatings, Linings, Bolts, Nuts, Polyethylene Encasement and other Protective Coatings.

#### 1.02 SPECIFICATION MODIFICATIONS

A. It is understood that throughout this section these Specifications may be modified by appropriate items in Section 01015 – Specific Project Requirements or as otherwise indicated on the Contract Drawings.

#### 1.03 RELATED SECTIONS

- A. Section 01000 General Project Requirements.
- B. Section 01015 Specific Project Requirements.
- C. Section 01300 Submittals.
- D. Section 02200 Earthwork.
- E. Section 02250 Trenching, Pipe Embedment and Backfill.
- F. Section 02669 Thrust Restraints.

#### 1.04 CODES AND STANDARDS

- A. The publications listed below form a part of this specification to the extent referenced. The publications are referred to within the text by the basic designation only.
- B. American Society for Testing and Materials (ASTM):

ASTM A276 Standard Specification for Stainless Steel Bars and Shapes ASTM A307 Standard Specification for Carbon Steel Bolts and Studs,

60,000 psi Tensile

ASTM A746 Standard Specification for Ductile Iron Gravity Sewer

Pipe

ASTM D4976 Standard Specification for Polyethylene Tubing.

C. American National Standards Institute (ANSI):

ANSI B18.2.2 Nuts for General Applications: Machine Screw Nuts,

Hex, Square, Hex Flange, and Coupling Nuts (Inch

Series).

D. American Water Works Associations (AWWA):

AWWA C105/ANSI A21.5 Polyethylene Encasement for Ductile Iron Piping

AWWA C110/ANSI A21.10 Gray-Iron and Ductile Iron Fittings

AWWA C111/ANSI A21.11 Rubber-Gasket Joints for Cast Iron and Ductile Iron

Pressure Pipe and Fittings

AWWA C115/ANSI A21.15 Flanged Ductile-Iron Pipe with Ductile Iron or Gray Iron

Thread

AWWA C150/ANSI A21.50 Standard for the Thickness Design of Ductile Iron Pipe

AWWA C151/ANSI A21.51 Ductile Iron Pipe Centrifugally Cast for Water AWWA C153/ANSI A21.53 Ductile-Iron Compact Fittings, 3 in. through 24 in.

210 1 20

02620 – 1 of 9 Revised 1/22/21 Kansas City, Missouri Water Services Department Standard Specification AWWA C203 Standards for Steel Pipe

AWWA C550 Protective Epoxy Interior Coatings for Valves and

**Hydrants** 

AWWA C600 Installation of Ductile Iron Water Mains and their

Appurtenances.

E. International Organization for Standardization (ISO):

ISO 8179-1 Ductile Iron Pipes, Fitting, Accessories and their Joints –

Zinc-Bases Coating – Part 1: Metallic Zinc with Finishing

Layer.

## 1.05 INFORMATION PROVIDED BY THE CITY

A. As provided in the Contract Documents.

#### 1.06 SUBMITTALS

A. Submit as specified in Section 01300 – Submittals.

- B. Shop Drawings:
  - 1. Submit shop drawings and project data (laying schedule) for piping work showing pipe and fitting sizes, valve locations, joint details; and hydrant locations.
- C. Product Data:
  - 1. Pipe Data. In accordance with paragraph QUALITY ASSURANCE.
  - 2. Test Data. In accordance with paragraph QUALITY ASSURANCE.
  - 3. Polyethylene Encasement.
  - 4. Push On Joints.
  - 5. Mechanical Joints.
  - 6. Flanged Joints.
  - 7. Appurtenances:
    - (a) Tie rods.
    - (b) Couplings.
  - 8. Interior Coatings.
  - 9. Exterior Coatings.
  - 10. Bolts and Nuts.
  - 11. Polyethylene Encasement.
- D. Other Submittals:
  - 1. Manufacturer's Experience. In accordance with paragraph QUALITY ASSURANCE.

## 1.07 QUALITY ASSURANCE

- A. Follow provisions of AWWA C600.
- B. Manufacturer's Experience. The manufacturer shall be a company specializing in manufacturing the Products specified in this section with minimum three years documented experience. Submit manufacturer's experience in accordance with paragraph SUBMITTALS.
- C. Mark rejected or defective materials and remove them from the work site.
- D. The Contractor shall submit to the City written evidence of the following:
  - 1. Pipe Product Data. That the pipe furnished under this specification is in conformance with the material and mechanical requirements specified herein.
  - 2. Test Data. Certified copies of independent laboratory test results or mill test results from the pipe supplier may be considered evidence of compliance provided such tests are performed in accordance with the appropriate ASTM or AWWA testing standards by experienced, competent personnel. Pipe manufacturer's test results shall be stamped by a licensed Professional Engineer (PE) employed by the pipe manufacturer. In case of doubt

- as to the accuracy or adequacy of mill tests, the City may require that the Contractor furnish test reports from an independent testing laboratory on samples of pipe materials.
- E. The City will inspect all pipe, fittings, and accessories delivered to the site for damage, cleanliness, and conformance to the specifications. No damaged, broken, cracked, deformed, mishandled, imperfectly coated, defective pipe or fittings shall be used. At the sole discretion of the City and at no additional cost to the City, items that are not acceptable shall either be repaired or completely removed from the site.

#### 1.08 PRODUCT DELIVERY, STORAGE AND HANDLING

- A. Follow the provisions for the delivery, storage, protection and handling products to and at site provided in Section 01000 General Project Requirements, paragraph PRODUCT DELIVERY, STORAGE AND HANDLING.
- B. Pipe, fittings, and accessories shall be handled in a manner that will ensure installation in a sound, undamaged condition. Equipment, tools, and methods used in unloading, reloading, hauling, and laying pipe and fittings shall be such that the pipe, pipe coating, and fittings are not damaged. Hooks shall not be used.
- C. Under no circumstances shall pipe or accessories be dropped or dumped.
- D. Pipe and fittings shall not be moved by inserting anything into pipe ends.
- E. Pipe and fittings on which the lining has been damaged shall be replaced at no additional cost to the City.
- F. Where the damaged areas are small and readily accessible, the lining may be permitted to be repaired in accordance with the lining manufacturer's recommendations at no additional cost to the City.

## 1.09 ADDITIONAL COMPLIANCE SUBMITTALS

A. Additional requirements for compliance submittals will be found in Section 01015 – Specific Project Requirements.

#### PART 2 - PRODUCTS

#### 2.01 DUCTILE IRON PIPE

- A. Ductile iron pipe shall be designed and manufactured in accordance with AWWA C151/A21.51.
- B. All pipe shall be manufactured from at least 90% recycled ferrous scrap material.
- C. Pipe Thickness:
  - 1. Pipe thickness shall be in accordance with AWWA C150/ANSI A21.50. The following minimum thickness shall apply:
    - (a) Pipe 4 inches through 12 inches in diameter: Class 52.
    - (b) Pipe 16 inches through 54 inches diameter: Class 54.
  - 2. Pipe thickness classifications shall be as noted on the Drawings.
- D. Exterior Coating:
  - 1. The exterior of ductile iron pipe (not including fittings) shall be coated with a layer of arc-sprayed zinc conforming to ISO 8179-1.
  - 2. The mass of the zinc applied shall be  $200 \text{ g/m}^2$  of pipe surface area.
  - 3. A finishing layer topcoat shall be applied to the zinc.
  - 4. The mean dry film thickness of the finishing layer shall not be less than 3 mils with a local minimum not less than 2 mils.
  - 5. The manufacturer shall clearly mark the outside of each pipe indicating the pipe has been coated in accordance with these specifications.

- E. Interior Coating/Lining:
  - 1. All pipe shall be lined with TNEMEC Series 431 Perma-Sheild ® PL.

#### 2.02 PUSH ON JOINTS

- A. Pipe joints shall be of the push-on type unless otherwise specified or as shown on the Drawings.
- B. Joints shall conform to ANSI/AWWA C111/A21.11.
- C. Gaskets shall be neoprene or synthetic rubber. Gaskets shall be certified as suitable for wastewater use. Natural rubber will not be acceptable.
- D. Restrained Joints. See Section 02669 Thrust Restraints.

## 2.03 TESTING

- A. All pipe shall be tested and documented per AWWA C151 and paragraph 1.07 D.2 defined herein
- B. All pipe 30" and larger shall also be hydrostatically tested to 75% of the yield strength of the metal based on the nominal thickness of the pipe.

#### 2.04 FITTINGS

- A. All fittings shall be made of Ductile Iron and manufactured according to AWWA C110/ANSI A21.10 or AWWA C153/ANSI A21.53.
- B. Fitting joints shall be Mechanical Joint (MJ), Flange Joint (FLG), or Push-On Joint, per AWWA C111/ANSI A21.11. All MJ glands shall be ductile iron. Fittings shall have distinctly cast upon them, the pressure rating and the letters "DI" or "Ductile". FLG Fittings shall be used only for aboveground installations.
- C. Flanged Joints: Shall be provided with full-face gaskets and shall meet the requirements of AWWA C115/ANSI A21.15.
- D. The exterior of fittings shall be coated with a layer of arc-sprayed zinc conforming to ISO 8179-1 or a zinc-rich primer conforming to ISO 8179-2. A finishing layer topcoat shall be applied to the zinc.
- E. All fittings shall be interior coated/lined with TNEMEC Series 431 Perma-Sheild ® PL.

## 2.05 GLANDS AND OTHER APPURTENANCES

- A. All glands shall have a polyester triglycidyl isocyanurate (TGIC) powder coating or an approved equal applied for corrosion protection. See also Section 02669 Thrust Restraints.
- B. Tie Rods shall be ASTM A276, Type 304 or Type 316 Stainless Steel.
- C. Couplings (when approved for use by the City) shall be:
  - 1. Dresser "Style 38".
  - 2. Smith-Blair "441 or 411 Flexible Coupling"; without pipe stop.
  - 3. Bolted compression type couplings shall be manufactured of epoxy coated steel or ductile iron specifically for use with ductile iron pipe.

## 2.06 TEE-BOLTS AND NUTS

- A. Tee-Bolts shall be manufactured with high-strength, low-alloy steel in accordance with AWWA C111 and ASTM A307, with chamfered or rounded ends projecting 1/4 to 1/2 inch from surface.
- B. Nuts shall be hexagonal manufactured in accordance with ASTM A307 and ANSI B18.2.2.
- C. Provide ceramic-filled, baked-on, fluorocarbon resin coating for tee-bolts and nuts.
- D. Include factory-applied lubricant that produces a low coefficient of friction for the ease of installation.

## 2.07 MARKINGS

A. Markings shall be legibly cast in the pipe or painted thereon with waterproof paint.

## 2.08 POLYETHYLENE ENCASEMENT

- A. Polyethylene encasement materials shall be in accordance with ASTM D4976 and AWWA C105/ANSI A21.5.
- B. The Contractor may use either Linear Low Density (LLD), High Density Cross Laminated (HDCL) or V-Bio<sup>®</sup> Enhanced Polyethylene film with the minimum properties indicated in Table 1 below:

Table 1. Minimum Requirements for Polyethylene Encasement			
Item	LLD	HDCL	V-Bio®
Thickness, mil	12	4	8
Tensile Strength, psi	4,400	6,300	3,600
Elongation, percent	1,000	100	700
Dielectric Strength, v/mil	1,900	800	800
Tear Resistance, gf	4,400	250	2,550
Impact Resistance, g	1,100	800	600

C. Polyethylene encasement shall be provided in tubes. Sheeting is not allowed. The minimum tube size for each pipe diameter shall be in accordance with Table 2.

Table 2. Polyethylene Flat Tube Width (inches)

Nominal Pipe Diameter (inches)	Push-on Bell & Spigot Joints	Mechanical Joints
4	14	16
6	17	20
8	21	24
10	25	27
12	29	30
14	33	34
16	37	37
18	41	41
20	45	45
24	53	53
30	67	67
36	81	81
42	81	81

Table 2. Polyethylene Flat Tube Width (inches)

Nominal Pipe Diameter (inches)	Push-on Bell & Spigot Joints	Mechanical Joints
48	95	95
54	108	108

- D. Color: The color of polyethylene encasement shall be green.
- E. Adhesive Tape: Adhesive tape shall be a general purpose adhesive tape 1-inch wide and approximately 8 mils thick, such as Scotch Tape No. 50, Polyken No. 900, Tape coat CT or approved equal (duct tape is not allowed).
- F. Sheeting is permitted for use on point repairs under 12 foot in length. All point repairs 12 foot and longer shall use tubing.

#### PART 3 - EXECUTION

#### 3.01 INSPECTION

- A. Pipe and fittings shall be carefully examined for cracks and other defects immediately before installation.
- B. Spigot ends shall be examined with particular care since they are vulnerable to damage from handling.
- C. All defective, damaged, or unsound pipe or fittings shall be rejected and marked as such and removed from the Site.

## 3.02 PREPARATION

## A. Cutting Pipe:

- 1. Cutting shall be done in a neat manner without damage to the pipe or the cement lining. Cuts shall be smooth, straight, and at right angles to the pipe axis.
- 2. After cutting, the end of the pipe shall be dressed with a file to remove all roughness and sharp corners.
- 3. Cutting of pipe with a torch will not be permitted.

#### B. Cleaning:

- 1. The interior of all pipe and fittings shall be thoroughly cleaned of foreign matter before being installed and shall be kept clean until the work has been accepted.
- 2. Surfaces shall be wire brushed, if necessary, wiped clean, and kept clean until jointing is completed.

## 3.03 LAYING PIPE

- A. Runs intended to be straight shall be laid straight.
- B. Deflections from a straight line or grade shall not exceed the maximum joint deflections for full length pipe as stipulated in AWWA C600. Shorter pipe sections or special bends shall be installed where the alignment or grade requires them.
- C. Pipe shall be protected from lateral displacement by pipe embedment material installed as specified in Section 02250 Trenching, Pipe Embedment and Backfill.
- D. Under no circumstances shall the pipe be laid in water; and no pipe shall be laid in unsuitable trench conditions.

- E. Pipe shall be laid with the bell ends facing the direction of laying except when reverse laying is specifically authorized by the City.
- F. Whenever pipe laying is stopped, the open end of the line shall be sealed with a watertight plug that will prevent groundwater and other debris from entering the pipe.
- G. No pipe length less than 18 inches in length shall be used.

## 3.04 MECHANICAL JOINTS

- A. After proper joint cleaning, the gasket and gland shall be in position on the spigot before shoving the pipe to its final position. Center the entering spigot so that the gland or follower ring is parallel to the face of the connecting bell.
- B. Joint shall be shoved "home" and the gland properly positioned with respect to the connecting bell with the connecting pipes in as nearly perfect alignment as practicable.
- C. The bolts shall be slightly and uniformly tightened.
- D. Deflection may be made after the bolts are tightened.
- E. Coat the gasket with a lubricant supplied by the pipe manufacturer and all surfaces of the bell, spigot, and gland that will come in contact with the gasket at any time during assembly.
- F. Gasket shall be carefully pushed into position and evenly seated in the bell. The gland shall be shoved into place against the gasket, the bolts inserted, and the nuts tightened with the fingers until snug. Final tightening of the bolts shall be done with a ratchet torque wrench.
- G. Partially tighten the bottom bolt, then the top bolts, alternately either side, and finally the remaining bolts, alternately tightening bolts 180 degrees apart. This cycle is then to be repeated until all bolts are tightened to the torque specified by the manufacturer:

```
5/8" bolts --- 40 to 60-foot pounds 3/4" bolts --- 60 to 90-foot pounds
```

H. If sealing is not maintained at the torque specified, the joint shall be disassembled, thoroughly cleaned, and reassembled. Overstressing of bolts to compensate for poor installation practice will not be permitted.

#### 3.05 PUSH-ON JOINTS

- A. Wipe the gasket seat clean with a cloth and position in place. Coat the gasket with a lubricant supplied by the pipe manufacturer. Apply to all of the inner surface of the gasket that will come into contact with the entering pipe.
- B. Clean the plain end of the pipe and apply a thin film of lubricant to the outside of the plain end of the pipe and its beveled edge. Align the plain end of the pipe with the bell of the pipe to which it is to be joined. The joint deflection angle should not exceed the recommended maximum of the manufacturer.
- C. Bring the plain end of the pipe in contact with the gasket and exert sufficient force on the entering pipe so that its plain end compresses the gasket and makes contact with the base of the socket of the bell. This force can be applied by means of a jack type tool, backhoe, or other methods approved by the City.

## 3.06 FLANGED JOINTS

- A. When bolting, care shall be taken to provide uniform gasket compression and prevent unnecessary stress on the flanges. Flange shall be free to move in any direction while the flange bolts are being tightened. Bolts shall be tightened gradually and at a uniform rate to provide uniform gasket compression.
- B. Use full-face gaskets only.

#### 3.07 RESTRAINED JOINTS

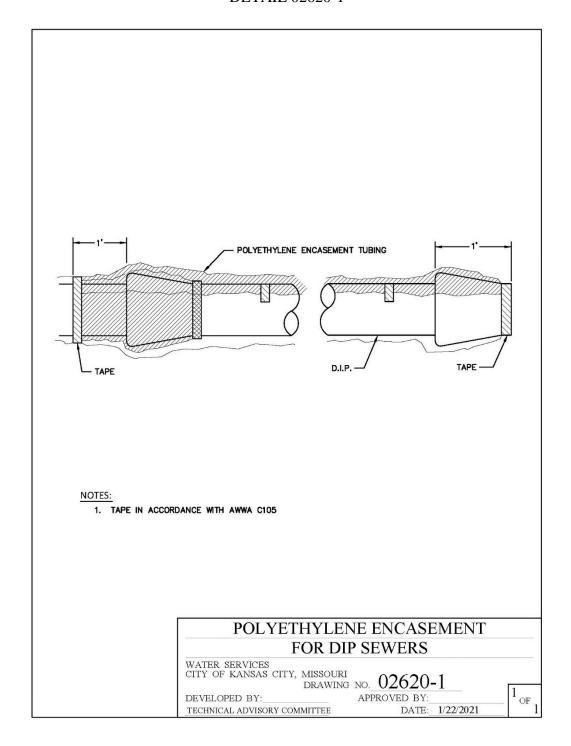
- A. Restrained joints shall be installed in accordance with the pipe manufacturer's recommendations.
- B. All joints within utility casings shall be restrained joints.

## 3.08 POLYETHYLENE ENCASEMENT

- A. Polyethylene encasement shall be installed on all ductile iron pipe, fittings and appurtenances. The polyethylene shall be installed in a manner to prevent contact between the pipe, fittings, and the surrounding embedment.
- B. The polyethylene encasement shall be installed as shown on the Construction Detail No. 02620-1 and as follows:
  - 1. Polyethylene encasement tubing shall be approximately two (2) feet longer than the length of the pipe section to provide a one (1) foot of overlap on each adjacent pipe section
  - 2. Repair rips, punctures, or other damages to the polyethylene encasement with adhesive tape or with a short length of polyethylene tube cut open, wrapped around the pipe, and secured with adhesive tape as directed by the City.
- C. Bolted Connections: All bolted connection shall by protected by 2 layers of polyethylene encasement. A minimum of 6 inches of overlap is required on each side of the connection.
- D. Pipe-Shaped Appurtenances: Bends, reducers, offsets, and other pipe-shaped appurtenances shall be covered with polyethylene in the same manner as the pipe.
- E. Odd-Shaped Appurtenances:
  - 1. Valves, tees, crosses, and other odd-shaped pieces that cannot practically be wrapped in a tube shall be wrapped with a flat sheet or split length of polyethylene encasement tube.
  - 2. The sheet shall be passed under the appurtenance and brought up around the body.
  - 3. Seams shall be made by bringing the edges together, folding over twice, and taping down.
  - 4. Tape polyethylene encasement securely in place at overlaps, valve tops and all other penetrations.
- F. Lifting devices shall not be placed over polyethylene.
- G. Polyethylene shall be protected from exposure to weather or damage at all times.
- H. Openings in Encasement:
  - 1. Openings for branches or other appurtenances shall be made by making an x-shaped cut in the polyethylene and temporarily folding the film back.
  - 2. After the appurtenance is installed, tape the slack securely to the appurtenance and repair the cut as well as any other damaged areas in the polyethylene with tape.
  - 3. The new appurtenance shall be wrapped.
- I. Junctions between Wrapped and Unwrapped Pipe:
  - 1. Where polyethylene wrapped pipe joins an existing pipe which is not wrapped, extend the polyethylene tube to cover the unwrapped pipe a distance of at least three feet.
  - 2. Secure the end with three circumferential turns of tape.

DETAIL 02620-1 ON NEXT PAGE

## **DETAIL 02620-1**



# **END OF SECTION**

## SECTION 02624 – POLYVINYL CHLORIDE (PVC) GRAVITY SEWER PIPE

## PART 1 - GENERAL

#### 1.01 SUMMARY

- A. This section covers all work, materials and testing for the installation of PVC gravity sewer pipe by the open-cut method as shown on the Drawings and in conformity with these specifications. All pipelines shall be constructed to proper line and grade as shown on the Drawings and shall result in an unobstructed, smooth and uniform conduit.
- B. This section does not cover PVC pipe associated with pipe bursting. See Section 02580 Pipe Bursting for Gravity Sewers.

#### 1.02 SPECIFICATION MODIFICATIONS

A. It is understood that throughout this section these Specifications may be modified by appropriate items in Section 01015 – Specific Project Requirements or as otherwise indicated on the Drawings.

## 1.03 RELATED SECTIONS

- A. Section 01015 Specific Project Requirements.
- B. Section 01300 Submittals.
- C. Section 02250 Trenching, Pipe Embedment and Backfill.
- D. Section 02580 Pipe Bursting for Gravity Sewers.
- E. Section 02702 Sewer Pipe and Manhole Testing.

#### 1.04 CODES AND STANDARDS

- A. The publications listed below form a part of this specification to the extent referenced. The publications are referred to within the text by the basic designation only.
- B. American Society for Testing and Materials (ASTM):
  - 1. D2321 Standard Practice for Underground Installation of Thermoplastic Pipe for Sewers and Other Gravity-Flow Applications.
  - 2. D2412 Standard Test Method for Determination of External Loading Characteristics of Plastic Pipe by Parallel-Plate Loading.
  - 3. D3034 Standard Specification for Type PSM Poly (Vinyl Chloride) (PVC) Sewer Pipe and Fittings.
  - 4. D3212 Standard Specification for Joints for Drain and Sewer Plastic Pipes Using Flexible Elastomeric Seals.
  - 5. F477 Standard Specification for Elastomeric Seals (Gaskets) for Joining Plastic Pipe.
  - 6. F679 Standard Specification for Type PSM Poly Vinyl Chloride (PVC).

#### 1.05 SUBMITTALS

- A. Submit as specified in Section 01300 Submittals.
- B. Shop Drawings and Laying Schedule as required by City/Design Professional.
- C. Product Data:
  - 1. Submit manufacturer's product data for all pipe, fittings and accessories to be used
  - 2. Manufacturer's report of the test results.

3. A manufacturer's certification shall be submitted indicating that the pipe and fittings were manufactured, sampled, tested and inspected in accordance with this specification and meet the minimum requirements. Each certification furnished shall be signed by an authorized agent of the manufacturer.

## 1.06 QUALITY ASSURANCE

A. The Contractor is responsible for the quality assurance and quality control of the Work.

#### B. Manufacturer:

- 1. Certification of the minimum experience requirements. A minimum of five (5) years' experience in the design, manufacture and commercial supplying of the size and type of piping and fittings specified for the project.
- 2. Inspection and testing shall be performed by the Manufacturer's quality control personnel in conformance with all applicable standards. Testing may be witnessed by City, Design Professional or approved independent testing laboratory. The Contractor shall provide certified test reports indicating that materials conform to these specifications.

#### 1.07 PRODUCT DELIVERY, STORAGE AND HANDLING

- A. Inspect all materials delivered to the site for damage. Damaged pipe shall be replaced at no additional cost to the City.
- B. Store materials (piping, jointing materials, rubber gaskets, etc...) with the minimum amount of handling possible. Store materials on site in enclosures or under protective coverings out of direct sunlight. Do not store materials directly on the ground.
- C. Keep the interior of pipes and fittings free of dirt and debris.
- D. Handle pipe, fittings and other accessories in such manner as to ensure delivery to the trench in a sound, undamaged condition. Hand carry, use slings or other approved devices designed to protect the pipe (do not drag pipe) when moving the materials.

#### PART 2 - PRODUCTS

# 2.01 REQUIREMENTS

- 1. Furnish pipe materials, joint types, sizes and strength classes as indicated and specified by the contract documents. The pipe shall be made of PVC plastic having a cell classification of 12454 or 12364 as defined in ASTM D1784.
- 2. Higher strengths Materials: may be furnished at the Contractor's option at no additional cost to the City.

# 2.02 PIPE, FITTINGS, JOINTS, COATINGS

- A. Pipes and fittings eight (8) inches through fifteen (15) inches in diameter shall conform to ASTM D3034 except as otherwise specified herein.
  - 1. The minimum pipe wall thickness shall be as shown in Table 1 unless a thicker wall is noted in the contract documents.
  - 2. Color for pipe and fittings shall be green.
  - 3. Furnish maximum pipe length normally produced by the manufacturer. Fittings, closures and specials shall be as specified in the contract documents.
  - 4. All pipe shall have an integral bell and spigot joint.

5. Joints shall conform to ASTM D3212. Joints shall be push-on type only with the bell-end grooved to receive a gasket.

Table 1. Minimum Pipe Wall Thickness for Pipes 8 inches through 15 inches in Diameter

Depth of Pipe Cover (feet)	Pipe SDR
Less than or equal to 15 feet	26
15 to 30 feet	21
Greater than 30 feet	PVC pipe is not allowed

- 6. PVC pipe shall contain the markings required by ASTM D3034.
- 7. The spigot end of the pipe shall be marked with a reference line to facilitate assembly and installation inspection.
- 8. Elastomeric seals (gaskets) shall conform to ASTM F477. Natural rubber gaskets shall not be used.
- 9. Fittings (tee or wye connections) suitable for four (4) inch and six (6) inch sanitary service lines shall be bell-end with a minimum wall thickness conforming to SDR 26 unless a thicker wall is noted in the contract documents.
- 10. A special design is required for sanitary service connections 8 inches and larger. Special designs shall conform to the contract documents.
- 11. Saddle connections are not be allowed for sanitary sewer service lines.
- B. Pipes and fittings eighteen (18) inches through (60) inches in diameter shall conform to ASTM F679 except as otherwise specified in the contract documents.
  - 1. Furnish maximum pipe length normally produced by the manufacturer. Fittings, closures and specials shall be as specified in the contract documents.
  - 2. Pipe shall have an integral bell and spigot joint to form a water tight seal.
  - 3. Pipe shall have a minimum wall thickness conforming to ASTM F679 (PS115) unless a thicker wall is noted in the contract documents.
  - 4. Joints shall conform to ASTM D3212. Joints shall be push-on type only with the bell-end grooved to receive a gasket.
  - 5. Elastomeric seals (gaskets) shall conform to ASTM F477. Natural rubber gaskets shall not be used.
  - 6. The minimum wall thickness of the fittings shall be the same as the minimum wall thickness of the equivalent size of the pipe for the project, specified in ASTM F679 or as otherwise specified in the contract documents, whichever is greater.
  - 7. The minimum pipe stiffness shall be as specified in ASTM F679 (PS115) when tested at 5% deflection in accordance with Test method D2412.

#### PART 3 - EXECUTION

## 3.01 HANDLING

- A. Pipe and accessories shall be handled in a manner that will ensure their finished installation keeps the materials in a sound, undamaged condition. Equipment, tools and methods used in loading, unloading, hauling and laying the pipe and fittings shall be such that the material is not damaged.
- B. Pipe shall be handled in such a manner that no weight, including the weight of the pipe itself, will bear on or be supported by the spigot end or bell end at any time. Pipe and fittings which have been damaged to any degree will not be accepted and shall be removed from the project site.

# 3.02 TRENCHING AND BACKFILL.

A. Trenching, backfill, compaction and other efforts related to earthwork shall conform to Section 02250 – Trenching, Pipe Embedment and Backfill.

#### 3.03 PIPE INSTALLATION

- A. Install pipe and fittings in accordance with the requirements of ASTM D2321 for laying and joining pipe and fittings.
- B. Inspect each pipe and fitting before and after installation; replace those found damaged or defective and remove from the trench and site.
- C. Provide proper equipment and tools for lowering sections of pipe into the trench.
- D. Lay pipe with the bell ends in the upgrade direction (bells ahead). Adjust spigots in the bells to give a uniform space all around. Blocking or wedging between bells and spigots is not allowed. Replace the pipe or fitting with one of the proper dimensions to allow uniform space for the proper installation of the joint.
- E. At the end of each work day, temporarily seal the open ends of the pipe with a manufacturer's watertight plug or cap.
- F. Provide batter boards not more than 25 feet apart in trenches for checking and ensuring that pipe invert elevations are as indicated in the contract documents. A laser beam may be used in lieu of batter boards for the same purpose.
- G. Pipe shall be protected from lateral displacement by means of granular bedding material as provided in Section 02250 Trenching, Pipe Embedment and Backfill.
- H. Under no circumstances shall pipe be laid in water and no pipe shall be laid in unsuitable weather conditions or unsuitable trench conditions.
- I. When the pipe is jointed in the trench, the main shall form a true and smooth line. Pipe shall not be trimmed except for closures. Pipe not providing a good fit shall be removed and replaced.

## 3.04 ALIGNMENT AND GRADE

- A. All pipe shall be laid straight and true between changes in alignment and at a uniform grade between the changes in grade.
- B. All lines shall be laid so that each section between manholes will fully lamp.
- C. Pipe shall be aligned and constructed to the line and grade as shown on the Drawings.

#### 3.05 JOINTING

A. All instructions and recommendations of the pipe manufacturer, relative to gasket installation and other jointing operations, shall be observed and followed by the Contractor. All joint surfaces shall be heavily lubricated with a vegetable soap solution immediately before the joint is completed.

#### 3.06 CUTTING PIPE

- A. Cutting of the pipe shall be done in a neat manner without damage to the pipe.
- B. All cutting of pipe shall be done with a mechanical pipe cutter of an approved type by the manufacturer; except in locations where the use of mechanical cutters would be impracticable. Existing pipe may be cut with diamond point chisels, saws or other tools which will cut the pipe without damaging the pipe by impact or shock.
- C. Pipe cuts shall be smooth, straight and at right angles to the pipe axis.

#### 3.07 CLEANING

- A. The interior of all pipe shall be cleaned of all foreign matter before being installed and shall be kept clean until the work has been accepted. All lumps, blisters and excess coating shall be removed from the exterior surface of the spigot and the interior surface of the bell. Such surfaces shall be brushed, wiped clean, dry and free from dirt, oil and grease before placing the spigot in the bell. All joint contact surfaces shall be kept clean until the jointing is complete.
- B. Every precaution shall be taken to prevent foreign material from entering the pipe while it is being installed. No debris, tools, clothing or other materials shall be placed or left in the pipe.
- C. Whenever pipe laying is stopped at the end of the work day, the open end(s) of the line shall be sealed with a watertight plug or cap. Whenever a tie-in to the existing collection system is being made, plugs shall be installed to prevent groundwater and debris from entering the collection system and removed just prior to installing the closure.

## 3.08 FIELD QUALITY CONTROL

A. All pipelines shall be tested in accordance with Section 02702 - Sewer Pipe and Manhole Testing.

**END OF SECTION** 

# SECTION 02702 – TESTING REQUIREMENTS FOR SANITARY SEWER: MAINS AND MANHOLES

## PART 1 - GENERAL

#### 1.01 SUMMARY

A. This section covers the testing of all sewer mains and manholes. The Contractor shall provide all materials, labor and equipment to complete the testing requirements in accordance with this section. All costs pertaining to testing shall be included in the lump sum bid.

#### 1.02 SPECIFICATION MODIFICATIONS

A. It is understood that throughout this section, these Specifications may be modified by appropriate items in Section 01015 – Specific Project Requirements or as otherwise indicated on the Contract Drawings.

## 1.03 RELATED SECTIONS

- A. Section 01015 Specific Project Requirements.
- B. Section 01300 Submittals.
- C. Section 02687 Laser Profiling of Sewer Mains.
- D. Section 03362 Manhole Rehabilitation.
- E. Section 03370 Sanitary Sewer Manhole Construction.
- F. Section 05010 Sanitary Sewer Manhole Castings.

## 1.04 OUALITY ASSURANCE

A. The Contractor is responsible for the quality assurance and quality control of the Work.

## 1.05 INFORMATION PROVIDED BY THE CITY

A. As provided in the Contract Documents.

## 1.06 CODES and STANDARDS

- A. The publications listed below form a part of this specification to the extent referenced. The publications are referred to within the text by the basic designation only. The version of the codes and standards in effect at the time of the Notice to Bidders shall be used, except as noted on the Drawings or in the Specific Project Requirements section of these specifications.
- B. American Society for Testing and Materials (ASTM):

ASTM C828 – Low-Pressure Air Testing of Vitrified Clay Pipe Lines.

ASTM C969 – Standard Practice for Infiltration and Exfiltration Acceptance Testing of Installed Precast Concrete Pipe Sewer Lines.

ASTM C1244 – Standard Test Method for Concrete Sewer Manholes by the Negative Air Pressure (Vacuum) Test.

ASTM F1417 – Installation Acceptance of Plastic Gravity Sewer Lines Using Low-Pressure Air

C. American Water Works Association (AWWA):

AWWA C600 – Installation of Ductile-Iron Water Mains and Their Appurtenances.

## 1.07 CONTRACTOR SUBMITTALS

- A. Submit the following in accordance with Section 01300 Submittals:
  - 1. Testing plan, procedures and schedule.
  - 2. Testing equipment.

#### PART 2 - PRODUCTS

Not Used.

#### PART 3 – EXECUTION

#### 3.01 GENERAL

- A. The City/Design Professional must witness the pressure and leakage test for it to be a valid test
- B. All sewer main joints and all manholes shall be watertight and free from leaks.
- C. There is zero allowable leakage. All defects causing infiltration/exfiltration shall be corrected at no additional cost to the City.

#### 3.02 SAFETY

A. All work shall be performed in accordance with applicable Occupational Safety and Health Administration (OSHA) standards.

## 3.03 SEWER PIPE ALIGNMENT AND GRADE TESTING

- A. The alignment, grade and visible defects shall be checked as follows:
  - 1. Prior to inspection, the Contractor shall clean and flush the sewer main with clear water to remove excess mortar, joint sealant, dirt, debris etc.
  - 2. All sewer mains shall be mandrel tested to determine ovality, the presence of any misaligned, displaced, or broken pipes and other defects.
  - 3. All defects shall be corrected prior to conducting the pressure and leakage test.

# 3.04 PRESSURE AND LEAKAGE TEST FOR INFILTRATION/EXFILTRATION

- A. Sewer pipe infiltration/exfiltration testing:
  - 1. There shall be zero leakage on the infiltration/exfiltration test.
  - 2. The Contractor shall perform hydrostatic or air pressure tests on all sewers before acceptance by the City. The Contractor shall provide all materials, labor and equipment required including, but not limited to, the following: water, necessary piping connections, test equipment, water meter, pressure gauges, bulkheads, and fittings required for hydrostatic or air pressure testing.
  - 3. Pressure and leakage testing for Infiltration/Exfiltration testing shall be conducted. Where evidence of infiltration/exfiltration is discovered by the Contractor or by the City/Design Professional, the Contractor shall repair or replace the defective reach of pipeline at no additional cost to the City. Following repair of the pipeline, the Contractor shall re-test and make additional repairs until zero infiltration/exfiltration is achieved.

- 4. Pressure and leakage testing for Infiltration/Exfiltration shall be performed by the Contractor using the methods as set forth below. The required testing shall be successfully performed on carrier conduits prior to filling the void between the casing and the carrier conduits with sand or the sealing of the ends of the casing conduits.
  - a. Air Testing of Gravity Systems:
    - (1) Each section of gravity pipeline between manholes and/or structures after backfill shall be tested as outlined below.
    - (2) Contractor shall furnish all materials, labor and equipment required including necessary piping connection, test pumping equipment, pressure gauges, bulkheads, regulator to avoid over pressurization, and all miscellaneous items required.
    - (3) The pipe plug for introducing air to the sewer line shall be equipped with two taps. One tap will be used to introduce air into the line being tested through suitable valves and fittings, so that the input air may be regulated. The second tap will be fitted with valves and fittings to accept a pressure test gauge indicating internal pressure in the sewer pipe. Additional valve and fitting will be incorporated on the tap used to check internal pressure so that a second test gauge may be attached to the internal pressure tap. The pressure test gauge valve may also be used to indicate loss of air pressure due to leaks in the sewer line.
    - (4) The pressure test gauge shall meet the following minimum specifications:

Size (diameter) 4-1/2 inches Pressure Range 0-15 psi

Figure Intervals 1 psi increments

Minor Subdivisions 0.05 psi

Pressure Tube

Accuracy

H-0.25% of maximum scale

White coated aluminum with

black lettering, 270degree arc and mirror edge.

Pipe Connection Male 1/2 inch N.P.T.

Calibration data will be supplied with all pressure test gauges. Certification of pressure test gauge will be required from the gauge manufacturer. This certification and calibration data will be available to the City/Design Professional whenever air tests are performed.

(5) Plug ends of line and cap or plug all connections to withstand internal pressure. One of the plugs provided must have two taps for connecting equipment. After connecting air control equipment to the air hose, monitor air pressure so that internal pressure does not exceed 5.0 psig. After reaching 4.0 psig, throttle the air supply to maintain between 4.0 and 3.5 psig for at least two (2) minutes in order to allow equilibrium between air temperature and pipe walls. During this time, check all plugs to detect any leakage. If plugs are found to leak, bleed off air, tighten plugs, and again begin supplying air. After temperature has stabilized, the pressure is allowed to decrease to 3.5 psig. At 3.5 psig, begin timing to determine the time required for pressure to drop to 2.5 psig. If the time, in seconds, for the air pressure to decrease from 3.5 psig to 2.5 psig is greater than that shown in the table below, the pipe shall be presumed free of defects.

Minimum Test Times in Plastic Pipe

Pipe	Minimum	Length for	Time for
Diameter	Time	Minimum	Longer Length
(in)	(min:secc)	Time (ft)	(sec)
4	3:46	597	.380 L
6	5:40	398	.854 L
8	7:34	298	1.520 L
10	9:26	239	2.374 L
12	11:20	199	3.418 L
15	14:10	159	5.342 L
18	17:00	133	7.692 L
21	19:50	114	10.470 L
24	22:40	99	13.674 L
27	25:30	88	17.306 L
30	28:20	80	21.366 L
33	31:10	72	25.852 L
36	34:00	66	30.768 L
42	39:48	57	41.883 L
48	45:34	50	54.705 L
54	51:02	44	69.236L
60	56:40	40	85.476L

# L = Total Length

If air test fails to meet above requirements, repeat test as necessary after all leaks and defects have been repaired and backfilled.

Before the manhole vacuum test is performed and in areas where ground water is known to exist, install a one-half inch diameter capped pipe nipple, approximately 10" long, through manhole wall above one of the sewer lines entering the manhole. This shall be done at the time the sewer is installed. Immediately prior to the performance of the line acceptance test, ground water level shall be determined by removing pipe cap, blowing air through pipe nipple into the ground so as to clear it, and then connecting a clear plastic tube to pipe nipple. The hose shall be held vertically and a measurement of height in feet of water shall be taken after the water stops rising in this plastic tube. The height in feet shall be divided by 2.3 to establish the pounds of pressure that will be added to all readings. If the air pressure required for the test is greater than 9 psig, the air test method will not be allowed. Instead, an infiltration test shall performed by the Contractor.

(6) If Polyvinyl Chloride (PVC) gravity sewer pipe is used it shall be air-tested in accordance with the requirements of ASTM F-1417.

- b. Hydrostatic Tests for Pressure Systems (Sewer Force Mains):
  - (1) Conformance Procedure: The Contractor shall perform hydrostatic pressure and leakage tests for all sewer force mains. The test shall conform to AWWA C600 procedures except as modified herein. There shall be zero leakage/drop in pressure.
  - (2) Sectionalizing: Test in segments between sectionalizing valves, between a sectionalizing valve and a test plug, or between test plugs. Contractor shall furnish and install test plugs at no additional cost to the City, including all anchors, braces, and other devices to withstand hydrostatic pressure on plugs. Contractor shall be responsible for any damage to public or private property caused by failure of plugs. Limit fill rate of line to available venting capacity. Fill rate shall be regulated to limit velocity in lines when flowing full to not more than 0.05 to 1.0 fps.
  - (3) Pressure and Leakage Test: Conduct at 1.5 times the maximum operating pressure, but not less than 100 psi, for a minimum of two hours:

 $L = (0.0000075 \text{ SD(P)}^{1/2})/2 \text{ where}$ 

L = 2 hour allowable make-up water (gallons)

S = length of pipe tested (ft.)

D = nominal pipe diameter (in)

P = test pressure (psig)

#### 3.05 SEWER PIPE DEFLECTION TESTING

- A. The mandrel testing shall be conducted again thirty days after final trench backfill.
- B. The mandrel device shall be cylindrical in shape and constructed with nine (9) evenly spaced arms or prongs. Mandrels with fewer arms will be rejected as not sufficiently accurate. The rigid mandrel shall have an outside diameter (O.D.) equal to 95 percent of the inside diameter (I.D.) of the pipe. The inside diameter of the pipe, for the purpose of determining the outside diameter of the mandrel, shall be the average outside diameter minus two minimum wall thicknesses for O.D. controlled pipe and the average inside diameter for I.D. controlled pipe. Dimensions shall be per appropriate standard. The "D" mandrel dimension shall carry a tolerance of + or 0.01 inch. Allowances for pipe wall thickness tolerances or ovality (from heat, shipping, poor production, etc.) shall not be deducted from the "D" dimension but shall be counted in as a part of the five (5) percent or lesser deflection allowance. Contact length (L) shall be measured between points of contact on the mandrel arm. The length shall not be less than twelve inches.
- C. The mandrel shall be hand-pulled by the Contractor through all flexible sewer lines. Any sections of sewer not passing the mandrel test shall be uncovered and the Contractor, at no additional cost to the City, shall repair or replace the sewer to the satisfaction of the Engineer. These repaired segments shall be re-tested by the Contractor.
- D. Following a successful thirty day mandrel test, all sewer mains shall be Laser Profiled, see SECTION 02687.

# 3.06 MANHOLE TESTING

A. All new manholes and fully rehabilitated manholes with pipe end seals installed shall be tested for infiltration/exfiltration by vacuum testing. All vacuum testing shall be performed in the presence of the City/Design Professional. Notification by the Contractor to the City/Design Professional shall be made 5 days in advance of testing. All visible defects and leaks shall be repaired by the Contractor prior to testing and then again during the warranty period.

02702 - 5 of 6 Revised 07/31/20

- B. Vacuum testing is required on all new manholes and fully rehabilitated manholes with a main line diameter of less than 42 inches.
- C. Prior to payment for new manholes and fully rehabilitated manholes rehabilitation, the manholes shall pass the vacuum test as identified in this specification.
- D. The initial vacuum test on new manholes or structure shall be conducted prior to backfilling. Vacuum testing after backfilling should be performed only after a successful non-backfill test has been completed. The Contractor shall not vacuum test backfilled manholes in the presence of ground water. All pipes entering the manhole shall be plugged at least eight (8) inches into the sewer pipe. The plug must be inflated at a location beyond the manhole/pipe gasket.
  - (1) All plugs shall be adequately braced to prevent the plug or pipe from being dislodged and drawn into the manhole.
  - (2) A vacuum of at least 10-1/2 inches of mercury shall be drawn on the manhole. The valve on the vacuum line to the manhole shall be shut and the vacuum line disconnected. The vacuum line valve shall be opened and the vacuum adjusted to 10 inches of mercury.
  - (3) The pressure gauge shall be liquid filled having a 3.5 inch diameter face with a reading from zero to 30 inches of mercury. The test equipment shall be capable of having two gauges connected. The gauge supplied with the test equipment shall match the reading of a gauge furnished by the City/Design Professional.
  - (4) The time for the vacuum reading to drop from 10 inches of mercury to 9 inches of mercury shall not be less than the following values for the manhole to be considered as passing the vacuum test:

Manhole	Time in
Depth	Minutes
10 feet or	2
less	
10.1 to 15	2.5
feet	
15.1 to 25	3
feet	

(5) If a manhole fails the vacuum test, the manhole shall be repaired with a City approved product and re-tested. This procedure shall be continued until all defects have been repaired and the manhole successfully passes the vacuum test.

#### 3.07 WARRANTY

A. The Contractor shall warranty all work during the Performance and Maintenance period. All defects including infiltration/exfiltration found during the warranty period shall be corrected immediately at no additional cost to the City.

## END OF SECTION

### **SECTION 02930 - SEEDING**

#### PART 1 - GENERAL

## 1.01 SUMMARY

- A. This section covers the operations necessary to produce grass covered areas for restoration and erosion control. The Contractor shall provide all materials, labor and equipment to complete the seeding work in accordance with this section. All costs pertaining to supply, delivery, storage, site preparation, seeding, fertilization, mulching, watering, protection, seeding repair and maintenance during the establishment period shall be included in the lump sum bid.
- B. The Contractor shall sod all yards and green spaces unless the owner of the property gives written permission to seed instead of sod. Written permissions shall be made part of the project documentation included at the end of the project.

#### 1.02 DESCRIPTION

A. All areas disturbed by construction operations shall be seeded unless otherwise specified in the contract documents to be sodded. For areas requiring sod, see Section 02931 – Sodding. Seeded areas include, but is not limited to, areas of cut and fill, trenching, temporary roads, staging areas, storage areas and site specific green spaces. The sequence of work for seeding shall be cleaning the area, adding topsoil, application of fertilizer, tilling and removing rocks, seeding, covering, firming and the application of mulch. All seeded areas shall be mulched with straw or wood cellulose fiber and watered until grass has been established.

## 1.03 SPECIFICATION MODIFICATIONS

A. It is understood that throughout this section, these Specifications may be modified by appropriate items in Section 01015 – Specific Project Requirements or as otherwise indicated on the Contract Drawings.

# 1.04 RELATED SECTIONS

- A. Section 01000 General Project Requirements.
- B. Section 01015 Specific Project Requirements.
- C. Section 01300 Submittals.
- D. Section 02200 Earthwork.
- E. Section 02575 Surface Restoration.
- F. Section 02931 Sodding.

## 1.05 OUALITY ASSURANCE

A. The Contractor is responsible for the quality assurance and quality control of the Work. The Work shall be performed by a contractor with a proven record of performance for similar restoration and erosion control work.

#### 1.06 INFORMATION PROVIDED BY THE CITY

A. As provided in the Contract Documents.

## 1.07 CONTRACTOR SUBMITTALS

- A. The Contractor shall submit to the City/Design Professional for review and approval, in accordance with Section 01300 Submittals, all specifications and data covering the proposed materials to be used for seeding operations.
- B. Prior to commencing seeding operations, the Contractor shall submit the following to the City/Design Professional for review and approval:
  - 1. Invoices and Analysis Labels. A copy of the supplier's invoices for all seed, mulch and fertilizer which shows the quantity by weight purchased for the project. The label bearing the manufacturer's guaranteed statement of analysis to ensure compliance with the specified requirements for quality and application rates.
  - 2. Turf grass seed certification:
    - a. Certify that each lot of seed has been tested by a testing laboratory certified in seed testing, within 6 months of the date of delivery. Include with the certification:
      - 1. Name and address of laboratory.
      - 2. Date of test.
      - 3. Lot number for each seed specified.
      - 4. Test Results:
        - a. Name.
        - b. Percentages of purity and of germination.
        - c. Weed content and identity for each kind of seed furnished.
  - 3. Mixtures: include proportions of each kind of seed.
  - 4. Certification of sprig type and name.
  - 5. Description of required maintenance activities and activity frequency.

# 1.08 PRODUCT DELIVERY, STORAGE AND HANDLING

- A. Delivery of materials shall be in manufacturer's original unopened and undamaged packages. They shall be clearly marked to identify brand name, contents and order number on each package. Packages showing indication of damage that may affect the condition of contents are not acceptable.
- B. Materials shall be stored in accordance with manufacturer's recommendations. Storage shall provide protective cover from moisture and damage. Materials shall be maintained at the temperature in accordance with manufacturer's recommendation.

#### PART 2 - PRODUCTS

## 2.1 MATERIALS

A. Top soil: The top soil shall be of a quality at least equal to that which exists in areas adjacent to the area to be repaired. Top soil shall be free from weed seeds, tree roots, clumps of clay, stones and other objectionable materials that hinder grading, planting and maintenance operations. See Section 02200 – Earthwork for additional requirements on topsoil.

- B. Mulch: Mulch for application to seed bed areas shall be cereal grain straw or wood cellulose fiber.
  - 1. Straw mulch shall be baled, dry and show no signs of discoloration and mold damage.
    - a. A minimum of 50 percent of weight of the herbage making up the material shall be 10 inches in length or longer.
    - b. Mulch material containing weed seeds and crop seeds is not acceptable.
  - 2. Wood cellulose fiber shall be prepared from virgin wood fibers containing no substance or factor which might inhibit germination or growth of grass seed.
    - a. The fiber shall be dyed an appropriate color to allow visual metering of its application and shall contain a tacking agent either combined with the product or added in the tank when making the slurry.
    - b. Fibers shall have the property of becoming evenly dispersed and suspended when agitated in water.
    - c. When sprayed uniformly on the surface of the soil, the fibers shall form a blotter-like groundcover which readily absorbs water and allows infiltration to the underlying soil.
    - d. Weight specifications from suppliers for all applications, shall refer only to air dry weight of the fiber, at a standard equivalent of 10 percent nominal moisture content.
    - e. The mulch material shall be supplied in packages having a gross weight not in excess of 100 pounds and shall be marked by the manufacturer to show the air dry weight content.
    - f. Suppliers shall certify that laboratory and field testing of their product has been accomplished and that it meets all of the foregoing requirements pertaining to wood cellulose fiber mulch.
  - 3. Exception: Vegetative Type mulch will be the only acceptable type mulch used in areas where Type "C" seed is required, Type "C" seed is specified in paragraph 2.1.E.3 in this Section.
- C. Starter Fertilizer: Fertilizer shall be pelleted or granulated and shall be an approved brand composed of a "Slow Release Nitrogen" fertilizer in the 1-2-1 range, such as 13-25-12 grade, uniform in composition free flowing and suitable for application with approved equipment, delivered to the site in convenient containers, each fully labeled, conforming to the applicable state fertilizer laws, bearing the name, trade mark, or trade name and a warranty of the producer.
- D. Seed: Seed shall be labeled in accordance with U.S. Department of Agriculture Rules and Regulations under the Federal Seed Act and Stated seed laws. Seed shall be furnished in sealed standard containers of the vendor. Each seed container shall bear the name, trade name, or trade mark, warranty of the producer and a certificate of the percentage of the purity and germination of each kind of seed specified. Seed which has become wet, moldy or otherwise damaged in transit or in storage will not be acceptable.
  - 1. Seed shall have a guaranteed germination rate of 95% or greater.

2. Pure Live Seed (PLS) formula: The following formula shall be used to determine PLS for each kind of seed:

PLS (%) = [Purity (percent) x Germination (percent)]/100

- E. The areas and types of seeding to be used shall be specified on the plans. The types of acceptable seed, depending upon the area, is as follows:
  - 1. Type "A" Seed: This seeding mixture will normally be used when seeding is required in areas of established yards, shoulders, slopes in street right-of-way and any other area where a high-type seeding is deemed necessary. The seed shall be sowed at a rate of 10 lbs. PLS per 1000 square feet (436 lbs. PLS per acre). The seed mixture will be 100 percent Turf-Type Tall Fescue composed of an equal mix of three of four compatible species. The mixture shall not include any varieties of the slower growing Turf-Type Tall Fescue "Dwarf". The species shall be one of the following or as approved by the City/Design Professional:

Apache	Arid	Austin
Bonanza	Carefree	Chieftan
Cimmaron	Cochise	Falcon
Guardian	Houndog	Jaguar II
Maverick II	Mustang	Olympic
Phoenix	Rebel II	Rebel 3D
Safari	Shenandoah	Thoroughbred
Titan	Tribute	Vegas

- a. The seed mixture shall also include 100 percent Annual Rye grass to provide a temporary grass stand. The seed shall be sowed at a rate of 10 lbs. PLS per 1000 square feet (436 lbs. per acre) of the Turf-Type Tall Fescue and 2 lbs. PLS per 1000 square feet (87 lbs. per acre) of the Annual Rye.
- 2. Type "B" Seed: This seeding mixture will be used to seed areas outside of street right-of-ways that are not maintained.

Type "B" Seed	Minimum	Rate of Pure Live Seed
	Pure Live Seed	(lbs. per acre)
	(PLS%)	
Alta Fescue or	75	90
Kentucky 31 Fescue		
(Festuca Elatior Var. Arundinces)		
Rye grass	80	50
(Lolium Perenne or L. Multiflorum)		
TOTAL		140

3. Type "C" Seed: This seeding mixture will normally be used in public parks, wild life refuges and other areas where this seeding mixture is deemed necessary. The types of seeding mixtures for different habitats will be as follows:

Planting Habitat	Scientific Name	Common Name	Initial or Permanent Cover	Coverage
Wet Woodland	Elymus virginicus L.	Virginia Wild Rye	P	3 lbs./ac PLS
	Cinna arundinacea L.	Woodreed	P	100 lbs./ac PLS
	Sporobolis heterolepis A. Gray	Prairie Dropseed	I,P	3 lbs./ac PLS
	Elymus canadensis L.	Canada Wild Rye	P	3 lbs./ac PLS
	Festuca octoflora	Six-weeks Fescue	Ι	0.5 lbs./ac PLS
	Triticum aestivum L.	Winter Wheat	I	60 lbs./ac PLS
Planting Habitat	Scientific Name	Common Name	Initial or Permanent Cover	Coverage
Dry Woodland	Elymus canadensis L.	Canada Wild Rye	P	3 lbs./ac PLS
	Elymus virginicius L.	Virginia Wild Rye	Р	3 lbs./ac PLS
	Sporobolis heterolepis A. Gray	Prairie Dropseed	I,P	3 lbs./ac PLS
	Triticum aestivum L.	Winter Wheat	I	60 lbs./ac PLS
Planting Habitat	Scientific Name	Common Name	Initial or Permanent Cover	Coverage
Wet Open	Elymus canadensis L.	Canada Wild Rye	P	3 lbs./ac PLS
	Echinochloa muricata Fern.	Rough Barnyard grass	I,P	2 lbs./ac PLS
	Spartina pectinata	Prairie Cordgrass	Р	200 rhiz./ac
	Leersia oryzoides	Rice Cutgrass	Р	200 rhiz./ac
	Triticum aestivum L.	Winter Wheat	I	60 lbs./ac PLS

- F. Herbicide: Pre-emergent herbicide shall be siduron (Tupersan).
- G. Water: Water used for this work shall be furnished by the Contractor.

## PART 3 - EXECUTION

#### 3.1 SAFETY

A. Perform all work in accordance with applicable Occupational Safety and Health Administration (OSHA) standards.

## 3.2 INSTALLATION

- A. Time and Conditions: The seeding work shall not be started until all earthwork has been completed in accordance with Section 02200 Earthwork. Backfills and fills shall be allowed to settle and the topsoil spread and finish-grading completed before seeding work is started.
- B. Personnel and equipment: All seeding work shall be performed by a contractor having demonstrated experience in seeding on projects of similar size. The work shall be performed by experienced personnel who are familiar with project requirements and are under the supervision of a qualified foreman at all times when the work is in progress.
- C. Equipment: The Contractor shall have access to equipment such as a fertilizer spreader, farm tractor with tilling equipment, grass seed drill or cultipacker type seeder, mulch blower, hydro-mulcher and straight serrated disk for crimping mulch into the soil.
- D. Clearing: Prior to grading and tilling, vegetation that may interfere with operations shall be mowed, grubbed and raked. The collected material shall be removed from the site. The surface shall be cleared of stumps, stones larger than 1 inch, roots, cable, wire, trash and other materials that might hinder the work or subsequent maintenance.
- E. Grading. Established grades, as indicated on the Drawings, shall be maintained in a true and even condition. Eroded areas and areas having inadequate drainage, as indicated by ponding of water, shall be filled. Ruts, deep tracks, dead furrows and ridges shall be eliminated.
- F. Application of Fertilizer: Fertilizer as specified shall be applied within 24 hours prior to the tilling operation. The fertilizer shall be distributed over the entire area to be seeded at the rate of 200 pounds per acre and incorporated into the soil to a depth of at least 4 inches by disking or harrowing methods. Fertilizing rate is equivalent to 2.3 pounds per 500 square feet.
- G. Preparation of Seed Bed: After fertilizer has been applied, the areas to be seeded shall be tilled to a depth of at least 4 inches by disking, plowing, harrowing, or other accepted methods until the soil is well pulverized and smoothed with a weighted spike-tooth harrow, railroad chains, or bridge timber float drag. When a chisel plow is used, the chisels shall be set not more than 10 inches apart and the areas shall be cross or double-tilled. All areas shall be left smooth for ease of mowing. All operations shall be done in a direction parallel to the contour lines on the slope and not uphill or downhill. Areas tilled shall be maintained until seeding and mulching is complete to insure a smooth area with no gullies or depressions.
- H. Application of Seed: Seeding equipment calibration tests shall be made in the presence of the City/Design Professional to determine the equipment setting required to apply the seed at the specified rates. Markers shall be used to ensure that no skips occur between successive passes of the seeder. If unplanted skips and areas are noted after germination and the growth of the grass, the unplanted areas shall be seeded at no additional cost to the Owner. The seed

02930 - 6 of 9 Revised 07/23/20 Kansas City, Missouri Water Services Department Standard Specifications box shall be kept at least half full during seeding operations to ensure even distribution of seed over all the areas seeded.

## I. Hydro-seeding:

- 1. Seed and fertilizer, mixed in proportions as herein specified, can be broadcast in a hydro-mulch with water which forms an emulsion covering the prepared designated areas in a uniform manner.
- 2. Areas to be hydro-seeded shall be fertilized at rates specified earlier. The seed-bed shall be free of any irregularities in the surface resulting from being fertilized, or other operations, and shall be corrected to prevent formation of water pockets.
- 3. Hydro-mulch used shall be a wood fiber mulch with a tackifier, such as Conwit 2000, or approved equivalent. Hydro-mulch shall be applied at a rate of 1500 lbs. per acre.
- 4. Hydro-seeder filling tank should be ½ full of water before adding seed, fertilizer and hydro-mulch components. Begin agitation while adding remaining water so that a uniform mixture is obtained. Seed, fertilizer and hydro-mulch components shall not be added to water more than four (4) hours prior to application.
- 5. Discharge hydro-mulch slurry mix on prepared soil for uniform distribution.
- J. All seeding work shall be done between the dates of February 1 and April 15 for spring planting or August 15 and October 15 for fall planting.
- I. Sowing shall be accomplished by use of an approved mechanical seeder or drill (hand spreader can be used in small areas), making sure that successive seed strips overlap to provide uniform coverage.
- J. The mixtures shall be applied in a crossing pattern of two passes, each applying half of the seed required.
- K. Seed should be drilled to a depth of 1/2 inch.
- L. Sprigs (rhizomes) shall be broadcast evenly and uniformly on the soil surface.
- M. Compaction: Immediately following the completion of seeding operations, the entire area shall be compacted by means of a roller weighing at least 60 but not more than 90 pounds per linear foot of roller or any other method approved by the City/Design Professional.
- N. Application of Herbicide: Following completion of seeding operations, pre-emergent herbicide as specified shall be applied to all seeded areas at the rate of 6 pounds active ingredient per acre.
- O. Mulching: Mulching shall be done within 24 hours following the seeding operation except in the case of wood cellulose type mulch.
- P. Vegetative Type Mulch:
  - 1. Straw mulch shall be spread uniformly in a continuous blanket at a depth of not less than 1-1/2 inches and not more than 2 inches loose measurement (approximately 1-1/2 to 2 tons per acre).
  - 2. Mulch shall be spread by hand or by a blower type mulch spreader.
  - 3. Blower type mulch spreaders shall be adjusted and operated in such a manner as to prevent excessive breakage of the mulch material. If this cannot be accomplished, the mulch shall be spread by hand.
  - 4. Care shall be exercised to ensure that all wire from baled hay is collected as it is removed from the bale.

- 5. Mulching shall be started at the windward side of relatively flat areas, or at the upper part of a steep slope and continued uniformly until the area is covered.
- 6. The mulch shall not be bunched.
- 7. No mulch shall be spread unless it can be anchored on the same day.
- Q. Anchoring Straw Mulch:
  - 1. The straw mulch shall be anchored in the soil to a depth of 2 to 3 inches be a notched disk set straight or a mulch crimping machine.
  - 2. The machine shall be weighted and operated in such a manner to secure the mulch firmly in the ground to form a soil binding mulch and prevent loss or bunching of the hay by wind.
  - 3. Two or more passes may be required to anchor the mulch to the satisfaction of the City/Design Professional.
- R. Application of Wood Cellulose Fiber:
  - 1. Wood cellulose fiber mulch shall be applied with a hydro-mulcher at not less than 1000 pounds per acre.
  - 2. Precautionary measures shall be taken in preventing overspray on structures, paving and plantings.
- S. Watering: Promptly after seeding and mulching, wet the seed bed thoroughly. Watering shall continue so as to keep all areas moist throughout the germination period.
- T. Cleanup operations within forty-eight (48) hours after completion of the construction operations:
  - 1. The entire area shall be cleared of excess soil and waste material, including, but not limited to, stones, stumps, roots, brush, wire, grade stakes, trash and all objects that might be a hindrance to maintenance operations or affect the visual appearance of the site.
  - 2. All roads, over which hauling operations have been conducted, regardless of the type of surfacing, shall be clean and all debris left on the surface shall be removed.
  - 3. The wheels of vehicles shall be cleaned to avoid leaving soil upon roads, walks and other surfaced areas.
- U. Water Usage:
  - 1. All watering equipment required for the work shall be furnished by the Contractor.
  - 2. All water obtained from fire hydrants shall be metered. See Section 01000 General Project Requirements.

# 3.3 MAINTENANCE, PROTECTION AND REPAIR

- A. Maintenance of Area: The Contractor is responsible for maintaining all seeded areas until acceptance by the City/Design Professional. Maintenance of the seeded areas shall include the following:
  - 1. Established yards, shoulders, slopes in street right-of-way and all other areas where a high-type seeding is deemed necessary. All newly seeded grassed areas shall be kept in a healthy growing condition by watering, weeding, mowing, trimming, edging, etc., until completion and acceptance by the City/Design Professional. The seeded areas shall be mowed with approved mowing equipment to a height of 3 inches whenever the average height of vegetation becomes 6 inches.

- 2. Turf grass of one-square foot or more that does not show definite growth and establishment shall be re-seeded by the Contractor at no additional cost to the Owner. The Contractor shall continue the care and maintenance of all seeded areas as specified above until all work of this project has been satisfactorily completed and all deficiencies have been corrected at which time final inspection shall be made.
- 3. Areas off of street right-of-way: All seeded areas shall be maintained until acceptance by the City/Design Professional. Maintenance shall include repair of erosion damage, re-seeding, mulching and watering.

# B. Protection and Repair:

- 1. The seeded area shall be kept free of traffic until accepted.
- 2. If at any time before acceptance of the completed contract, any portion of the seeded surface becomes gullied, damaged intentionally or otherwise, or the seeding has been damaged or destroyed, the affected portion shall be repaired to re-establish the specified condition prior to the acceptance of the work.

#### 3.4 WARRANTY

A. Seeding shall have germinated, taken root and have established satisfactory coverage before acceptance by the City/Design Professional. The Contractor shall maintain as described in paragraph 3.3 and shall guarantee seeding for one (1) year after acceptance. The Contractor shall scarify, reseed, fertilize and mulch any barren area greater than 1 square foot. See Section 02575 – Surface Restoration for requirements on early acceptance.

**END OF SECTION** 

### **SECTION 02931 - SODDING**

#### PART 1 - GENERAL

## 1.01 SUMMARY

- A. This section covers the operations necessary to produce grass covered areas for restoration and erosion control. The Contractor shall provide all materials, labor and equipment to complete the sodding work in accordance with this section. All costs pertaining to supply, delivery, storage, site preparation, sodding, fertilization, watering, protection, sodding repair and maintenance during the establishment period shall be included in the lump sum bid.
- B. The Contractor shall sod all yards and green spaces unless the owner of the property gives written permission to seed instead of sod. Written permissions shall be made part of the project documentation included at the end of the project.

## 1.02 DESCRIPTION

A. All areas disturbed by construction operations shall be sodded unless otherwise specified in the contract documents to be seeded. For areas requiring seed, see Section 02930 – Seeding. Sodded areas include, but are not limited to, areas of cut and fill, trenching, temporary roads, staging areas, storage areas and site specific green spaces. The sequence of work for sodding shall be cleaning the area, adding topsoil, application of fertilizer, tilling and removing rocks, sodding, covering, firming, watering and maintenance.

## 1.03 SPECIFICATION MODIFICATIONS

A. It is understood that throughout this section, these Specifications may be modified by appropriate items in Section 01015 – Specific Project Requirements or as otherwise indicated on the Contract Drawings.

## 1.04 RELATED SECTIONS

- A. Section 01000 General Project Requirements.
- B. Section 01015 Specific Project Requirements.
- C. Section 01300 Submittals.
- D. Section 02200 Earthwork.
- E. Section 02575 Surface Restoration.
- F. Section 02930 Seeding.

## 1.05 QUALITY ASSURANCE

A. The Contractor is responsible for the quality assurance and quality control of the Work. The sodding work shall be performed by a qualified contractor with a proven record of performance for similar restoration and erosion control work.

## 1.06 INFORMATION PROVIDED BY THE CITY

A. As provided in the Contract Documents.

02931 - 1 of 6 Revised 07/08/20

#### 1.07 CONTRACTOR SUBMITTALS

- A. The Contractor shall submit to the City/Design Professional for review and approval, in accordance with Section 01300 Submittals, all specifications and data covering the proposed materials to be used for sodding operations.
- B. Prior to commencing sodding operations, the Contractor shall submit the following to the City/Design Professional for review and approval:
  - Invoices and Analysis Labels: A copy of the supplier's invoices for all sod and
    fertilizer which shows the quantity by weight purchased for the project and a
    representative label bearing the manufacturer's or vendor's guaranteed statement of
    analysis to assure compliance with specified requirements for quality and
    application rates.
  - 2. Sod: Certification of seed analysis, germination rate and inoculation:
    - a. Certify that each lot of seed used for sod has been tested by a testing laboratory certified in sod testing, within 6 months of date of delivery. Include with the certification:
      - 1. Name and address of laboratory.
      - 2. Date of test.
      - 3. Lot number for each seed specified.
      - 4. Test Results:
        - a. Name.
        - b. Percentages of purity and of germination.
        - c. Weed content for each kind of sod furnished.
    - b. Certification of sod: include source, harvest date of sod and type of sod.
    - c. Certification of sprig type and name.
    - d. Description of required maintenance activities and activity frequency.

## 1.08 PRODUCT DELIVERY, STORAGE AND HANDLING

- A. Delivery of materials shall be in manufacturer's original unopened and undamaged packages. Packaged items shall be clearly marked to identify brand name, contents and order number on each package. Packages showing indication of damage that may affect condition of contents are not acceptable. Sod shall be supplied in rolls of uniform thickness and kept covered and moist.
- B. Storage of material shall provide protective cover from damage and stored at temperatures and moisture conditions in accordance with manufacturer's and supplier recommendations. Materials shall be stacked or stored in accordance with manufacturer's and supplier recommendations.
- C. Harvesting Sod:
  - 1. Do not harvest if sod is excessively dry or wet.
  - 2. Harvest and deliver sod only after laying bed is prepared for sodding.
  - 3. Roll or stack to prevent yellowing.
  - 4. Deliver and lay all sod within 24 hours of harvesting.
  - 5. Keep moist and covered from time of harvesting until laid.

## PART 2 - PRODUCTS

#### 2.1 MATERIALS

A. Top soil: The top soil shall be of a quality at least equal to that which exists in areas adjacent to the area to be repaired. Top soil shall be free from weed seeds, tree roots, clumps of clay, stones and other objectionable materials that hinder grading, planting and maintenance operations. See Section 02200 – Earthwork for additional requirements on topsoil.

## B. Sod:

- 1. The sod to be used as source material shall be a thick stand of Kentucky Blue grass, Turf Type Tall Fescue, Bermuda grass, Zoysia grass or other grasses as shown on the plans. For established yards, the sod shall match the species removed.
- 2. The sod shall contain a growth of not more than 1 percent of other grasses and clovers shall be free from all prohibited and noxious weeds.
- 3. The Turf Type Tall Fescue sod shall be composed of an equal mix of three or four compatible species of 100 percent Turf Type Tall Fescue. The mixture shall not include any varieties of the slower growing Turf Type Tall Fescue "Dwarf". The species shall be one of the following:

Apache Arid Austin Bonanza Carefree Chieftan Cimmaron Cochise Falcon Guardian Houndog Jaguar II Maverick II Mustang Olympic Phoenix Rebel II Rebel 3D Safari Shenandoah Thoroughbred Titan Tribute Vegas

- 4. Kentucky Blue grass and Turf Type Tall Fescue sod shall be cut in strips of uniform thickness, the range of acceptable thickness shall be 1 1/2 to 2 inches; each strip containing at least one square yard. Sod shall be cut in strips not less than 12 inches wide.
- 5. Bermuda grass or Zoysia grass sods shall be cut into strips of uniform thickness, the range of acceptable thickness shall be 1 1/2 to 2 inches; each strip shall not be less than 12 inches wide and 24 inches long. Strips that crumble will not be acceptable.
- 6. Broken pads and torn or uneven ends will not be acceptable. Standard size sections shall be strong enough to support their own weight and should retain their size and shape when suspended vertically from a firm grasp on the upper 10 percent of the section. Sod shall not be harvested or transplanted with moisture content (excessively dry or wet) that will adversely affect its survival.
- 7. Sod shall be relatively free of thatch, up to 1/2 inch allowable (uncompressed). Sod shall be reasonably free of diseases, nematodes and soil-borne insects. State nursery and/or plant materials laws require that all sod entering inter-state commerce be inspected and approved for sale. The same applies to sod being shipped intra-state. The inspections and approval must be made by the state agricultural department, office of the state entomologist.

C. Fertilizer shall be inorganic 12.12.12 or 13.13.13 grade, uniform in composition, free flowing and suitable for application with approved equipment, delivered to the site in convenient containers, each fully labeled, conforming to applicable state fertilizer laws, bearing the name, trade name, or trade mark and warranty of the producer.

## PART 3 - EXECUTION

#### 3.1 SAFETY

A. Perform all work in accordance with applicable Occupational Safety and Health Administration (OSHA) standards.

## 3.2 PREPARATION

- A. All sodding work shall be performed by a contractor having demonstrated experience in sodding on projects of similar size. The work shall be prepared by experienced personnel who are familiar with the required work and who are under the supervision of a qualified foreman at all times when the work is in progress.
- B. Preparation of areas to be sodded shall include filling, reshaping or eroded areas, cleaning ditches and refinishing slopes to the established grade section. The area shall be cleared of stumps, stones larger than 1 inch, roots, cable, wire, trash and other materials that might hinder the work or subsequent maintenance.
- C. Application of Fertilizer: Before tilling operations, fertilizer shall be spread uniformly at the rate of 300 pounds per acre. Fertilizing rate is equivalent to 3.5 pounds per 500 square feet.
- D. Preparation of Sod Bed:
  - 1. After fertilizer has been applied, the areas to be sodded shall be tilled to a depth of at least 2 inches by disking, plowing, harrowing, or other accepted methods until the soil is well pulverized and smoothed with a weighted spiketooth harrow, railroad chains, or bridge timber float drag. When a chisel plow is used, the chisels shall be set not more than 10 inches apart and the areas shall be cross or double-tilled. All areas shall be left smooth for ease of mowing. All operations shall be done in a direction parallel to the contour lines on the slope and not uphill or downhill.
  - 2. Grade areas to smooth, even surface with loose, uniformly fine texture.
    - a. Roll and rake, remove ridges, fill depressions to meet finish grades.
    - b. Limit such Work to areas to be planted within immediate future.
    - c. Remove debris, stones larger than 1 inch diameter and other objects that may interfere with planting and maintenance operations.

#### 3.3 INSTALLATION

- A. Time and Conditions. The sodding work shall not be started until all earthwork has been substantially completed. Backfills and fills shall be allowed to settle and the topsoil spread and finish-grading completed before the work is started. Failure to account for settlement prior to placement of topsoil and sod may result in rework of the area.
- B. Application of Sod: Kentucky Blue grass and Turf Type Fescue sod shall not be placed during a drought or during the period from June 1 to September 1, unless authorized by the

- City/Design Professional and shall not be placed on frozen ground. Bermuda and Zoysia sods shall only be placed during the period from May 1 to October 15. The City/Design Professional reserves the right to delay the sodding of all types of sod or to vary the permissible sodding seasons, due to weather, soil conditions, or for other causes.
- C. Sod Placement: Sod shall be moist when it is placed. Sod strips shall be laid along contour lines, commencing at the lowest point of the area and working upward. The transverse joints of sod strips shall be staggered and the sod carefully placed to produce tight joints. If necessary to walk excessively on newly laid sod, walking boards should be laid for this purpose. The sod shall be firm and watered immediately after it is placed. The "firming" shall be accomplished by application of a roller weighing not less than 60 nor more than 90 pounds per linear foot of roller or other approved method.
- D. Anchoring Sod: On slopes 2:1 or steeper, the sod shall be anchored using garden staples.
- E. Watering: Promptly after sodding, wet the sod thoroughly. Watering shall continue so as to keep all areas moist until acceptance by the City/Design Professional.
- F. Water Usage:
  - 1. All watering equipment required for the work shall be furnished by the Contractor.
  - 2. All water obtained from fire hydrants shall be metered. See Section 01000 General Project Requirements.
- G. Cleanup Operations within forty-eight (48) hours after completion of the construction operations:
  - 1. The entire area shall be cleared of excess soil and waste material, including, but not limited to, stones, stumps, roots, brush, wire, grade stakes, trash and all objects that might be a hindrance to maintenance operations or affect the visual appearance of the site.
  - 2. All roads, over which hauling operations have been conducted, regardless of the type of surfacing, shall be clean and all debris left on the surface shall be removed.
  - 3. The wheels of vehicles shall be cleaned to avoid leaving soil upon roads, walks and other surfaced areas.

## 3.4 MAINTENANCE, PROTECTION AND REPAIR

- A. Maintenance of Area. The Contractor shall be responsible for maintaining all sodded areas until acceptance by the City/Design Professional. Maintenance of the sodded areas shall include the following:
  - 1. All newly sodded grassed areas shall be kept in a healthy growing condition by watering, weeding, mowing, trimming, edging, etc., until completion and acceptance by the City/Design Professional. The sodded areas shall be mowed with approved mowing equipment to a height of 3 inches whenever the average height of vegetation becomes 6 inches.
  - 2. Turf grass of one-square foot or more that does not show definite growth and establishment shall be re-sodded by the Contractor at no additional cost to the Owner. The Contractor shall continue the care and maintenance of all sodded areas as specified above until all work of this project has been satisfactorily completed and all deficiencies have been corrected at which time final inspection shall be made.
- B. Protection and Repair:
  - 1. The sodded area shall be kept free of traffic until accepted.

2. If at any time before acceptance of the completed contract, any portion of the seeded surface becomes gullied, damaged - intentionally or otherwise, or the seeding has been damaged or destroyed, the affected portion shall be repaired to re-establish the specified condition prior to the acceptance of the work.

## 3.5 WARRANTY

A. Sodding shall have taken root and have established satisfactory coverage before acceptance by the City/Design Professional. The Contractor shall maintain as described in paragraph 3.4 and shall guarantee sodding for one (1) year after acceptance. The Contractor shall scarify, re-sod, fertilize and water any dead or barren area greater than 1 square foot. See Section 02575 – Surface Restoration for requirements on early acceptance.

**END OF SECTION** 

## SECTION 02949 - TREE PROTECTION, REMOVAL AND REPLACEMENT

#### PART 1 - GENERAL

## 1.01 PURPOSE

A. This Section includes the protection and trimming of existing trees that interfere with or are affected by the execution of the Work; as well as, the removal and replacement of trees required by the Work, whether in the right-of-way or in easements – temporary or permanent.

#### B. Definitions:

- 1. Tree Protection Zone Area surrounding individual trees or groups of trees to remain during Work and defined by the Drip Line of individual trees or the perimeter Drip Line of groups of trees; unless, otherwise indicated in contract documents.
- 2. Drip Line Area defined by the outermost circumference of the tree canopy.
- 3. Diameter Breast Height (DBH) The outside bark diameter of an existing tree measured 4.5 feet above the ground, on the uphill side of the tree.
- 4. Caliper Diameter of the stem or trunk of a tree measured above the existing grade. For trees up to 4.5 inches in diameter, Caliper shall be measured six (6) inches above the existing grade. If the Caliper measured at six (6) inches is greater than 4.5 inches, then the Caliper shall be measured at 12 inches above the existing grade.

## 1.02 MEASUREMENT AND PAYMENT

A. The Contractor shall provide all material, labor and equipment required for the items listed in the table, as shown in the Drawings and specified herein. Based on the contractor's lump sum bid, the following shall be included in the schedule of values and will be paid accordingly:

**Existing Tree Protection Measurement and Payment Units** 

Item	Unit
Tree Protection Fencing	Linear Feet
Tree Removal	Each
Tree Replacement	Each 2-inch caliper replacement tree

#### 1.03 RELATED SECTIONS

A. Section 01300 – Submittals.

#### 1.04 REFERENCE STANDARDS

A. The following publications form a part of this specification to the extent referenced. The publications are referred to within the text by the basic designation only. Comply with reference standards in effect as of date of the Contract Documents, unless otherwise indicated by the City/Design Professional:

## AMERICAN NATIONAL STANDARDS INSTITUTE (ANSI)

ANSI Z60.1 The American Standard for Nursery Stock.

ANSI A300 Tree Care Operations – Standard Practices for Tree, Shrub and

Other Woody Plant Maintenance.

GRI GT13 (a) Test Methods and Properties for Geotextiles Used as Separation

between Subgrade Soil and Aggregate.

#### 1.05 SUBMITTALS

A. Preconstruction Submittals:

TREE REPLACEMENT PLAN.

TREE REMOVAL IDENTIFICATION.

TREE PROTECTION PRE-CONSTRUCTION CONFERENCE.

# 1.06 QUALITY ASSURANCE

1.07

- A. The Contractor is responsible for the quality assurance and quality control of the Work.
- B. Tree Service Qualifications All tree work shall be performed by an experienced tree service firm that has successfully completed tree protection and trimming work similar to that required for this Work and will assign an experienced, qualified Arborist to the project. The Arborist shall be certified by the International Society of Arboriculture.
- C. Tree Pruning Standards Comply with ANSI A300 Part 1, "Trees, Shrubs and other Woody Plant Maintenance-Standard Practices (Pruning)."

#### 1.08 QUALITY CONTROL

A. A qualified Arborist as identified in Part 1.06, A. shall be on-site on a full-time basis during execution of the tasks related to Section 02949.

#### 1.09 DELIVERY, STORAGE AND HANDLING (EQUIPMENT)

A. Do not store construction materials, debris or excavated material inside the Tree Protection Zone(s).

- B. Site utilization shall protect root systems from damage caused by runoff or spillage of noxious liquids while installing, placing or storing construction materials; and shall protect root systems from ponding, eroding, compacting or excessive wetting caused by dewatering operations.
- C. Neither vehicular traffic nor foot traffic is permitted within the Tree Protection Zone(s).

#### PART 2 PRODUCTS

## 2.01 TREE PROTECTION FENCING

A. Tree protection fencing shall be orange in color and a minimum of 48 inches in height –
 Mesh Construction Fencing by Conweed or approved equal. Fence posts shall be metal T-posts.

#### 2.02 PERMEABLE LINER

A. Permeable liner shall be comprised of non-woven (with elongation greater than or equal to 50 percent) polypropylene staple fibers, conforming to the following property requirements as specified in GRI GT 13(a):

**Permeable Liner Required Properties** 

Property	Class 1	Class 2	Class 3	Test Method (or
(unit)(min/max)				approved equal)
Grab Tensile Strength (lb.) (min)	203	158	113	ASTM D4632/D4632M
Trapezoid Tear Strength (lb.) (min)	79	56	41	ASTM D4533/D4533M
CBR Puncture Strength (lb.) (min)	440	320	230	ASTM D6241
Permittivity (sec-1) (min)	1.0	1.0	1.0	ASTM D4491/D4491M
Apparent Opening Size (inches) (max)	0.024	0.024	0.024	ASTM D4751
Ultraviolet Stability (% of strength retained at 500 light hours) (min)	80	70	60	ASTM D7238

#### 2.03 TREE REPLACEMENT

- 2.03.1 TREE REMOVAL IDENTIFICATION Submit on any trees to be removed that were not specifically identified for removal in the Drawings. Tree removal identification submittal shall include the following:
  - 2.03.1.1 Location of tree with northing/easting points.
  - 2.03.1.2 Species of tree.
  - 2.03.1.3 DBH of tree.
  - 2.03.1.4 Reason/Purpose for removal.
  - 2.03.2 TREE REPLACEMENT PLAN The Contractor shall submit a tree replacement plan for all trees removed not specifically identified for removal in the Drawings. The tree replacement plan shall include the following:
    - 2.03.2.1 Location of replacement tree(s) with northing/easting points.
    - 2.03.2.2 Species of replacement tree(s).
    - 2.03.2.3 Caliper of replacement tree(s).
    - 2.03.2.4 Replacement trees shall be in accordance with KCMO Parks and Recreation Street Tree Planting Guidelines.
    - 2.03.2.5 Service and Maintenance activities for tree establishment.

## PART 3 EXECUTION

#### 3.01 PREPARATION:

- A. Trees, tree roots and limbs within the construction limits shall be protected against injury or damage for the duration of the Work. All trees and vegetation shall remain and be protected unless otherwise designated by the City/Design Professional.
- B. Any trees damaged or destroyed during construction due to construction activities shall be treated or removed at the Contractor's expense per Part 3.02, E. and/or F.
- C. Construction Access:
  - 1. Submit construction access location and duration of access.
  - 2. There shall be no construction traffic within the Tree Protection Zone(s). If no other access is obtainable, place four (4) foot by eight (8) foot sheets of three-quarter (3/4) inch plywood atop nine (9) inches of shredded wood pulp/mulch over the entire area proposed for construction traffic.

- 3. After removal of mulch and plywood, the Contractor shall aerate the surface soil, per Part 3.02, E.
- 4. All disturbed areas shall be re-sodded per the contract documents.

## D. Project Conditions:

- 1. Tree protection fencing shall be installed prior to commencing construction operations.
- 2. Proceed with the Work only when existing and forecasted weather conditions are suitable for the Work.
- E. TREE PROTECTION PRE-CONSTRUCTION CONFERENCE Before tree protection and trimming operations begin, the Contractor shall conduct a meeting with the City/Design Professional at the Site to review tree protection and trimming procedures and associated responsibilities. The Contractor shall submit the tree protection methods to be used during construction.

#### 3.02 INSTALLATION

#### A. Tree Protection:

- 1. Install tree protection fencing around the Tree Protection Zone(s) to protect the trees and the vegetation in the protection zone from damage due to execution of the Work. Maintain the tree protection fencing for the duration of the Work and remove when Work is complete.
- 2. Preferred Fencing Installation Method Where trees are located in open areas and not constricted by existing pavement, utilities or proposed grading, the tree protection fencing shall be installed a minimum of one (1) foot outside the Drip Line of the tree.
- 3. Alternative Fencing Installation Method 1 Where trees are located in areas constricted by utilities or proposed grading, the tree protection fencing shall be installed as close to the Drip Line as possible or as follows:

**Alternative Fencing Installation Method 1 by Tree Size** 

Tree Size (DBH)	Fence Placement Requirement
Small Trees (<9 inches)	Minimum of 5 feet from face of tree along the side of constriction. All other sides shall be 1 foot outside the dripline of the tree.
Medium (10 inches to 15 inches)	Minimum of 10 feet from the face of the tree along the side of constriction. All other sides shall be 1 foot outside the Drip Line of the tree.
Large (>15 inches)	Minimum of 15 feet from the face of the tree along the side of constriction. All other sides shall be 1 foot outside the Drip Line of the tree.

- 4. Alternative Fencing Installation Method 2 Where trees are located adjacent to existing pavement, install tree protection fencing adjacent to pavement. All other sides shall be a minimum of one (1) foot outside the Drip Line of the tree.
- 5. Alternative fencing installation methods shall be submitted to the City/Design Professional for review and approval.

## B. Excavation:

- 1. Do not excavate within the Tree Protection Zone(s), unless otherwise indicated in the Drawings or approved by the City/Design Professional.
- 2. Install shoring or other protective support systems to minimize sloping excavations within the vicinity of the Tree Protection Zone(s). Do not allow soil loss from the Tree Protection Zone(s) in instances where the Drip Line is a point of beginning for excavation or grading operations. If soil loss occurs, the Contractor shall correct the problem within 24 hours of the occurrence.
- 3. Where excavation is required within the Drip Line of the tree, hand clear and hand excavate to minimize damage to root systems. Use narrow-tine spading forks and comb soil to expose roots. Do not allow exposed roots to dry out before placing permanent backfill. Provide temporary earth cover and wrap with burlap. Water and maintain soil in a moist condition. Temporarily support and protect roots from damage until they are permanently relocated and covered with soil.
- 4. Where utility trenches are required within the Tree Protection Zone(s), tunnel under or around the roots by drilling, auger boring, pipe jacking or digging by hand.
- 5. Roots damaged during excavation or trenching activities shall be pruned per Part 3.02, D.

## C. Regrading:

- 1. Regrading in the vicinity of an existing tree shall be based on: grade lowering, minor or moderate fill conditions, as defined in the following subsections. Roots damaged by regrading activities shall be pruned per Part 3.02, D.
- 2. Grade Lowering When the new finished grade is indicated below existing grade around trees, slope grade away from trees as recommended by the Arborist, unless otherwise indicated in the Drawings.
- 3. Minor Fill When the existing grade is six (6) inches or less below finished grade, fill with topsoil. Place topsoil in a single un-compacted layer and hand grade to the required finish elevations. Do not operate equipment within the Tree Protection Zone(s) when placing topsoil above the existing grade.
- 4. Moderate Fill When the existing grade is more than six (6) inches but less than 12 inches below finished grade, place: storage aggregate media No. 57 stone, permeable liner and topsoil on existing grade as follows:

- a. Carefully place storage aggregate media No. 57 stone against the tree trunk approximately two (2) inches above finished grade and extend not less than 18 inches from tree trunk on all sides. For balance of area within Drip Line, place storage aggregate media No. 57 stone up to six (6) inches below finished grade.
- b. Place permeable liner with edges overlapping a minimum of 6 inches.
- c. Place remaining fill layer with topsoil to finished grade. Do not compact the storage aggregate media No. 57 stone or the topsoil. Hand grade to required finish elevations.

## D. Root Pruning:

- 1. Root Pruning shall take place only where the roots of existing trees have been damaged by regrading or trenching operations and as directed by the Arborist.
- 2. If construction is to occur within the root zone of existing plant material, root pruning and special plant care, including fertilizing and watering, is required.
- 3. Do not cut main lateral roots or taproots. Cut only smaller roots that interfere with installation of Work. Do not break or chop.
- 4. Remove all weeds prior to root pruning.
- 5. Root prune using an approved mechanical root pruning saw prior to regrading operations, as directed by the Arborist. Air Spading excavation consisting of hand and/or pneumatic excavation may be required, as directed by the Arborist.
- 6. For plant material that is to remain in place, if the roots of that plant material are exposed during construction, the damaged root ends are to be removed by cutting them off cleanly.
- 7. Initial watering shall be performed on all trees which are designated for root pruning. Water trees immediately after pruning by thoroughly saturating root balls and continue to keep root balls thoroughly saturated for three (3) weeks following root pruning. After the three (3) weeks, water as required according to weather conditions, to keep root balls in a moist condition during growing seasons and for the duration of the Work. Test the root balls for optimal moisture once per week using a soil auger.
- 8. All pruning shall be overseen by the Arborist. All pruning shall be done according to the National Arborist Association's Pruning Standards.
- 9. Any damage to the root zone, as determined by the Arborist, will be compensated by pruning an equivalent amount of the top vegetative growth of the material within one (1) week following the root damage; additionally, fertilization and supplemental watering may be required, as determined by the Arborist.

# E. Tree Repair:

- 1. Promptly repair trees damaged by construction operations within 24 hours of the occurrence. Treat damaged trunks, limbs and roots according to the Arborist's written instructions.
- 2. If the soil within the Tree Protection Zone(s) becomes compacted during construction, aerate the surface soil a minimum of ten (10) feet outside of the Drip Line and no closer than three (3) feet from the tree trunk. Drill holes two (2) inches in diameter a minimum of 12 inches deep at 24 inches on center or use a turf aerator that is approved by the City/Design Professional. Backfill holes with an equal mix of augured soil and sand.

## F. Tree Replacement:

- 1. The Contractor shall obtain written approval from the City/Design Professional prior to removal of trees not specifically indicated for removal in the Drawings.
- 2. Trees not indicated for removal in the Drawings that die or are damaged during construction operations shall be removed and replaced at the Contractor's expense if the City/Design Professional determines that the trees are incapable of restoring to their normal growth pattern.
- 3. Trees removed shall be replaced with two (2) inch Caliper tree(s) at a rate based on the DBH of the existing tree, as follows:

**Tree Replacement Requirements** 

	cement Requirements
Size of Tree Removed (DBH)	Rate of Replacement (2-inch Caliper)
	• • • • • • • • • • • • • • • • • • • •
2 inches - 5 inches	1:1
6 inches - 10 inches	2:1
o menes 10 menes	2.1
11 inches 16 inches	2.1
11 inches - 16 inches	3:1
17 inches - 23 inches	4:1
24 inches - 31 inches	5:1
1 1 1 1 1 1 1 1 1 1 1 1 1 1 1 1 1 1 1 1	
22 Linches	6.1
32+ inches	6:1

4. Replacement trees shall be planted per KCMO Parks and Recreation Street Tree Planting Guidelines.

### 3.03 TOLERANCES

- A. Trees shall be measured according to ANSI Z60.1 with branches and trunks or canes in their normal position.
- B. Do not prune to obtain required sizes.
- C. Replacement tree Calipers shall measure equal to or greater than size specified in Part

3.02 Installation, Paragraph F – Tree Replacement.

#### 3.04 DISPOSAL OF MATERIAL

A. Materials no longer in use shall be removed and disposed of by the Contractor per the contract documents.

#### 3.05 PROTECTION

A. The Contractor shall maintain the tree protection/Tree Protection Zone(s) for the duration of the Work unless otherwise identified in the contract documents.

#### 3.06 MAINTENANCE

- A. Remove tall grass or weeds by mowing and pickup all trash within the Tree Protection Zone(s) for the duration of Work.
- B. The Contractor shall be responsible for the maintenance and health of the tree(s) planted and/or trees identified for protection through the duration of the Establishment Period. The Establishment Period, defined as follows, shall commence at Substantial Completion and shall extend through the duration of the Performance and Maintenance Bond.
- C. Maintenance activities and frequencies shall be defined in the Tree Replacement Plan and shall be implemented for the duration of the Establishment Period.

#### 3.07 POST-CONSTRUCTION TESTING

A. Not applicable.

#### 3.08 WARRANTY

- A. Trees, tree roots and limbs within the limits of the Work shall be protected against injury or damage through the duration of the Establishment Period. Any trees located in the Tree Protection Zone(s) that die or show more than 25 percent canopy dieback shall be removed and replaced at the Contractor's expense per Part 3.02 Installation, Paragraph F Tree Replacement.
- B. The Contractor is responsible for all installed plantings for the term as defined below:
  - 1. The Contractor shall warrant through the duration of the Establishment Period.
  - 2. If at any time during the Establishment Period the plantings die, become damaged due to improper erosion control, improper administration of maintenance activities or frequency of maintenance activities, the Contractor shall replace the plantings and fully restore the area as determined by the City/Design Professional, at no additional cost to the City.

#### **SECTION 03000 - MISCELLANEOUS CONCRETE**

#### PART 1 - GENERAL

#### 1.1 SCOPE

- A. The Contractor shall perform all concrete work as required to complete the work specified in the contract documents.
- B. This section covers miscellaneous concrete work associated with the construction of water, wastewater and stormwater infrastructure. This section does not apply to concrete work associated with surface restoration. See Section 02575 Surface Restoration for concrete requirements associated with curb, gutter, sidewalk and street work.

#### 1.2 RELATED SECTIONS

- A. Section 03370 Sanitary Sewer Manhole Construction.
- B. Section 03608 Concrete Vaults.

## 1.3 CODES AND STANDARDS

- A. The publications listed below form a part of this specification to the extent referenced. The publications are referred to within the text by the basic designation only.
- B. American Society for Testing and Materials (ASTM):

ASTM A615	Deformed and Plain Billet Steel Bars for Concrete Reinforcement.
ASTM C31	Test Methods of Making and Curing Concrete Test Specimens in
	the Field.
ASTM C33	Concrete Aggregates.
ASTM C39	Test Method for Compressive Strength of Cylindrical Concrete
	Specimens.
ASTM C94	Ready-Mixed Concrete.
ASTM C143	Standard Test Method for Slump of Hydraulic-Cement Concrete.
ASTM C150	Portland Cement.

# C. American Concrete Institute (ACI):

ACI 304	Recommended Practice for Measuring, Mixing, Transporting and
	Placing Concrete.
ACI 305	Committee Report on Hot-Weather Concreting.
ACI 306	Committee Report on Cold-Weather Concreting.
ACI 309	Recommended Practice for Consolidation of Concrete.
ACI 318	Building Code Requirements for Reinforced Concrete.
ACI 347	Recommended Practice for Concrete Formwork.

## 1.4 SUBMITTALS

- A. Contractor shall submit product data for review on the following items required by this Division:
  - 1. Laboratory name.
  - 2. Aggregate testing and gradation.
  - 3. Design mix.
- B. Product data shall be submitted in accordance with Section 01300 Submittals.

## PART 2 - PRODUCTS

# 2.1 CEMENT

A. Cement shall conform to ASTM C150, Type I, unless high early strength is required in which instance Type III shall be used. Cement may be bagged or bulk.

#### 2.2 FINE AGGREGATE

A. Fine aggregate, clean natural sand, shall conform to ASTM C33 and have the following gradation:

<u>Sieve</u>	% Passing	% Retained
3/8"	100	0
#4	95-100	0-5
#8	80-100	0-20
#16	50-85	15-50
#30	25-60	40-75
#50	10-30	70-90
#100	2-10	90-98

## 2.3 COARSE AGGREGATE

A. Clean crushed rock, washed gravel, or other inert granular material, except that clay and shale particles shall not exceed one percent. Coarse aggregate shall conform to ASTM C33 and have the following gradation:

<u>Sq. Sieve</u>	% Passing	% Retained
3/4"	90-100	0-10
3/8"	20-55	45-80
#4	0-10	90-100
#8	0-5	95-100

#### 2.4 WATER

A. Potable water from a municipal or other public water supply district shall be used for mixing and curing.

## 2.5 REINFORCING STEEL

- A. Reinforcing Steel:
  - 1. Reinforcing steel bars shall conform to the requirements of the following Standards and Grades:
    - (a) ASTM A615: Grade 40 or 60.
    - (b) ASTM A616: Grade 50 or 60.
- B. Bending details shall conform to ACI 318.

#### 2.6 FORMS AND FORMWORK ACCESSORIES

- A. Forms:
  - 1. Suitable and substantial forms shall be provided. All forms shall be constructed and maintained plumb and true to line, securely braced, tied, clamped and shored in order to prevent leakage of concrete and prevent deflection or displacement of forms during

- placement of concrete. All exposed corners and edges shall have 1" fillets. All joints shall be mortar tight; open joints shall be sealed as required.
- 2. Where applicable, undisturbed earth may be used in lieu of forms.
- 3. The deflection of the forms due to the weight and rate of placing concrete, placing equipment, and workmen shall be accurately figured and taken into account in the design of the forms so that finished concrete members will have surfaces, lines, planes, and elevations required within tolerances in accordance with ACI 117.
- 4. All forms shall be removed prior to backfill unless the following conditions are met:
  - (a) As directed by the City.
  - (b) When constructed of unbraced plywood having a thickness of ½-inch or less, removal shall be optional unless otherwise directed by the City.
- 5. Forms shall be constructed so that they can be removed without damage to the concrete.

#### B. Formwork accessories:

1. Forms shall be securely braced and tied with approved form ties that do not leave any parts within 3/4 inch of the surface of the concrete. Wire ties and wood spreaders will not be permitted.

## 2.7 CONCRETE MIX

#### A. Concrete:

- 1. Concrete shall conform to KCMO PW 2208 except as follows:
  - (a) Limestone may be used as coarse aggregate.
  - (b) Design strength of concrete shall be 4,500 psi or greater at 28 days.
  - (c) Maximum slump shall be 4 inches. Determination of slump shall conform to ASTM C143.
  - (d) Coarse Aggregate: 1-inch maximum.
  - (e) Air entrainment admixture is required to provide 4 to 6 percent entrained air when placed, in conformance with ASTM C185.
  - (f) Water reducing admixture is required.
- 2. Ready mix concrete shall be supplied by a plant approved by the KCMO Public Works Department according to the Ready Mix Concrete Quality Management Plan. Submit ready mix concrete plant information in accordance with paragraph SUBMITTALS.
- 3. Submit concrete mix design in accordance with KCMO PW 2208.C and in accordance with the paragraph SUBMITTALS.
- B. Concrete shall be delivered to the site inconformance with ASTM C94.

## PART 3 - EXECUTION

#### 3.1 REINFORCING STEEL AND CONCRETE

- A. Placing of Reinforcing Steel:
  - 1. Before being installed in the final position, all metal reinforcements shall be free of mud, clay, ice, grease, oil, loose rust and scale, and other coatings that would reduce or destroy the bond.
  - 2. Metal reinforcements shall be accurately formed and positioned to the required dimensions. All bars are to be accurately placed and securely tied at all intersections. All reinforcing steel shall be placed so it is covered with a minimum of 3" of concrete.
  - 3. Steel reinforcements shall be accurately positioned as required and shall be secured against displacement by using annealed wire ties or suitable clips at all intersections.
  - 4. The steel reinforcements shall be supported by metal supports, spacers, or hangers.
  - 5. The legs on the metal chair supports shall be plastic coated.

#### B. Forms:

- 1. Verify lines, levels and centers before proceeding with formwork.
- 2. A coat of non-staining oil, lacquer, or other approved material shall be applied to protect form surface and to facilitate stripping. Coating shall be applied in strict accordance with the directions of the manufacturer.
- 3. Forms shall be removed in such manner as to assure the complete safety of the structure. In no case shall supporting forms or shoring be removed until the concrete has acquired sufficient strength.

#### C. Placing of Concrete:

- 1. Only those methods and arrangements of equipment shall be used which will reduce to a minimum any segregation of coarse aggregate from the concrete.
- 2. Every consideration shall be given to the proper placement of all concrete and the proper care of all concrete after placement.
- 3. Concrete shall be deposited into the forms or on the grade as nearly as practicable in its final position and in such manner that the concrete will completely fill the forms.
- 4. Vibration shall not be used to move concrete in a horizontal direction after initial placement.
- 5. Concrete that has partially hardened or has been contaminated by foreign material shall not be deposited in the Work and shall be removed from the Site at no additional cost to the City.
- 6. When inclined chutes beyond the mixer are permitted by the City, a baffle shall be provided at the bottom end so that concrete will drop vertically without segregation.
- 7. No water shall be added to the concrete for any reason at the job site that will result in exceeding the specified water-cement ratio. Any water withheld when batching the concrete shall be noted on the material delivery ticket.
- 8. Care shall be taken to assure proper concrete coverage of reinforcing steel as designed.
- 9. Placement operations shall be performed in such a manner as to prevent loose earth falling into the excavation during placement of concrete.
- 10. Concrete that might contact forms or reinforcing steel during placement shall be placed by the use of trunks or pipes whenever the drop exceeds six (6) feet for unexposed work, or three (3) feet for exposed work.
- 11. When trunks or pipe are used, they shall be located at horizontal spacing of not to exceed ten (10) feet.
- 12. Concrete for thrust restraints shall be placed in horizontal layers not exceeding two (2) feet in depth.
- 13. Placing of concrete in thrust restraints shall be done in such manner as to prevent "cold joints," both horizontally and vertically.

#### D. Vibrating:

- 1. In conformance with ACI 309, mechanical internal vibrators shall be used whenever possible in all formed concrete work.
- 2. Vibrators shall be inserted at uniform spacing of twelve (12) inches to twenty (20) inches to assure thorough consolidation of all concrete.
- 3. Vibrators shall be inserted and withdrawn vertically to a depth, which will assure penetration into the previous lift with vibration periods of from five (5) to fifteen (15) seconds.
- 4. Form vibration and/or hand spading will be required at points inaccessible for thorough internal vibration.
- 5. During placement of concrete, stand-by vibrators shall be immediately available in the event of mechanical failure in the vibrators being used.

- E. No concrete shall be deposited below water. The excavation may be damp but shall contain no water.
- F. Concrete shall be conveyed from the mixer to the place of final deposit by methods which will prevent the separation or loss of materials. Retempering of concrete is not permissible.
- G. For formed surfaces, the Contractor shall break off ties, grout voids which are deeper than ½" and chip out honeycombed areas to solid concrete and grout flush with formed surface.
- H. Curing shall be maintained continuously for seven days after placing concrete or until forms are removed and the surface finished. Concrete surface temperature is to be maintained between 50°F and 100°F for at least seven days.
- I. Concrete shall not be placed on iced or frozen subgrade or when the air temperature is below 20°F. Concreting shall not be continued when the air temperature is below 45°F unless the following conditions are attained:
  - 1. Mixing water shall be heated (to a maximum of 150°F).
  - 2. Aggregates shall be heated until free of all ice and frost.
  - 3. The concrete temperature after mixing shall be between 50°F and 70°F if the air temperature is 20°F to 45°F.
  - 4. After the concrete is placed, it shall be covered, protected, and heated so as to maintain a minimum of 70°F air temperature for the 24 hours and 50°F air temperature for the next six days. Open-flame type heaters are not permitted. Heating equipment not vented outside of the covering will not be permitted.
  - 5. Moist conditions shall be maintained during the heating period.
  - 6. All covering, heating equipment, etc., shall be on hand and approved by the Engineer before any concrete is placed.
- J. Calcium chloride, as an admixture, shall not be used.
- K. Exposed concrete is not to be placed in air temperatures above 100°F. Cover, protect and cool work as to maintain the temperature of the concrete below 100°F. The concrete temperature, after mixing, shall not be greater than 85°F. Spray and/or shade aggregate piles and cool mixing water as required.

#### 3.2 CONCRETE TEST CYLINDERS

- A. All concrete test cylinders shall be provided by a certified testing laboratory. The testing of test cylinders, including transportation, shall be paid for by the Contractor.
- B. The laboratory shall make at least three test cylinders for each day's pour in excess of 10 cubic yards of each class of concrete, and three test cylinders for each additional 50 cubic yards or major fraction thereof, as directed by the Engineer.
- C. The laboratory shall ship the test cylinders to the laboratory on the second day, where the laboratory shall proceed to cure until tested. One cylinder shall be tested on the seventh day, and the remaining cylinders shall be tested on the 28th day. The test cylinders shall be identified at the time cast, and as to which pour is represented. Unsatisfactory tests of cylinders shall make the concrete represented subject to rejection, with consequent removal and replacement required.
- D. Concrete test cylinders shall be cast and tested in accordance with ASTM C31 and C39. The testing laboratory shall furnish four copies of test reports for test cylinders and distributed as follows:
  - 1. 2 copies City.
  - 2. 2 copies Contractor.

# 3.3 CLEANUP

A. Cleanup operations shall be conducted in accordance with Section 01566 – Cleanup Operations

**END OF SECTION** 

#### SECTION 03370 – SANITARY SEWER MANHOLE CONSTRUCTION

# PART 1 - GENERAL

#### 1.01 SUMMARY

A. This section covers the construction of standard sanitary sewer manholes. Standard manholes shall be constructed complete with frame and cover, anchors, waterproofing, seals, barriers, joint sealant, fittings and all other specified requirements in accordance with the Contract Documents.

#### 1.02 SPECIFICATION MODIFICATIONS

A. It is understood that throughout this section, these Specifications may be modified by appropriate items in Section 01015 – Specific Project Requirements or as otherwise indicated on the Contract Drawings.

#### 1.03 RELATED SECTIONS

- A. Section 01015 Specific Project Requirements.
- B. Section 01300 Submittals.
- C. Section 02200 Earthwork.
- D. Section 02250 Trenching, Pipe Embedment and Backfill.
- E. Section 02702 Sewer Pipe and Manhole Testing.
- F. Section 03000 Miscellaneous Concrete.
- G. Section 05010 Sanitary Sewer Manhole Castings.

#### 1.04 CODES AND STANDARDS

- A. The publications listed below form a part of this specification to the extent referenced. The publications are referred to within the text by the basic designation only.
- B. American Society for Testing and Materials (ASTM):

innerican bociety for i	coming and materials (115 1111).
ASTM A185	Standard Specification for Steel Welded Wire Reinforcement, Plain,
	for Concrete.
ASTM A536	Standard Specification for Ductile Iron Castings.
ASTM A615	Standard Specification for Deformed and Plain Carbon-Steel Bars for Concrete Reinforcement.
ASTM C76	Standard Specification for Reinforced Concrete Culvert, Storm Drain and Sewer Pipe.
ASTM C109	Standard Test Method for Compressive Strength of Hydraulic
	Cement Mortars (Using 2-in. or [50-mm] Cube Specimens).
ASTM C191	Standard Test Methods for Time of Setting of Hydraulic Cement by
	Vicat Needle.
ASTM C443	Standard Specification for Joints for Circular Pipe and Manholes,
	Using Rubber Gaskets.
ASTM C478	Standard Specification for Circular Precast Reinforced Concrete
	Manhole Sections.
ASTM C827	Standard Test Method for Change in Height at Early Ages of
	Cylindrical Specimens of Cementitious Mixtures.
ASTM C923	Standard Specification for Resilient Connectors between Reinforced
	Concrete Manhole Structures, Pipes and Laterals.
ASTM C990	Standard Specification for Joints for Concrete Pipe, Manholes and
	Precast Box Sections Using Preformed Flexible Joint Sealants.

ASTM C1107 Standard Specification for Packaged Dry, Hydraulic-Cement Grout

(Non-shrink).

ASTM D4976 Standard Specification for Polyethylene Plastics Molding and

Extrusion Materials.

#### 1.05 DEFINITIONS

A. Paved Areas – Areas for which the final surfacing will be street pavement, shoulders, driveways, parking lots, sidewalks, gravel roads or other surface features.

B. Unpaved Areas – Areas for which the final surfacing is a green space.

#### 1.06 INFORMATION PROVIDED BY THE CITY

A. As provided in the Contract Documents.

#### 1.07 SUBMITTALS

A. Submit as specified in Section 01300 – Submittals.

#### B. Shop Drawings:

- 1. Submit for approval general arrangement drawings showing manhole size, height and location of access cover, steps and all pipe penetrations.
- 2. Submit for approval joint construction details.
- 3. Submit for approval details on reinforcement if requested.

#### C. Product Data:

- 1. Submit for review and approval manufacturer's catalogue/product data and installation instructions for the following:
  - (a) Manhole adjustment rings.
  - (b) Resilient connectors.
  - (c) Joint sealant.
  - (d) External joint seal.
  - (e) Internal joint seal.
  - (f) External frame chimney seal.
  - (g) Grade ring liner.
  - (h) Non-shrink grout.
  - (i) Antimicrobial additive.
  - (j) Waterproofing additive.
  - (k) Color tinting additive.

### D. Certificates:

1. Certification from precast manufacturer that the precast structures were fabricated to include the specified antimicrobial additive, admixture identifier and waterproofing additives.

#### E. Other:

- 1. Precast concrete mix design.
- 2. Compressive strength testing of cylinders.
- 3. Compressive strength testing of cores.

# 1.08 QUALITY ASSURANCE

- A. The Contractor is responsible for the quality assurance and quality control of the Work.
- B. The installation contractor shall be a licensed underground utility contractor licensed for such work in the state of Missouri. The installing contractor's license shall be current and be state certified/state registered.

C. Manufacturers of all precast concrete structures must be a KCMO "Approved Precast Concrete Product Supplier" as approved as part of the Public Works Quality Management Plan.

#### 1.09 PRODUCT DELIVERY, STORAGE AND HANDLING

- A. Cement, Aggregate and Reinforcement shall be in accordance with Section 03000 Miscellaneous Concrete and as specified herein.
- B. Handle materials and other accessories in such manner as to ensure delivery to the trench in a sound undamaged condition. Take special care not to damage linings. If the lining is damaged, the Contractor shall make satisfactory repairs.
- C. Non-shrink grout Deliver materials to project in Manufacturer's original, unopened packaging, with labels clearly identifying product name, manufacturer and expiration date. Store grout in a cool, dry place, out of the sun.
- D. Precast concrete sections shall not be delivered to the job until the concrete control cylinders have attained a strength of at least 80 percent of the specified minimum.
- E. Precast concrete sections shall be handled carefully and shall not be bumped or dropped. Hooks shall not be permitted to come in contact with joint sections.
- F. Precast concrete sections shall be inspected when delivered. All cracked and visibly defective units shall be rejected. City/Design Professional reserves the right to inspect the production of the units at the manufacturing plant.

#### 1.10 MANHOLE TYPES

- A. Unless otherwise noted on the Drawings or in Section 01015 Specific Project Requirements, all manhole types shall conform to the following:
  - 1. Standard Precast Manhole Eccentric Cone: Use for all newly constructed manholes having a depth (measured from top of casting to top of base) of more than 6 feet. See Standard Drawing 03370-1.
  - 2. Standard Precast Manhole Shallow Type: Use for all newly constructed manholes having a depth (measured from top of casting to top of base) of less than or equal to than 6 feet. See Standard Drawing 03370-2.

#### PART 2 - PRODUCTS

#### 2.01 PRECAST CONCRETE

- A. Materials and Fabrication:
  - 1. Precast concrete shall conform to ASTM C478.
  - 2. Air entraining agents shall be added to the concrete to provide 4 to 6 percent entrained air.
  - 3. Submit for review and approval the precast concrete manufacture's mix design(s) for precast structures.

# B. Quality Control:

- Compressive Testing of Cylinders Conduct in accordance with ASTM C478. Provide
  compressive testing results as requested by the City/Design Professional or as required by
  Section 01015 Specific Project Requirements.
- 2. Compression Testing of Cores Conduct in accordance with ASTM C478 and submit results as requested by the City/Design Professional and as required by Section 01015 Specific Project Requirements.

#### 2.02 MANHOLES

A. The minimum inside diameter of the manhole shall be as follows:

Min. Manhole Sewer **Manhole Inside** Frame Clear Pipe Size Diameter **Opening** (inches) (inches) (inches) Up to 36" 60" 30" (inch) 72" 42"(inch) 30" through See Standard 48"(inch) Drawing 03370-3

**Table 1. Minimum Manhole Diameter** 

- B. Reducing sections may be used at six (6) feet or more above the invert.
- C. Cone Sections shall be eccentric, unless otherwise specified by City/Design Professional.
- D. All required pipe openings shall be plant cast, unless otherwise noted.
- E. Pre-cast sections may be provided with lifting notches on the inside faces of the walls to facilitate handling. Lifting notches shall be not more than 3 inches deep. Holes extending through the wall will not be acceptable.
- F. If precast base sections are provided with integral concrete invert fill, a roughened surface shall be provided to improve the bond with the final invert fill. A minimum of 2 inches of the concrete invert fill shall be installed in the field.

#### 2.03 MANHOLE ADJUSTMENT RINGS

- A. Adjusting rings shall be designed to withstand the wheel loading requirements of AASHTO HS25.
- B. Adjusting rings shall be designed and fabricated to withstand deterioration and degradation when exposed to hydrogen sulfide.
- C. Acceptable Manufacturers include:
  - 1. Cretex Pro Ring.
  - 2. East Jordan (EJ) Infrariser.

#### 2.04 RESILIENT CONNECTORS

- A. Manholes shall be provided with circular openings, with continuous, circular, resilient connectors cast into the wall.
- B. Resilient connectors shall be installed in accordance with the manufacturer's recommendations, except that connectors shall be positioned so that sealing or resealing operations may be accomplished from inside the manhole.
- C. Resilient connectors shall conform to ASTM C923.
- D. Mortar connections will be allowed only if prior approval has been given by the City/Design Professional.
- E. Acceptable Products/Manufacturer's include the following:
  - 1. The PSX: Direct Drive as manufactured by Press-Seal Corporation:
    - (a) When the PSX: Direct Drive connector is used, it shall be double banded and the take-up screws for the gasket clamps shall be positioned 180 degrees apart.

- 2. The Quik-LOK Connector as manufactured by A-LOK Products Inc.:
  - (a) When the Quik-LOK connector is used, it shall be double banded and the take-up screws for the gasket clamps shall be positioned 180 degrees apart.

#### 2.05 JOINT SEALANT

- A. Joints shall be sealed using preformed flexible joint sealants conforming to ASTM C990. The minimum bead dimension shall be one inch.
- B. Install in accordance with manufacturer's recommendations.

#### 2.06 EXTERNAL JOINT SEAL

- A. External manhole seals shall be installed on new manhole installations, replacements or when project conditions allow for excavation of the manhole sections.
- B. External joint seals shall be a minimum of 9 inches wide.
- C. Heat Shrinkable Wrap-around Sleeves: Acceptable products include the following:
  - 1. CCI Pipeline Systems: WrapidSealTM.
- D. External Joint Banding Systems:
  - 1. Infi-Shield®: External Gator Wrap.
  - 2. Mar Mac Construction Products, Inc.: MacWrap External Sealing Band.
  - 3. Cretex Specialty Products: Cretex Wrap.
- E. Standard Precast Manhole Shallow Type:
  - 1. Install an internal Cretex Seal or Infi-Shield Uni-Band External Seal where the chimney meets the flat top of manholes.
- F. Materials for manhole seals shall be able to withstand hydrogen sulfide and other corrosive gases found in sewers.
- G. Install in accordance with manufacturer's recommendations.

### 2.07 INTERNAL JOINT SEAL

- A. Internal manhole seals shall be used when project conditions prevent the use of external manhole seals or at the direction of the City/Design Professional.
- B. Acceptable products for internal manhole seal shall include the following:
  - 1. Cretex Internal Joint Seal.
- C. Materials for manhole seals shall be able to withstand hydrogen sulfide and other corrosive gases found in sewers.
- D. Install in accordance with manufacturer's recommendations.

# 2.08 EXTERNAL FRAME CHIMNEY SEAL

- A. Acceptable manufacturers for external frame chimney seal include the following:
  - 1. CCI Pipeline Systems Wrapid Seal.
  - 2. Infi-Shield Gator Wrap.
  - 3. Infi-Shield Uniband.
- B. Install in accordance with manufacturer's recommendations.

#### 2.09 GRADE RING LINER

- A. Grade ring liners shall be installed on all manholes in paved applications.
- B. Acceptable manufacturers for grade ring liners include the following:
  - 1. WaterLOK Grade Ring Liners as manufactured by A-LOK Products, Inc.
  - 2. I&I Barriers as manufactured by Strike Tool Inc.
- C. Install in accordance with manufacturer's recommendations.

# 2.10 FRAMES, COVERS AND GRATINGS FOR MANHOLES

A. Shall conform to Section 05010 – Sanitary Sewer Manhole Castings.

# 2.11 NON-SHRINK GROUT

- A. Non-shrink grout shall conform to ASTM C1107, Grades B and C.
- B. Non-shrink grout shall be a trowelable mix, in the plastic state and show no expansion after set (as tested per ASTM C827). Non-shrink grout shall develop a compressive strength not less than three thousand (3,000) psi within twenty-four (24) hours per ASTM C109. The placement time shall be not less than forty-five (45) minutes based on initial set per ASTM C191.
- C. Non-shrink grout shall be ConShield Joint Set as manufactured by ConShield Technologies Inc. Mix and apply in accordance with the manufacturer's recommendations.

#### 2.12 ANTIMICROBIAL ADDITIVE

- A. Unless otherwise specified in Section 01015 Specific Project Requirements, an antimicrobial additive shall be included in the following:
  - 1. Precast concrete sections.
  - 2. Miscellaneous concrete placed in the interior of the manhole.
  - 3. Non-shrink grout placed in the interior of the manhole.
  - 4. Precast concrete base.
  - 5. Concrete used for cast-in-place concrete base.
- B. Acceptable manufacturers include the following:
  - 1. ConShield HD® as manufactured by ConShield Technologies Inc.
  - 2. As specified in Section 01015 Specific Project Requirements.
- C. Admixture Identifier Color tinting shall be included to identify that the concrete contains the antimicrobial admixture. The identifier shall be CONTINT and shall be brown in color.

#### 2.13 WATERPROOFING ADDITIVE

- A. A waterproofing additive shall be included in the following:
  - 1. Precast concrete manholes and manhole bases.
  - 2. Non-shrink grout placed in the interior of a manhole
  - 3. Miscellaneous concrete placed in the interior of a manhole
  - 4. Concrete used for cast-in-place concrete base
- B. Acceptable manufacturers include the following:
  - 1. Crystal-X as manufactured by ConShield Technologies.
  - 2. Xypex as manufactured by Xypex Chemical.
  - 3. As specified in Section 01015 Specific Project Requirements.

#### 2.14 GRANULAR BEDDING MATERIAL

A. Granular bedding material shall be as specified in Section 02250 – Trenching, Pipe Embedment and Backfill.

#### 2.15 MISCELLANEOUS CONCRETE

A. Miscellaneous concrete shall conform to Section 03000 – Miscellaneous Concrete.

#### PART 3 - EXECUTION

# 3.01 EXCAVATION, BACKFILL AND COMPACTION

- A. Excavation, backfill and compaction for manholes shall be in accordance with Section 02200 Earthwork.
- B. Excavation, backfill and compaction operation shall be achieved in a suitable and orderly manner providing a minimum disturbance to the general public.
- C. Depth of excavation shall be to that required for proper installation of the manhole or structure. Over-depth excavation may be required if the subgrade is unsuitable or unstable. Over-depth excavation due to unsuitable or unstable subgrades shall be backfilled as required by the City/Design Professional. Over-depth excavation occurring through an oversight by the Contractor shall be backfilled as required by the City/Design Professional at no additional cost to the City.
- D. Side clearance outside the manhole and/or structures shall be no greater than necessary to allow for forming, connection of piping, proper application of special coatings and access for inspection.

#### 3.02 MANHOLE BASE

#### A. Precast Concrete Bases:

- 1. The bottom precast wall section shall not be used for supporting or leveling the other wall sections prior to pouring the base.
- 2. The subgrade materials shall be excavated to undisturbed earth and a uniform elevation to allow for a minimum of 4 inches of granular bedding material. The surface of the granular material shall be carefully graded and the base section accurately set so that connecting pipes will be on the proper line and grade. The elevation of the granular material shall be adjusted as required until proper grade and alignment of the base section has been attained.
- 3. No wedging or blocking under precast concrete bases is permitted.

# B. Cast-in-Place Concrete Bases:

- 1. If a precast concrete base cannot be used, a poured concrete base may be used.
- 2. The cast-in-place forming shall follow the design of the precast base as shown in Standard Drawing 03370-1 and as described herein.
- 3. Cast-in-place concrete bases shall have a minimum thickness of eight (8) inches.
- 4. Concrete shall be placed on undisturbed earth in accordance with requirements of Section 03000 Miscellaneous Concrete.
- 5. The bottom wall section shall be embedded in the base section a minimum of four (4) inches.
- 6. Concrete blocks shall be used for supporting or leveling the bottom wall section prior to pouring the base. Use of Wood blocks will not be accepted.
- 7. When resilient connectors are used with cast-in-place bases, granular bedding material shall be used instead of concrete fill under the connecting pipes. Granular bedding material shall be place on undisturbed earth.

# 3.03 MANHOLE INVERTS

- A. In no case shall the invert section through a manhole be greater than that of the outgoing pipe.
- B. The shape of the invert shall conform exactly to the lower half of the pipe it connects.
- C. Side branches shall be connected with as large radius of curve as practicable.
- D. All inverts shall be troweled to a smooth, even surface.
- E. Inverts shall be constructed of be concrete as specified in Section 03000 –Miscellaneous Concrete.

- F. Concrete shall be troweled (or formed if inverts are pre-cast) to produce a dense, smooth finish.
- G. The invert channel shall be "U" shaped in cross section and shall extend upward as shown in Standard Drawing 03370-1.
- H. Smooth transitions shall be formed for pipes of different sizes, elevation and bends.

# 3.04 RISER AND CONE SECTIONS

- A. Circular precast sections shall be provided with a double bead of preformed flexible joint sealant as specified in paragraph JOINT SEALANT between precast sections.
- B. All protruding flexible joint sealant shall be removed from inside of manhole and the joint shall be wiped with non-shrink grout ConShield Joint Set (see paragraph 2.11).
- C. Internal or external manhole joint seals shall be installed per manufacturer's recommendation.
- D. Lifting notches in manhole walls shall be filled with non-shrink grout ConShield Joint Set (see paragraph 2.11).

# 3.05 PIPE CONNECTIONS

#### A. Resilient Connectors:

- 1. Resilient connectors shall be used for all pipe connections unless otherwise approved by the City.
- 2. The connecting pipe shall be carefully adjusted to proper line and grade. Granular bedding material shall be compacted under the haunches and to the spring line of the pipe for a distance of at least 6 feet from the manhole wall and to the trench width.
- 3. The pipe shall be installed in the resilient connector prior to backfilling outside the manhole and shall be resealed as required after completion of the manhole and backfill. All visible leakage shall be eliminated.
- 4. The connecting pipe for installation with resilient connectors shall be plain end, square cut spigots and shall not protrude more than one inch inside the manhole wall.
- 5. A clear distance of at least 1 inch from the end of each connecting pipe and around the pipe shall be provided when the concrete invert fill is installed or as recommended by the manufacturer of the resilient connector.
- 6. After completion of the manhole installation, the box out shall be filled with mastic filler material, completely filling the space beneath the pipe and extending to at least the spring line. The filler material shall provide a smooth, uniform surface between the inside diameter of the pipe and manhole invert.

# B. Grouted Connections:

- 1. Grouted connections are not allowed unless approved by the City.
- 2. The space between connecting piping and the wall of the precast sections shall be completely filled with non-shrink grout.
- 3. The maximum allowable pipe opening on a horizontal axis shall be the outside diameter of the pipe plus twelve (12) inches.
- 4. The maximum allowable pipe opening on a vertical axis shall be the outside diameter plus 8 inches.
- 5. The minimum clearance between the outside surface of the installed pipe and the concrete of the manhole shall be two (2) inches.
- 6. The minimum distance between any two adjacent pipes shall be twelve (12) inches.
- 7. For field alterations approved by the City/Design Professional, the walls shall be scored with a masonry saw to a depth sufficient to sever the reinforcing steel. A chipping hammer may then be used to remove the concrete.

#### 3.06 MANHOLE TOP

- A. The finished top elevation of manhole castings shall conform to the following unless otherwise shown on the Drawings or directed by the City/Design Professional.
  - 1. In paved areas, the top of the casting shall conform to the slope of the pavement and shall match the finished pavement elevation as shown in Standard Drawing 03370-4.
  - 2. In non-pavement areas, the top of the casting shall be not more than one (1) inch above the surrounding ground.
  - 3. In remote non-paved areas such as along creeks, open fields or wooded areas, the top of the casting shall be eighteen (18) inches above finish grade. Place soil around the casting with a maximum slope of 2 feet vertical to 1 foot horizontal to protect the external manhole seal.

#### 3.07 FRAMES AND CHIMNEYS

A. All manholes shall be constructed with an external frame chimney seal as shown on Standard Drawing 03370-1 and as specified herein.

#### 3.08 GRADE RING LINERS

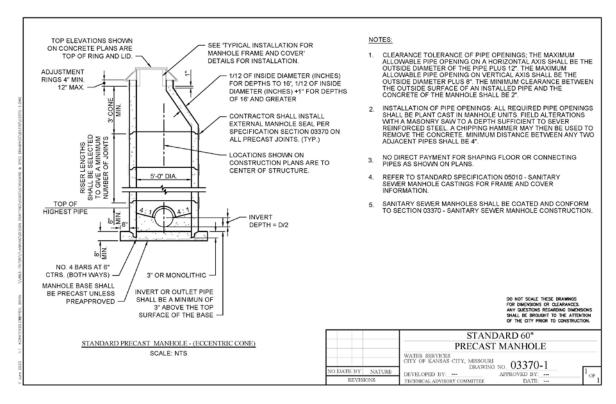
A. All manholes constructed in paved areas shall be installed with a grade ring liner.

#### 3.09 MANHOLE ADJUSTMENT

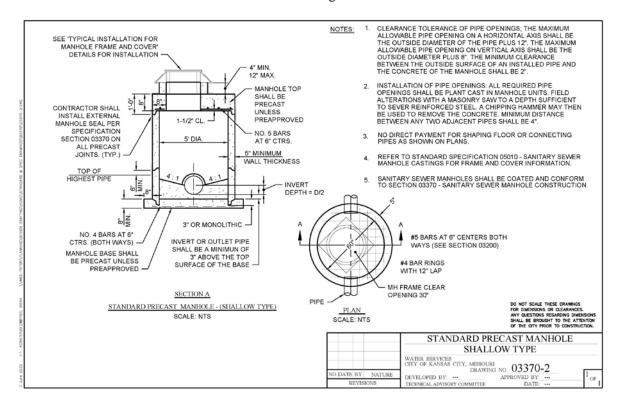
- A. Adjust as shown in Standard Drawing 03370-5.
- B. All manholes will shall be provided with adjustment ring(s) to facilitate adjustment:
  - 1. The manhole shall be provided with adjustment ring. The minimum adjustment for lowering the top of the manhole is 4 inches.
  - 2. The maximum adjustment for raising the top of the manhole is 12 inches.
- C. If the top of an existing manhole is required to be raised to an elevation which will exceed twelve (12) inches or lowered more than the adjustment rings will allow, all vertical adjustments shall be made to the barrel of the manhole.
- D. The joints shall be sealed with a double bead preformed flexible joint sealant as specified in 2.04.

# 3.10 MANHOLE TESTING.

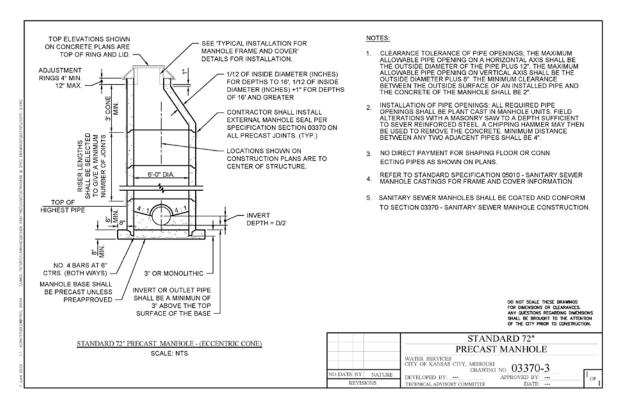
A. The Contractor shall visually verify the absence of leaks and perform a vacuum test, on manholes that have inlet and outlet pipes of less than 42 inches in diameter, in accordance with Section 02702 -Sewer Pipe and Manhole Testing.



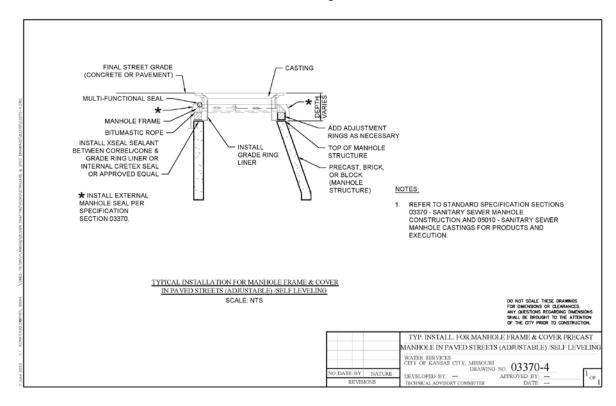
#### Standard Drawing 03370-1



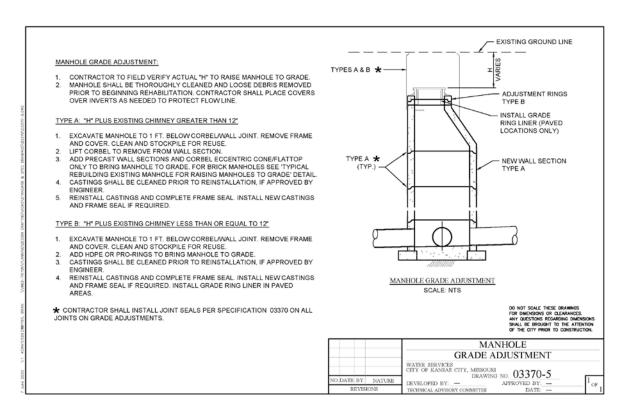
Standard Drawing 03370-2



# Standard Drawing 03370-3



Standard Drawing 03370-4



Standard Drawing 03370-5

**END OF SECTION** 

#### SECTION 05010 – SANITARY SEWER MANHOLE CASTINGS

#### PART 1 - GENERAL

#### 1.01 SUMMARY

A. This specification covers ductile iron castings for paved areas and composite castings for green spaces. All castings for manholes on sewer mains up to 48 inches in diameter shall have a clear opening of 30 inches.

#### 1.02 DESCRIPTION

A. This specification is applicable for ductile iron castings and composite castings. Prior to the Contractor supplying castings, all manufacturers shall be approved suppliers and be able to demonstrate that there is an acceptable quality control program at the producing foundry and/or molding facility.

#### 1.03 SPECIFICATION MODIFICATIONS

A. It is understood that throughout this section these Specifications may be modified by appropriate items in Section 01015 – Specific Project Requirements or as otherwise indicated on the Contract Drawings.

# 1.04 RELATED SECTIONS

- A. Section 01300 Submittals.
- B. Section 01015 Specific Project Requirements.
- C. Section 03370 Sanitary Sewer Manhole Construction.

#### 1.05 CODES AND STANDARDS

- A. The publications listed below form a part of this specification to the extent referenced. The publications are referred to within the text by the basic designation only. The version of the codes and standards in effect at the time of the Notice to Bidders shall be used, except as noted on the Drawings or in the Specific Project Requirements section of these specifications.
- B. American Association of State Highway and Transportation Offices (AASHTO):

  AASHTO M306 (Latest Revision) Drainage, Sewer, Utility, and Related Castings.

  Standard Specifications for Highway Bridges.
- C. American Society for Testing and Materials (ASTM) International:

ASTM A536	Standard Specification for Ductile Iron Castings.
ASTM A615	Standard Specification for Deformed and Plain Carbon-
	Steel Bars for Concrete Reinforcement.
ASTM C478	Standard Specification for Precast Reinforced Concrete
	Manholes Sections.
ASTM D224	Standard Test Method for Rubber Property – Durometer
	Hardness.
ASTM C501	Standard Testing for Wear and Abrasion.
ASTM G154	Standard Practice for Operating Fluorescent Ultraviolet
	(UV) Lamp Apparatus for Exposure of Nonmetallic
	Materials.
ACTM C100	Standard Testing for Coefficient of Eviation

- ASTM C1028 Standard Testing for Coefficient of Friction.

  D. U.S. Environmental Protection Agency: Material Safety and Data Sheet.
- E. Federal Register: 29 CFR 1910.1200 Hazard Communications.

F. Federal Standards:

FED-STD-123 Marking for Domestic Shipment (Civilian Agencies).

G. United States Customs Service:

Custom Regulation Chapter 1, Part 134, Article 19, U.S.C. 1304.

#### 1.06 CONTACTOR SUBMITTALS

- A. Submit the following in accordance with Section 01300:
  - 1. Certified shop drawings for all castings, product data, manufacturer's catalog cut sheets, specifications and installation details.
  - 2. Casting identification and location:
    - (a) Iron Casting submittals shall include a certification of conformance in accordance with AASHTO M306 (Part 9, Certification).
    - (b) Composite Frames and Cover submittals shall include a certification of conformance to proof-load testing section of AASTHO M306.
    - (c) A foundry certification shall be furnished stating that samples representing each lot have been tested, inspected and are in accordance with this specification.
  - 3. A manufacturer's affidavit certifying that the castings furnished comply with the provisions of these specifications, regardless of whether or not the purchaser has an inspector at the plant.
  - 4. All submittals shall be approved by the City before castings are ordered by the Contractor.

#### 1.07 QUALITY ASSURANCE

- A. The Contractor is responsible for the quality assurance and quality control of the work.
- B. The Manufacturer shall guarantee items to be free of defects.
- C. Manufacturer shall have a quality control process in place and shall provide a copy of their "Quality Control Manual."
- D. The manufacturer shall keep records of all tests, MSDS sheets, foundry, lot records, product liability insurance and any customs documentation control data for a period of 3 years. The supplier agrees to furnish copies of records within two weeks after the receipt of request for such records.

#### 1.08 PRODUCT DELIVERY, STORAGE AND HANDLING

- A. Check materials upon arrival. Identify and segregate as to types, functions, and sizes. Store materials off of the ground in a manner affording easy accessibility and not causing excessive rusting or coating with grease or other objectionable materials.
- B. Unless otherwise specified on the purchase order, cleaning, preservation, and packaging of castings shall be in accordance with the manufacturer's commercial practice. Packing and marking shall also be adequate to ensure acceptance and safe delivery by the carrier for the mode of transportation employed.
- C. If the number of the defective items exceeds two and one half percent of the lot, the purchaser will reject the remaining quantity in the lot and the supplier will redeliver the remaining quantity of the lot.
- D. All castings shall be marked in accordance with the requirements of Federal Standard No. 123 and with Chapter 1, Part 134 of the United States Customs Service Regulations, including 19 U.S.C. 1304 paragraph, as applicable. Failure to conform to the above requirements will be just cause for rejection of castings.

#### PART 2 - PRODUCTS

#### 2.01 DUCTILE IRON CASTINGS

A. Castings shall be manufactured and tested in accordance with ASTM A536 and AASHTO M306-10.

#### 2.02 COMPOSITE FRAMES AND COVERS

- A. Castings shall conform to the following standards:
  - 1. Composite frames and covers shall be manufactured from fiber reinforced polymer (FRP) and the color shall be black. Fiber reinforcement shall consist of fiberglass, carbon, aramid, basalt and/or natural fibers. The polymer matrix shall be thermoset consisting of a polyester, vinyl ester, epoxy, polyurethane and/or hybrid chemical composition.
  - 2. Cover shall have a gasket seal and two locking lugs made of stainless steel. The locking lugs shall be designed to lock under the seat of the frame. Lock lugs shall be actuated by a stainless-steel penta-head bolt. All metal hardware shall be 316 Stainless Steel.
  - 3. Proof Load Testing: Traffic service frames and covers shall have a first article proof load test conducted and the results of that proof load shall be made available to the purchaser upon request. The proof load shall be conducted in accordance with the method and procedure that is outlined in AASHTO M306. The product shall be tested on a suitable and calibrated load testing machine, the composite frame and cover shall hold a 50,000-pound proof load for one minute without experiencing any cracks or detrimental permanent deformation. During the load testing process visible cracking, visible cracks or delamination will be cause for rejection. When load is removed, Permanent Set (Deflection) of more than 1/8" (.125") measured at center of load area will be cause for rejection. All testing shall be conducted on a NIST calibrated and certified load test machine.
  - 4. Ultraviolet resistance: Cover shall meet ultraviolet requirements as defined in ASTM G154 (Cycle 1 for 1600 hours). Specimens shall be tested for ultimate flexural strength, retaining at least 75% of control values for load and deflection at failure.
  - 5. Coefficient of Friction: Static Coefficient of Friction of cover shall be 0.5 or greater, as described in ASTM C1028 Standard, in both wet and dry applications.
  - 6. Wear and Abrasion: Shall be tested in accordance with ASTM C501, Test shall be 1000 cycles of a H22 wheel with 1000g load. Wear Index is calculated 88/Weight Loss (grams). The four test cycle average shall have a calculated wear index of >300

#### 2.03 WORKMANSHIP AND FINISH

- A. Castings shall be of uniform quality, free from all defects, holes, shrinkage, cracks and any other surface defect. Ductile iron castings shall be ground smooth and well cleaned by shot blasting. Runners, risers, fins, and other cast-on pieces shall be removed.
- B. As-cast dimensions may vary by one half the maximum shrinkage possessed by the metal or  $\pm 1/16$  in/ft.
- C. As-cast weight may vary by ±5 percent from the drawing/specification weight.
- D. For traffic service castings, bearing surfaces between manhole rings and covers or grates and frames shall be cast or machined with such precision to prevent rocking.

- E. Circular manhole frames and covers shall be furnished with machined horizontal bearing surfaces unless otherwise specified in the standard details.
- F. In other matters of workmanship and finish, the castings shall conform to any points agreed upon by the City and the manufacturer/supplier.

#### 2.04 MANHOLE FRAMES AND COVERS

- A. Frames and covers shall be as indicated and shall be of the type suitable for the application. The frames and covers shall be circular and the covers without vent holes. Covers located in the combined sewer system may have vent holes, see Section 01015 Specific Project Requirements.
- B. Markings See Figure 1, Figure 2 and Figure 3 for approved markings at the end of this section.
- C. The minimum clear opening shall be 30 inches for all 5.0 foot diameter manholes and 6.0 foot diameter manholes.
- D. All covers shall have provisions for ease of opening, such as concealed pick holes.
- E. Special Requirements for Paved Areas:
  - 1. Definition: Areas subject to vehicular traffic. Includes, but is not limited to, all paved areas.
  - 2. All frames and covers shall be "Traffic Rated" in accordance with AASHTO M306 (HS-25) Loading.
  - 3. All manhole frames and covers shall be adjustable and self-leveling. Frames and covers shall be adjustable to meet any slope and grade of the roadway (from 0 to 17%) and shall be able to be raised or lowered in ¼ inch increments, up to 2¼ inches. Ring height shall be adjustable after installation without disturbing the surrounding pavement.
  - 4. Cam Locks will not be allowed in traffic areas unless otherwise indicated in the contract documents or directed by the City. In traffic areas, the Contractor shall install NON-Cam Lock Castings.
  - 5. Acceptable manufactures include the following (or approved equal):
    - (a) Hinged ErgoXL Self-Level Manhole Frame and Cover with Gasket Cover as manufactured by East Jordan.
    - (b) PAMREX VIATOP (reference #CDVT6OQG) as manufactured by CertainTeed.
- F. Special Requirement for Green Spaces/Un-Paved Areas:
  - 1. Definition: Areas that are not subject to vehicular traffic. Includes, but is not limited to, greenways and easements.
  - 2. All frames and covers shall be rated for AASHTO M306 (HS-25) Loading.
  - 3. Ductile iron covers shall be hinged with drain and incorporate 90 degree blocking system to prevent accidental closure.
  - 4. Flange shall incorporate bedding slots or bolt holes.
  - 5. Acceptable manufacturers include the following (or pre-approved equal):
    - (a) Pamrex models as manufactured by CertainTeed.
    - (b) ErgoXL as manufactured by East Jordan.
    - (c) CAP as manufactured by Composite Access Products.
    - (d) Durostreet as manufactured by East Jordan.

#### 2.05 FRAME AND CHIMNEY SEALING SYSTEM

A. Per Section 03370 – Sanitary Sewer Manhole Construction.

#### PART 3 - EXECUTION

# 3.01 MANHOLE FRAMES AND COVERS

- A. The Contractor shall coordinate the installation of the castings with the work of the other trades in order to avoid delays. Install inserts or anchors as required by individual items.
- B. Install items as specified and in accordance with the manufacturer's instructions.
- C. Install items plumb, level, in alignment and anchor securely. All manhole frames with hinged lids shall be anchored at four points.

#### 3.02 CLEANING

- A. Clean all items after installation to remove rust, dirt, oil, grease and other deleterious substances.
- B. Clean all welds, bolted connections and abraded areas and apply the shop coating. Touch up damaged areas with the shop coating.

#### 3.03 WARRANTY

A. All castings shall have a lifetime warranty against manufacture defects for all components.

Figure 1, Figure 2 and Figure 3 on pages 6, 7 and 8 respectively.

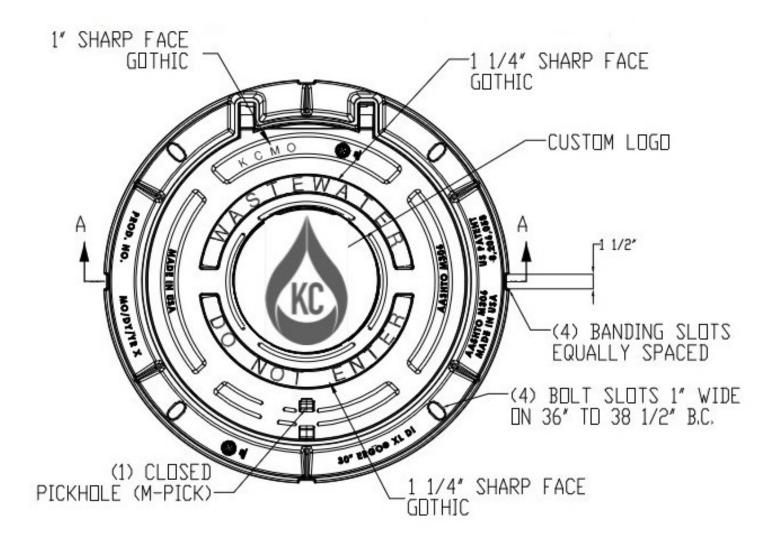


Figure 1: Standard Sanitary Sewer Manhole Markings For Ductile Iron Castings

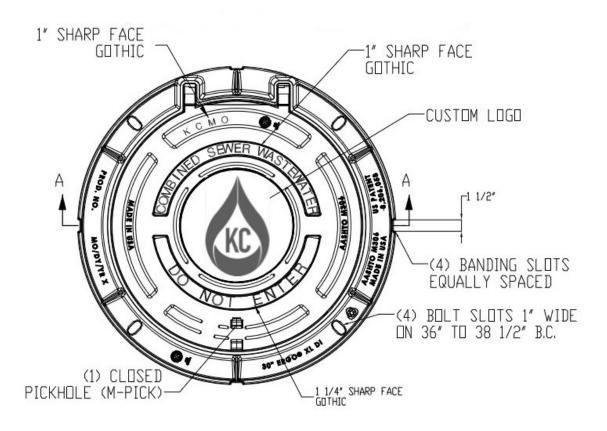


Figure 2: Optional Sanitary Sewer Manhole Markings
For Ductile Iron Castings
See Section 01015 – Specific Project Requirements

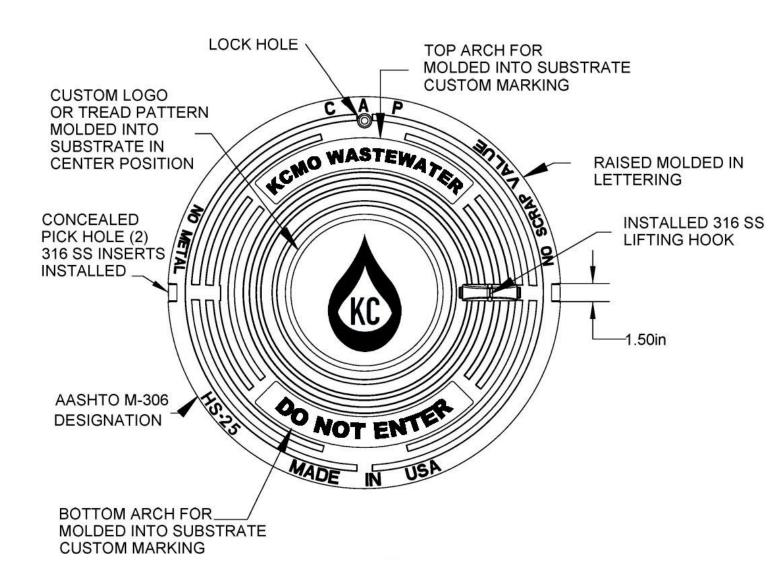


Figure 3: Standard Sanitary Sewer Manhole Markings For Composite Castings

**END OF SECTION** 

# SECTION 06010 – CURED-IN-PLACE PIPE (CIPP)

#### PART 1 - GENERAL

#### 1.01 SUMMARY

This section includes work involved with the rehabilitation of pipelines and conduits by the installation of a resin-impregnated flexible tube or liner which is inserted into the original conduit by use of a hydrostatic head or air pressure. The resin is cured by circulation of hot water or steam within the tube. When cured and complete, the installed CIPP shall extend from one manhole to the next in a continuous, tight-fitting, corrosion resistant, watertight pipe within a pipe with a life expectancy of 50 years. Neither the CIPP system selected by the Contractor, nor its installation, shall cause adverse effects to any of the City's processes or facilities.

#### 1.02 SPECIFICATION MODIFICATIONS

A. It is understood that throughout this section these Specifications may be modified by appropriate items in Section 01015 – Specific Project Requirements or as indicated in the Contract Drawings.

#### 1.03 RELATED SECTIONS

- A. Section 01015 Specific Project Requirements.
- B. Section 01270 Adjustment Unit Prices and Measurement Procedures.
- C. Section 01300 Submittals.
- D. Section 01566 Cleanup Operations.
- E. Section 01700 Traffic Control.
- F. Section 02676 Sewer Line Cleaning.
- G. Section 02686 Closed Circuit Television (CCTV) Inspection.
- H. Section 06014 Sectional Point Repairs by Cured in Place Method.

# 1.04 CODES AND STANDARDS

- A. The publications listed below form a part of this specification to the extent referenced. The publications are referred to within the text by the basic designation only.
- B. American Society for Testing and Materials (ASTM):

ASTM D638	Standard Test Method for Tensile Proper	ties of
AO LIVE DOO	Standard rest Memod for renshe Frobei	Hes Or

Plastics.D790 Standard Test Method for Flexural Properties of Unreinforced and Reinforced Plastics and Electrical

Insulating Material.

ASTM D3567 Standard Practice for Determining Dimensions of

"Fiberglass" (Glass-Fiber-Reinforced Thermosetting Resin)

Pipe and Fittings.

ASTM D5813 Standard Specification for Cured-in-Place Thermosetting

Resin Sewer Piping Systems.

ASTM F1216 Standard Practice for Rehabilitation of Existing Pipelines

and Conduits by the Inversion and Curing of a Resin-

Impregnated Tube.

# 1.05 DEFINTITIONS

A. Not used.

#### 1.06 INFORMATION PROVIDED BY THE CITY

A. As provided in the Contract Documents.

#### 1.07 SUBMITTALS

- A. Submit as specified in Section 01300 Submittals.
- B. Product Data:
  - 1. Design approach and formula(s).
  - 2. Diameter, length and wall thickness for each segment of sewer.
  - 3. Liner tube materials.
  - 4. Liner Resin.
  - 5. Fittings and adapters.
  - 6. Method and material of sealing liner at manholes.
  - 7. Manufacturer's storage and handling requirements.
  - 8. Chemical and Physical Test Results conducted by a 3rd Party. Testing results shall be conducted within 18 months of submittal.

#### C. Tests Reports:

- 1. Certified reports and logs of all tests and inspections. Tests shall be completed in the past 2 years.
- D. Certificates, Affidavits and Qualifications.

## 1.08 CIPP INSTALLER QUALIFICATIONS

- A. The CIPP Installer and its key field installation personnel scheduled for the project shall have experience within the last five (5) years, from the date of submittal, with the installation of CIPP as specified herein:
  - 1. The Contractor shall provide a minimum of five (5) references for projects that the installer and key personnel have completed at least 20,000 linear feet of CIPP in diameters ranging from 8 to 42 inches in diameter. If CIPP of pipes larger than 42 inches in diameter is specified for the Work, the Installer's references shall include experience with the installation of CIPP in pipe with like diameters. These project references shall include the name and telephone number of the contact person who has direct knowledge of the performance of the CIPP Installer. The reference must indicate an acceptable performance by the Installer.
  - 2. Resumes of key field installation personnel (superintendent, foreman, cutter operator) shall be submitted to the City/Design Professional. All changes of key personnel during the execution of the Project requires submittal of the resumes for the personnel to be substituted.

#### 1.09 OUALITY ASSURANCE

- A. The Contractor is responsible for the quality assurance and quality control of the Work.
- B. Furnish the following prior to shipment or installation as applicable:
  - 1. Affidavit of compliance with applicable standards for resins and liner tube materials.
  - 2. Certification sealed by an insured registered professional engineer that the liner design and thickness meet the minimum structural design criteria specified herein or as otherwise required by the project.
- C. Furnish the following after installation and testing:
  - 1. Affidavit of compliance for hydraulic leak test of lined pipe where water inversion was utilized.
  - 2. Affidavit of compliance for minimum liner thickness.

#### 1.10 PRODUCT DELIVERY, STORAGE AND HANDLING

- A. Delivery and storage of lining and other materials shall conform to requirements of the manufacturer. Contractor shall submit manufacturer's instructions for delivery and storage.
- B. Contractor shall furnish required storage facilities.
- C. Handle lining materials in compliance with the manufacturer's recommendations.
- D. Damaged material, as determined by the City/Design Professional, is unacceptable for installation.

#### PART 2 - PRODUCTS

# 2.01 STRUCTURAL REQUIREMENTS

- A. The liner tube shall be designed in accordance with ASTM F1216 Appendix X1 Design Considerations. The design shall be based on a fully deteriorated pipe condition and shall be designed to withstand the structural requirements within this specification and designed for a minimum service life of not less than 50 years.
- B. The Manufacturer and Contractor shall certify and provide structural calculations that the product at the installed thickness will adequately support all loads.
- C. Minimum Structural Standards. The cured CIPP material shall conform to the following minimum structural standards per ASTM D5813 and F1216:
   Flexural Strength (test method ASTM D790)
   4,500 psi
   Modulus of Elasticity (ASTM D790)
- D. The CIPP design assumes no bonding to the original pipe. The required minimum design thickness of each liner wall shall be in accordance with ASTM F1216 Appendix X1 Design Considerations with the minimum design parameters listed in Table 1.

**Table 1. CIPP Minimum Design Parameters** 

Parameter	Minimum	
Mean diameter of original sewer	As measured	
Depth of cover to top of pipe for	12.5 feet	
Dead Load calculation		
Water table below surface	0 feet	
Unit weight of soil	130 pcf	
Soil Modulus (E')	700 psi	
Ovality	2%	
Live Load at 8 feet depth of cover	HS-25	
Deteriorated Condition	Fully	
Factor of Safety	2	
Minimum design CIPP wall	6 mm for 8-inch pipe, 7 mm for 10-	
thickness unless approved by	inch pipe and 7.5 mm for 12-inch	
City	pipe	

E. The Contractor is required to field verify the mean diameter, minimum diameter and depth of cover of the existing pipeline, prior to ordering the liner material. All measurement information and the calculated liner thickness shall be provided to the City/Design Professional prior to ordering the liner. For diameters not listed in Table 1, based on field conditions, the Contractor may request a Live Load variance (from HS-25 to HS-20) to adjust the calculated liner thickness.

# 2.02 ADJUST THE DEPTH OF COVER FOR DEAD LOAD CALCULATION IF THE MEASURED DEPTH IS GREATER THAN THE MINIMUM VALUE IN THE TABLE 1. ADJUST LIVE LOAD CALCULATION FOR DEPTH OF COVER LESS THAN 8 FEET

#### A. Flexible Felt Liner Tube:

- 1. The CIPP shall meet the requirements of ASTM F1216.
- 2. The tube shall consist of one or more layers of flexible needled felt material or an equivalent nonwoven or woven material capable of carrying resin and withstanding installation pressures and curing temperatures.
- 3. The outside layer of the tube (before insertion) shall be translucent plastic coated with flexible material that allows visual inspection of the proper impregnation of the tube fabric with resin.
- 4. The tube shall be fabricated to a size that when installed will tightly fit the internal circumference and length of the original pipe. Allowance shall be made for longitudinal and circumferential stretching during the insertion process. The minimum length shall be that deemed necessary by the Contractor to effectively span the distance between respective access points without stretching the tube. The Contractor shall measure the lengths and diameters in the field before fabricating the tube. Individual insertion runs can be made over one or more manhole sections as determined in the field by the Contractor. The Contractor will be allowed to insert only the length of liner that it can install, cure and place back in service within the allowable working hours. Intermediate manholes shall be reopened, unless otherwise directed by the City/Design Professional.
- 5. The tube shall be homogenous across the entire wall thickness containing no intermediate or encapsulated elastomeric layers. No materials shall be included in the tube that is subject to delamination of the cured CIPP.
- 6. The tube shall have a uniform thickness when compressed at installation pressure.
- 7. The tube can be reinforced with carbon or glass fiber material for added strength as approved by the City.
- 8. The wall color of the interior pipe surface of the CIPP after installation shall be white, light blue or light green so that a clear and detailed examination with CCTV inspection equipment may be made.

#### B. Resin:

- 1. The resin system shall be specifically formulated for sewage service, shall have a documented history of use in similar applications and shall meet the meet the minimum chemical resistance requirements of ASTM F1216. The resin's Spectroscopy wave length chart shall be submitted by the Contractor for the resin proposed for installation on the project. If required, the contractor shall provide a sample of the resin to the City for testing purposes. The resin shall be tinted so that adequate saturation can be readily observed.
- 2. The tube shall be impregnated with sufficient amount of resin to ensure that the resin is observed on the outer surface of the tube. After the tube is cured, it shall show satisfactory evidence of a fully impregnated tube or the existence of excess resin on the outer surface. The quantities of the liquid thermosetting material shall be sufficient to provide the thickness specified herein and to fill the volume of air voids in the liner tube with additional allowances for polymerization shrinkage and the loss of resin through cracks and irregularities in the original pipe wall.

- 3. The contractor shall submit to the City/Design Professional, resin saturation charts that indicate the manufacturer's recommended pounds of resin required to fully saturate each size and thickness of fabric tube.
- 4. The contractor shall submit, to the City/Design Professional, the factory wet-out report for each liner section proposed for installation on the project. The report shall accompany the delivery of each liner section and include, in addition to other project information, the specific resin product that was saturated into the tube and the amount of resin in pounds/foot that were saturated into the tube.

# 2.03 CIPP END SEAL (WATERSTOP)

A. Waterstop shall be "Insignia End Seal Sleeve" by LMK, Inc., "Hydrotite" by Greenstreak (CJ-0725-3K-ADH), Ultra Seal (KM-String, 4mm min.) by Adeka or City approved equal.

#### 2.04 CHEMICAL RESISTANCE

A. The cured liner tube material shall meet the minimum chemical resistance requirements of ASTM F1216 Appendixes X2 Chemical-Resistance Tests.

# 2.05 QUALITY CONTROL

- A. The Contractor is responsible for the quality assurance and quality control of the Work.
- B. The Contractor shall submit samples to a laboratory for a report to be developed. Prior to shipping the samples to a laboratory, the Contractor shall obtain approval of the samples to be tested from the City/Design Professional.
- C. If the results of the tests do not meet the requirements listed in this specification and ASTM standards, the City may require the Contractor to perform further destructive tests on the liner segment in question; additionally, if the test results do not meet requirements, the Contractor may be required to install a Type II liner per ASTM D5813. If the additional test results meet the requirements, a sectional point repair shall be made in accordance with Section 06014 Sectional Point Repairs by Cured in Place Method at each location where destructive samples were obtained. All costs associated with additional testing, Type II liner installation and sectional point repairs shall be at the Contractor's sole expense.

#### D. Wet-Out Location:

 To facilitate proper inspection, the wet-out location shall be identified so that the City may witness the wetting out procedures, if necessary. It will be at the City's discretion to witness this test and the wet-out of any or all the liners supplied for the project.

# E. Inversion Installation:

1. The Contractor shall inform the City as to the maximum allowable inversion head (pressure) that can be used in inverting the tube into the pipe (as recommended by Manufacturer) without rupturing or diminishing the diameter and/or the thickness of the tube. Such installation pressure shall be monitored at all times during the insertion operation and the tube shall be rejected and removed prior to curing if the recommended inversion head force is exceeded. The Contractor shall submit the minimum and maximum inversion required to fully expand the liner against the host pipe.

#### F. Service Lateral Reinstatement:

1. The CIPP installer shall determine if a service connection is active prior to rehabilitation of the sewer. Dye testing, CCTV with a lateral launch camera and

- all other means shall be used to determine if a connection is active or not. Only active service connections and laterals shall be reinstated. Upon completion of all testing to determine active service connections, Contractor shall review results with the City's representative and obtain concurrence prior to reinstatement.
- 2. The CIPP installer shall install a sectional point repair in accordance with SECTION 06014 SECTIONAL POINT REPAIRS BY CURED IN PLACE METHOD for any reinstated non-active service connection. If the pipe diameter is greater than eighteen (18) inches, the Contractor shall submit to the City a method of repair for approval. All cost associated with repairs closing non-active service connections shall be at the Contractor's expense.
- 3. The City may direct the Contractor to complete point repairs of any misaligned active service connection that is opened after CIPP has been installed. Connections to CIPP lined pipe shall be made as shown on the attached drawing 06010-1. This point repair shall be as directed and approved by the City and paid according to the appropriate Adjustment Unit Price.

#### PART 3 - EXECUTION

#### 3.01 GENERAL

- A. The Contractor shall comply with the following procedures unless other procedures are accepted by the City.
- B. Prior to the commencement of the actual liner tube inversion process, the Contractor shall plan its work after review of preliminary CCTV television inspection performed by the contractor. All point repairs shall be satisfactorily completed, equipment and material mobilized; and the City shall be informed on the impending work schedules for liner tube installations.

# 3.02 SAFETY

- A. The Contractor shall carry out its operations in accordance with all OSHA and manufacturer's safety requirements. Particular attention is drawn to those safety requirements involving working with scaffolding and entering confined spaces.
- B. The Contractor shall inform City of any hazardous material encountered during this project.
- C. Traffic control shall be performed in accordance with Section 01700 Traffic Control.

#### 3.03 CLEANING OF THE SEWER LINE

A. The Contractor shall be required to remove all internal debris from the sewer lines, so the entire pipe can be thoroughly inspected and successfully reconstructed. Pipe to be lined shall be cleared of protruding service connections, debris or other obstructions that can hinder liner tube inversion. Cleaning shall be performed as specified in Section 02676 – Sewer Line Cleaning.

#### 3.04 BYPASS PUMPING

A. The Contractor shall provide for the flow of sewage around the section or sections of pipe designated for rehabilitation and inspection and at a cost incidental to the insertion of the liner tube. The bypass shall be made by plugging the line at an existing upstream manhole or adjacent system. The

pumping system shall be of adequate capacity and size to handle at least two times the max month flow rate. Contractor shall be responsible for verifying flow rates for each section of pipeline to be lined and determining the max month flow rate. The Contractor shall submit a flow control implementation plan for the City's acceptance prior to construction.

- B. Bypassing includes all mainline bypassing and service line bypassing, if required.
- C. Wastewater shall not be allowed to spill into storm drains, street gutters or open excavations. Any spills that occur must be taken care of properly and immediately. The City shall be immediately notified and the Contractor shall bear all costs associated with any spills from its bypass system.
- D. The Contractor shall take all necessary steps to prevent flooding of any residence or business and shall be liable for any damages incurred because of the Contractor's operation.
- E. Once liner is completely cured and service connections are reinstated:
  - 1. Place rehabilitated sewer sections back in service.
  - 2. All accumulated debris that is built up behind the bypass plug shall be removed in accordance with paragraph CLEANING OF THE SEWER LINE.

#### 3.05 CCTV INSPECTIONS

- A. CCTV shall be as specified in Section 02686 Closed Circuit Television (CCTV) Inspection.
- B. The CIPP installer shall provide inspection of wastewater mains by experienced personnel specially trained in locating breaks, obstacles and active service connections by CCTV, as specified in other sections. All inspections shall be in accordance with NASSCO PACP standards.
- C. The inspection of pipelines is also to aid in the determination of active service connections and the addresses which they serve.
- D. The interior of the wastewater main shall be carefully inspected to determine the location of all active lateral connections, the location and extent of any structural failures, pipe deflections, offset joints or other factors that will affect the installation or performance of the liner tube system.
- E. Contractor shall notify City when point repairs are required where existing sewer pipe sections must be removed or replaced to successfully install the CIPP liner.

#### 3.06 LINE OBSTRUCTIONS

- A. It shall be the responsibility of the Contractor to clear the line of obstructions such as solids and roots that will prevent the insertion of the CIPP.
- B. If pre-installation inspection reveals an obstruction such as a protruding service connection, dropped joint, excessively deformed section, mineral deposits or a collapse that will prevent the inversion process and it cannot be removed by conventional sewer cleaning equipment, then the Contractor will notify the City and Contractor shall make a point repair excavation to uncover and remove or repair the obstruction:
  - 1. Such excavation shall be approved in writing by the City prior to the commencement of the work and shall be considered as a separate pay item as provided in the Bid Schedule.
  - 2. Where sections of the existing sewer pipe must be removed (open cut point repair), a circular form or new pipe with couplings, shall be installed as approved by City.

3. This work shall be performed by the Contractor as recommended by the CIPP manufacturer and directed by the City.

#### 3.07 EXISTING VOIDS

- A. Field locate and record all voids and holes to be filled. Record shall include the following dimensions and measurements:
  - 1. Distance from both upstream and downstream manholes to each void or hole.
  - 2. Length, width and depth of each void or hole, such that approximate volume of fill material may be calculated.
  - 3. Location of each void or hole in the sewer crown stated in clock position as viewed from downstream.
- B. Prior to installation of the inversion liner, submit recommendations for filling voids, including those to be filled after installation of the liner. The City will issue a Request for Proposal and after acceptance of the Contractor's proposal, a Work Change Directive and Change Order will be issued for performance of the required Work.
- C. Fill all voids or holes recorded. All large voids or holes shall be filled with concrete, non-shrink grout or other material. Voids and holes below the centerline elevation of the existing sewer shall be filled prior to installation of the liner. Voids and holes above the centerline elevation of the existing sewer may be filled after installation of the liner. Perform in a manner to ensure that voids and holes are filled. Plug any holes in the liner wall with a manufacturer's approved method. Submit documentation of manufacturer's approved method of plugging holes.

#### 3.08 PUBLIC COMMUNICATIONS

- A. Notification of affected property owners shall be in accordance with Section 01581 Public Communications.
- B. Contact any home or business which cannot be reconnected within the time stated in the written notice.

#### 3.09 TEMPORARY FACILITIES

A. If so required by a served business, portable toilets for their use by their employees will be furnished and serviced by the Contractor. The costs of these items shall be included in the cost of CIPP. No additional payment will be made by the City.

#### 3.10 CIPP INSTALLATION

- A. CIPP installation shall be in accordance with ASTM F1216, with the following additional requirements:
  - 1. Immediately prior to installing the liner, the contractor will completely flush and televise the pipeline for inspection by the City representative to ensure a clean, debris free pipeline.
  - 2. Tube Impregnation (Wet Out):
    - (a) The Contractor shall designate a location where the uncured resin in original containers and the fiber felt liner tube shall be vacuum impregnated prior to installation.
    - (b) A resin/catalyst system compatible with the requirements of this method and applicable to the long-term service requirements of the pipeline, shall be used.
    - (c) After the felt liner tube has been fully impregnated with resin/catalyst the liner tube shall be fully installed within manufacturer's recommendations.

- 3. All pulled-in-place methods of installation is prohibited.
- 4. Curing:
  - (a) Once the curing process has started, the pressure shall be maintained between the manufacturer's minimum and maximum pressures until the operation has been completed. Should the pressure deviate substantially from within the range of minimum and maximum pressures, the installed tube may be tested to determine that it meets the contract requirements. If it fails to meet the contract requirements, the Contractor shall make repairs as described in paragraph QUALITY CONTROL.
  - (b) Contractor shall continuously monitor and record pressure during the curing process. A complete log of the pressures and temperatures shall be maintained on the site and shall be furnished to the City after each inversion.
  - (c) The City representative may also monitor the curing of the liner to verify general compliance with the recommended manufacturers cure schedule.

#### 3.11 SEALING CIPP AT MANHOLES

- A. The liner tube shall extend a minimum of 2 to 3 inches into the manhole.
- B. Prior to CIPP installation, the Contractor shall install CIPP end seals (waterstops) to the interior circumference of the existing sewer at each end of the CIPP liner per manufacturer's recommendations. If a liner is "shot through" a manhole during installation, CIPP ends seals shall also be placed on both sides of the manhole. No separate payment for CIPP end seals shall be made. If Hydrotite or Ultra Seal waterstop material is used, a minimum of two rings or cells of waterstop material shall be attached to the interior wall of the sewer pipe at all locations.
- C. The invert of the manhole shall be reworked (smoothed and built up) to match the flow line of the new liner tube. Submit methods and materials for approval before installation.
- D. If the installed liner tube fails to make a tight seal, the Contractor shall apply a sealant at that point.
  - 1. The sealant shall be compatible with materials used in the lining process and shall be as recommended by the manufacturer of the pipe liner.
  - 2. Seal shall be composed of a resin mixture compatible with the liner tube as recommended by the liner tube manufacturer.

#### 3.12 SERVICE CONNECTIONS

- A. After curing of the CIPP has been completed and after the pressure test specified herein, the Contractor shall reinstate only the existing active service connections and branch connections.
- B. It is the intent of these specifications that active service connections and branch connections be reopened without excavation and in the case of non-man entry pipes, from the interior of the pipeline utilizing a remotely controlled cutting device, monitored by a closed-circuit television camera, which fully opens the service connections. Reinstatement of sewer service shall provide a full diameter hole, free from burrs or projections and finished with a smooth edge.
- C. The Contractor shall certify he has a minimum of two (2) complete working lateral cutter systems, plus spare key components on the site before each insertion.
- D. If the lateral cutter systems are not functional, no additional payment will be made for excavations for reinstating service connections and the Contractor will be responsible for all costs and liability associated with such excavation and restoration.

- E. All active service laterals shall be reinstated within 8 hours of beginning the inversion process unless a written plan is submitted by the contractor and approved by City prior to the inversion process.
  - 1. Contractor shall provide temporary facilities or hotel accommodations for the residents if sewer service is not restored within 8 hours.

# 3.13 INSPECTION

- A. Water tightness:
  - 1. For CIPP liners installed under hydrostatic head, leakage testing the CIPP shall be accomplished during cure while under a positive head.
- B. Visual Inspection:
  - 1. Visual inspection of the CIPP liner shall be in accordance with ASTM F1216.
  - 2. All defects discovered during the post CIPP CCTV inspection shall be corrected by the Contractor at the Contractor's expense before the work will be considered complete by the City. Defects include any wrinkles in the finished liner greater than one-half (1/2) inch or the results in reduction of pipeline hydraulic capacity. If directed by the City, Contractor shall remove the wrinkle and install a sectional point repair made in accordance with Section 06014 Sectional Point Repairs by Cured in Place Method at no additional cost to the City. Any wrinkling in a glass or carbon fiber layer of Composite CIPP tube can reduce the structural capacity. Wrinkling in glass or carbon fiber reinforcement is not allowed. Contractor shall remove the wrinkle and install a sectional point repair in accordance with Section 06014 at no additional cost to the City.
  - 3. Pinholes in the CIPP liner are not allowed and the cured CIPP liner shall be rejected. All observed pinholes shall be addressed and repaired by the Contractor at no additional cost to the City.
  - 4. The post-construction CCTV data shall be conducted once all work in a line segment is complete (main line, point repairs, laterals and manhole rehabilitation).
  - 5. Direct flow around sections being televised using the same method required for installation.

#### 3.14 FIELD QUALITY CONTROL

#### A. Finish:

- 1. The finished CIPP liner shall be continuous over the entire length of an insertion run between two manholes and be free, as commercially practicable, from visual defects such as foreign inclusions, dry spots, pinholes and delamination. It shall also meet the leakage/pressure test requirements specified herein.
- 2. Any defects which will affect the integrity or strength of the liner tube shall be repaired at the Contractor's expense, in a manner recommended by the manufacturer and mutually agreed upon by the City and the Contractor.

# B. Sampling:

- 1. Samples should be obtained from every liner section installed in accordance with ASTM F1216.
- 2. The sample form pipe shall be PVC pipe (SDR-26, AWWA C900) of the minimum lengths indicated in the table below. Internal preparation shall be made to the PVC sample form pipe using a release agent such as PVA (polyvinyl alcohol solution) so that the liner sample can be removed without damage. Restrained samples shall be for pipe sizes up to 18-inch in diameter. For pipe sizes larger than 18-inch diameter, provide samples as described in F1216 8.1.2.

**Table 2. Sample Requirements** 

Liner Thickness	Minimum Sample Form Pipe Length	
6 - 7.5 mm	12 inches	
8 mm and greater	20 inches	

- 3. An identification number shall be marked on the outside of the sample form pipe. This number will be assigned by the City/Design Professional.
- 4. The liner shall be cured and cooled down within both the host pipe and the sample form pipe in accordance with the Construction Contract requirements.
- 5. The sample shall then be removed and trimmed to proper size, labeled with the correct identification number and submitted for testing at the Contractor's expense.
- 6. Failure to meet or exceed any of the requirements of this specification based on the design parameters outlined in the Construction Contract Documents shall be cause for rejection.
- 7. The Contractor shall retain all samples not selected for testing until completion and acceptance of all Work. Samples shall then be turned over to the City, unless otherwise directed.

# C. Material Testing:

- 1. CIPP samples shall be tested in accordance with ASTM F1216. The following tests shall be performed by a 3<sup>rd</sup> Party Certified Independent laboratory, approved by the City at the Contractor's sole expense:
  - (a) Short-Term Flexural (Bending) Properties in accordance with ASTM F790.
  - (b) Tensile Properties Tests shall be performed in accordance with ASTM D638.
  - (c) CIPP Wall Thickness Tests shall be performed in accordance with ASTM. D3567 and ASTM D5813. The average thickness of the installed CIPP shall meet or exceed the minimum design thickness. The minimum installed/cured wall thickness at any point shall not be less than 99% of the specified design thickness.
  - (d) The City may witness inspection and testing of the materials, when requested prior to testing.

# 2. Frequency:

(a) Twenty percent (20%) of the CIPP samples, to be selected by the City, shall be tested by the independent laboratory. Additional samples shall be tested, if there are any failures within the first 20%.

#### 3. Reports:

(a) Three copies of all certified reports and logs of all tests and inspections conducted shall be submitted directly to the City.

#### 3.15 WARRANTY

A. The Contractor shall warrant the CIPP installation for a period of three (3) years. During the Contractor warranty period, any defects which affect the integrity or strength of the pipe, as identified by the City during routine inspections, shall be repaired at the Contractor's expense in a manner recommended by the manufacturer and mutually agreed by the City and the Contractor.

- B. This shall include but not be limited to all material, excavation, backfilling, cutting, concrete, pipe, shoring, temporary pavement, permanent pavement, permits, bypass pumping, surface restoration and other incidental work required to remove the liner from the existing pipe.
- C. If removal is not feasible or if removal will cause more harm than acceptable to the host pipeline, alternatives may be proposed by the Contractor to the City for review and approval.
- D. The integrity of the existing pipe where the liner was removed shall be rehabilitated by installing another liner or if this procedure is not feasible by installing a new pipe section.
- E. There shall be no direct payment, to the Contractor, for this work.

#### 3.16 PROTECTION OF EXISTING WORK

- A. CIPP installations associated with this work may be along or through existing structures, manholes or pipe segments that have previously been rehabilitated.
- B. Damage to existing linings (manhole coatings, existing CIPP installations, lateral linings, LCRs, etc...) due to the installation of the new CIPP liners or any work associated construction shall be repaired at no additional cost to the City. Requirements include, but is not limited to, the following:
  - 1. Manhole wall corrosion protection top coats that are damaged or removed due to the installation or the curing of the new CIPP liner.
  - 2. The previously rehabilitated manhole structure shall be repaired with a similar, compatible product as recommended by the manhole coating material manufacturer.
  - 3. If repair of the existing structure coating is impossible, the existing manhole corrosion prevention product should be removed and the entire structure recoated.

#### 3.17 REJECTION

A. Materials may be rejected for failure to meet the requirements of this specification.

#### 3.18 CLEANUP

- A. After installation and testing, the Contractor shall clean up the entire project area. All excess material and debris shall be disposed of by the Contractor.
- B. Cleanup shall be in accordance with Section 01566 Cleanup Operations.

END OF SECTION

# SECTION 06012 – TRENCHLESS REHABILITATION OF SEWER LATERAL AND MAIN LINE TO SEWER LATERAL CONNECTIONS

# PART 1 GENERAL

# 1.01 SUMMARY

This section covers the materials, labor and equipment required for the rehabilitation of sanitary sewer service laterals and main line to sewer lateral connections by installation of a resin-impregnated flexible tube. The lateral tube shall be inverted and inflated to conform to the circumference/profile of the host pipe. The resin is cured by manufacturer's recommendation. When cured, the tube shall be a water tight, structural liner and continuous to the main line connection or manhole. Contractor shall be responsible for field measurements to accurately verify the length and diameter of each sewer lateral and main line to sewer lateral connections identified for rehabilitation.

### 1.02 RELATED SECTIONS

- A. SECTION 01300 SUBMITTALS
- B. SECTION 02676 SEWER LINE CLEANING
- C. SECTION 02686 CLOSED CIRCUIT TELEVISION (CCTV) INSPECTION
- D. SECTION 06010 CURED-IN-PLACE-PIPE (CIPP) LINER

#### 1.03 REFERENCES

- A. American Society for Testing and Materials (ASTM):
  - 1. ASTM D903 Test Method for Peel or Stripping Strength of Adhesive Bonds.
  - 2. ASTM D790 Test Methods for Flexural Properties of Unreinforced and Reinforced Plastics and Electrical Insulating Materials.
  - 3. ASTM D2990 Tensile, Compressive, and Flexural Creep and Creep-Rupture of Plastics.
  - 4. ASTM D5813 Cured-in-Place Thermosetting Resin Sewer Pipe.
  - 5. ASTM F1216 Rehabilitation of Existing Pipelines and Conduits by Inversion and Curing of Resin-Impregnated tube.
  - 6. ASTM F2561 Standard Practice for Rehabilitation of Sewer Service Lateral Using a One Piece Main and Lateral Cured in Place Liner.

# 1.04 PACKAGING, HANDLING, SHIPPING AND STORAGE

- A. Packaging, handling, shipping and storage shall be performed in accordance with the manufacturer's recommendations.
- B. Onsite storage locations shall be approved by the Owner.

# 1.05 <u>SUBMITTALS</u>

- A. Submit as specified in SECTION 01300 SUBMITTALS.
- B. Prior to commencing construction, the Contractor shall provide the following information of the proposed rehabilitation materials to the Owner for approval:
  - 1. Shop drawings and product data.
  - 2. The calculations, technical data, and complete physical properties of the materials related to the project.

- 3. A work plan describing the type of rehabilitation method to be used, detailed preparation steps required for pre-installation, bypass pumping plan, methods required for point repairs, provision for continuous service, and steps and procedures for installation of rehabilitation methods.
- C. The pre-construction Closed Circuit Television Inspection (CCTV) inspection video images shall be submitted to the Owner after pre-construction cleaning has been completed. The post-construction CCTV shall be conducted once all work in a line segment is complete (main line, point repairs, laterals, and manhole rehabilitation).

# 1.06 QUALIFICATIONS

- A. A qualified bidder for installing a lateral liner or a main line to lateral connection repair system shall have the following qualifications:
  - 1. Two years of experience in installing lateral liners.
  - 2. Two year experience in main line to lateral connection rehabilitation.
  - 3. Performed a minimum of 500 successful installations during this time period, including 1,000 feet of lateral lining. Bidders shall be prepared to submit a list of installation projects, numbers of connections rehabilitated and lateral footage lined providing contact names, addresses, and telephone numbers for reference.

# 1.07 <u>SERVICE LATERAL CIPP LINER TYPES</u>

- A. Standard Lateral Cured-In-Place-Pipe (CIPP) Liner from manhole, pit or cleanout: The finished CIPP liner shall be a one piece continuous tube, as specified herein, from the inversion point to the termination point.
- B. CIPP Full Wrap Lateral Connection Liner (Short and Long Liner): The finished liner shall have a one piece 360-degree full wrap main line CIPP liner with an integral lateral connection CIPP liner that is inverted into the lateral the distance as specified on the plans or a minimum of 18 inches. Full wrap rehabilitation shall not be required on 6 inch main line pipe or main line pipe greater than 24 inches in diameter. The contractor shall submit the recommend method for sealing the lateral/main line connection in pipe greater than 24 inches in diameter to the Owner for approval. The sealing method shall be approved by the owner prior to commencing the work.

# PART 2 PRODUCTS

#### 2.01 STANDARD LATERAL CIPP LINER FROM MANHOLE, PIT OR CLEANOUT

#### A. Materials:

- 1. The tube shall consist of one or more layers of absorbent non-woven or needled felt fabric and meet the requirements of ASTM F1216, Section 5.1. The tube shall be constructed to withstand installation pressures and temperatures, be compatible with the resin system used, have sufficient strength to bridge missing pipe, and stretch to fit irregular pipe sections.
- 2. The wet out tube shall have a relatively uniform thickness that when compressed at installation pressures will equal or exceed the calculated minimum design thickness.
- 3. The tube shall be manufactured to a size that when installed will tightly fit the internal circumference and length of the original pipe. Allowance should be made

- for circumferential stretching during inversion. Overlapped layers of felt in longitudinal seams are not allowed.
- 4. The tube shall be homogeneous across the entire wall thickness containing no intermediate or encapsulated elastomeric layers. No material shall be included in the tube that may cause delamination in the CIPP.
- 5. The outside layer of the tube shall be coated with an impermeable, translucent, and flexible membrane to facilitate monitoring the resin impregnation process and post installation inspection. The interior pipe surface of the CIPP after installation shall be a light reflective color so that a clear detailed examination with the CCTV can be conducted.
- 6. Seams in the tube shall be as strong as the non-seamed felt material.
- 7. The resin system shall be a corrosion-resistant polyester, vinylester, 100% solids silicate or epoxy system including all required catalysts, initiators or hardeners that when cured within the tube creates a composite that satisfies the requirements of ASTM F1216 and ASTM D5813. The resin shall produce a CIPP that meets the structural and chemical resistant requirements included in this specification.

# B. Structural Requirements:

- 1. The CIPP shall be designed per ASTM F1216, Appendix X1. The design shall assume fully deteriorated host pipe. The nominal wall thickness shall be rounded up to the nearest 0.5 mm of the designed thickness. The minimum installed and cured thickness shall be 3 mm.
- 2. The manufacturer must have performed long-term testing for flexural creep of the CIPP material to be installed. Testing must have been completed within the last 18 months. Such testing results are to be used to determine the long-term, time dependent flexural modulus to be utilized in the product design. This is a performance test of the materials (tube and resin) and general workmanship of the installation and curing. A percentage of the instantaneous flexural modulus value was used in design calculations for external buckling. The percentage, or the long-term creep retention value utilized, will be verified by this testing. The materials utilized for the work shall be of a quality equal to, or better than, the materials used in the long-term test with respect to the initial flexural modulus used in the CIPP design.
- 3. The layers of the cured CIPP shall be uniformly bonded. It shall not be possible to separate any two layers with a probe or point of a knife blade so that the layers separate cleanly or the probe or knife blade moves freely between the layers. If the layers separate during held sample testing, new samples will be required to be obtained from the installed pipe. Any reoccurrence may cause rejection of the work.
- 4. Any layers of the tube that are not saturated with resin, prior to insertion into the existing pipe, shall not be included in the structural CIPP wall thickness computation.
- 5. The cured pipe material shall conform to the following structural properties:

Property	Test Method	Cured Composite Per ASTM F1216
Properties Flexural Modulus of Elasticity (Short Term)	ASTM D790	250,000 psi
Flexural Strength (Short Term)	ASTM D790	4,500 psi

6. The required structural CIPP wall thickness shall be based on the physical properties of the cured composite and per the design equations contained in the appendix of the ASTM standards for fully deteriorated pipe and the following design parameters:

DESIGN PARAMETER TABLE		
Design Safety Factor	2.0	
Ovality	Calculated from X1.1 of ASTM F1216,	
	and being not less than 2%	
Soil Modulus	1,000 psi	
Groundwater Depth	5.0 feet above top of pipe	
Soil Depth (above crown of	16 feet	
existing pipe)		
Live Load	HS-20 Highway	
Soil Load	120 pounds per cubic foot	
Minimum Service Life	50 years	

# 2.02 <u>MAIN LINE TO LATERAL CONNECTION LINER WITH ONE PIECE FULL DIAMETER CIP LINER (SHORT OR LONG CONNECTION LINER)</u>

#### A. General:

- 1. The CIPP main line to lateral connection liner repair system shall conform to the structural properties outlined in Paragraph 2.01.B.5 and shall be:
  - a. "LCR-Liner System" as manufactured by EPROS
  - b. "Shorty" as manufactured by LMK Enterprise, Inc.
  - c. "MTH-Liner System as manufactured by EPROS
  - d. "T-Liner" as manufactured by LMK Enterprise, Inc.
  - e. Owner pre-approved equal.
- 2. The service lateral connection repair shall include a minimum 16 inch length CIPP repair covering 360 degrees of the main line sewer (5 inches on either side of a 6 inch lateral) with integral CIPP lateral liner.
- 3. The one piece full wrap lateral connection CIPP shall extend to the distance specified on the plans or a minimum of 18 inches into the lateral.
- 4. Install the lateral liner the distance shown in the Sewer Main and Lateral Rehabilitation Schedule in the construction contract documents.
- 5. The rehabilitation shall be accomplished using a non-woven textile tube of adequate length and a thermo-setting resin with physical and chemical properties appropriate for the application. The liner shall be installed in accordance with the manufacturer's recommendations.

# 2.03 <u>LATERAL CONNECTION WITH BRIM STYLE CIPP SHORT LINER (TOP HAT)</u>:

A. For locations that the full wrap lateral liner is not allowed to be installed, the CIPP lateral to main connection liner repair system shall be "Top Hat" Lateral Sealing and Repair. The "Top Hat" Lateral Sealing and Repair shall be installed as provided by Amerik Supplies, Inc. or Owner approved equal. The Contractor shall get approval from Owner prior to the installation of the "Top Hat" Lateral Sealing and Repair. These systems should conform to the following structural properties:

Property	Test Method	Cured Composite Per ASTM F1216	Resin
Properties	ASTM D790	250,000 psi	400,000 psi
Flexural Modulus			
of Elasticity (Short Term)			
Flexural Strength	ASTM D790	4,500 psi	4,500 psi
(Short Term)			

- B. The service lateral connection repair shall extend from the mainline into the lateral connection in a continuous tight fitting, watertight pipe within a pipe to eliminate any visible ground water leakage and future root growth at the lateral to mainline connection. The resin shall be rapidly cured to transform the flexible insert into a hard, impermeable top hat seal around and in the lateral connection.
- C. The top hat tube insert shall be fabricated to a size that when installed will key into the internal surface irregularities of the lateral joint and neatly fit tight into the internal circumference of the lateral. The top hat tube shall be a laminate made of non-woven fiberglass materials that allow for circumferential stretching and angular alignment with the lateral pipe connection geometry during insertion.
- D. The insert laminate shall seal to the inside wall of the sewer main 3 inches (minimum) around the lateral opening and to the lateral wall 10 inches (minimum) up into the lateral pipe from the main.
- E. Unless otherwise specified, the installer shall furnish a specially formulated polyester resin and catalyst system compatible with the service lateral connection process that provides cured physical strength at least to the same level as required for the lateral liner, if specified.
- F. A secondary epoxy-sealing component shall be used to form a sealing bond between the service lateral connection product and the host lateral and main pipe walls or liner.

#### 2.04 MATERIAL

- A. The liner shall be continuous in length and consist of one or more layers of absorbent textile material and meet the requirements of ASTM F1216 and ASTM D5813.
- B. The outside layer of the tube shall be coated with an impermeable, translucent, and flexible membrane to facilitate monitoring the resin impregnation process and post installation inspection. The interior pipe surface of the CIPP after installation

- shall be a light reflective color so that a clear detailed examination with the CCTV can be conducted.
- C. The mainsheet and lateral tube shall be a one-piece assembly formed in the shape of a tee or wye. No intermediate or encapsulated elastomeric layers shall be in the textile that may cause delamination.

# D. Grouting Material:

- 1. Chemical grouts may be used for stopping active infiltration and shall be mixed and applied per manufacturer's recommendations.
- 2. The use of chemical grout shall be considered incidental to the unit cost of the CIPP lateral to main connection liner repair.

# E. Resin System:

- 1. The resin/liner system shall conform to ASTM D5813, 10,000 hour test.
- 2. The resin shall be a corrosion resistant polyester, vinylester, epoxy, or silicate resin and catalyst system that when properly cured within the composite liner assembly meets the requirements of ASTM 1216.

#### PART 3 EXECUTION

# 3.01 PREPARATORY PROCEDURES

A. The Contractor shall comply with the following procedures unless other procedures are accepted by the Owner. Prior to the commencement of the actual liner tube inversion process, the Contractor shall plan its work after review of previous television inspection videos and reports. All point repairs shall be satisfactorily completed, equipment and material mobilized, and the Owner shall be informed on the impending work schedules.

# 3.02 SAFETY

- A. The Contractor shall carry out its operations in strict accordance with all OSHA and manufacturer's safety requirements. Particular attention is drawn to those safety requirements involving entering confined spaces.
- B. The Contractor shall inform Owner of any hazardous material encountered during this project.
- C. The Contractor shall submit a plan for each inversion for the control of gas migration from the off gassing that takes place during the curing process for all resin systems containing styrene. The plan shall include but not limited to flow through plugs and negative pressure ventilation. This plan shall be submitted to the owner for approval prior to beginning of work.

# 3.03 CLEANING OF SERVICE LATERALS AND MAIN LINE AT CONNECTIONS

- A. The Contractor shall be required to remove all internal debris from the sewer lines so the entire pipe can be thoroughly inspected and successfully reconstructed. Pipe to be lined shall be cleared of protruding service connections, debris, or other obstructions that can hinder liner tube inversion.
- B. All sludge, dirt, sand, rocks, grease, and all other solid or semi-solid material resulting from the cleaning operation shall be removed at the downstream manhole of the section being cleaned. Passing material from one manhole section to another shall not be permitted.

- C. All debris resulting from cleaning operations shall be removed from the site and disposed of in the proper manner. The Contractor shall bear all costs associated with proper disposal. Disposal of the debris shall be in accordance with all local, state, and federal regulations.
- D. All debris shall be removed from the downstream manhole and the jobsite daily. No debris shall be left at the site unattended by the Contractor. Under no circumstances will the Contractor be allowed to accumulate debris beyond the stated time. In the event the Contractor leaves debris unattended at the site beyond the stated time, the Contractor will not be allowed to proceed with the work until the debris is properly removed.
- E. Contractor shall inform the Owner of their planned dump site during the Pre-Construction Meeting.
- F. During all sewer cleaning operations, satisfactory precautions shall be taken to protect the sewer lines from damage that might be inflicted by improper use of cleaning equipment. Precautions shall be taken to ensure that the cleaning operation will not cause any damage or flooding to public and/or private property being served by the sewer line section involved. The Contractor shall bear full costs associated with any flooding or damage to basements or structures.
- G. If necessary, Contractor shall proceed with heavy cleaning until lateral is cleaned to the permanent easement boundary, right-of-way line, or distance specified in the Rehabilitation Schedule. The Contractor shall assume heavy cleaning may be required and no separate payment will be made for heavy cleaning. All laterals to be rehabilitated shall be cleaned 3 feet beyond the specified termination point specified on the Rehabilitation Schedule.
- H. Contractor shall inform Owner if lateral can't be cleaned and provide video and explanation why the lateral rehabilitation should be transferred to the open cut repair list. Owner shall approve the transfer prior to commencing work. The removal of roots shall not be a reason for transferring the lateral to the open cut repair list. The Owner may require Contractor to attempt to install a lateral liner prior to transferring the lateral to the open cut repair list.

#### 3.04 SEWER SERVICE

- A. At no time shall wastewater be discharged into the streets, alleys, or storm drain systems. The Contractor shall provide adequate temporary sewer service for routing the flow of wastewater around the section of pipe under repair.
- B. The Contractor shall take all necessary steps to prevent flooding of any residence or business and shall be liable for any damages incurred by the same.

# 3.05 INSPECTION OF PIPE

A. The Contractor shall provide CCTV inspection of service laterals by experienced personnel specially trained in locating breaks, obstacles, and action service laterals. The interior of the service laterals shall be carefully inspected to determine the location and extent of any structural failures, pipe deflections, offset joints, or other factors that will affect the installation or performance of the liner. The location of any condition which may prevent proper installation shall be noted and immediately brought to the attention of the Owner so that such conditions can be corrected. CCTV inspections

shall continue a minimum of 3ft beyond the termination point of the installed liner. A video and suitable log shall be supplied by the Contractor to the Owner. All post CCTV Inspection of the pipe shall be considered incidental to the Adjustment Unit Price.

#### 3.06 LINE OBSTRUCTIONS

- A. The Contractor shall identify and bring to the Owners attention any repairs required (such as excessively dropped joints, intruding service connections, excessively deformed or collapsed pipe) or conditions which prevent completion of the lining process.
- B. The Owner shall choose to make necessary repairs to allow for liner installation or remove repair from the liner installation schedule and repair by open cut replacement.

# 3.07 SERVICE LATERAL CONNECTIONS

- A. Prior to installation of the service lateral liner, active service laterals shall be reinstated to one hundred percent (100%) capacity prior to installing service lateral connection liners, as in accordance with SECTION 06010 CURED-IN-PLACE-PIPE (CIPP) LINER.
- B. Only active service connections shall be reinstated.
- C. After the service laterals have been inspected by lateral launch CCTV inspection from the main line, Contractor shall coordinate with Owner to determine if the lateral can be lined. The intent of the CCTV inspection is to launch the camera from the main line into the service lateral to assist in identifying active service connections and inspect the service laterals for conditions that prevent installation of the CIPP liner.
- D. Reinstatement tools shall be onsite during the duration of the CIPP work.

# 3.08 PROTECTION OF PRIVATE PROPERTY

- A. The Contractor shall provide protective measures (felt, blocks of wood, plywood, cardboard, concrete blocks, street plates, etc.) to create a barrier between the boiler/steam hoses and grass for each installation and prevent damage to the private property.
- B. The surface shall be restored to original or better condition.

#### 3.09 INSTALLATION

- A. CIPP for Lateral Rehabilitation:
  - 1. Installation of CIPP for Lateral Rehabilitation shall be in accordance with ASTM F1216, with the following modifications:
    - a. The quantity of resin used for tube impregnation shall be sufficient to fill the volume of air voids in the tube with additional allowances for polymerization shrinkage and the loss of resin through cracks and irregularities in the original pipe wall.
    - b. Vacuum impregnation process is required and shall be used to insure thorough resin saturation throughout the length of the liner tube. The point of vacuum shall be no further than 25 feet from the point of initial resin introduction. The leading edge of the resin slug shall be as near to perpendicular to the longitudinal axis of the tube as possible. A roller system shall be used to uniformly distribute the resin throughout the tube.

- c. The wet out tube shall be positioned in the pipeline using the inversion method. The tube should be inverted through an approved access point and fully extend to the next designated termination point.
- d. Any protruding liner into the main shall be removed by remote robotic cutting equipment or other approved method.
- e. After the liner is inverted, the liner shall be cured as recommended by the resin manufacturer.
- f. Contractor shall cool down the CIPP once curing is complete in accordance with the manufacturer's recommendations. Temperatures and curing data shall be monitored and recorded by the Contractor throughout the curing process and delivered to the Owner, if requested.

# B. Lateral Connection With One Piece Full Wrap CIPP Liner:

- 1. A cleanout, if applicable, shall be located or constructed as indicated on the Drawings. Cleanouts shall not be installed without Owner documentation and approval. The upstream side of the cleanout shall be plugged during the insertion and curing of the liner assembly ensuring no flows enters the pipe and no air, steam or odors will enter the building. All cost associated with the installation of a cleanout shall be considered incidental and included in the unit cost for lateral connection with one piece full wrap CIPP liner.
- 2. The lateral liner shall be sized according to the existing pipe diameter and condition.
- 3. The lateral liner and main line sheet shall be installed in accordance with the manufacturer's recommendations. The system shall be encapsulated within the bladder and vacuum impregnated with resin under controlled conditions. The volume of resin used shall be sufficient to fill all voids in the lining material at nominal thickness and diameter. No dry or unsaturated area in the main line sheet or lateral liner shall be acceptable upon visual inspection.
- 4. The main line bladder shall be inflated and the lateral liner shall be positioned in the pipeline using the inversion method. Pressure is maintained throughout the curing period. The liner shall be cured by an approved heat source, if necessary, to reduce the time required for curing. The heat source temperatures shall be monitored and logged during the curing process.
- 5. The finished CIPP liner shall be continuous over the scheduled length of the rehabilitated service lateral and 16 inches of the main pipe (5 inches on either side of 6 inch lateral). The CIPP liner shall be smooth and free of dry spots, lifts, and delaminated portions. The CIPP liner shall taper at each end providing a smooth transition. The finished product shall result in an airtight and watertight connection between the main line sewer and lateral.

# 3.10 CLEANUP

A. Upon completion and acceptance of the liner installation, the Contractor shall restore the project area to equal or better condition prior to the work.

#### 3.11 TESTING

A. Verification of the lateral liner being watertight shall be confirmed during the post lining CCTV inspection by the Owner. Both pre and post CCTV lateral inspection shall be conducted by use of CCTV equipment from within the main line sewer.

# 3.12 <u>INSPECTION</u>

A. After the work is completed, the Contractor shall provide the Owner with the pre and post construction CCTV. The finished liner shall be free from leakage and visual defects such as foreign inclusions, dry spots, fins, pinholes, significant wrinkles and other deformities. The CCTV inspection shall include a 360 degree view of entire lateral liner and allow enough time for thorough evaluation.

# 3.13 REJECTION

A. Materials may be rejected for failure to meet the requirements of this Specification.

End of Section.